

This is a repository copy of Blood concentrations of carotenoids and retinol and lung cancer risk: an update of the WCRF-AICR systematic review of published prospective studies.

White Rose Research Online URL for this paper: http://eprints.whiterose.ac.uk/94495/

Version: Supplemental Material

### Article:

Abar, L, Vieira, AR, Aune, D et al. (6 more authors) (2016) Blood concentrations of carotenoids and retinol and lung cancer risk: an update of the WCRF-AICR systematic review of published prospective studies. Cancer Medicine, 5 (8). pp. 2069-2083. ISSN 2045-7634

https://doi.org/10.1002/cam4.676

#### Reuse

Unless indicated otherwise, fulltext items are protected by copyright with all rights reserved. The copyright exception in section 29 of the Copyright, Designs and Patents Act 1988 allows the making of a single copy solely for the purpose of non-commercial research or private study within the limits of fair dealing. The publisher or other rights-holder may allow further reproduction and re-use of this version - refer to the White Rose Research Online record for this item. Where records identify the publisher as the copyright holder, users can verify any specific terms of use on the publisher's website.

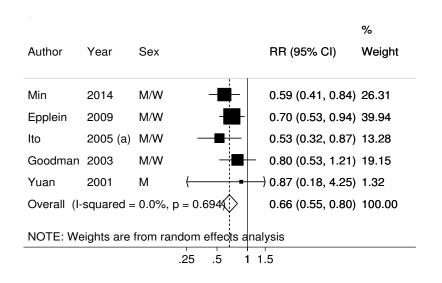
### **Takedown**

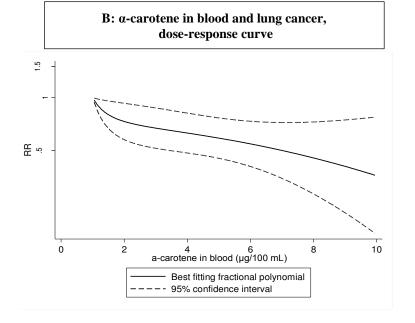
If you consider content in White Rose Research Online to be in breach of UK law, please notify us by emailing eprints@whiterose.ac.uk including the URL of the record and the reason for the withdrawal request.



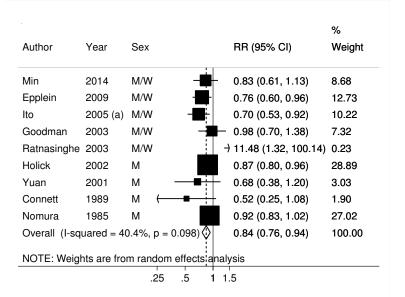
Figure 2

### A: $\alpha$ -carotene in blood and lung cancer, per 5 $\mu g / 100 mL$





## C: $\beta$ -carotene in blood and lung cancer, per 20 $\mu g/100mL$



# D: $\beta$ -carotene in blood and lung cancer, dose-response curve

