UNIVERSITY of York

This is a repository copy of Variations in Performance of Mental Health Providers in the English NHS: An Analysis of the Relationship Between Readmission Rates and Length-of-Stay.

White Rose Research Online URL for this paper: <u>https://eprints.whiterose.ac.uk/94214/</u>

Version: Published Version

## Article:

Moran, Valerie, Jacobs, Rowena orcid.org/0000-0001-5225-6321 and Mason, Anne orcid.org/0000-0002-5823-3064 (2016) Variations in Performance of Mental Health Providers in the English NHS: An Analysis of the Relationship Between Readmission Rates and Length-of-Stay. Administration and Policy in Mental Health and Mental Health Services Research. 188–200. ISSN 1573-3289

https://doi.org/10.1007/s10488-015-0711-4

#### Reuse

Items deposited in White Rose Research Online are protected by copyright, with all rights reserved unless indicated otherwise. They may be downloaded and/or printed for private study, or other acts as permitted by national copyright laws. The publisher or other rights holders may allow further reproduction and re-use of the full text version. This is indicated by the licence information on the White Rose Research Online record for the item.

#### Takedown

If you consider content in White Rose Research Online to be in breach of UK law, please notify us by emailing eprints@whiterose.ac.uk including the URL of the record and the reason for the withdrawal request.



eprints@whiterose.ac.uk https://eprints.whiterose.ac.uk/ ERRATUM



# Erratum to: Variations in Performance of Mental Health Providers in the English NHS: An Analysis of the Relationship Between Readmission Rates and Length-of-Stay

Valerie Moran<sup>2</sup> · Rowena Jacobs<sup>1</sup> · Anne Mason<sup>1</sup>

© Springer Science+Business Media New York 2016

### Erratum to: Adm Policy Ment Health DOI 10.1007/s10488-015-0711-4

Unfortunately, during the correction process, the graphics for Figures 1, 2, 3, 4 were incorrectly positioned.

In the original online version, the graphic for Fig. 3 corresponded to the caption for Fig. 1 and this should have been the first graphic displayed. Similarly, the graphic for Fig. 4 corresponded to the caption for Fig. 2 and this should have been the second graphic displayed.

Hence, the figures and captions are corrected in this erratum.

The online version of the article has also been corrected.

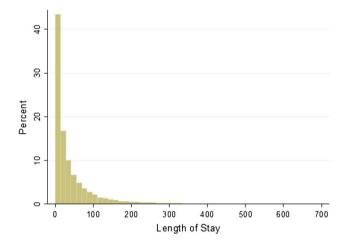


Figure 1 Length of Stay (LOS) by patient admission

The online version of the original article can be found under doi:10.1007/s10488-015-0711-4.

☑ Valerie Moran Valerie.Moran@lshtm.ac.uk

- <sup>1</sup> Centre for Health Economics and Department of Economics and Related Studies, University of York, Alcuin A Block, Heslington, York YO10 5DD, UK
- <sup>2</sup> Department of Health Services Research and Policy, Faculty of Public Health and Policy, London School of Hygiene and Tropical Medicine, 15-17 Tavistock Place, London WC1H 9SH, UK

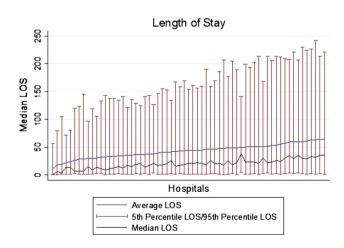


Figure 2 Variation in Length of Stay (LOS) between providers

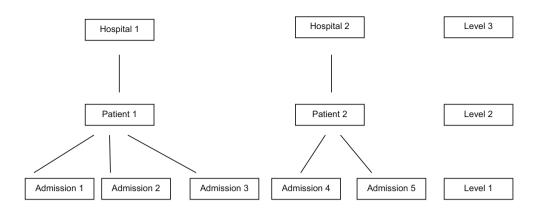


Figure 3 Three-level model

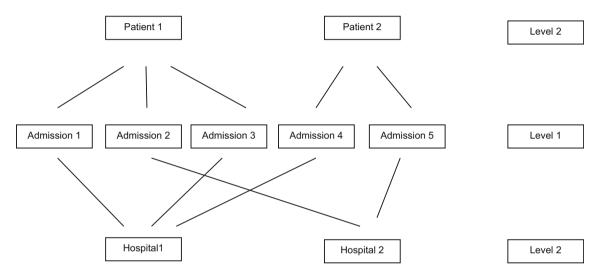


Figure 4 Cross-classified model