

This is a repository copy of The Effect of the UK Coordinating Centre for Cancer Research Anal Cancer Trial (ACT1) on Population-based Treatment and Survival for Squamous Cell Cancer of the Anus..

White Rose Research Online URL for this paper: http://eprints.whiterose.ac.uk/88778/

Version: Accepted Version

Article:

Downing, A, Morris, EJ, Aravani, A et al. (4 more authors) (2015) The Effect of the UK Coordinating Centre for Cancer Research Anal Cancer Trial (ACT1) on Population-based Treatment and Survival for Squamous Cell Cancer of the Anus. Clinical Oncology, 27 (12). 708 - 712. ISSN 0936-6555

https://doi.org/10.1016/j.clon.2015.06.019

Reuse

Unless indicated otherwise, fulltext items are protected by copyright with all rights reserved. The copyright exception in section 29 of the Copyright, Designs and Patents Act 1988 allows the making of a single copy solely for the purpose of non-commercial research or private study within the limits of fair dealing. The publisher or other rights-holder may allow further reproduction and re-use of this version - refer to the White Rose Research Online record for this item. Where records identify the publisher as the copyright holder, users can verify any specific terms of use on the publisher's website.

Takedown

If you consider content in White Rose Research Online to be in breach of UK law, please notify us by emailing eprints@whiterose.ac.uk including the URL of the record and the reason for the withdrawal request.



The impact of the UKCCCR anal cancer trial (ACT1) on population-based treatment and survival for squamous cell cancer of the anus

Authors:

Amy Downing Senior Research Fellow¹

Eva JA Morris Principal Research Fellow¹

Ariadni Aravani Research Fellow¹

Paul J Finan Professor of Colorectal Surgery^{1, 2, 3}

Sarah Lawton Senior Cancer Intelligence Analyst⁴

James D Thomas Technical Specialist⁵

David Sebag-Montefiore Professor of Clinical Oncology^{1, 2}

Affiliations:

- Leeds Institute of Cancer & Pathology, University of Leeds, St James's University Hospital,
 Leeds LS9 7TF
- 2. Leeds Teaching Hospitals NHS Trust, St James's University Hospital, Leeds LS9 7TF Leeds
- National Cancer Intelligence Network, Wellington House, 133-155 Waterloo Road, London, SE1 8UG
- Knowledge and Intelligence Team (Northern and Yorkshire), Public Health England,
 Innovation Centre, York Science Park, Heslington, York YO10 5DG
- 5. National Cancer Registration Service (Northern & Yorkshire), Public Health England, St James's University Hospital, Leeds LS9 7TF

Author responsible for correspondence:

Amy Downing, Level 6 Bexley Wing, St James's University Hospital, Leeds LS9 7TF a.downing@leeds.ac.uk

Tel: 0113 2068990

Abstract

Introduction: Between 1987 and 1994 three randomised phase III trials demonstrated that

chemoradiotherapy with Mitomycin C and 5Fluorouracil was superior to radiotherapy alone (ACT1,

EORTC) or radiotherapy with 5Fluorouracil (RTOG 87-04 ECOG 1289) for squamous cell carcinoma

(SCC) of the anus. We explored the population-based changes in England before, during and after

the UK-based ACT1 trial.

Methods: Information was extracted from the National Cancer Data Repository on patients

diagnosed with squamous cell anal cancer in England between 1981 and 2010 (n=11,743). Robust

treatment information was available for the Yorkshire region (n=1,065). Changes in treatment

patterns and three-year survival were investigated in seven-year cohorts prior to, during and after

the ACT1 trial.

Results: In Yorkshire, the proportion of patients receiving surgery alone fell from 61.6% prior to,

29.8% during and 12.5% after ACT1; the proportion of patients receiving primary chemoradiotherapy

rose from 6.5% prior to, 17.7% during and 58.8% after ACT1 and continued to rise to 70.3% in the

subsequent period. Three-year survival improved during the study period from 59.5% (95% CI 56.6-

62.2) prior to ACT1 to 73.6% (95% CI 71.9-75.2) after the trial. Survival in Yorkshire was comparable

to that in England.

Conclusions: Treatment for SCC of the anus changed dramatically during the study period. The

predominant use of surgery prior to ACT1, a transition phase during the trial and a dramatic increase

in the use of chemoradiotherapy after ACT1 provides strong evidence of the impact of the trial on

population-based practice. Survival has continued to increase during this period.

Keywords: anal cancer; treatment; survival: surgery; chemoradiotherapy; ACT1 trial

Introduction

Cancer of the anus is a rare disease whose incidence is steadily rising[1]. Around 1,000 cases are now diagnosed in the UK each year with the majority of cases squamous cell carcinoma (SCC). In 1980, radical surgery was the standard treatment for SCC of the anus. Single centres then started to report high rates of durable complete response to radiotherapy alone or with the combination of chemotherapy and radiotherapy, with surgery reserved as a salvage therapy[2,3].

In the UK, the United Kingdom Coordinating Centre for Cancer Research (UKCCCR) anal working party designed the first (ACT1) anal cancer trial[4]. Rather than compare radical surgery against non-surgical treatment, a two-arm trial was designed that compared radiotherapy alone versus concurrent chemotherapy using Mitomycin C (MMC) and 5Fluorourcil (5FU). In both arms, a five-week course of radiotherapy was used with a subsequent radiotherapy boost in responding patients. Early salvage surgery was recommended for patients not responding to the initial course of treatment. The trial randomised 577 patients between 1987 and 1994.

At the same time the European Organisation for Research and Treatment of Cancer (EORTC) trial used the same design and recruited 110 patients[5]. In the USA, the Radiation Therapy Oncology Group (RTOG) trial compared 5FU and radiotherapy with MMC 5FU and radiotherapy in 310 patients[6]. The consistent finding across the three trials was that MMC 5FU and radiotherapy led to the highest rate of locoregional control, thus reducing the need for radical surgery and colostomy.

In this study we explore the impact of the ACT1 trial on routine population based clinical practice. We hypothesise that surgery was the standard of care prior to the trial and that the outcome of the ACT1 along with the other two international trials would lead to a change in routine clinical practice after the results of the trial were presented/published.

Data & methods

All patients diagnosed with a first primary cancer of the anus and/or anal canal (International Classification of Diseases Version 10 code C21[7]) in England between 1981 and 2010 were identified from the cancer registry component of the National Cancer Data Repository (NCDR). Cases were limited to those with squamous cell, basaloid and cloacogenic cancers based on their ICD-O morphology codes[8].

Robust treatment information is not available from all of the cancer registries that contribute data to the NCDR. In order to look at treatment patterns over time, cases of anal cancer (criteria as above) registered in the Yorkshire region of England (where data quality is high) were identified from the cancer registry database. All available treatment data for patients diagnosed between 1981 and 2010 was obtained and cases were split into the following groups: Surgery alone; chemoradiotherapy (with or without subsequent salvage surgery); radiotherapy (with or without subsequent salvage surgery); other treatment (all other combinations of treatment); no treatment (none recorded by the cancer registry).

The proportion of patients within each treatment group was calculated for each calendar year and in seven-year cohorts corresponding to the periods prior to, during and after the ACT1 trial. Three-year relative survival (which takes into account the background mortality of the population) in the Yorkshire and national cohorts was calculated for the same seven-year periods using the 'strel' command in STATA version 13.1 (for cases diagnosed up to 2008 to allow sufficient follow-up time).

Results

Between 1981 and 2010, 11,743 individuals were diagnosed with SCC of the anal canal in England.

During the same period in the Yorkshire region, 1,065 cases of anal cancer were diagnosed.

Treatment in the Yorkshire region

Table 1 and Figure 1 show the changes in treatment for anal cancer over the study period. In the period preceding the ACT1 trial (1981-1987), 61.6% of patients underwent surgery alone. During the ACT1 trial (1988-1994), this figure decreased to 29.8% and reduced further, to 12.5%, in the period after the trial (1995-2001). In contrast, the proportion of patients receiving chemoradiotherapy as their primary treatment rose from 6.5% prior to ACT1, 17.7% during and 58.8% after the trial. Thereafter chemoradiotherapy remained the dominant treatment; 70.3% received this as primary treatment between 2002 and 2010 with 10.4% having surgery only during the same period. The proportion of patients receiving radiotherapy as their primary treatment increased during the ACT1 period (from 16.7% to 29.8%) and then decreased to 11.7% in the period following the trial.

Survival in England & the Yorkshire region

Three-year relative survival improved from 59.5% (95% CI 56.6-62.2) in the period 1981-1987 to 73.6% (95% CI 71.9-75.2) in the period 2002-2008 (Figure 2a). In the Yorkshire region, three-year relative survival was comparable to that in England at 50.4% (95% CI 40.6-59.4) in the period 1981-1987 increasing to 72.8% (95% CI 67.2-77.5) in the period 2002-2008 (Figure 2b).

Discussion

Treatment for SCC of the anus in England changed dramatically during the study period. There is strong evidence that the ACT1 trial led directly to a major change in population-based practice, along with the supporting evidence from the EORTC and RTOG trials. This view is supported by the dominant use of surgery prior to ACT1, a transition phase during the trial and a dramatic increase in the use of chemoradiotherapy after. To justify this conclusion, a brief review of the evolution of chemoradiotherapy for anal cancer is necessary to demonstrate that is unlikely that other factors would have significantly influenced this observed change in practice.

A seminal case report was published in 1974 by Nigro et al describing the success of chemoradiotherapy in four patients with anal cancer[9]. Nigro's group subsequently published a series of 45 patients treated by low dose CRT in 1985 and demonstrated that 84% patients had locoregional control after chemoradiotherapy[2]. Similar findings were reported from single institutions treating 30-121 patients with radiotherapy or chemoradiotherapy[3,10-12]. It is unlikely that these small series would have resulted in a major change in population based clinical practice in the UK.

The accrued evidence from the three phase III trials (ACT1, EORTC and RTOG) representing a total of 1,005 patients determined MMC 5FU as the standard of care. The chief investigator of ACT1 indicated the success of non-surgical treatments in the primary management of the disease in 1991, three years before the completion of the trial[13].

This dramatic change in management of a rare disease from surgery to non-surgical treatment is relatively unusual in solid tumour oncology. These findings emphasise a key benefit of a phase III trial. The rapid uptake of chemoradiotherapy was also likely related to the strong advocacy by leading surgeons with experience of both surgical and chemoradiotherapy outcomes. In this

example the observed treatments used and the results not only apply to the selected clinical trial population but were extended to change population-based practice.

We also demonstrate that population-based survival improved in England throughout the study period, with the most significant increase occurring from 1996. We cannot determine a direct causal relationship as other factors, such as the increasing prevalence of Human Papilloma Virus driven malignancy may be relevant. However, it is likely that the change from surgery to chemoradiotherapy contributed to the observed improvement in survival rates. CRT additionally treated all pelvic and inguinal nodes in addition to the primary tumour. The absolute improvement in relative survival throughout the study period is approximately 25% for both the English and Yorkshire data

Few studies have investigated the impact of different treatment regimens on patient outcomes at a population-level. In the US, a study of 38,882 patients with anal cancer found that those undergoing recommended treatment (primary chemoradiotherapy with or without surgery) had an 18% lower risk of death within five years than those who underwent non-guideline treatment[14]. Large single-centre series have shown similar results. For example, a study of 308 patients in the Stockholm region of Sweden found that patients treated with neoadjuvant platinum-based chemotherapy had significantly better complete response rates and increased overall five-year survival than patients treated with radiotherapy with or without bleomycin[15]. In the UK, a series of 254 treated at a regional cancer centre demonstrated that chemoradiotherapy was associated with a significant improvement in local control in comparison to radiotherapy alone and this effect persisted six years after initial treatment[16].

The main limitation to this study is the lack of robust treatment data for the whole country. Whilst data quality has improved in recent years with the introduction of the National Cancer Intelligence Network and other initiatives, historically it has varied from region to region, with some collecting virtually no treatment information. The data from Yorkshire represent around 10% of the patient

population, with two radiotherapy centres and nine referring NHS Trusts. There is no reason to suggest that treatment or referral patterns in Yorkshire would differ from other regions in England. Linkage to other datasets, such as Hospital Episode Statistics, can overcome some of the limitations of cancer registration data but, again, historically coding was not as reliable as it is for recent years.

Conclusion

Population-based treatment for SCC anus changed dramatically during the study period. The predominant use of surgery prior to ACT1, a transition phase during the trial and a dramatic increase in the use of CRT after ACT1 provides strong evidence of the impact of the ACT1 trial on population-based practice. A significant improvement in survival was also observed.

Acknowledgments

EJAM and AD received funding from the Cancer Research UK Bobby Moore fund (C23434/A9805).

This study was supported by the MRC Medical Bioinformatics Centre (MR/L01629X/1).

This paper is a contribution from the National Cancer Intelligence Network (www.ncin.org.uk) and is based in part on information collected and quality assured by the National Cancer Registration Service.

Conflicts of interest

None to declare.

Table 1: Anal cancer treatment by period of diagnosis in the Yorkshire region of England

	Pre-ACT1	During ACT1	Post-ACT1	
	(1981-1987)	(1988-1994)	(1995-2001)	(2002-2010)
Chemoradiotherapy	9 (6.5%)	35 (17.7%)	141 (58.8%)	344 (70.3%)
Surgery alone	85 (61.6%)	59 (29.8%)	30 (12.5%)	51 (10.4%)
Radiotherapy	23 (16.7%)	59 (29.8%)	28 (11.7%)	29 (5.9%)
Other treatment*	15 (10.9%)	31 (15.7%)	17 (7.1%)	29 (5.9%)
No treatment	6 (4.3%)	14 (7.1%)	24 (10.0%)	36 (7.4%)
Total	138 (100%)	198 (100%)	240 (100%)	489 (100%)

^{*}Other treatment refers to other combinations of treatment, i.e. surgery and radiotherapy, chemotherapy only, surgery and chemotherapy

Figure 1: Changes in anal cancer treatment over time in the Yorkshire region of England

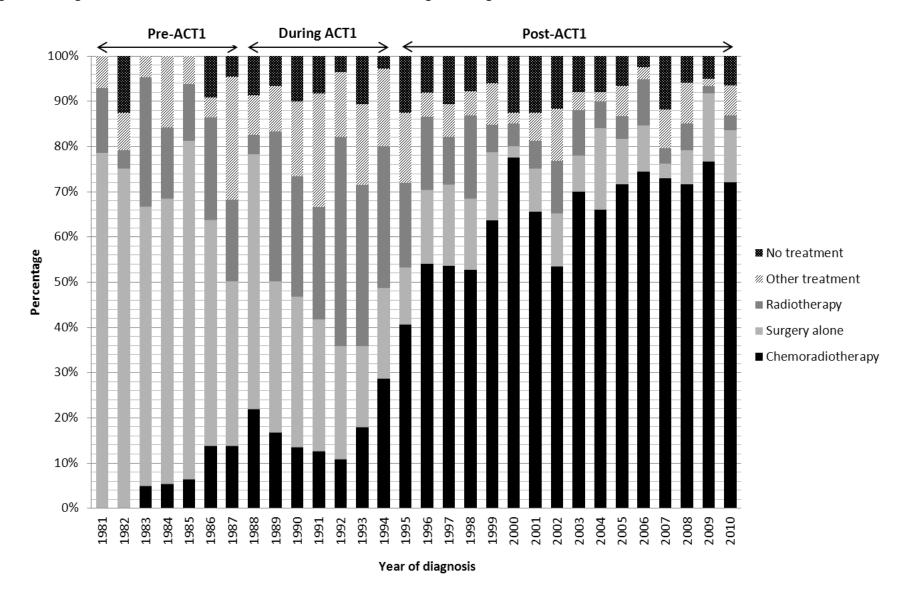
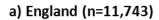
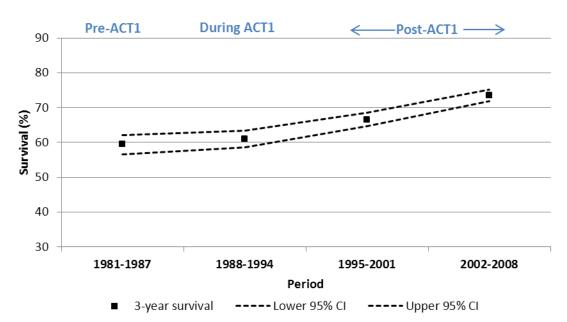
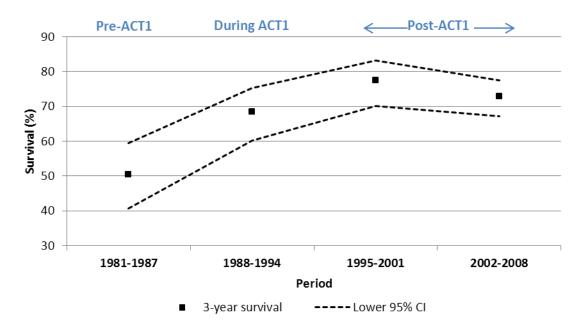


Figure 2: Three-year relative survival of anal cancer by period of diagnosis





b) Yorkshire (n=1,065)



References

- [1] Wilkinson J, Morris E, Downing A, Finan P, Aravani A, Thomas J *et al.* The rising incidence of anal cancer in England 1990-2010; a population-based study. *Colorectal Dis* 2014; **16**(7):234-9.
- [2] Leichman L, Nigro N, Vaitkevicius V, Considine B, Buroker T, Bradley G et al. Cancer of the anal canal. Model for preoperative adjuvant combined modality therapy. Am J Med 1985; 78(2):211-5.
- [3] Cummings B, Keane T, Thomas G, Harwood A, Rider W. Results and toxicity of the treatment of anal cancer carcinoma by radiation therapy or radiation therapy and chemotherapy.

 *Cancer 1984; 54:2062-8.
- [4] UKCCCR Anal Cancer Trial Working Party. Epidermoid anal cancer: results from the UKCCCR randomised trial of radiotherapy alone versus radiotherapy, 5-fluorouacil, and mitomycin. *Lancet* 1996; **348**:1049-54.
- [5] Bartelink H, Roelofsen F, Eschwege P, Rougier P, Bosset D, Gonzalez D *et al.* Concomitant radiotherapy and chemotherapy is superior to radiotherapy alone in the treatment of locally advanced anal cancer: results of a phase III randomized trial of the European Organisation for Research and Treatment of Cancer radiotherapy and gastrointestinal cooperative groups. *J Clin Oncol* 1997; **15**(5):2040-9.
- [6] Flam M, John M, Pajak T, Petrelli N, Myerson R, Doggett S *et al.* Role of mitomycin in combination with fluorouracil and radiotherapy, and of salvage chemoradiation in the definitive nonsurgical treatment of epidermoid carcinoma of the anal canal: results of a phase III randomized intergroup study. *J Clin Oncol* 1996; **14**(9):2527-39.
- [7] World Health Organisation. (1992) International Statistical Classification of Diseases and Related Health Problems. World Health Organisation, Geneva.

- [8] Parkin DM, Whelan SL, Ferlay J, Teppo L, Thomas DB (eds). (2002) Cancer Incidence in Five Continents, volume VIII. IARC Scientific Publication no 155. International Agency for Research on Cancer, Lyon.
- [9] Nigro N, Vaitkevicius V, Considine B. Combined therapy for cancer of the anal canal: a preliminary report. *Dis Colon Rectum* 1974; **15**:354-6.
- [10] Papillon J, Mayer M, Montbarbon J, Gerard J, Chassard J, Bailly C *et al.* A new approach to the management of epidermoid carcinoma of the anal canal. *Cancer* 1983; **51**(10):1830-7.
- [11] Goldman S, Ihre T, Seligson U. Squamous-cell carcinoma of the anus. A follow-up study of 65 patients. *Dis Colon Rectum* 1985; **28**(3):143-6.
- [12] Sischy B. The use of radiation therapy combined with chemotherapy in the management of squamous cell carcinoma of the anus and marginally resectable adenocarcinoma of the rectum. *Int J Rad Oncol Bio Phys* 1985; **11**:1587-93.
- [13] Northover J. Epidermoid cancer of the anus--the surgeon retreats. *J R Soc Med* 1991; **84**(7):389-90.
- [14] Bilimoria KY, Bentrem DJ, Rock CE, Stewart AK, Ko CY, Halverson A *et al.* Outcomes and prognostic factors for sqamous-cell carcinoma of the anal canal: analysis of patients from the National Cancer Database. *Dis Colon Rectum* 2009; **52**(4):624-31.
- [15] Nilsson PJ, Svensson C, Goldman S, Ljungqvist O, Glimelius B. Epidermoid anal cancer: a review of a population-based series of 308 consecutive patients treated according to prospective protocols. *Int J Rad Oncol Bio Phys* 2005; **61**(1):92-102.
- [16] Renehan A, Daunders M, Schofield P, O'Dwyer S. Patterns of local disease failure and outcome after salvage surgery in patients with anal cancer. *Br J Surg* 2005; **92**:605-14.