UNIVERSITY of York

This is a repository copy of A Scalable, Correct Time-stamped Stack.

White Rose Research Online URL for this paper: <u>https://eprints.whiterose.ac.uk/82800/</u>

Version: Accepted Version

Proceedings Paper:

Dodds, Mike orcid.org/0000-0002-4439-0130, Haas, Andreas and Kirsch, Christoph M. (2015) A Scalable, Correct Time-stamped Stack. In: Proceedings of the 42th annual ACM SIGPLAN-SIGACT symposium on Principles of programming languages. ACM

Reuse

Items deposited in White Rose Research Online are protected by copyright, with all rights reserved unless indicated otherwise. They may be downloaded and/or printed for private study, or other acts as permitted by national copyright laws. The publisher or other rights holders may allow further reproduction and re-use of the full text version. This is indicated by the licence information on the White Rose Research Online record for the item.

Takedown

If you consider content in White Rose Research Online to be in breach of UK law, please notify us by emailing eprints@whiterose.ac.uk including the URL of the record and the reason for the withdrawal request.



eprints@whiterose.ac.uk https://eprints.whiterose.ac.uk/

A Scalable, Correct Time-Stamped Stack



Mike Dodds

University of York mike.dodds@york.ac.uk Andreas Haas University of Salzburg ahaas@cs.uni-salzburg.at Christoph M. Kirsch University of Salzburg ck@cs.uni-salzburg.at

Abstract

Concurrent data-structures, such as stacks, queues, and deques, often implicitly enforce a total order over elements in their underlying memory layout. However, much of this order is unnecessary: linearizability only requires that elements are ordered if the insert methods ran in sequence. We propose a new approach which uses timestamping to avoid unnecessary ordering. Pairs of elements can be left unordered if their associated insert operations ran concurrently, and order imposed as necessary at the eventual removal.

We realise our approach in a new non-blocking datastructure, the TS (timestamped) stack. Using the same approach, we can define corresponding queue and deque datastructures. In experiments on x86, the TS stack outperforms and outscales all its competitors – for example, it outperforms the elimination-backoff stack by factor of two. In our approach, more concurrency translates into less ordering, giving less-contended removal and thus higher performance and scalability. Despite this, the TS stack is linearizable with respect to stack semantics.

The weak internal ordering in the TS stack presents a challenge when establishing linearizability: standard techniques such as linearization points work well when there exists a total internal order. We present a new stack theorem, mechanised in Isabelle, which characterises the orderings sufficient to establish stack semantics. By applying our stack theorem, we show that the TS stack is indeed linearizable. Our theorem constitutes a new, generic proof technique for concurrent stacks, and it paves the way for future weakly ordered data-structure designs.

Categories and Subject Descriptors D.1.3 [Programming languages]: Programming techniques – concurrent programing; E.1 [Data Structures]: Lists, stacks, and queues; F.3.1 [Logics and Meanings of Programs]: Specifying and Verifying and Reasoning about Programs

 ${\it Keywords}$ concurrent stack; linearizability; timestamps; verification

http://dx.doi.org/10.1145/2676726.2676963

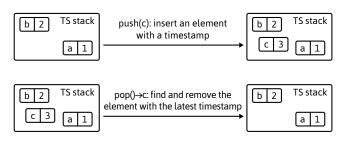


Figure 1: TS stack push and pop operations.

1. Introduction

This paper presents a new approach to building ordered concurrent data-structures, a realisation of this approach in a high-performance stack, and a new proof technique required to show that this algorithm is linearizable with respect to sequential stack semantics.

Our general approach is aimed at pool-like data-structures, e.g. stacks, queues and deques. The key idea is for insertion to attach timestamps to elements, and for these timestamps to determine the order in which elements should be removed. This idea can be instantiated as a stack by removing the element with the youngest timestamp, or as a queue by removing the element with the oldest timestamp. Both kinds of operation can be combined to give a deque. For most of this paper we will focus on the TS (timestamped) stack variant (the TS queue / deque variants are discussed briefly in §7). The TS stack push and pop are illustrated in Figure 1.

One might assume that generating a timestamp and adding an element to the data-structure has to be done together, atomically. This intuition is wrong: linearizability allows concurrent operations to take effect in any order within method boundaries – only sequential operations have to keep their order [14]. Therefore we need only order inserted elements if the methods inserting them execute sequentially. We exploit this fact by splitting timestamp generation from element insertion, and by allowing unordered timestamps. Two elements may be timestamped in a different order than they were inserted, or they may be unordered, but *only* when the surrounding methods overlap, meaning the elements could legitimately be removed in either order. The only constraint is that elements of sequentially executed insert operations receive ordered timestamps.

By separating timestamp creation from adding the element to the data-structure, our insert method can avoids two expensive synchronisation patterns – atomic-write-afterread (AWAR) and read-after-write (RAW). We take these patterns from [2], and refer to them collectively as *strong synchronisation*. Timestamping can be done by a stuttering counter or a hardware instruction like the x86 RDTSCP in-

Permission to make digital or hard copies of all or part of this work for personal or classroom use is granted without fee provided that copies are not made or distributed for profit or commercial advantage and that copies bear this notice and the full citation on the first page. Copyrights for components of this work owned by others than ACM must be honored. Abstracting with credit is permitted. To copy otherwise, or republish, to post on servers or to redistribute to lists, requires prior specific permission and/or a fee. Request permissions from permissions@acm.org.

POPL '15, January 15-17, 2015, Mumbai, India.

Copyright © 2015 ACM 978-1-4503-3300-9/15/01...\$15.00.

struction, neither of which require strong synchronization. Timestamped elements can be stored in per-thread singleproducer multiple-consumer pools. Such pools also do not require strong synchronization in the insert operation. Thus stack insertion avoids strong synchronization, radically reducing its cost.

The lack of synchronization in the insert operation comes at the cost of contention in the remove operation. Indeed, [2] proves that stacks, queues, and deques cannot be implemented without some strong synchronisation. Perhaps surprisingly, this problem can be mitigated by reducing the ordering between timestamps: intuitively, less ordering results in more opportunities for parallel removal, and thus less contention. To weaken the element order, we associate elements with *intervals* represented by pairs of timestamps. Interval timestamps allow our TS stack to achieve performance and scalability better than state-of-the-art concurrent stacks. For example, we believe the elimination-backoff stack is the current world leader; in our experiments on x86, the TS stack outperforms it by a factor of two.

Establishing correctness for the TS stack presents a challenge for existing proof methods. The standard approach would be to locate linearization points, syntactic points in the code which fix the order that methods take effect. This simply does not work for timestamped structures, because the order of overlapping push operations is fixed by the order of future pop operations. In the absence of pop operations, elements can remain entirely unordered. We solve this with a new theorem, mechanised in the Isabelle proof assistant, which builds on Henzinger et al.'s aspect-oriented technique [12]. Rather than a total order, we need only generate an order from push to pop operations, and vice versa, which avoids certain violations. This order can be generated from syntactic points in the TS stack code, allowing us to show that it is correct. Our stack theorem is generic, not tied to the TS stack. By generalising away from linearization points, it paves the way for future concurrent data-structures which weaken internal ordering.

Contribution. To summarise, our contributions are:

- A new class of data-structure based on timestamping, realised as a stack, queue, and deque.
- A new optimisation strategy, interval timestamping, which exploits the weak ordering permitted by timestamped data-structures.
- A new proof technique for establishing the linearizability of concurrent stacks, and a mechanisation of the core theorem in Isabelle.
- A detailed application of this proof technique to show that the TS stack is linearizable with respect to its sequential specification.
- An experimental evaluation showing our TS stack outperforms the best existing concurrent stacks.

Artifacts. We have produced two research artifacts:

- The TS stack itself, implemented in C, along with queue and deque variants, and benchmark code used to test it.
- The Isabelle mechanisation of our stack theorem.

Both artifacts are included with the supplementary material on the ACM digital library, and are also available from the TS stack webpage:

http://scal.cs.uni-salzburg.at/tsstack/

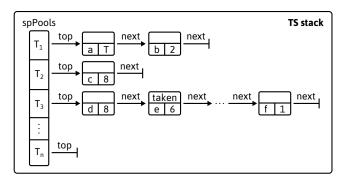


Figure 2: The TS stack data-structure.

Paper structure. §2 describes the key ideas behind the TS stack, then in §3 we describe the algorithm in detail. In §4 we describe our proof technique, while in §5 we use it to establish that the TS stack is linearizable. In §6 we discuss our experiments. §7 discusses TS queue and deque variants. §8 surveys the related work. §9 concludes.

Longer proofs and other auxiliary material are included in supplementary appendices, available on the ACM digital library. Appendix A discusses the Isabelle proof of our core stack theorem. Appendix B gives further details about our TS stack linearizability proof. Appendix C gives a proof of correctness for our intermediate TS buffer data-structure.

2. Key Ideas

Algorithm structure. The TS stack marks elements with timestamps recording the order they were pushed. Elements are popped according to this timestamp order. Figure 2 shows the stack's internal structure. Each thread T_1 - T_n which is accessing the stack has an associated single-producer multi-consumer pool, implemented as a linked list (we call these *SP pools*). These are linked from a common array spPools. Every element on the stack is stored in the SP pool of the thread that pushed it.

Pushing to the TS stack involves (1) adding a node to the head of the thread's SP pool, (2) generating a new timestamp, and (3) attaching the timestamp to the node. Thus un-timestamped nodes are visible to other threads – we write these in Figure 2 as the maximal value, \top . As nodes are only added by one thread to each SP pool, elements in a single pool are totally ordered by timestamp, and no synchronisation is needed when pushing.

Popping from the TS stack involves (1) searching all the SP pools for an element with a maximal timestamp, and (2) attempting to remove it. This process repeats until an element is removed successfully. As each SP pool is ordered, searching only requires reading the head of each pool in turn. Timestamps in different pools may be mutually unordered – for example when two timestamps are equal. Thus more than one element may be maximal, and in this case, either can be chosen. To remove a node, the thread writes to a flag in the node marking it as taken. Multiple threads may try to remove the same node, so an atomic compare-and-swap (CAS) instruction ensures at most one thread succeeds.

Accessing the heads of multiple per-thread pools imposes a cost through cache contention. However, our experiments show that this can be less expensive than contention on a single location with an opportunistic compare-and-swap approach. In our experiments, we mitigate contention and thereby improve performance by introducing a small NOP delay to the pop search loop. However, even without this optimisation, the TS stack outperforms the EB stack by a factor of two.

We have experimented with various implementations for timestamping itself. Most straightforwardly, we can use a strongly-synchronised fetch-and-increment counter. We can avoid unnecessary increments by using a compare-and-swap to detect when the counter has already been incremented. We can avoid strong synchronisation entirely by using a vector of thread-local counters, meaning the counter may stutter (many elements get the same timestamp). We can also use a hardware timestamping operation – for example the **RDTSCP** instruction which is available on all modern x86 hardware. Our benchmarks show that hardware timestamping provides the best push performance. However, the picture is more complicated in the presence of optimisation. See §6 for our experiments.

Optimisations. Timestamping enables several optimisations of the TS stack, most importantly elimination (a standard strategy in the literature), and interval timestamping (a contribution of this paper).

In a stack, a concurrent push and pop can always soundly eliminate each other, irrespective of the state of the stack [9]. Therefore a thread can remove any concurrently inserted element, not just the stack top. Unlike [9], our mechanism for detecting elimination exploits the existence of timestamps. We read the current time at the start of a pop; any element with a later timestamp has been pushed during the current pop, and can be eliminated.

Surprisingly, it is not optimal to insert elements as quickly as possible. The reason is that removal is quicker when there are many unordered maximal elements, reducing contention and avoiding failed CASes. To exploit this, we define timestamps as *intervals*, represented by a pair of start and end times. Overlapping interval timestamps are considered unordered, and thus there can be *many* top elements in the stack. To implement this, the algorithm includes a delay for a predetermined interval after generating a start timestamp, then generates an end timestamp.

Pausing allows us to trade off the performance of push and pop: an increasing delay in insertion can reduce the number of retries in pop (for evidence see §6.2). Though pausing may appear as an unnecessary overhead to a push, our experiments show that optimal delay times $(4 \, \mu s - 8 \, \mu s)$ are actually shorter than e.g. an atomic fetch-and-inc on a contended memory location. By weakening the order of stored elements, interval timestamping can substantially increase overall throughput and decrease the latency of pops.

Similarly, although interval timestamping increases the non-determinism of removal (i.e. the variance in the order in which pushed elements are popped), this need not translate into greater overall non-determinism compared to other high-performance stacks. A major source of nondeterminism in existing concurrent data-structures is in fact contention [7]. While interval timestamping increases the potential for non-determinism in one respect, it decreases it in another.

Performance vs. Elimination-Backoff stack. To the best of our knowledge the Elimination-Backoff (EB) stack [9] is the fastest stack previously proposed. In our experiments (§6.1) the TS stack configured with elimination and interval timestamping outperforms the EB stack by a factor of two. Several design decisions contribute to this success. The lack of insert-contention and mitigation of contention in the

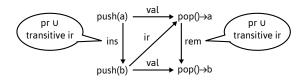


Figure 3: Non-LIFO behaviour forbidden by stack theorem.

remove makes our stack fast even without elimination. Also, timestamping allows us to integrate elimination into normal stack code, rather than in separate back-off code.

Algorithm correctness. Intuitively, the TS stack is correct because any two push operations that run sequentially receive ordered timestamps, and are therefore removed in LIFO order. Elements arising from concurrent push operations may recieve unordered timestamps, and may be removed in either order, but this does not affect correctness.

To formally prove that a stack is correct, i.e. linearizable with respect to stack semantics, we need to show that for any execution there exists a total linearization order. However, proving this directly is challenging, because the order between parallel push operations can be fixed by the order on later pop operations, while the order between parallel pop operations can likewise be fixed by earlier pushes.

Instead, we use a new *stack theorem* which removes the need to find a total linearization order. Intuitively, our theorem requires that if two elements are on the stack, then the younger element is popped first (i.e. LIFO ordering).

It is important that all operations take a consistent view on which elements are on the stack. To express this, our stack theorem require a relation which states whether a push takes logical effect before or after a pop. We call this ir, for 'insert-remove'. The ir relation is the crux of the linearization order: surprisingly, our theorem shows that it is the only part that matters. Thus, the stack theorem relieves us of the need to resolve problematic ordering between parallel push or parallel pop operations.

The stack theorem also uses two other relations: *precedence*, **pr**, which relates methods that run in sequence; and *value*, **val**, which relates a push to the pop removing the associated value. Loosely, the theorem has the following form:

If for every execution there exist ir, pr, val relations that are order-correct, then the algorithm is linearizable with respect to sequential stack semantics.¹

Order-correctness rules out non-LIFO behaviour. Intuitively, the situation shown in Figure 3 is forbidden: if push(a) and push(b) are ordered, and push(b) is related to $pop() \rightarrow a$ in ir, then the two pops cannot also be ordered $pop() \rightarrow a$ before $pop() \rightarrow b$ – this would violate LIFO ordering.

As pr and val can easily be extracted from an execution, establishing linearizability amounts to showing the existence of a consistent ir. This is analogous to finding the linearization order, but ir can be constructed much more easily for the TS stack. We use a modified version of the linearization point method, but rather than a single order, we identify two and combine them to build ir.

• vis (for 'visibility'). A push(a) and pop are ordered by vis if the value a inserted by push was in a SP pool when the pop started, and so could have been visible to it.

 $^{^1}$ Additionally, the full theorem requires the algorithm is linearizable with respect to sequential set semantics. This guarantees non-LIFO properties such as absence of duplication.

• rr (for 'remove-remove'). Two operations $pop() \rightarrow a$ and $pop() \rightarrow b$ are ordered in rr if elements a and b are removed in order from the underlying SP pools.

Building ir is more than just merging these two relations because they may contradict one another. Instead, ir is built by taking vis as a core, and using rr to correct cases that contradict LIFO order. Our proof of correctness (§5) shows that this is always possible, which establishes that the TS stack is linearizable.

3. The TS Stack in Detail

We now present our TS stack algorithm in detail. Listing 1 shows the TS stack code. This code manages the collection of thread-specific SP pools linked from the array **spPools**. We factor the SP pool out as a separate data-structure supporting the following operations:

- insert insert an element without attaching a timestamp, and return a reference to the new node.
- getYoungest return a reference to the node in the pool with the youngest timestamp, together with the top pointer of the pool.
- remove tries to remove the given node from the pool. Return true and the element of the node or false and NULL depending whether it succeeds.

We describe our implementation of the SP pool in §3.1. Listing 1 also assumes the timestamping function newTimestamp - various implementations are discussed in §3.2.

We can now describe Listing 1. To push an element, the TS stack inserts an un-timestamped element into the current thread's pool (line 13), generates a fresh timestamp (line 14), and sets the new element's timestamp (line 15).

A pop iteratively scans over all SP pools (line 35-54) and searches for the node with the youngest timestamp in all SP pools (line 48-53). The binary operator $<_{TS}$ is timestamp comparison. This is just integer comparison for non-interval timestamps – see §3.2. If removing the identified node succeeds (line 63) then its element is returned (line 26). Otherwise the iteration restarts.

For simplicity, in Listing 1 threads are associated statically with slots in the array **spPools**. To support a dynamic number of threads, this array can be replaced by a linked list for iteration in pop, and by a hashtable or thread-local storage for fast access in push.

Elimination and emptiness checking. Code in gray in Listing 1 handles elimination and emptiness checking.

Elimination [9] is an essential optimisation in making our stack efficient. It is permitted whenever a push and pop execute concurrently. To detect opportunities for elimination, a pop reads the current time when it starts (line 20). When searching through the SP pools, any element with a later timestamp must have been pushed during the current pop, and can be eliminated immediately (lines 46-47).

To check whether the stack is empty, we reuse an approach from [8]. When scanning the SP pools, if a pool indicates that it is empty, then its **top** pointer is recorded (lines 40-43). If no candidate for removal is found then the SP pools are scanned again to check whether their **top** pointers have changed (lines 56-60). If not, the pools must have been empty between the first and second scan. The linearizability of this emptiness check has been proved in [8].

Listing 1: TS stack algorithm. The SP pool is defined in Listing 2 and described in $\S3.1$, timestamps are discussed in $\S3.2$. The gray highlighted code deals with the emptiness check and elimination.

```
1 TSStack{
   Node{
2
3
      Element element,
4
      Timestamp timestamp,
5
      Node next,
6
      Bool taken
   };
7
8
9
   SPPool[maxThreads] spPools;
10
11
    void push(Element element){
12
      SPPool pool=spPools[threadID];
      Node node=pool.insert(element);
13
      Timestamp timestamp=newTimestamp();
14
15
      node.timestamp=timestamp;
   }
16
17
   Element pop(){
18
      // Elimination
19
20
      Timestamp startTime=newTimestamp();
21
      Bool success;
      Element element;
22
23
      do{
24
        <success,element>=tryRem(startTime);
25
      } while (!success);
26
      return element;
   }
27
28
29
    <Bool, Element > tryRem (Timestamp startTime) {
      Node youngest=NULL;
30
31
      Timestamp timestamp=-1;
      SPPool pool;
32
      Node top;
33
34
      Node[maxThreads] empty;
      for each(SPPool current in spPools){
35
36
        Node node:
37
        Node poolTop;
        <node, poolTop >= current.getYoungest();
38
39
        // Emptiness check
40
        if (node == NULL) {
41
          empty[current.ID]=poolTop;
42
          continue;
43
        }
        Timestamp nodeTimestamp=node.timestamp;
44
        // Elimination
45
46
        if(startTime <_TS nodeTimestamp)</pre>
          return current.remove(poolTop,node);
47
48
        if(timestamp <_{TS} nodeTimestamp){
          voungest=node;
49
50
          timestamp=nodeTimestamp;
51
          pool=current;
52
          top=poolTop;
53
        }
      }
54
55
      // Emptiness check
      if (youngest == NULL) {
56
57
        for each(SPPool current in spPools){
          if (current.top!=empty[current.ID])
58
59
             return <false,NULL>;
60
        }
61
        return <true,EMPTY>;
      3
62
63
      return pool.remove(top,youngest);
   }
64
65 }
```

Listing 2: SP pool algorithm. The gray highlighted code deals with the unlinking of taken nodes.

```
66 SPPoolf
    Node top;
67
68
    Int ID; // The ID of the owner thread.
69
70
    init(){
71
       Node sentinel=
72
         createNode(element=NULL,taken=true);
73
       sentinel.next=sentinel;
       top=sentinel:
74
    }
75
76
    Node insert(Element element){
77
78
       Node newNode=
         createNode(element=element,taken=false);
79
80
       newNode.next=top;
81
       top=newNode;
82
       Node next=newNode.next; // Unlinking
83
       while (next->next!=next && next.taken)
         next=next->next;
84
85
       newNode.next=next;
86
       return newNode;
    }
87
88
    <Node, Node> getYoungest(){
89
       Node oldTop=top;
90
       Node result=oldTop;
91
       while(true){
92
         if (!result.taken)
93
94
           return <result,oldTop>;
95
         else if (result.next==result)
96
           return <NULL,oldTop>;
97
         result=result.next;
       }
98
99
    }
100
101
    <Bool, Element > remove(Node oldTop, Node node){
102
       if(CAS(node.taken,false,true)){
         CAS(top,oldTop,node); // Unlinking
103
104
         // Unlink nodes before node in the list.
         if(oldTop!=node)
105
106
           oldTop.next=node;
         // Unlink nodes after node in the list.
107
108
         Node next=node.next;
109
         while (next->next!=next && next.taken)
110
           next=next->next;
111
         node.next=next;
112
         return <true,node.element>;
       3
113
114
       return <false,NULL>;
    }
115
116 }
```

3.1 SP Pool

The SP pool (Listing 2) is a singly linked list of nodes accessed by a top pointer. A node consists of a next pointer for the linked list, the element it stores, the timestamp assigned to the element, and a taken flag. The singly linked list is closed at its end by a sentinel node pointing to itself (line 73). Initially the list contains only the sentinel node. The taken flag of the sentinel is set to true indicating that the sentinel does not contain an element. The top pointer is annotated with an ABA-counter to avoid the ABA-problem [13].

Elements are inserted into the SP pool by adding a new node (line 78) at the head of the linked list (line 80-81).

To remove an element the taken flag of its node is set atomically with a CAS instruction (line 102). getYoungest iterates over the list (line 90-98) and returns the first node which is not marked as taken (line 94). If no such node is found, getYoungest returns <NULL,oldTop> (line 96).

Unlinking taken nodes. Nodes marked as taken are considered removed from the SP pool and are therefore ignored by getYoungest and remove. However, to reclaim memory and to reduce the overhead of iterating over taken nodes, nodes marked as taken are eventually unlinked either in insert (line 82-85) or in remove (line 103-111).

To unlink we redirect the **next** pointer from a node *a* to a node *b* previously connected by a sequence of **taken** nodes (line 85, line 106, and line 111). In **insert** the nodes between the new node and the next un-**taken** node are unlinked, and in **remove** the nodes between the old top node and the removed node, and between the removed node and the next un-**taken** node are unlinked. Additionally **remove** tries to unlink all nodes between **top** and the removed node (line 103). By using **CAS**, we guarantee that no new node has been inserted between the **top** and the removed node.

3.2 Timestamping Algorithms

TS-atomic: This algorithm takes a timestamp from a global counter using an atomic fetch-and-increment instruction. Such instructions are available on most modern processors – for example the LOCK XADD instruction on x86.

TS-hardware: This algorithm uses the x86 RDTSCP instruction [16] to read the current value of the TSC register. The TSC register counts the number of processor cycles since the last reset.

TSC was not originally intended for timestamping, so an obvious concern is that it might not be synchronised across cores. In this case, relaxed-memory effects could lead to stack-order violations. We believe this is not a problem for modern CPUs. Ruan et al. [20] have tested RDTSCP on various x86 systems as part of their transactional memory system. Our understanding of [20] and the Intel x86 architecture guide [16] is that RDTSCP should provide sufficient synchronisation on recent multi-core and multi-socket machines. We have also observed no violations of stack semantics in our experiments across different machines. Aside from RDTSCP, we use C11 sequentially consistent atomics throughout, forbidding all other relaxed behaviours.

However, we have an ecdotal reports that RDTSCP is not synchronised on older x86 systems. Furthermore, memory order guarantees offered by multi-processors are often under-specified and inaccurately documented – see e.g. Sewell et. al.'s work on a formalized x86 model [21] (which does not cover RDTSCP). Implementors should test RDTSCP thoroughly before using it to generate timestamps on substantially different hardware. We hope the TS stack will motivate further research into TSC, RDTSCP, and hardware timestamp generation more generally.

TS-stutter: This algorithm uses thread-local counters which are synchronized by Lamport's algorithm [17]. To generate a new timestamp a thread first reads the values of all thread-local counters. It then takes the maximum value, increments it by one, stores it in its thread-local counter, and returns the stored value as the new timestamp. Note that the TS-stutter algorithm does not require strong synchronization. TS-stutter timestamping may return the same timestamp multiple times, but only if these timestamps were generated concurrently. Listing 3: TS-CAS algorithm. The gray highlighted code is an optimisation to avoid unnecessary CAS.

```
117 TS_cas{
    int counter=1;
118
119
    Timestamp newTimestamp(){
120
121
      int timestamp=counter;
      pause(); // delay optimisation.
122
       int timestamp2=counter;
123
       if (timestamp != timestamp2)
124
         return [timestamp,timestamp2-1];
125
126
       if(CAS(counter,timestamp,timestamp+1))
127
         return [timestamp,timestamp];
128
       return [timestamp,counter-1];
129
    }
130 }
```

TS-interval: This algorithm does not return one timestamp value, but rather an interval consisting of a pair of timestamps generated by one of the algorithms above. Let [a, b] and [c, d] be two such interval timestamps. They are ordered $[a, b] <_{\mathsf{TS}} [c, d]$ if and only if b < c. That is, if the two intervals overlap, the timestamps are unordered. The TS-interval algorithm is correct because for any two interval timestamps [a, b] and [c, d], if these intervals are generated sequentially, then b is generated before c and therefore b < c, as discussed above.

In our experiments we use the TS-hardware algorithm (i.e. the x86 RDTSCP instruction) to generate the start and end of the interval, because it is faster than TS-atomic and TS-stutter. Adding a delay between the generation of the two timestamps increases the size of the interval, allowing more timestamps to overlap and thereby reducing contention during element removal. The effect of adding a delay on overall performance is analyzed in Section 6.2.

TS-CAS: This algorithm is an optimisation of TS-atomic combined with interval timestamps. It exploits the insight that the shared counter needs only be incremented by *some* thread, not necessarily the current thread. In a highly concurrent situation, many threads using TS-atomic will increment the counter unnecessarily. The TS-CAS algorithm instead uses CAS failure to detect when the counter has been incremented. CAS failure without retrying is comparatively inexpensive, so this scheme is fast despite using strong synchronisation.

Source-code for TS-CAS is given in Listing 3. The algorithm begins by reading the counter value (line 121). If the CAS in line 126 succeeds, then the timestamp takes the counter's original value as its start and end (line 127). If the CAS fails, then another concurrent call must have incremented the counter, and TS-CAS does not have to. Instead it returns an interval starting at the original counter value and ending at the new value minus one (line 128). This interval will overlap with concurrent calls to newTimestamp, but will not overlap with any intervals created later.

Similar to TS-interval, adding a small delay between reading the counter value and attempting the CAS can improve performance. Here this not only increases the number of overlapping intervals, but also reduces contention on the global counter. Contention is reduced further by line 123-125, a standard CAS optimisation. If the value of counter changed during the delay, then the CAS in line 126 is guaranteed to fail. Instead of executing the CAS we can immediately return an interval timestamp. Our experiments show that in high-contention scenarios the performance of TS-CAS with a delay is up to 3x faster than without a delay.

4. Correctness Theorem for Stacks

Linearizability [14] is the *de facto* standard correctness condition for concurrent algorithms.² It ensures that every behaviour observed by an algorithm's calling context could also have been produced by a sequential (i.e. atomic) version of the same algorithm. We call the ideal sequential version of the algorithm the *specification*, e.g. below we define a sequential stack specification.

Interactions between the algorithm and calling context in a given execution are expressed as a *history*. Note that our formulation is specialised to pool-like data-structures, because the val relation embeds the connection between an operation which inserts a value, and the operation that receives it (e.g. a push and corresponding pop).

Definition 1. A history \mathcal{H} is a tuple $\langle \mathcal{A}, \mathsf{pr}, \mathsf{val} \rangle$ where \mathcal{A} is a finite set of operations (for example, push(5)), and $\mathsf{pr}, \mathsf{val} \subseteq \mathcal{A} \times \mathcal{A}$ are the precedence and value relations, respectively. A history is sequential if pr is a total order.

A history is extracted from a *trace*, \mathcal{T} , the interleaved sequence of events that took place during an execution of the algorithm. To extract the history, we first generate the set \mathcal{A} of executed operations in the trace (as is standard in linearizability, assume that all calls have corresponding returns). A pair (x, y) is in pr if the return event of operation x is ordered before the call event of y in \mathcal{T} . A pair (x, y) is in val if x is an insert, y a remove, and the value inserted by x was removed by y. Note that we assume that values are unique.

Linearizability requires that algorithms only interact with their calling context through call and return events. Therefore, a history captures all interactions between algorithm and context. We thus define a data-structure specification as just a set of histories (e.g. STACK is the set of histories produced by an ideal sequential stack). Linearizability is defined by relating implementation and specification histories.

Definition 2. A history $\langle \mathcal{A}, \mathsf{pr}, \mathsf{val} \rangle$ is linearizable with respect to some specification \mathcal{S} if there exists a linearization order pr^T such that $\mathsf{pr} \subseteq \mathsf{pr}^T$, and $\langle \mathcal{A}, \mathsf{pr}^T, \mathsf{val} \rangle \in \mathcal{S}$. An implementation C is linearizable with respect to \mathcal{S} if

An implementation C is linearizable with respect to S if any history \mathcal{H} arising from the algorithm is linearizable with respect to S.

The problem with linearization points. Proving that a concurrent algorithm is linearizable with respect to a sequential specification amounts to showing that, for every possible execution, there exists a total linearization order. The standard strategy is a simulation-style proof where the implementation and specification histories are constructed in lock-step. The points where the specification 'takes effect' are known as *linearization points* – to simplify the proof,

 $^{^2}$ Our formulation of linearizability differs from the classic one [14]. Rather than have a history record the total order on calls and returns, we convert this information into a strict partial order pr. Likewise, linearizability between histories is defined by inclusion on orders, rather than by reordering call and return events. This approach, taken from [4], is convenient for us because our stack theorem is defined by constraints on orders. However, the two formulations are equivalent.

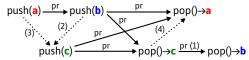
these are often associated with points in the implementation's syntax. Conceptually, when a linearization point is reached, the method is appended to the linearization order.

It has long been understood that linearization points are a limited approach. Simulation arguments work poorly for many non-blocking algorithms because the specification history is not precisely determined by the implementation. Algorithms may have linearization points dictated by complex interactions between methods, or by non-deterministic future behaviour. The TS stack is a particularly acute example of this problem. Two push methods that run concurrently may insert elements with unordered timestamps, giving no information to choose a linearization order. However, if the elements are later popped sequentially, an order is imposed on the earlier pushes. Worse, ordering two pushes can implicitly order other methods, leading to a cascade of linearizations back in time.

Consider the following history. Horizontal lines represent execution time, \downarrow represents calls, and \uparrow returns.

↓ pu	sh(<mark>a)</mark> ↑ ↓ push(^{b)} ↑	↓	pop() →a	
t	push(c)		Ļ	pop()→ c †↓ pop()→	<mark>b ↑</mark>

This history induces the precedence order pr represented by solid lines in the following graph.



First consider the history immediately before the return of $pop() \rightarrow c$ (i.e. without order (1) in the graph). As push(b) and push(c) run concurrently, elements b and c may have unordered timestamps. At this point, there are several consistent ways that the history might linearize, even given access to the TS stack's internal state.

Now consider the history after $pop()\rightarrow b$. Dotted edges represent linearization orders forced by this operation. As cis popped before b, LIFO order requires that push(b) has to be linearized before push(c) – order (2). Transitivity then implies that push(a) has to be ordered before push(c)– order (3). Furthermore, ordering push(a) before push(c)requires that $pop()\rightarrow c$ is ordered before $pop()\rightarrow a$ – order (4). Thus a method's linearization order may be fixed long after it returns, frustrating any attempt to identify linearization points.

Specification-specific conditions (AKA aspects). For a given sequential specification, it may not be necessary to find the entire linearization order to show that an algorithm is linearizable. A degenerate example is the specification which contains all possible sequential histories; in this case, we need not find a linearization order, because any order consistent with **pr** will do. One alternative to linearization points is thus to invent special-purpose conditions for particular sequential specifications.

Henzinger et al. [12] have just such a set of conditions for queues. They call this approach *aspect-oriented*. One attractive property of their approach is that their queue conditions are mostly expressed using precedence order, pr. In other words, most features of queue behaviour can be checked without locating linearization points at all. (The exception is emptiness checking, which also requires special treatment in our approach – see below.) Stack and set specifications. Our theorem makes use of two sequential specifications: STACK, and a weaker specification SET that does not respect LIFO order. We define the set of permitted histories by defining updates over abstract states. Assume a set of values Val. Abstract states are finite sequences in Val*. Let $\sigma \in$ Val* be an arbitrary state. In STACK, push and pop have the following sequential behaviour ('.' means sequence concatenation):

- push(v) Update the abstract state to $\sigma \cdot [v]$.
- pop() If $\sigma = []$, return EMPTY. Otherwise, σ must be of the form $\sigma' \cdot [v']$. Update the state to σ' , return v'.

In SET, push is the same, but pop behaves as follows:

 pop() – If σ = [], return EMPTY. Otherwise, σ must be of the form σ' · [v'] · σ". Update the state to σ' · σ", return v'.

4.1 The Stack Theorem

We have developed stack conditions sufficient to ensure linearizability with respect to STACK. Unlike [12], our conditions are not expressed using only pr (indeed, we believe this would be impossible – see §4.2). Rather we require an auxiliary insert-remove relation ir which relates pushes to pops and vice versa, but that does not relate pairs of pushes or pairs of pops. In other words, our theorem shows that for stacks it is sufficient to identify just *part* of the linearization order.

We begin by defining the helper orders ins and rem over push operations and pop operations, respectively. Informally, ins and rem are fragments of the linearization order that are imposed by the combination of ir and the precedence order pr. In all the definitions in this section, assume that $\mathcal{H} = \langle \mathcal{A}, pr, val \rangle$ is a history. Below we write +a, +b, +c etc. for push operations, and -a, -b, -c etc. for pop operations.

Definition 3 (derived orders ins and rem). Assume an insert-remove relation ir.

- For all $+a, +b \in \mathcal{A}, +a \xrightarrow{\text{ins}} +b$ if either $+a \xrightarrow{\text{pr}} +b$ or there exists an operation $-c \in \mathcal{A}$ with $+a \xrightarrow{\text{pr}} -c \xrightarrow{\text{ir}} +b$.
- For all $-a, -b \in \mathcal{A}, -a \xrightarrow{\text{rem}} -b$ if either $-a \xrightarrow{\text{pr}} -b$ or there exists an operation $+c \in \mathcal{A}$ with $-a \xrightarrow{\text{ir}} +c \xrightarrow{\text{ir}} -b$.

The order ins expresses ordering between pushes imposed either by precedence, or transitively by insert-remove. Likewise rem expresses ordering between pops. Using ins and rem, we can define order-correctness, which expresses the conditions necessary to achieve LIFO ordering in a stack.

In our formulation ins is weaker than rem - note the pr rather than ir in the final clause. However, our stack theorem also holds if the definitions are inverted, with rem weaker than ins. The version above is more convenient in verifying the TS stack.

Definition 4 (alternating). We call a relation r on A alternating if every pair $+a, -b \in A$ consisting of one push and one non-empty pop is ordered, and no other pairs are ordered.

Definition 5 (order-correct). We call \mathcal{H} order-correct if there exists an alternating relation ir on \mathcal{A} , and derived orders ins and rem, such that:

- 1. ir \cup pr is cycle-free; and
- 2. Let $+a, -a, +b \in \mathcal{A}$ with $+a \xrightarrow{\mathsf{val}} -a$ and $+a \xrightarrow{\mathsf{pr}} -a$. If $+a \xrightarrow{\mathsf{ins}} +b \xrightarrow{\mathsf{ir}} -a$, then there exists $-b \in \mathcal{A}$ with $+b \xrightarrow{\mathsf{val}} -b$ and $-a \xrightarrow{\mathsf{rem}} -b$;

Condition (2) is at the heart of our proof approach. It forbids the non-LIFO behaviour illustrated in Figure 3.

Order-correctness *only* imposes LIFO ordering; it does not guarantee non-LIFO correctness properties. For a stack these are (1) elements should not be lost; (2) elements should not be duplicated; (3) popped elements should come from a corresponding push; and (4) pop should report EMPTY correctly. The last is subtle, as it is a global rather than pairwise property: pop should return EMPTY only at a point in the linearization order where the abstract stack is empty.

Fortunately, these properties are also orthogonal to LIFO ordering: we just require that the algorithm is linearizable with respect to SET (simple to prove for the TS stack). For properties (1)-(3) it is trivial why this is sufficient. For emptiness checking, any history satisfying SET can be split into sub-histories free of pop-empty. As a pop-empty can only occur when no elements are in the data-structure, any such partitioning is also valid in STACK. Thus, the correctness of emptiness checking can be established separately from LIFO ordering.

Theorem 1 (stack correctness). Let C be a concurrent algorithm. If every history arising from C is order-correct, and C is linearizable with respect to SET, then C is linearizable with respect to STACK.

Proof. Here we only sketch five stages of the proof. For full details see supplementary Appendix A. (1) Order all pop operations which do not return empty and which are ordered with their matching push operation in the precedence order. (2) Adjust the ir relation to deal with the definition of ins discussed above. Again we ignore all push-pop pairs with overlapping execution times. (3) Order all push operations which remain unordered after the first two stages and show that the resulting order is within STACK. (4) Show that push-pop pairs with overlapping execution times can always be added to a correct linearization order without violating STACK. (5) Show that also pop operations which return EMPTY can always be added to a correct linearization order as long as they are correct with respect to SET.

For the TS stack, the advantage of Theorem 1 is that problematic orderings need not be resolved. In the example discussed above, push(a) and push(c) can be left unordered in ir, removing the need to decide their eventual linearization order; likewise $pop() \rightarrow a$ and $pop() \rightarrow c$. As we show in the next section, the ir relation *can* be extracted from the TS stack using an adapted version of the linearization point method.

Our stack theorem is generic, not tied to the TS stack. It characterises the internal ordering sufficient for an algorithm to achieve stack semantics. As well as sound, it is complete – for any linearizable stack, ir can be trivially projected from the linearization order. For CAS-based stacks such as Treiber's famous non-blocking stack [22] it is simple to see intuitively why the theorem applies. If two pushes are ordered, then their CASes are ordered. As a result their elements will be ordered in the stack representation and removed in order.

Intuitively, our theorem seems close to the lower bound for stack ordering. The next section (§4.2) provides evidence for this by ruling out the class of weaker formulations without ir. Intuitively, we would expect any concurrent stack to enforce orders as strong as the ones in our theorem. Thus, Theorem 1 points towards fundamental constraints on the structure of concurrent stacks.

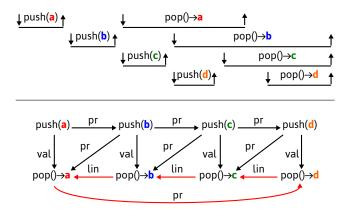


Figure 4: Top: example non-linearizable execution exhibiting non-local behaviour. Bottom: corresponding graph projecting out pr, val, and lin relations.

Mechanisation. We have mechanised Theorem 1 in the Isabelle theorem prover. The source files for this proof are provided in supplementary file stackthm.tgz. Supplementary Appendix A discusses the structure of our mechanisation alongside with an informal proof of the theorem.

4.2 Why the Insert-Remove Relation is Necessary

Theorem 1 builds on a similar theorem for queues proved by Henzinger et al. [12]. As in our definition of order-correctness (Definition 5), their theorem forbids certain bad orderings between operations. However, their conditions are defined purely in terms of precedence, pr, and value, val – they do not require the auxiliary insert-remove relation ir.

We believe that any stack theorem similar in structure to ours must require some additional information like ir (and as a corollary, that checking linearizability for stacks is fundamentally harder than for queues). By 'similar', we mean a local theorem defined by forbidding a finite number of finite-size bad orderings. It is this locality that makes our theorem and Henzinger's so appealing. It reduces datastructure correctness from global ordering to ruling out a number of specific bad cases.

Our key evidence that the insert-remove relation is needed is the execution shown in Figure 4 (top). This execution as a whole is not linearizable – this can be seen more clearly in corresponding graph in Figure 4 (bottom), which projects out the pr and val relations. Here lin is the linearization order forced by LIFO ordering. The $pr \cup lin$ edges form a cycle, contradicting the requirement that linearization order is acyclic and includes pr.

However, if for any $i \in \{a, b, c, d\}$ the corresponding push(i)-pop(i) pair is deleted, the execution becomes linearizable. Intuitively, doing this breaks the cycle in $lin \cup pr$ that appears above. Thus, any condition based on precedence that is smaller than this whole execution cannot forbid it – otherwise it would forbid legitimate executions. Worse, we can make arbitrarily large bad executions of this form. Thus no theorem based on finite-size condition can define linearizability for stacks. Our insert-remove relation introduces just enough extra structure to let us define a local stack theorem.

This kind of execution is not a problem for queues because ordering an insert-remove pair cannot constrain the insert-insert or remove-remove order of any other pair.

5. Proving the TS Stack Correct

We now prove the TS Stack correct. We use a two-level argument to separate concerns in the proof. By verifying a lower-level structure first, we hide the complexities of the data-structure from the higher-level proof.

- 1. Prove the linearizability of an intermediate structure called the TS buffer. This shows that the SP pools combine to form a single consistent pool, but does not enforce LIFO ordering.
- 2. Use our stack theorem (Theorem 1) to prove the TS stack is linearizable with respect to LIFO stack semantics. Linearizability lets us use the lower-level TS buffer in terms of its sequential specification.

5.1 TS Buffer Linearizability

The TS buffer is a 'virtual' intermediate data-structure, i.e. a proof convenience that does not exist in the algorithm syntax. (It would be easy to add, but would make our code more complex). The TS buffer methods are the lines in push and pop which modify the **spPools** array and thread-specific pools. Proving the TS buffer linearizable means these lines can be treated as atomic. We name the TS buffer operations as follows – line numbers refer to Listing 1. Note that where possible these names coincide with names in Listing 1.

- ins inserts an element into an SP pool (line 13).
- newTimestamp generates a new timestamp (line 14).
- setTimestamp assign a timestamp to a SP pool element (line 15).
- getStart record the current time at the beginning of a pop (line 20).
- tryRem search through the SP pools and try to remove the element with the youngest timestamp (line 24).

Note that newTimestamp and getStart have the same underlying implementation, but different abstract specifications. This is because they play different roles in the TS stack: respectively, generating timestamps for elements, and controlling elmination.

The abstract state of the TS buffer hides individual SP pools by merging all the elements into a single pool. As elements may be eliminated depending on when the method started, the abstract state also records snapshots representing particular points in the buffer's history.

As with STACK and SET, we define the sequential specification TSBUF by tracking updates to abstract states. Formally, we assume a set of *buffer identifiers*, ID, representing individual buffer elements; and a set of *timestamps*, TS, with strict partial order $<_{TS}$ and top element \top . A TSBUF abstract state is a tuple (B, S). $B \in Buf$ is a partial map from identifiers to value-timestamp tuples, representing the current values stored in the buffer. $S \in Snapshots$ is a partial map from timestamps to Buf, representing snapshots of the buffer at particular timestamps.

 $\mathsf{Buf} \colon \mathsf{ID} \rightharpoonup (\mathsf{Val} \times \mathsf{TS}) \qquad \mathsf{Snapshots} \colon \mathsf{TS} \rightharpoonup \mathsf{Buf}$

We implicitly assume that all timestamps in the buffer were previously generated by newTimestamp.

Snapshots are used to support globally consistent removal. To remove from the buffer, pop first calls getStart to generate a timestamp t – abstractly, $[t \mapsto B]$ is added to the library of snapshots. When pop calls tryRem(t), elements that were present when t was generated may be removed normally, while elements added or timestamped more recently than t may be eliminated out of order. The stored snapshot S(t) determines which element should be removed or eliminated.

The TS buffer functions have the following specifications, assuming (B,S) is the abstract state before the operation:

 newTimestamp() - pick a timestamp t ≠ ⊤ such that for all t' ≠ ⊤ already in B, t' <_{TS} t. Return t.

Note that this means many elements can be issued the same timestamp if the thread is preempted before writing it into the buffer.

- ins(v) Pick an ID $i \notin \operatorname{dom}(B)$. Update the state to $(B[i \mapsto (v, \top)], S)$ and return *i*.
- setTimestamp(i,t) assume that t was generated by newTimestamp(). If B(i) = (v, T), then update the abstract state to $(B[i \mapsto (v, t)], S)$. If $B(i) = \bot$, do nothing.
- getStart() pick a timestamp $t \neq \top$ such that $t \notin dom(S)$ or $t \in dom(S)$ and S(t) = B. If $t \notin dom(S)$, update the state to $(B, S[t \mapsto B])$. Return t.
- tryRem(t) Assume $t \in dom(S)$. There are four possible behaviours:
 - 1. *failure*. Non-deterministically fail and return (false, null). This corresponds to a failed SP pool remove preempted by another thread.
 - 2. *emptiness check*. If the map is empty (i.e. $dom(B) = \emptyset$) then return $\langle true, EMPTY \rangle$.
 - 3. normal removal. Pick an ID i with $i \in \text{dom}(S(t)) \cap \text{dom}(B)$ and $B(i) \mapsto (v_i, t_i)$ such that t_i is maximal with respect to other unremoved elements from the snapshot, i.e.

$$\nexists i', t' \cdot i' \in (\operatorname{dom}(S(t)) \cap \operatorname{dom}(B)) \land B(i') = (_, t') \\ \land t_i < \mathsf{TS} t'$$

Update the abstract state to $(B[i \mapsto \bot], S)$ and return $\langle \mathsf{true}, v_i \rangle$. Note that there may be many maximal elements that could be returned.

4. elimination. Pick an ID *i* such that $i \in \text{dom}(B)$, and either $i \notin \text{dom}(S(t))$ and $B(i) \mapsto (v, _)$; or $S(t)(i) \mapsto (v, \top)$. Update the abstract state to $(B[i \mapsto \bot], S)$ and return $\langle \text{true}, v \rangle$.

This corresponds to the case where v was inserted or timestamped after pop called **getStart**, and v can therefore be removed using elimination.

Theorem 2. TS buffer operations are linearizable with respect to the specification TSBUF.

Proof. The concrete state of the TS buffer consists of the array spPools, where each slot points to a SP pool, i.e. a linked list of nodes. For the abstract state, the mapping Buf is easily built by erasing taken nodes. We build Snapshots by examining the preceding trace. Snapshots are generated from the state of the buffer at any point getStart is called.

ins and setTimestamp are SP pool operations which take effect atomically because they build on atomic operations, i.e. the assignment to top in line 81, and to timestamp in line 15, respectively.

newTimestamp and getStart both build on the same timestamping operation. Only concurrent timestamp requests can generate overlapping timestamps. As timestamps have to be generated and then added to the buffer separately, at the call of newTimestamp and getStart an overlapping timestamp cannot be in the buffer. For getStart, the snapshot is correctly constructed automatically as a consequence of the mapping from concrete to abstract state.

The most complex proof is for tryRem, where the linearization point is in the call to remove. tryRem always removes a valid element because any element in the snapshot is guaranteed to be contained in one of the SP pools before tryRem starts its search for the youngest element. Any removed element not in the snapshot must have been added since the start of the search, and thus satisfies the elimination case of the specification. Further details are given in supplementary Appendix C.

5.2 TS Stack Linearizability

We now prove that the TS stack is correct. We first define two orders vis and rr on push and pop operations. These orders are extracted from executions using a method analogous to linearization points, except that we generate two, possibly conflicting orders. The points chosen correspond to TS buffer operations. In §5.1 we proved that the TS buffer is linearizable, so we can treat these points as atomic.

- vis ('visibility' the element inserted by a push was visible to a pop). A push and non-empty pop are ordered in vis if SP pool insertion in the push (line 13) is ordered before recording the current time in the pop (line 20).
- rr ('remove-remove' two pops removed elements in order). Two non-empty pop operations are ordered in rr if their final successful tryRem operations (line 24) are similarly ordered in the execution.

As with ins / rem in the stack theorem, it is useful to define a helper order ts ('timestamp') on push operations. This order is imposed by precedence and vis transitivity. Informally, if two push operations are ordered in ts their elements are ordered in $<_{TS}$.

Definition 6 (derived order ts). Assume a history $\mathcal{H} = \langle \mathcal{A}, \mathsf{pr}, \mathsf{val} \rangle$ and order vis on \mathcal{A} . Two operations $+a, +b \in \mathcal{A}$ are related $+a \xrightarrow{\mathsf{ts}} +b$ if: $+a \xrightarrow{\mathsf{pr}} +b$; $or +a \xrightarrow{\mathsf{pr}} -c \xrightarrow{\mathsf{vis}} +b$ for some $-c \in \mathcal{A}$; $or +a \xrightarrow{\mathsf{pr}} +d \xrightarrow{\mathsf{vis}} -c \xrightarrow{\mathsf{vis}} -b$ for some $-c, +d \in \mathcal{A}$.

To apply Theorem 1 and to show that the TS stack is correct we need to show that any history arising from the TS stack is *order-correct* (Definition 5). The following lemma connects vis, rr and ts to this notion of order-correctness.

Lemma 3. Let $\mathcal{H} = \langle \mathcal{A}, pr, val \rangle$ be a history. Assume vis, an alternating order on \mathcal{A} , and rr, a total order on non-empty pop operations in \mathcal{A} . Assume the derived order ts. If:

1. $pr \cup vis$ and $pr \cup rr$ are cycle-free; and

2. for all $+a, -a, +b \in \mathcal{A}$ such that $+a \xrightarrow{\mathsf{val}} -a, +a \xrightarrow{\mathsf{pr}} -a,$ and $+a \xrightarrow{\mathsf{ts}} +b \xrightarrow{\mathsf{vis}} -a$, there exists $-b \in \mathcal{A}$ such that $+b \xrightarrow{\mathsf{val}} -b$ and $-b \xrightarrow{\mathsf{rr}} -a$;

then \mathcal{H} is order-correct according to Definition 5.

Proof. The proof works by using vis, rr and ts to construct a relation ir witnessing that \mathcal{H} is order-correct. Either vis is such a witness, or vis can be adjusted locally such that it becomes a witness. Adjustment works iteratively by identifying triples of operations which violate order-correctness, then pushing one of the operations earlier or later in the relation to remove the violation. The detail of the proof consists of a case analysis showing that for any execution, such adjustments are always possible and eventually terminate. Further details are given in supplementary Appendix B. \Box

Lemma 4. TS stack is linearizable with respect to SET.

Proof. Straightforward from the fact that the TS buffer is linearizable with respect to TSBUF. We take the linearization point for push as the call to **ins** and the linearization point for pop as the call to **tryRem**. Correctness follows from the specification of TSBUF.

Theorem 5. TS stack is linearizable with respect to STACK.

Proof. Follows by applying our stack theorem. Lemma 4 deals with the first clause of Theorem 1. The other clause requires the existence of an ir relation that satisfies order-correctness. It suffices to show that vis, rr, and ts satisfy the preconditions of Lemma 3. The first requirement that $pr\cup vis$ and $pr\cup rr$ are cycle-free, follows from the fact that the instructions used to define vis and rr are linearization points of the TS buffer. The second requirement for the lemma follows from the fact that ordering in ts implies ordering in $<_{TS}$, and the fact that the TS stack removes elements in an order that respects $<_{TS}$. Further details are given in supplementary Appendix B.

Theorem 6. The TS stack is lock-free.

Proof. Straightforward from the structure of tryRem: removal can only fail when another thread succeeds.

6. Performance Analysis

Our experiments compare the performance and scalability of the TS stack with two high-performance concurrent stacks: the Treiber stack [22] because it is the de-facto standard lock-free stack implementation; and the elimination-backoff (EB) stack [9] because it is the fastest concurrent stack we are aware of.³ We configured the Treiber and EB stacks to perform as well as possible on our test machines: see below for the parameters used.

We ran our experiments on two x86 machines:

- an Intel-based server with four 10-core 2GHz Intel Xeon processors (40 cores, 2 hyperthreads per core), 24MB shared L3-cache, and 128GB of UMA memory running Linux 3.8.0-36; and
- an AMD-based server with four 16-core 2.3GHz AMD Opteron processors (64 cores), 16MB shared L3-cache, and 512GB of cc-NUMA memory running Linux 3.5.0-49.

Measurements were done in the Scal Benchmarking Framework [5]. To avoid measurement artifacts the framework uses a custom memory allocator which performs cyclic allocation [19] in preallocated thread-local buffers for objects smaller than 4096 bytes. Larger objects are allocated with the standard allocator of glibc. All memory is allocated cache-aligned when it is beneficial to avoid cache artifacts.

 $^{^{3}}$ Of course, other high-performance stacks exist. We decided against benchmarking the DECS stack [3] because (1) no implementation is available for our platform and (2) according to their experiments, in peak performance it is no better than a Flat Combining stack. We decided against benchmarking the Flat Combining stack because the EB stack outperforms it when configured to access the backoff array before the stack itself.

	40-core machine	64-core machine
high-contention: TS-interval stack TS-CAS stack	7 μs 6 μs	6 μs 10.5 μs
low-contention: TS-interval stack TS-CAS stack	4.5 μs 3 μs	4.5 μs 9 μs

Table 1: Benchmark delay times for TS-interval / TS-CAS.

The framework is written in C/C++ and compiled with gcc 4.8.1 and -O3 optimizations.

Scal provides implementations of the Treiber stack and of the EB stack. Unlike the description of the EB stack in [9] we access the elimination array before the stack this improves scalability in our experiments. We configured the EB stack such that the performance is optimal in our benchmarks when exercised with 80 threads on the 40core machine, or with 64 threads on the 64-core machine. These configurations may be suboptimal for lower numbers of threads. Similarly, the TS stack configurations we discuss later are selected to be optimal for 80 and 64 threads on the 40-core and 64-core machine, respectively. On the 40-core machine the elimination array is of size 16 with a delay of 18 µs in the high-contention benchmark, and of size 12 with a delay of 18 µs in the low contention benchmark. On the 64core machine the elimination array is of size 32 with a delay of 21 µs in the high-contention benchmark, and of size 16 with a delay of 18 µs in the low contention benchmark.

On the 64-core machine the Treiber stack benefits from a backoff strategy which delays the retry of a failed CAS. On this machine, we configured the Treiber stack with a constant delay of 300 μ s in the high-contention experiments and a constant delay of 200 μ s in the low-contention experiments, which is optimal for the benchmark when exercised with 64 threads. On the 40-core machine performance decreases when a backoff delay is added, so we disable it.

We compare the data-structures in producer-consumer microbenchmarks where threads are split between dedicated producers which insert 1,000,000 elements into the datastructure, and dedicated consumers which remove 1,000,000 elements from the data-structure. We measure performance as total execution time of the benchmark. Figures show the total execution time in successful operations per millisecond to make scalability more visible. All numbers are averaged over 5 executions. To avoid measuring empty removal, operations that do not return an element are not counted.

The contention on the data-structure is controlled by a computational load which is calculated between two operations of a thread. In the high-contention scenario the computational load is a π -calculation in 250 iterations, in the low-contention scenario π is calculated in 2000 iterations. On average a computational load of 1000 iterations corresponds to a delay of 2.3 µs on the 40-core machine.

6.1 Performance and Scalability Results

Figures 5a and 5b show performance and scalability in a producer-consumer benchmark where half of the threads are producers and half of the threads are consumers. These figures show results for the high-contention scenario. Results for the low-contention scenario are similar, but less pronounced – see Figure 7 in the supplementary material.

For TS-interval timestamping and TS-CAS timestamping we use the optimal delay when exercised with 80 threads on the 40-core machine, and with 64 threads on the 64core machine, derived from the experiments in Section 6.2. The delay thus depends on the machine and benchmark. The delay times we use in the benchmarks are listed in Table 1. The impact of different delay times on performance is discussed in Section 6.2.

Comparison between implementations. TS-interval is faster than the other timestamping algorithms in the producer-consumer benchmarks with an increasing number of threads. Interestingly the TS-atomic stack is faster than the TS-hardware stack in the high-contention producerconsumer benchmark. The reason is that since the push operations of the TS-hardware stack are so much faster than the push operations of the TS-atomic stack, elimination is possible for more pop operations of the TS-atomic stack (e.g. 41% more elimination on the 64-core machine, see Table 2 in the supplementary appendix), which results in a factor of 3 less retries of tryRem operations than in the TS-hardware stack. On the 40-core machine the TS-stutter stack is significantly slower than the TS-atomic stack, while on the 64-core machine the TS-stutter stack is faster. The reason is that on the 40-core machine TS-stutter timestamping is significantly slower than TS-atomic timestamping (see Figure 5c). On the 40-core machine the TS-CAS stack is much faster than the TS-hardware stack, TS-atomic stack, and TS-stutter stack, on the 64-core machine it is slightly faster. The reason is that on the 64-core machine a CAS is slower in comparison to other instructions than on the 40-core machine.

Comparison with other data-structures. With more than 16 threads all TS stacks are faster than the Treiber stack. On both machines the TS-interval stack and the TS-CAS stack outperform the EB stack in the high-contention producer-consumer benchmark with a maximum number of threads, on the 64-core machine also the TS-stutter stack and the TS-atomic stack are sightly faster than the EB stack.

We believe TS-interval's and TS-CAS's performance increase with respect to the EB stack comes from three sources: (a) more elimination; (b) faster elimination; (c) higher performance without elimination. As shown in produceronly and consumer-only experiments, the lack of pushcontention and mitigation of contention in pop makes our stack fast even without elimination. Additional experiments show that for example the TS-interval stack eliminates 7% and 23% more elements than the EB stack in highcontention scenarios on the 40-core and on the 64-core machine, respectively. Thus we improve on EB in both (a) and (c). (b) is difficult to measure, but we suspect integrating elimination into the normal code path introduces less overhead than an elimination array, and is thus faster.

Push performance. We measure the performance of push operations of all data-structures in a producer-only benchmark where each thread pushes 1,000,000 element into the stack. The TS-interval stack and the TS-CAS stack use the same delay as in the high-contention producer-consumer benchmark, see Table 1:

Figure 5c and Figure 5d show the performance and scalability of the data-structures in the high-contention produceronly benchmark. The push performance of the TS-hardware stack is significantly better than the push of the other stack implementations. With an increasing number of threads the push operation of the TS-interval stack is faster than the

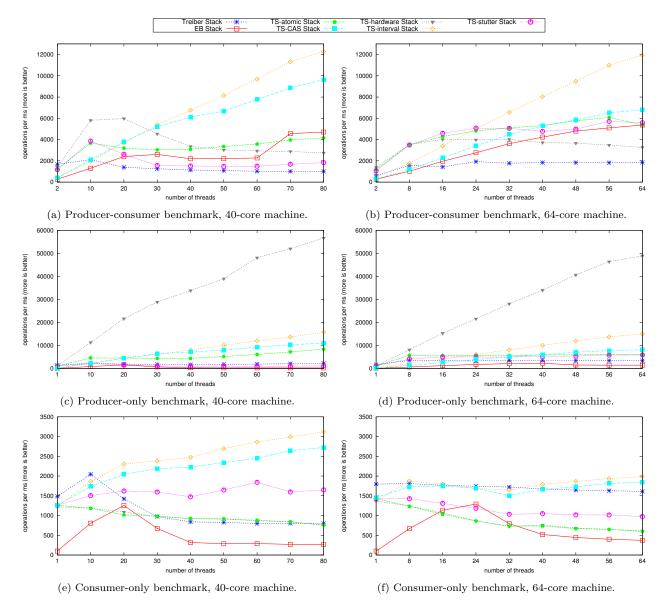


Figure 5: TS stack performance in the high-contention scenario on 40-core machine (left) and 64-core machine (right).

push operations of the TS-atomic stack and the TS-stutter stack, which means that the delay in the TS-interval timestamping is actually shorter than the execution time of the TS-atomic timestamping and the TS-stutter timestamping. Perhaps surprisingly, TS-stutter, which does not require strong synchronisation, is slower than TS-atomic, which is based on an atomic fetch-and-increment instruction.

Pop performance. We measure the performance of pop operations of all data-structures in a consumer-only benchmark where each thread pops 1,000,000 from a pre-filled stack. Note that no elimination is possible in this benchmark. The stack is pre-filled concurrently, which means in case of the TS-interval stack and TS-stutter stack that some elements may have unordered timestamps. Again the TS-interval stack uses the same delay as in the high-contention producer-consumer benchmark.

Figure 5e and Figure 5f show the performance and scalability of the data-structures in the high-contention consumer-only benchmark. The performance of the TSinterval stack is significantly higher than the performance of the other stack implementations, except for low numbers of threads. The performance of TS-CAS is close to the performance of TS-interval. The TS-stutter stack is faster than the TS-atomic and TS-hardware stack due to the fact that some elements share timestamps and therefore can be removed in parallel. The TS-atomic stack and TS-hardware stack show the same performance because all elements have unique timestamps and therefore have to be removed sequentially. Also in the Treiber stack and the EB stack elements have to be removed sequentially. Depending on the machine, removing elements sequentially from a single list (Treiber stack) is sometimes less and sometimes as expensive as removing elements sequentially from multiple lists (TS stack).

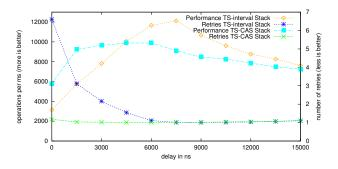


Figure 6: High-contention producer-consumer benchmark using TS-interval and TS-CAS timestamping with increasing delay on the 40-core machine, exercising 40 producers and 40 consumers.

6.2 Analysis of Interval Timestamping

Figure 6 shows the performance of the TS-interval stack and the TS-CAS stack along with the average number of tryRem calls needed in each pop (one call is optimal, but contention may cause retries). These figures were collected with an increasing interval length in the high contention producer-consumer benchmark on the 40-core machine. We used these results to determine the delays for the benchmarks in Section 6.1.

Initially the performance of the TS-interval stack increases with an increasing delay time, but beyond 7.5 µs the performance decreases again. After that point an average push operation is slower than an average pop operation and the number of pop operations which return EMPTY increases.

For the TS-interval stack the high performance correlates strongly with a drop in tryRem retries. We conclude from this that the impressive performance we achieve with interval timestamping arises from reduced contention in tryRem. For the optimal delay time we have 1.009 calls to tryRem per pop, i.e. less than 1% of pop calls need to scan the SP pools array more than once. In contrast, without a delay the average number of retries per pop call is more than 6.

The performance of the TS-CAS stack increases initially with an increasing delay time. However this does not decrease the number of **tryRem** retries significantly. The reason is that without a delay there is more contention on the global counter. Therefore the performance of TS-CAS with a delay is actually better than the performance without a delay. However, similar to TS-interval timestamping, with a delay time beyond 6 µs the performance decreases again. This is the point where an average push operation becomes slower than an average pop operations.

7. TS Queue and TS Deque Variants

In this paper, we have focussed on the stack variant of our algorithm. However, stored timestamps can be removed in any order, meaning it is simple to change our TS stack into a queue / deque. Doing this requires three main changes:

- 1. Change the timestamp comparison operator in tryRem.
- 2. Change the SP pool such that getYoungest returns the oldest / right-most / left-most element.
- 3. For the TS queue, remove elimination in tryRem. For the TS deque, enable it only for stack-like removal.

The TS queue is the second fastest queue we know of. In our experiments the TS-interval queue outperforms the Michael-Scott queue [18] and the flat-combining queue [10] but the lack of elimination means it is not as fast as the LCRQ [1].

The TS-interval deque is the fastest deque we know of, although it is slower than the corresponding stack / queue. However, it still outperforms the Michael-Scott and flatcombining queues, and the Treiber and EB stacks.

8. Related Work

Timestamping. Our approach was initially inspired by Attiya et al.'s Laws of Order paper [2], which proves that any linearizable stack, queue, or deque necessarily uses the RAW or AWAR patterns in its remove operation. While attempting to extend this result to insert operations, we were surprised to discover a counter-example: the TS stack. We believe the Basket Queue [15] was the first algorithm to exploit the fact that enqueues need not take effect in order of their atomic operations, although unlike the TS stack it does not avoid strong synchronisation when inserting.

Gorelik and Hendler use timestamping in their AFC queue [6]. As in our stack, enqueued elements are timestamped and stored in single-producer buffers. Aside from the obvious difference in kind, our TS stack differs in several respects. The AFC dequeue uses flat-combining-style consolidation – that is, a combiner thread merges timestamps into a total order. As a result, the AFC queue is blocking. The TS stack avoids enforcing an internal total order, and instead allows non-blocking parallel removal. Removal in the AFC queue depends on the expensive consolidation process, and as a result their producer-consumer benchmark shows remove performance significantly worse than other flat-combining queues. Interval timestamping lets the TS stack trade insertion and removal cost, avoiding this problem. Timestamps in the AFC queue are Lamport clocks [17], not hardware-generated intervals. (We also experiment with Lamport clocks – see TS-stutter in §3.2). Finally, AFC queue elements are timestamped *before* being inserted – in the TS stack, this is reversed. This seemingly trivial difference enables timestamp-based elimination, which is important to the TS stack's performance.

The LCRQ queue [1] and the SP queue [11] both index elements using an atomic counter. However, dequeue operations do not look for *one of* the youngest elements as in our TS stack, but rather for the element with the enqueue index that matches the dequeue index *exactly*. Both approaches fall back to a slow path when the dequeue counter becomes higher than the enqueue counter. In contrast to indices, timestamps in the TS stack need not be unique or even ordered, and the performance of the TS stack does not depend on a fast path and a slow path, but only on the number of elements which share the same timestamp.

Our use of the x86 RDTSCP instruction to generate hardware timestamps is inspired by work on testing FIFO queues [7]. There the RDTSC instruction is used to determine the order of operation calls. (Note the distinction between the synchronised RDTSCP and unsynchronised RDTSC). RDTSCP has since been used in the design of an STM by Ruan et al. [20], who investigate the instruction's multi-processor synchronisation behaviour.

Correctness. Our stack theorem lets us prove that the TS stack is linearizable with respect to sequential stack semantics. This theorem builds on Henzinger et al. who have a similar theorem for queues [12]. Their theorem is

defined (almost) entirely in terms of the sequential order on methods – what we call precedence, pr. That is, they need not generate a linearization order. In contrast, our stack theorem requires a relation between inserts and removes. We suspect it is impossible to define such a theorem for stacks without an auxiliary insert-remove relation (see §4.2).

A stack must respect several non-LIFO correctness properties: elements should not be lost or duplicated, and pop should correctly report when the stack is empty. Henzinger et al. build these properties into their theorem, making it more complex and arguably harder to use. Furthermore, each **dequeue** that returns **EMPTY** requires a partition 'before' and 'after' the operation, effectively reintroducing a partial linearization order. However, these correctness properties are orthogonal to LIFO ordering, and so we simply require that the algorithm also respects set semantics.

Implementation features. Our TS stack implementation reuses concepts from several previous data-structures.

Storing elements in multiple partial data-structures is used in the distributed queue [8], where insert and remove operations are distributed between partial queues using a load balancer. One can view the SP pools as partial queues and the TS stack itself as the load balancer. The TS stack emptiness check also originates from the distributed queues. However, the TS stack leverages the performance of distributed queues while preserving sequential stack semantics.

Elimination originates in the elimination-backoff stack [9]. However, in the TS stack, elimination works by comparing timestamps rather than by accessing a collision array. As a result, in the TS stack a pop which eliminates a concurrent push is faster than a normal uncontended pop. In the elimination-backoff stack such an eliminating pop is slower, as synchronization on the collision array requires at least three successful CAS operations instead of just one.

9. Conclusions and Future Work

We present a novel approach to implementing ordered concurrent data-structures like queues, stacks, and deques; a high-performance concurrent algorithm, the TS stack; and a new proof technique required to show the TS stack is correct. The broad messages that we draw from our work are:

- In concurrent data-structures, total ordering on internal data imposes a performance cost and is unnecessary for linearizability.
- However, weakened internal ordering makes establishing correctness more challenging. Specification-specific theorems such as our stack theorem can solve this problem.

Our work represents an initial step in designing and verifying timestamped data-structures. In future work, we plan to experiment with relaxing other internal ordering constraints; with dynamically adjusting the level of order in response to contention; with correctness conditions weaker than linearizability; and with relaxing the underlying memory model.

Acknowledgments

We thank Ana Sokolova for feedback, Frank Zeyda for help with the Isabelle formalization, and Michael Lippautz for help with Scal. We also thank the POPL referees for their thoughtful comments. This work has been supported by the National Research Network RiSE on Rigorous Systems Engineering (Austrian Science Fund (FWF): S11404-N23).

References

- Y. Afek and A. Morrison. Fast concurrent queues for x86 processors. In *PPoPP*. ACM, 2013.
- [2] H. Attiya, R. Guerraoui, D. Hendler, P. Kuznetsov, M. Michael, and M. Vechev. Laws of order: expensive synchronization in concurrent algorithms cannot be eliminated. In *POPL*, 2011.
- [3] G. Bar-Nissan, D. Hendler, and A. Suissa. A dynamic elimination-combining stack algorithm. In *OPODIS*, 2011.
- [4] M. Batty, M. Dodds, and A. Gotsman. Library abstraction for C/C++ concurrency. In POPL, 2013.
- [5] Computational Systems Group, University of Salzburg. Scal framework. URL http://scal.cs.uni-salzburg.at.
- [6] M. Gorelik and D. Hendler. Brief announcement: an asymmetric flat-combining based queue algorithm. In *PODC*, 2013.
- [7] A. Haas, C. Kirsch, M. Lippautz, and H. Payer. How FIFO is your concurrent FIFO queue? In *RACES*. ACM, 2012.
- [8] A. Haas, T. Henzinger, C. Kirsch, M. Lippautz, H. Payer, A. Sezgin, and A. Sokolova. Distributed queues in shared memory—multicore performance and scalability through quantitative relaxation. In *CF*. ACM, 2013.
- [9] D. Hendler, N. Shavit, and L. Yerushalmi. A scalable lockfree stack algorithm. In SPAA. ACM, 2004.
- [10] D. Hendler, I. Incze, N. Shavit, and M. Tzafrir. Flat combining and the synchronization-parallelism tradeoff. In SPAA, 2010.
- [11] T. Henzinger, H. Payer, and A. Sezgin. Replacing competition with cooperation to achieve scalable lock-free FIFO queues. Technical Report IST-2013-124-v1+1, IST Austria, 2013.
- [12] T. A. Henzinger, A. Sezgin, and V. Vafeiadis. Aspectoriented linearizability proofs. In CONCUR, 2013.
- [13] M. Herlihy and N. Shavit. The Art of Multiprocessor Programming. Morgan Kaufmann Publishers Inc., 2008.
- [14] M. Herlihy and J. Wing. Linearizability: a correctness condition for concurrent objects. *TOPLAS*, 12(3), 1990.
- [15] M. Hoffman, O. Shalev, and N. Shavit. The baskets queue. In OPODIS. Springer, 2007.
- [16] Intel. Intel 64 and ia-32 architectures software developer's manual, volume 3b: System programming guide, part 2, 2013. URL http://download.intel.com/products/ processor/manual/253669.pdf.
- [17] L. Lamport. Time, clocks, and the ordering of events in a distributed system. *Communications ACM*, 21, July 1978.
- [18] M. Michael and M. Scott. Simple, fast, and practical nonblocking and blocking concurrent queue algorithms. In *PODC*. ACM, 1996.
- [19] H. H. Nguyen and M. Rinard. Detecting and eliminating memory leaks using cyclic memory allocation. In *ISMM*. ACM, 2007.
- [20] W. Ruan, Y. Liu, and M. Spear. Boosting timestamp-based transactional memory by exploiting hardware cycle counters. In *TRANSACT*, 2013.
- [21] P. Sewell, S. Sarkar, S. Owens, F. Z. Nardelli, and M. O. Myreen. x86-TSO: a rigorous and usable programmer's model for x86 multiprocessors. *Commun. ACM*, 53(7), 2010.
- [22] R. Treiber. Systems programming: Coping with parallelism. Technical Report RJ5118, IBM Almaden Research Center, April 1986.