

This is a repository copy of *Performance of the ATLAS forward proton Time-of-Flight detector in Run 2*.

White Rose Research Online URL for this paper: https://eprints.whiterose.ac.uk/212818/

Version: Published Version

Article:

Aad, G. orcid.org/0000-0002-6665-4934, Aakvaag, E. orcid.org/0000-0001-7616-1554, Abbott, B. orcid.org/0000-0002-5888-2734 et al. (2878 more authors) (2024) Performance of the ATLAS forward proton Time-of-Flight detector in Run 2. Journal of Instrumentation, 19. P05054. ISSN 1748-0221

https://doi.org/10.1088/1748-0221/19/05/p05054

Reuse

This article is distributed under the terms of the Creative Commons Attribution (CC BY) licence. This licence allows you to distribute, remix, tweak, and build upon the work, even commercially, as long as you credit the authors for the original work. More information and the full terms of the licence here: https://creativecommons.org/licenses/

Takedown

If you consider content in White Rose Research Online to be in breach of UK law, please notify us by emailing eprints@whiterose.ac.uk including the URL of the record and the reason for the withdrawal request.





PAPER • OPEN ACCESS

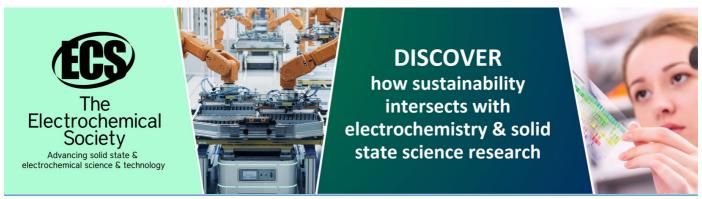
Performance of the ATLAS forward proton Timeof-Flight detector in Run 2

To cite this article: G. Aad et al 2024 JINST 19 P05054

View the <u>article online</u> for updates and enhancements.

You may also like

- Fast b-tagging at the high-level trigger of the ATLAS experiment in LHC Run 3
 G. Aad, B. Abbott, K. Abeling et al.
- <u>Muon identification using multivariate</u> techniques in the CMS experiment in proton-proton collisions at sqrt(s) = 13 TeV A. Hayrapetyan, A. Tumasyan, W. Adam et al
- ALICE luminosity determination for Pb-Pb collisions at s_{NN} = 5.02 TeV
 S. Acharya, D. Adamová, A. Adler et al.





RECEIVED: *February 12, 2024*ACCEPTED: *April 4, 2024*PUBLISHED: *May 21, 2024*

Performance of the ATLAS forward proton Time-of-Flight detector in Run 2



The ATLAS collaboration

E-mail: atlas.publications@cern.ch

ABSTRACT. We present performance studies of the Time-of-Flight (ToF) subdetector of the ATLAS Forward Proton (AFP) detector at the LHC. Efficiencies and resolutions are measured using high-statistics data samples collected at low and moderate pile-up in 2017, the first year when the detectors were installed on both sides of the interaction region. While low efficiencies are observed, of the order of a few percent, the resolutions of the two ToF detectors measured individually are 21 ps and 28 ps, yielding an expected resolution of the longitudinal position of the interaction, z_{vtx} , in the central ATLAS detector of 5.3 ± 0.6 mm. This is in agreement with the observed width of the distribution of the difference between z_{vtx} measured independently by the central ATLAS tracker and by the ToF detector, of 6.0 ± 2.0 mm.

Keywords: Cherenkov detectors; Performance of High Energy Physics Detectors; Timing detectors; Vertexing algorithms

ArXiv ePrint: 2402.06438

30

1	Introduction	1
2	Design of AFP and ToF detectors	3
3	Performance of single channels	6

3	Performance of single channels				
	3.1	Data and event selection	6		
	3.2	ToF noise	7		
	3.3	Measurement of the efficiency	9		
	3.4	In situ timing calibration of HPTDC	11		
	3.5	Measurement of single-channel time resolutions	12		
4	Vert	tex matching analysis	17		
	4.1	Data and event selection	18		
	4.2	Determination of channel time delays	18		
	4.3	Closure test of channel delays and comparison with beam-spot	19		
	4.4	Expected time resolution	19		
	4.5	Comparison with the primary vertex position	21		
5 Conclusions					

Conclusions

Introduction

The ATLAS collaboration

Contents

A significant fraction of proton-proton (pp) collisions at the LHC proceeds via processes where one or both protons stay intact, i.e. $pp \to pX$ and $pp \to pXp$, respectively. When an intact proton is observed in the final state, it is typically accompanied by a large rapidity gap, a region devoid of hadronic activity [1, 2] between the final system X and the leading proton(s). This topology is usually explained in terms of an absence of colour connection between the outgoing proton(s) and the final state X. Most of such processes are called diffractive and are described by Pomeron exchange [3, 4].

Diffractive processes include elastic scattering $(pp \rightarrow pp)$, central diffractive processes $(CD, pp \rightarrow pXp)$, single diffractive dissociation $(SD, pp \rightarrow pX)$, and double diffractive dissociation (DD, $pp \to XY$). The intact protons produced in SD and CD processes emerge deflected at very small angles relative to the incoming proton beam, such that they escape detection in the ATLAS inner detector and calorimeters. They can be detected and measured using dedicated proton detectors positioned far from the interaction point (IP) and close to the beam. These are known as forward proton detectors. In ATLAS [5], there are two forward proton detector systems, Absolute Luminosity for ATLAS (ALFA) [6] and ATLAS Forward Proton detector system (AFP) [7]. The scope of ALFA is to measure elastic processes and soft diffractive dissociation processes, requiring special beam optics settings, while AFP is used to collect data with forward protons during the nominal operation of the ATLAS detector to probe mainly hard-scale diffractive and photon-induced processes.

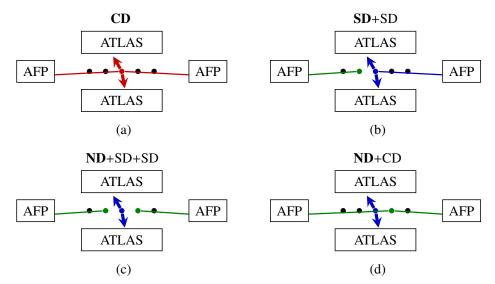


Figure 1. Mechanisms of production of jet events with two forward protons: (a) central diffractive jets, (b) single diffractive jets + single diffraction, (c) non-diffractive jets + two single diffraction processes, (d) non-diffractive jets + central diffraction. Typical event vertices are indicated by dots. The primary processes detected by ATLAS are marked by vertices and arrows pointing to the central detector. The remaining vertices represent the pile-up processes.

At the LHC, measurements are greatly affected by the so-called pile-up effects. Pile-up refers to independent proton-proton interactions that occur in the same bunch crossing and is quantified by the average number of interactions per bunch crossing, μ . For example, the presence of pile-up effects constitutes the primary obstacle to the observation of a large rapidity gap because particles produced in the additional interactions fill the gap.

In measuring diffractive processes with forward proton detection, the most important pile-up effect is the formation of a combinatorial background, produced by a coincidence of independent pp interactions that together result in a signal-like event signature. For example, the signature of CD jet production is a pair of jets measured by the ATLAS calorimeter and two forward protons, one on each side of the IP, referred to here as a "double-tag". However, the same signature can be obtained when combining two independent events, one with a non-diffractive jet pair and the other with a soft CD interaction, giving a forward proton on each side of the IP. Likewise, CD jet production can be mimicked by non-diffractive jet production recorded together with two soft SD processes, each giving an intact proton on one side, or by SD jet production together with a soft SD process. The scenarios described here are depicted in figure 1. These types of combinatorial background can be substantial because the cross sections for CD processes are much smaller than those for SD processes, which are in turn much smaller than for non-diffractive processes, when the same final state and the same hard scale are considered.

The AFP system consists of two detector stations on each side of the interaction point. In each station, the proton position is measured by a set of silicon tracking detectors, which are used to reconstruct the trajectory of the intact proton. Proton arrival times are measured in Time-of-Flight detectors (ToF) placed behind the farther of the two silicon tracking detectors. Each of these sets of detectors is contained within a Roman Pot, as first used at the CERN ISR [8], whose horizontal movement from outside the LHC ring allows the detectors to be positioned as close as 2 mm from the nominal beam. More details are included in section 2.

The purpose of the ToF detector system lies in its ability to suppress the combinatorial background for processes with a double-tag by combining the time information from the two ToF detectors into the value of the expected production point (vertex) along the z-axis, z_{vtx} . A comparison of this measurement with the precise z_{vtx} measurement from the ATLAS tracker provides a test of whether the protons were produced in the same place as the centrally detected charged particles. The level of combinatorial background suppression achieved by this test depends primarily on the timing resolution of the ToF detectors, see e.g. [9–11]. The role of ToF detector granularity, μ -dependence and resolution is studied in ref. [12], see also ref. [13].

First ToF detector performance studies using data collected in 2017 can be found in ref. [14]. The final results presented in this paper include further improvements on the reported methods. In the first part, the measurement of efficiencies (section 3.3) and timing resolutions (section 3.5) of individual ToF channels is described, while the second part (section 4) is devoted to tests of compatibility of the ToF measurements with the information from the central ATLAS detector: specifically, the z-coordinate of the beam spot and of the primary vertex. These studies provide a direct proof of concept of the ToF method for the selection of $pp \rightarrow pXp$ processes in ATLAS.

2 Design of AFP and ToF detectors

The AFP detector [7] consists of four stations, two stations on each side of the IP at 205 and 217 m, which are respectively denoted as NEAR and FAR. The sides of the ATLAS interaction region are denoted as A and C,¹ where side C corresponds to the side where the clockwise LHC beam leaves the interaction region, and vice versa for side A, which also coincides with the positive direction along the *z*-axis.

All four stations are equipped with silicon trackers (SiT) consisting of four layers of 3D silicon pixel detectors [15]. The active area covered by each SiT is approximately $20 \times 20 \text{ mm}^2$ with a pixel size of $50 \times 250 \text{ }\mu\text{m}^2$, forming a 336 by 80 pixel grid on each SiT plane. To improve the spatial resolution, all the SiT planes are tilted through an angle of 14° around the vertical. This leads to resolutions of 6 μ m and 30 μ m in the *x*- and *y*-coordinates, respectively, as measured in beam tests [16].

The ToF detectors are installed only in the FAR stations behind the trackers. The time-of-flight measurement is performed with fused silica [17] Cherenkov detectors forming a 4×4 matrix of L-shaped Quartz bars (LQ-bars) [18]. The geometry of the ToF detector is such that the light yield is optimised within the space constraints of the Roman Pot stations. The LQ-bar consists of two arms: a radiator arm and a light-guide arm, see figure 2, where the two arms are glued together at 90 degrees by a UV-transparent epoxy glue. The geometric features of all LQ bars are detailed in table 1. The photons emitted along the proton trajectory inside the radiator arm propagate into the light-guide arm, which is attached to a micro-channel-plate multi-anode photo-multiplier (MCP-PMT) with a 4×4 matrix of anode pads of similar performance as provided in [19]. The radiator arms are oriented under the Cherenkov angle of 48° with respect to the beam axis. This minimises the number of photon reflections and the time needed for the light propagation through the bar. The elbow presents an aluminium mirror and a taper cut to achieve better focusing of the Cherenkov photons. The open end

¹ATLAS uses a right-handed coordinate system with its origin at the nominal interaction point (IP) in the centre of the detector and the *z*-axis along the beam pipe. The *x*-axis points from the IP to the centre of the LHC ring, and the *y*-axis points upwards. Polar coordinates (r, ϕ) are used in the transverse plane, ϕ being the azimuthal angle around the *z*-axis. The pseudorapidity is defined in terms of the polar angle θ as $\eta = -\ln\tan(\theta/2)$ and is equal to the rapidity $y = \frac{1}{2}\ln\left(\frac{E+p_zc}{E-p_zc}\right)$ in the relativistic limit. Angular distance is measured in units of $\Delta R \equiv \sqrt{(\Delta y)^2 + (\Delta \phi)^2}$.

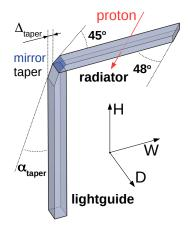


Figure 2. ToF LQ-bar design. The shaded volumes represent quartz. The aluminium mirror is indicated by a blue surface in the LQ-bar elbow. The H, W and D (height, width and depth, respectively) directions refer to the local coordinate system of the LQ-bar used for specifications of dimensions in table 1.

Table 1. Dimensions of the radiators and light guides of the ToF LQ bars. The sizes are specified in directions H, W and D as shown in the coordinate frame in figure 2. The absence of the taper in trains 2 and 3 is indicated by zero taper dimensions.

LQ bar dimensions: $H \times W \times D$ [mm] $/\alpha_{\text{taper}}$ [°] $/\Delta_{\text{taper}}$ [mm]						
Train	Radiators A	Radiators B	Radiators C	Radiators D	Light-guides	
0	$2 \times 62.41 \times 6$	$2 \times 56.78 \times 6$	$2 \times 51.15 \times 6$	$2 \times 45.52 \times 6$	$71.3 \times 5 \times 6/18/3$	
1	$4 \times 58.16 \times 6$	$4 \times 52.53 \times 6$	$4 \times 46.9 \times 6$	$4 \times 41.27 \times 6$	$67.2 \times 5 \times 6/18/1$	
2	$5 \times 52.91 \times 6$	$5 \times 47.28 \times 6$	$5 \times 41.65 \times 6$	$5 \times 36.02 \times 6$	$62.1 \times 5 \times 6/0/0$	
3	$5.5 \times 46.6 \times 6$	$5.5 \times 43.03 \times 6$	$5.5 \times 35.4 \times 6$	$5.5 \times 29.77 \times 6$	$56.6 \times 5.5 \times 6/0/0$	

of the radiator arm is cut parallel to the beam axis to reflect the photons back to the LQ-bar volume. This helps not only to increase the photon yield in each bar but also provides photon enrichment of subsequent bars in the direction of proton motion, as Cherenkov photons are produced with variable wavelengths, and their angles of total reflection can differ from the slant of the LQ-bar.

Four bars, labelled A–D, are placed sequentially in the beam direction to form a train, bar A being the first to be crossed by protons. There are four trains in each ToF detector, numbered from 0 to 3 as the distance from the beam increases. The optical path in all bars is equalised by employing radiator arms of decreasing length along the direction of motion of the protons. Figure 3 shows a photograph of the assembled ToF and SiT mounted on the Roman pot flange while figure 4 presents the schematic view of the leading proton detection in the FAR-C AFP station.

The number of Cherenkov photons emitted in a bar determines the number of photo-electrons released in the corresponding PMT photo-cathode via its quantum efficiency and was estimated to be in the range between 20 and 40 photo-electrons per channel. The high voltage (HV) applied enables the photoelectrons that enter the pores of the MCP to initiate an electron avalanche that is collected at the nearest read-out anode. The voltage pulse registered at the anode undergoes a further two-stage amplification and is processed by a constant-fraction discriminator (CFD [20]). The CFD




Figure 3. Assembled AFP detector composed of the Silicon tracker and the Time-of-Flight detector. The leading proton trajectory is indicated with an oriented red line. The Roman Pot flange is located below the region depicted in the figure. The indicated coordinate system coincides with the one in figure 4. The segmentation of the ToF into trains and channels is indicated and the channels of the train traversed by the proton are highlighted.

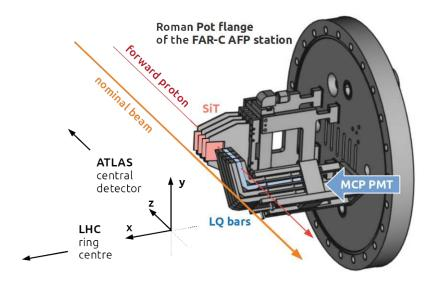


Figure 4. Schematic view of the AFP FAR-C station. For clarity, only the Roman pot flange without the cover is shown. The set of LQ-bars attached to the MCP-PMT is fixed in a holder which (together with the holder for the SiT) is mounted to the flange. The LQ bars traversed by the leading proton (shown as a red arrow) are highlighted in blue colour. Also the proton passage through the SiT tracker is indicated. The position of the nominal beam is shown by an orange arrow. The local right-handed reference frame is defined such that the positive *x*-axis is perpendicular to the flange and points to the LHC ring centre, the *y*-axis is perpendicular to the LHC ring plane and points upwards, and the positive *z*-axis represents the anticlockwise direction tangential to the LHC circumference pointing to the ATLAS IP.

produces a square signal, whose start (also referred to as a timestamp) and duration are determined by the moments when the pulse is above a predefined fraction of its pulse height. The CFD output is sent to a high-performance time-to-digital converter (HPTDC [21]). The HPTDC samples the 25 ns time intervals between consecutive bunch crossings into 1024 bins. All the stages of signal formation and processing contribute to the final timing resolution.

3 Performance of single channels

3.1 Data and event selection

Analyses of the AFP data that do not require information from the central detector can profit from the data recorded in the so-called AFP calibration stream. These data sets are suitable for performance studies because they contain only events with AFP information. The analysis of the performance of single ToF channels is based on the following five sets of ATLAS data recorded in 2017: 331020, 336505, 341419, 341534 and 341615 using the numbering of ATLAS runs. As documented in table 2, these runs provide large data samples with low levels of pile-up. The majority of data in 2017 were taken at higher μ and the AFP-event triggers were substantially prescaled. As a consequence, the statistics available for each of these runs were limited, and are thereby not expected to improve the single-channel performance results significantly. No effort is made to consolidate the bulk of the high μ 2017 data into a unified dataset.

Table 2. List of AFP calibration stream runs recorded in 2017 and used for the efficiency and time resolution studies. The HV column indicates the high voltage applied to the MCP-PMTs.

Run	Date	AFP trigger	ToF HV [V]	$N_{ m evt}$	μ	$L_{\rm int.}$ [pb ⁻¹]
331020	July 29	SiT	-2000	45M	~ 1	14
336505	Sept 23	SiT	-2000	143M	~ 0.04	17
341419	Nov 22	SiT	-1950	240M	~ 2	31
341534	Nov 23	SiT	-1950	430M	~ 2	51
341615	Nov 25	SiT	-1950	240M	~ 2	31

The primary event selection relies on local AFP triggers, which can be based either on the SiT or ToF information. For the data analysed here, the SiT-based trigger is used. The triggering decision is based on the presence of a signal in at least two out of the first three layers of the SiT at the given AFP station. This makes possible a measurement of the ToF efficiencies by using samples of events selected by requiring local tracks in the SiT in the FAR stations in front of the active volumes of the LQ-bars.

The arrival times of protons emerging from *pp* collisions are anticipated to fall within well-constrained time intervals of 2.5 ns at most, significantly narrower than the period between the consecutive bunch crossings of 25 ns. However, in certain ToF channels the measured distributions of the arrival times were sometimes significantly broader and higher in the entire range of 25 ns. Such lumiblocks (LB) are removed from further analysis. Lumiblocks are conventional time intervals for recording ATLAS data, and last typically one minute. The rejected data represent only a negligible fraction of the dataset, well below one percent in the affected runs. The most likely reason for this effect is a temporary increase of non-collision background levels.

Examination of the detector hardware conducted after the 2017 data taking revealed that malfunctioning first-stage preamplifiers of channel A in train 0 on side A and channel D in train 0 on side C caused these two channels to appear as inactive during 2017.

3.2 ToF noise

The hits registered in the ToF channels not initiated by the passage of the leading proton emerging from the *pp* collision will be referred to as ToF noise. Two types of sources of ToF noise (random and beam-related) are discussed, and will be elaborated upon in the subsequent sections.

3.2.1 Random ToF noise

There are at least two sources of random noise in the ToF detectors. The first is caused by a thermal liberation of electrons inside the PMT (either from a photo-cathode or from MCP layers) and is called dark pulses. A conservative estimate based on PMT data-sheet values gives a small $\sim 0.1\%$ dark pulse occurrence probability inside the 2.5 ns range of expected proton arrival times per channel. Another potential source of time-uniform noise may arise from PMT pulse fluctuations (e.g. from interference with external electromagnetic fields), accepted by the CFD. In general, any random signals measured by the ToF detector are easily recognisable since they are expected to be distributed uniformly over the 25 ns measurement range. We do not observe such an additional uniform distribution, from which we conclude that the probability of accidental ToF hits occurring without any incident particle is negligible.

3.2.2 Non-collision background

The ToF detectors are sensitive to charged particles that are rapid enough to produce Cherenkov light in the bars. There is a component that is neither noise nor caused by the detection of leading protons from pp interactions; this is commonly referred to as non-collision background. It is mainly due to the passage into the ToF detector of particles originating in interactions of beam protons with beam-pipe collimators or residual gas, leading to the production of secondary particles which may further interact with the beam pipe material — all this is commonly referred to as the beam halo. Also, secondaries from showers generated by the interaction of leading protons with the Roman Pot walls or floor in the NEAR stations are expected to be present in the data. Since they arise directly or indirectly from beam protons, these secondaries are synchronous with the LHC beam bunches.

Depending on the LHC filling scheme, not all the bunches are filled. The bunch crossings (denoted by bunch crossing ID, BCID) are labelled as *paired* in the case when two populated bunches from the two beams cross, *empty* if none of the physics bunches is filled and *unpaired* if only one of the bunches is filled. These BCID scenarios give access to data samples between which the different contents of non-collision background can be compared.

Figure 5 shows the raw-time distributions collected in channel C and train 1 of the FAR-A station measured in run 341419. The distributions are obtained without any selections applied at the level of the SiT apart from those imposed by the trigger. The left panel shows the raw-time distribution in the particular channel irrespective of whether any other ToF channels contained hits (*any-ToF*). The distributions are shown for the paired, empty and unpaired BCID cases. The range of arrival times of diffractive protons originating in the paired BCID cases is clearly visible as an enhancement centered around the HPTDC bin number 380. The exact position of this range is an artefact of time delay settings of the ToF readout with respect to the LHC clock. The values outside the expected

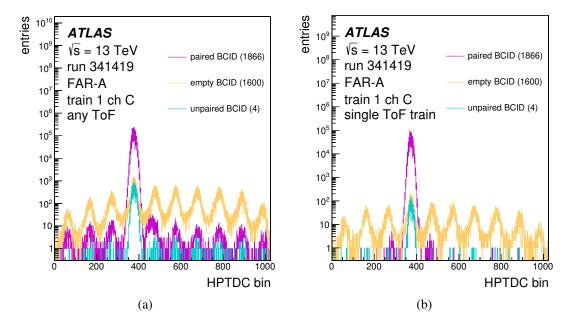


Figure 5. Raw-time distributions measured in paired, empty and unpaired BCID events in the FAR-A station in channel C of train 1 for the any-ToF selection (left panel) and the single-ToF-train selection (right panel). The displayed range corresponds to the entire time period of 25 ns. The numbers in brackets indicate the number of contributing BCID cases to each particular BCID scenario.

time range correspond to halo activity initiated by satellite bunches. These are present due to the fact that the radiofrequency (RF) accelerator cavities operate at 400 MHz which divides the LHC beam longitudinally into so-called RF buckets of 2.5 ns length. Only one of the ten RF buckets is reserved to contain the beam protons for collisions. The other RF buckets, may contain protons originating from spill-over processes (so called satellite bunches). The raw-time distributions recorded in the cases of empty BCID (left panel of figure 5) show that the ToF detector is sensitive to the halo activity caused by the satellite bunches. The structure of ten 2.5 ns RF buckets is well pronounced. Eventually, the unpaired BCID raw-time distributions indicate that the mere passage of bunches rich in protons can lead to time measurements consistent with the expected ones. This means that a certain fraction of the ToF hits can be caused by non-collision events in the expected time range even in the paired BCID events.

The distributions in the right panel of figure 5 are obtained under the condition that the ToF hits are observed exclusively in a single train, which will be referred to as a *single-ToF-train* selection throughout this document. The distributions illustrate that the single-ToF-train requirement leads to a suppression of measured times outside the expected range. This is caused by the removal of events where ToF hits are spread across the trains and channels, thus, preferring the (by design) expected ToF hit topologies created by diffractive protons traversing LQ-bar radiators of one train only. Note that the selection of single-ToF-train is effective not only in suppressing non-collision background but also in rejecting high-multiplicity ToF hit events, particularly in cases when genuine diffractive protons generate hadronic showers. At the same time the single-ToF-train requirement leads to a reduction of the event yield in the expected time range by about a factor of two for the paired BCIDs and a factor of ten otherwise, as can be seen from figure 5. This can be explained by the fact that the empty BCID events contain the halo activity more frequently and thus are more efficiently suppressed by the requirement of single-ToF-train signal topology.

Another handle to assess the non-collision background is provided by the SiT. A data-driven technique was developed based on the properties of spatial distributions of tracks reconstructed in the SiT in terms of local x and y positions. The data from the paired BCIDs (dominated by diffractive protons) show a clear x-y correlation, while those from the empty BCIDs (dominated by background) are scattered over the whole (x, y)-plane. This difference enables us to estimate the magnitude of the background contribution in the analysed data, which is observed to decrease with decreasing SiT track multiplicity. The effect of the track multiplicity cuts on the background suppression is presented in section 4.

3.3 Measurement of the efficiency

The efficiencies of the ToF detectors are measured at the level of trains using a sample of events where exactly one SiT track is reconstructed. The efficiency of a single ToF channel is calculated as

$$\varepsilon_{ijk} = \frac{N(\text{bar-ij} \cap \text{track-k})}{N(\text{track-k})},$$

where $N(\text{bar-ij} \cap \text{track-k})$ represents a number of events with a signal in the ToF bar-channel i of the train number j in the sample of events with SiT tracks in geometrical acceptance of the train number k, see figure 3 for clarity. In this way, N(track-k) is the total number of events with SiT tracks in the geometrical acceptance of the train number k. Note that the distinction between the indices j and k means that the efficiency can be evaluated also in cases where the SiT tracks do not point to the geometrical acceptance of the train whose channels are being evaluated.

The geometrical overlap of the SiT tracks with the ToF trains is determined by looking at local track *x*-coordinate distributions saved under the condition that channels of only a single train are hit, see figure 6. In this way, the ranges of *x*-positions of the tracks that correspond to the geometrical acceptance of the individual trains are identified.

The detection efficiency of the ToF train can be evaluated as

$$\varepsilon_{jk} = \frac{N \left[(\text{bar-Aj} \cup \text{bar-Bj} \cup \text{bar-Cj} \cup \text{bar-Dj}) \cap \text{track-k} \right]}{N(\text{track-k})},$$
(3.1)

where for each train j the condition is a simple requirement of a hit observation in any channel of this train.

In figure 7 the train efficiencies are shown in run 331020 measured, using equation (3.1), under the condition of a local SiT track reconstructed in only one of the four train acceptance regions. No further requirement is applied on the position of the ToF hits (any-ToF). For the events with the track pointing to a given train (corresponding to the bars with the same colour in figure 7), the maximum efficiency is always obtained for the train to which the SiT track is pointing. However, the maximum is not very peaked and large efficiencies are also observed for the neighbouring trains. This can be explained by the presence of secondary particles created in front of the ToF detector traversing the ToF LQ-bars. The train efficiencies measured for the trains to which the tracks are pointing (track-matched trains) vary between 10–20% and 4–12% in the FAR-A and C stations, respectively. The train efficiencies in the non-track-matched trains are always lower and decrease with the distance from the track-matched train. This decrease is weaker in the case of tracks reconstructed in train 3 of both stations, indicating possibly a large influence of secondaries from hadronic showers generated at collimators located in front of the Roman Pots.

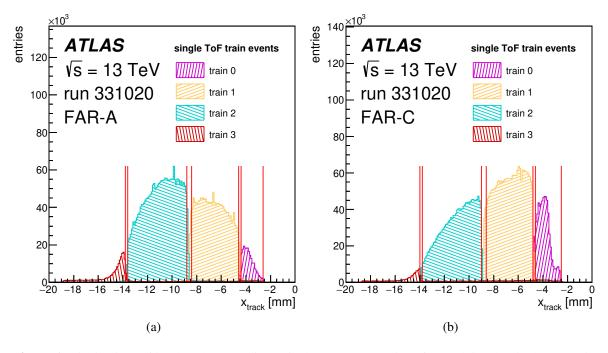


Figure 6. Distributions of local track x-coordinates in the AFP-FAR station after applying the single-ToF-train selection in the AFP calibration stream run 331020. The red vertical lines indicate the chosen cuts that are used to define the acceptance of the trains. The left and right plots correspond to the A (a) and C (b) side, respectively.

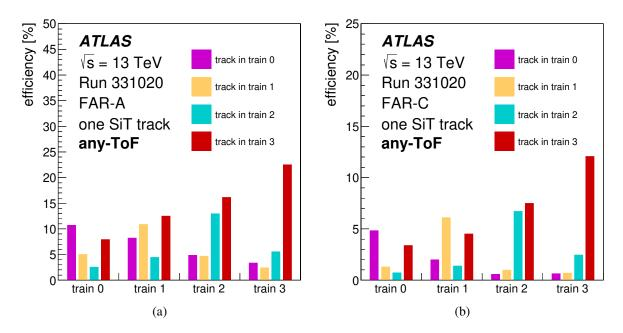


Figure 7. Efficiencies of ToF trains obtained from the AFP calibration stream data corresponding to ATLAS run 331020 in the A-FAR (a) and C-FAR (b) AFP stations. The data are required to contain exactly one reconstructed SiT track with no further constraints applied in the ToF (the so called any-ToF selection). The relative statistical uncertainties are always by two or more orders of magnitude smaller than the actual efficiency values and are not displayed.

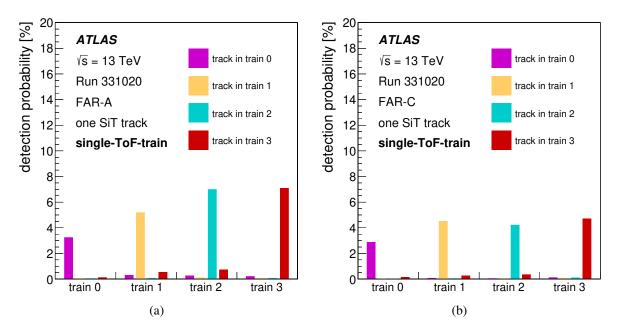


Figure 8. The detection probabilities of the ToF trains measured in the sample of events with one reconstructed SiT track utilising an additional constraint of ToF channel hits being in the single-ToF-train topologies, presented in the same manner as in figure 7.

Figure 8 presents the probabilities of observing a single-train ToF signature provided a single SiT track is reconstructed. A decrease in probabilities of signal detection in the ToF trains by a factor between two and three on both sides is observed. The most efficient trains are those pointed by the track, while only a small fraction of events is registered in the neighboring trains. This observation indicates that the single-ToF-train condition represents a selection cut that mitigates the effects of secondaries from particle showers.

Quantitatively similar efficiencies to run 331020 are measured in run 336505, whereas for the late 2017 runs 341419, 341534 and 341615 a substantial drop of efficiencies in every ToF train is observed. The typical values measured on the FAR-A side are around 2–4%, while the FAR-C side ones decrease by another factor of ten to a 0.2–0.4% level, where the efficiency decrease is partially caused also by the fact that the MCP-PMTs were operated at lower HV. The asymmetry between the efficiencies measured on the A and C sides persists for all analysed data. It can be related to different levels of the beam-halo background present on the two sides.

The overall low detection efficiencies are attributed to MCP-PMTs exceeding expected lifetimes, which were known to be of the order of $0.5 \, \text{C/cm}^2$ of integrated charge. The calculations based on using conditions from the 2017 data taking indicate that the actual exposure of the PMTs was at least $10 \, \text{C/cm}^2$. The MCP-PMT types that are designed for longer lifetimes, making use of the Atomic Layer Deposition (ALD) technique, were not available for the Run 2 data taking. Their integrated charge tolerance is two orders of magnitude higher [22] and, among other improvements documented in [23], they were chosen for the operation of the ToF detector in Run 3.

3.4 In situ timing calibration of HPTDC

The HPTDC performs the time measurement by dividing the time window of 25 ns between the consecutive bunch crossings at the LHC into 1024 bins. In the case of an ideally calibrated HPTDC,

the width of raw-time bins would be equal to 25/1024 ns (~ 24.4 ps). While in principle possible, the intrinsic calibration of HPTDCs was not performed for the studied data period. The actual raw-time bin widths of this uncalibrated device are therefore non-trivial and they need to be determined. The circuitry behind the HPTDC introduces repeating patterns (nearly regular modulations) in the raw-time distribution which can be suppressed later, during the offline analysis of the data, using the Fast Fourier Transform (FFT).

The oscillations of the raw-time distributions are removed by using a simple cut on the maximum allowed frequency (or minimum length of oscillations) in the distribution of moduli of the FFT coefficients of the original raw-time distributions, as illustrated in figure 9 for channel B of train 2 in station FAR-C. Oscillation periods shorter than 26 raw bins (corresponding to about 635 ps or roughly to 1.6 GHz) are filtered away, and the ratio of the original raw-time distribution to the inverse FFT is used to evaluate the actual HPTDC bin width. The bin widths are compared between runs 341419, 341534 and 341615, see figure 10, and are found to be consistent at the level of single ps in regions with sufficient statistics. The bin widths from low statistics bins are determined with sizeable statistical uncertainty and are assigned the nominal bin width. Once the bin widths are known, the calibration of the raw-times is done by calculating the shift of the measured bin position due to the non-trivial widths of the preceding bins. The run-to-run differences between the extracted widths observed in the tails of the raw-time distributions, lead unavoidably to artificial shifts of the bin positions. Such shifts are, however, of no concern since they are later absorbed into a constant time delay of each channel in every run individually. This means that the HPTDC bin centre corrections are unique for each run.

With the knowledge of the bin widths, a uniform smearing around the given bin centre can be applied. This procedure provides the possibility to smooth the measured channel times as well as their differences, which helps to mitigate the artefacts related to the HPTDC binning. The time differences are quantities central to analysis of single-channel timing resolutions and also to the use of the ToF method for vertex reconstruction.

3.5 Measurement of single-channel time resolutions

This section describes the procedure used to extract the time resolutions of individual ToF channels. The time measured in an *i*-th ToF channel consists of the following contributions:

$$t_i = t_{\text{proton}} + t_{i,\text{delay}} + t_{i,\text{smear}} - t_{\text{clock}}, \tag{3.2}$$

where $t_{\rm clock}$ represents the signal of the LHC reference clock that opens the window of 25 ns in the HPTDC inside which the leading protons from a single bunch crossing arrive at the ToF detector and is thus common to all channels on both sides. The $t_{\rm proton}$ represents the proton arrival time, whose event-by-event variations with respect to $t_{\rm clock}$ are determined by the properties of the luminous region (the so-called beam-spot), spanning usually over few hundreds of ps. The $t_{i,{\rm delay}}$ is a constant channel time offset caused by a signal delay (for instance signal cable lengths, a global offset of HPTDC with respect to the LHC clock and the HPTDC bin centre corrections discussed in the previous section). The $t_{i,{\rm smear}}$ represents all random aspects of the signal processing such as a variation in Cherenkov photon (photo-electron) statistics and effects of electronics, and whose width is used to address the timing resolution.

Similarly as in the efficiency studies, in order to suppress secondary activities in the ToF sensitive volume, the single-ToF-train selection is used as the nominal selection throughout the resolution

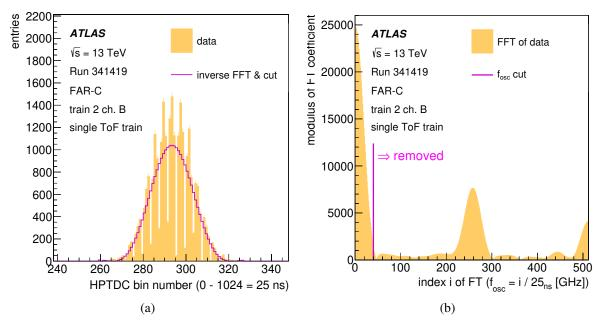


Figure 9. HPTDC calibration plots for channel B of train 2 in station FAR-C obtained from the AFP calibration run 341419. (a) The raw-time distribution (filled histogram), the inverse Fourier transform (line histogram) with suppressed oscillations above 1.6 GHz. (b) Distribution of the moduli of the FFT coefficients. The distribution is symmetric around the maximum displayed index value of 512 extending up to index 1023. The vertical line in the plot denotes the suppressed oscillation frequencies for indices between 40 and 984, a consequence of the plot symmetry. This symmetry arises from the chosen convention for the complex phase range, which spans from 0 to 2π .

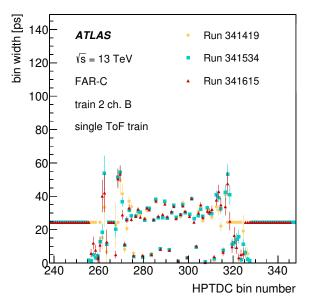


Figure 10. Comparison of bin widths extracted in channel B of train 2 in the FAR-C station for runs 341419, 341534 and 341615.

studies. In figure 11 examples of the time-difference distributions measured for two selected channel combinations from different trains and stations in run 331020 are shown. The choice of these channels is made to exemplify different possible shapes of calibrated Δt distributions as well as to demonstrate

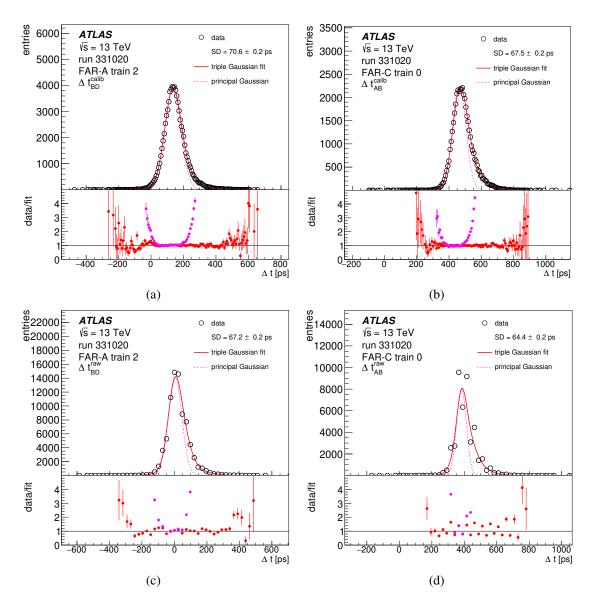


Figure 11. Time-difference distributions measured in selected channel combinations in run 331020. Plots (a) and (b) show the calibrated-time distributions including the bin position correction and uniform smearing within the corresponding HPTDC bins. Plots (c) and (d) show the uncalibrated Δt distributions obtained from the raw-time information for the same choice of channels. The data are shown by open circles; the solid line shows a triple Gaussian fit; the dashed line shows the fit component with maximum integral normalised to the maximum value of the triple Gaussian and is denoted as the principal Gaussian. The data-to-fit ratios are shown in the bottom panels with markers carrying the colour of the above presented fits. The standard deviation of the data is quoted as SD in the legend.

the possible HPTDC binning artefacts in case of using the uncalibrated times. The distributions in the top row correspond to the raw times corrected for the bin centre position and uniformly smeared within the HPTDC bin width (as explained in the previous section and denoted as "calib"), while in the bottom row plots, raw HPTDC channel times are shown. The calibrated results are free of large bin variations introduced by the HPTDC and facilitate the discussion of the Δt shapes. Triple Gaussian fits are used to describe the shapes of the calibrated Δt distributions satisfactorily. Deviations from a

single Gaussian shape are clearly manifested as the extra tails on one or both sides of the distributions. Here, the single Gaussian shape is represented by the component with the highest normalisation of the triple Gaussian model, and is denoted as the principal one. These tails may be attributed to time-walk effects introduced by the variable amplitudes of the input signals not fully compensated by the CFD. The information about the amplitudes, usually approximated by the time over a threshold value, is not available in the data and the time walk effects cannot be directly parameterised and included in the fits.

By measuring time differences between individual channels of a single train in one event, dependencies on t_{proton} and t_{clock} are eliminated and the following relation is obtained:

$$\Delta t_{ij} = t_i - t_j = t_{i,\text{delay}} - t_{j,\text{delay}} + t_{i,\text{smear}} - t_{j,\text{smear}}. \tag{3.3}$$

Because the time-delay values are constant for each channel, the variance of the time difference distribution follows directly from the variances of the t_{smear} distributions for the two contributing channels.

In the case of four ToF channels per train, six different Δt_{ij} channel combinations can be considered: (AB, AC, AD, BC, BD, CD). In general, the $t_{\rm delay}$ terms cause the Δt_{ij} distributions to peak at non-zero values and are treated as nuisance parameters. The widths of the Δt_{ij} distributions, σ_{ij} , enter the extraction procedure of individual channel resolutions, σ_i . It has been found that the second central moments of the triple Gaussian fits coincide well with the standard deviations of the data. The standard deviations are thus used as an input to the extraction of the resolutions. Since the standard deviations depend on the calibration choice only weakly, both the calibrated and raw values are used to extract the resolutions, and their differences are treated as a systematic uncertainty. The σ_{ij} values are related to the resolutions of the corresponding channels as follows:

$$\sigma_{ij}^2 = \sigma_i^2 + \sigma_j^2 - 2\rho_{ij}\sigma_i\sigma_j, \tag{3.4}$$

where ρ_{ij} indicates that the $t_{i,\text{smear}}$ and $t_{j,\text{smear}}$ measured in the same train may not be statistically independent. Such correlations can be caused by charge sharing on the adjacent anode pads of the MCP-PMT leading to modifications of pulse shapes and of the timestamp determination. Another cause of correlated time measurements can be the fact that the MCP-PMT readout electronics share a common ground.

To estimate the influence of the correlation factors the data from test beam campaigns were analysed. The MCP-PMTs tested in the 2016 test beam measurements [16] were of the same type as those installed for the actual 2017 data taking. The correlation values fall consistently within the range of 0 to 0.2. As a result, selecting $\rho_{ij} = 0$ for all channels is considered the standard choice, while the introduction of an alternative $\rho_{ij} = 0.2$ is taken as generating a systematic uncertainty.

The six equations $\sigma_{ij} = \sqrt{\sigma_i^2 + \sigma_j^2 - 2\rho_{ij}\sigma_i\sigma_j}$ represent an over-determined system, and the extracted resolution values are those that minimise the following χ^2 -like expression

$$\chi^{2} = \Sigma_{ij} \frac{\left(\sigma_{ij} - \sqrt{\sigma_{i}^{2} + \sigma_{j}^{2} - 2\rho_{ij}\sigma_{i}\sigma_{j}}\right)^{2}}{\left(\delta_{\text{stat}}(\sigma_{ij})\right)^{2}},\tag{3.5}$$

where $\delta_{\text{stat}}(\sigma_{ij})$ is the statistical uncertainty of σ_{ij} .

Single-channel resolutions measured for the single-ToF-train hit topologies are presented in figure 12 for all the studied 2017 runs. The statistical uncertainties obtained from the minimisation

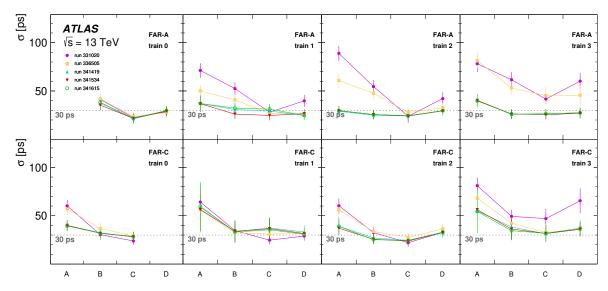


Figure 12. Time resolutions measured for individual ToF channels of the AFP station FAR-A (upper row) and FAR-C (lower row) in runs 331020 (full circles), 336505 (full squares), 341419 (up triangles), 341534 (down triangles) and 341615 (open circles). The total error bars indicate the statistical and systematic uncertainties added in quadrature, where the systematic uncertainties dominate. A separate visualisation of the statistical uncertainties is not possible as the sizes for all channels are smaller than the marker sizes. The two malfunctioning channels in train 0 of both stations could not be evaluated and their resolutions are not shown.

procedure using the formula in equation (3.5) against the measured Δt standard deviations are below 1 ps. The inactive channels A and D in trains 0 on the A and C sides, respectively, did not contribute to the resolution extraction procedure.

A general observation is that channel resolutions in the late 2017 runs are better than those from the earlier runs. The resolutions vary between 20 and 40 ps for the late runs in all channels, except for the A-channels of train 1 and 3 for the FAR-C station. The earlier runs show, on average, worse resolutions, especially for side A, exceptionally reaching values of 70 or 80 ps. These worse resolutions in runs 331020 and 336505 may be caused by a too high voltage applied in the MCP-PMT which led to large output pulses saturating the amplifiers hence giving distorted pulses on the CFD inputs and consequently affecting the precision of the timestamp determination.

It is useful to note that there is a systematic dependence of the resolutions on the channel number. A photon leakage occurs between the LQ-bars downstream of the proton motion, leading to a gradual photon enrichment of the latter bars. This explains the least favourable resolutions observed in the A channels, improving down to the C channels while the last D channels perform similarly to the B channels. The worsening in the D-channels is presumably present due to a lesser charge sharing from neighbouring channels.

Systematic uncertainties. The following sources of systematic uncertainties are considered in the measurement of the single-channel resolutions:

• Correlation: the correlation parameter ρ_{ij} is changed from 0 to 0.2. The resulting alteration in the extracted single-channel resolutions is employed as a measure of systematic uncertainty, and this uncertainty is treated as symmetric.

- Calibration: σ_{ij} are evaluated separately with and without the HPTDC calibration described in section 3.4.
- Event selection: as an alternative event selection, an additional requirement of a single track reconstructed in the SiT is used, leading to an overall improvement of the resolutions in all channels. The absolute value of the difference of resolutions for the modified and the nominal event selection is conservatively considered as a symmetric systematic uncertainty.

On average, all three sources of systematic uncertainties contribute at a similar level and are more significant than the statistical uncertainties. In detail, similar systematic uncertainties between 3–5 ps are observed due to correlation and calibration. The uncertainties due to event selection range between 1 and 7 ps with the exception of a few channels, where they reach 10 or 20 ps which corresponds to one third of the actual resolution value. The systematic uncertainties are finally added in quadrature together with the statistical ones to form the total uncertainties represented with total error bars in figure 12.

4 Vertex matching analysis

In this section the capability of the ToF system to measure the z-coordinate of the primary vertex of the $pp \rightarrow pXp$ interactions is investigated.

The reconstruction of the production-vertex position using the ToF detector relies on the measurement of the proton arrival times on the A and C sides (double-tag). The proton arrival time depends on the time when the interaction happened, which is not known. It also depends on the position of the interaction. One of the measured arrival times is advanced while the other one retarded proportionally to the vertex position. The difference between the arrival times on both sides does not depend on the interaction time but only on the vertex position, z_{ToF} , relative to the nominal IP, i.e.

$$z_{\text{ToF}} = \frac{c}{2} (t_{\text{FAR-C}} - t_{\text{FAR-A}}), \tag{4.1}$$

where it is assumed that the ToF stations are located at equal distances from the origin of the coordinate system and c refers to the speed of light in vacuum.

In order to test the z_{ToF} reconstruction, it can be compared to the reconstructed primary vertex z-position measured precisely by the ATLAS central detector, z_{ATLAS} . The primary vertex denotes the vertex with the highest sum of p_T of tracks associated with it and it is expected to be the production point of the hardest pp interaction in the given bunch-crossing. The events where the $pp \to pXp$ processes are produced in the primary vertex represent the signal combination of z_{ToF} and z_{ATLAS} . The width of the $z_{\text{ATLAS}} - z_{\text{ToF}}$ distribution reflects a combined resolution of the z_{ToF} and z_{ATLAS} measurements. The influence of z_{ATLAS} resolution (at the level of ~ 30 –100 μ m) can be neglected in the following analysis. If pile-up interactions are present the distribution of $z_{\text{ATLAS}} - z_{\text{ToF}}$ is affected by the combinatorial background, see figure 1. In such events, the width of the $z_{\text{ATLAS}} - z_{\text{ToF}}$ distribution is driven mainly by the longitudinal length of the beam spot [12]. As discussed earlier, the non-collision background and the genuine leading protons (including the pile-up ones) give the same distributions of arrival times measured by the ToF detectors, leading to the same shapes of the $z_{\text{ATLAS}} - z_{\text{ToF}}$ distributions for the pile-up combinatorial and the non-collision backgrounds.

4.1 Data and event selection

Additional requirements are needed for the vertex-matching analysis. The value of μ must be as low as practically possible, to minimise the large combinatorial background. The datasets should be of high statistics since the efficiencies of single ToF channels are rather low as reported in section 3.5. For a part of the following analysis, information about the $z_{\rm ATLAS}$ must be available on an event-by-event basis, which precludes the use of the AFP calibration stream. Three ATLAS runs with average $\mu \sim 2$, labelled as 341419, 341534 and 341615, recorded in November 2017 (see table 2) fulfilled these requirements. These datasets were recorded with very relaxed trigger conditions denoted commonly as minimum bias.

To maximise the usable statistics, no SiT-related selections are applied. The final event selections were applied to the ToF systems on sides A and C independently, and the ToF signal is required to be in each case in a single train only, with at least one channel hit in the train. The events passing these conditions on one side are called single-tag whereas the double-tag events pass the selection conditions on both sides. The information from two channels with inferior resolution in the side-C station (channels A in trains 1 and 3, see figure 12) is excluded.

4.2 Determination of channel time delays

The time measured by a single ToF train is obtained as an average of the times measured in its individual channels. To do this, the time delays of the channels have to be taken into account. The t_{delay} values (see equation (3.2)) can be in principle constrained by studying the mean values of Δt_{ij} distributions between channels of a given train as can be seen from equation (3.3). In this analysis another approach has been adopted.

The changes of mean z-position of the ATLAS beamspot, $z_{\rm BS}$, translate linearly to changes in the arrival times measured in the ToF detectors, where the $z_{\rm BS}$ information is updated for each lumiblock. Any combination of two hit channels, one in the FAR-A, the other in the FAR-C station provides a prediction for the $z_{\rm ToF}$ observable given by equation (4.1) (see e.g. figure 3 in ref. [12]). The $z_{\rm ToF}$ value can also be obtained using two unrelated single-tag events (mixed events, ME) according to equation (4.1) and will be referred to as $z_{\rm ToF}^{\rm ME}$. The random pairs of single-tag events form a multitude of quasi-double-tag combinations whose mean value of $z_{\rm ToF}^{\rm ME}$ carries the information about the $z_{\rm BS}$. For each lumiblock, the event mixing is performed using only events from this particular lumiblock.

The event mixing procedure described above leads to a numerically improved distribution of statistically equivalent values of $z_{\text{ToF}}^{\text{ME}}$. For example using ten values of time measured in the FAR-A side and ten in the FAR-C side, recorded in separate events in a given lumiblock can ideally lead to $100~z_{\text{ToF}}^{\text{ME}}$ hypotheses. Note that no genuine double-tag measurement is explicitly required. The actual mixing is done randomly with the maximum number of created combinations limited, such that the probability of re-using any combination more than once is kept below 0.001. The sizes of the mixed-event samples are typically a few hundreds up to thousand of mixed events per lumiblock for each single choice of A- and C-side channels.

To address the influence of channel delays the following relation is used:

$$\langle z_{\text{ToF}}{}^{(ij)\,\text{ME}}\rangle + s_A^i - s_C^j = z_{\text{BS}},$$

where the *i* and *j* indices refer to the chosen channel in the FAR-A and FAR-C station, respectively, the ME superscript refers to the event-mixing method, the s_A^i and s_C^j terms denote corrections of the t_{delay} values of the channels which are treated as constants and expressed in millimetres. The delays

are channel-specific constants which for each ij-pair are known up to an additive constant. Only their differences matter, which means that one of the delay values in the pair can be chosen arbitrarily. Because there are 16×16 pair combinations, each channel participates multiple times. In the end, only one channel is then left whose delay can be fixed arbitrarily. Without loss of generality, such a condition is applied to channel C of train 1 of the FAR-A station, i.e. $s_A^{\text{train1,C}} = 0$ mm. All the channel delays are then determined by obtaining their optimum values based on finding a minimum value of

$$\chi^{2} = \sum_{ij} \left[\frac{\left\langle \sum_{LB} \left(z_{BS}^{LB} - z_{TOF}^{(ij) \text{ ME,LB}} \right) \right\rangle_{fit} - s_{A}^{i} + s_{C}^{j}}{\delta_{fit}^{(ij)}} \right]^{2}, \tag{4.2}$$

where the outer sum runs over all channel pairs ij and the fitted mean value for each ij pair is obtained from a Gaussian fit to a distribution constructed as a sum of mixed-event distributions from all considered lumiblocks. The statistical uncertainties on the mean values fitted in each channel combination are denoted as δ_{fit} .

The extracted corrections make the numerators in the sum in equation (4.2) as small as 0.1-0.2 mm for each fixed combination of (ij). Only in runs 341534 and 341615 the uncertainty grows significantly in the channel combinations where FAR-A train 3 channel A participates, and it was decided to mask this channel in the subsequent analysis.

4.3 Closure test of channel delays and comparison with beam-spot

Figure 13 represents a closure test of the delay corrections extracted by the procedure described above for all three considered runs. The plots in the top row compare the mean values of Gaussian fits to the z_{ToF} distributions from mixed-event samples, $\langle z_{\text{BS}}^{\text{ME}} \rangle$, with the z-coordinate of the beam-spots measured by the central ATLAS detector, $z_{\text{BS}}^{\text{ATLAS}}$, for each lumiblock considered. Although the lumiblock evolution of the z_{BS} quantity is strongly run-specific, it is well reproduced by the ToF, apart from two short periods, one in run 341419 and one in run 341615. The reason for these small non-closures was not identified. A more detailed consistency check, i.e. the distribution of $z_{\text{BS}}^{\text{ATLAS}} - \langle z_{\text{BS}}^{\text{ME}} \rangle$ from all lumiblocks, is shown in the bottom panels of figure 13. The distributions are well described with Gaussian fits centred around zero with widths of about 2.4, 2.2 and 2.6 mm. These widths are constituted primarily by the statistical uncertainty of the z_{ToF} measurement originating from the finite size of data in a single luminosity block.

4.4 Expected time resolution

The expected time resolution of the ToF detector can be calculated with the use of the single-channel resolutions measured in section 3.5. In general, the best time resolution is achievable with all four channels of a given train fired. In practice, the hit multiplicity distributions in different trains vary significantly, which is taken into account by an averaging procedure. The correlations between contributing channels are handled in a manner akin to equation (3.4), but this time, with a positive sign applied to the cross-terms of the channel pairs. The standard choice of $\rho_{ij} = 0$ for all pairs of channels reflects the scenario of uncorrelated time measurements within the ToF channels. A global variation by 0.2 is taken as a systematic uncertainty whose impact is then taken symmetrically in both directions. The remaining uncertainties of the single-channel resolutions are propagated independently, without correlation.

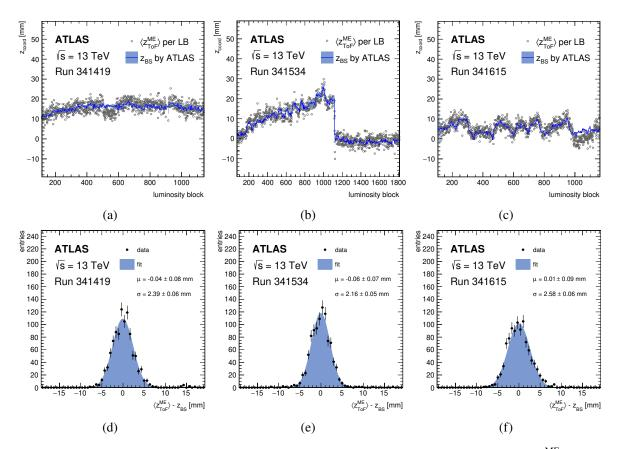


Figure 13. Panels (a)–(c) show the mean values of Gaussian fits to the mixed-event distributions of $z_{\text{ToF}}^{\text{ME}}$ in each lumiblock (open circles with no uncertainty indicated) compared with beam-spot z-coordinates z_{BS} measured by the ATLAS central detector shown by the histogram where the band indicates its uncertainty. Panels (d)–(f) show the distribution of the difference $\langle z_{\text{ToF}}^{\text{ME}} \rangle - z_{\text{BS}}$ from all lumiblocks (points) compared with a Gaussian fit (filled area). The vertical axis label 'entries' represents the number of lumiblocks. The plots from left to right column correspond to runs 341419, 341534 and 341615.

In figure 14 the expected resolutions are shown by black points for all train multiplicity combinations (denoted as ToF hit pattern) observed in the minimum bias data sample measured by ATLAS in run 341419 under the condition of single-ToF-train topologies in single-tag events. These timing resolutions are calculated as quadratic sums of the single-channel resolutions divided by the actual train hit multiplicities. Some of the multiplicity combinations are not shown or are not considered in the averaging due to the channel malfunctioning or its exclusion from the analysis (in other words, the channel time information is not used, but the event is kept) discussed in previous sections. As the number of contributing channels increases the resolutions improve. The dominant contribution to the systematic uncertainty is coming from the correlation between channels, and it naturally plays a larger role for events with larger hit multiplicities. However, due to the use of $\rho_{ij} = 0.2$ to account for the systematic uncertainty on the correlations between the channels, the resulting uncertainty may become substantial, as can be observed in the highest multiplicity cases. The train resolutions (shown with shaded bands) are calculated from weighted quadratic sums of resolutions of each multiplicity combination within the train, where the weights are calculated from the actual distributions of multiplicity combinations in the given run. Finally, the train resolutions are combined into the expected station resolutions in the same weighted manner (shown with the

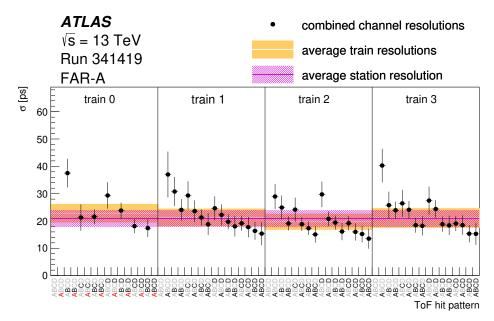


Figure 14. The expected time resolutions from single-ToF-train events tagged independently in the FAR-A station in the minimum bias data of run 341419: for the individual hit combinations (points), for all hit combinations measured in single trains (filled bands) and for all single-ToF-train events measured in the stations (hatched band). The bands indicate the uncertainties obtained by propagating quadratic sums of the statistical and systematic uncertainties of single channel resolutions as well as of the statistical uncertainty of the number of each of the hit combinations. The channels that contribute to each given combination are marked by black letters, those which do not by gray letters and finally the inactive channels by red letters.

hatched band). The uncertainties associated with the resolutions of each multiplicity combination are propagated. Additionally, the statistical uncertainties of the multiplicity distributions are also taken into account for both train and station resolutions.

In table 3 the expected timing resolutions are presented for the selected runs. The individual A-and C-side ToF timing resolutions are obtained from the respective single-tag data sets as described above. The sufficiently large statistics of these single-tag samples make the statistical uncertainty negligible and the dominant uncertainty comes from propagating the total resolution uncertainty of individual channels. In the last column of the table the single-side resolutions are combined to the expected resolution according to equation (4.1).

Table 3. The expected individual-side (second and third column) and combined (last column) ToF resolutions measured in single-tag samples of the minimum bias data in the selected ATLAS runs.

Run	FAR-A resolution [ps]	FAR-C resolution [ps]	Combined resolution [mm]
341419	$21 \pm 3 $ (stat \oplus syst)	$28 \pm 4 \text{ (stat} \oplus \text{syst)}$	$5.3 \pm 0.6 $ (stat \oplus syst)
341534	$20 \pm 3 \text{ (stat} \oplus \text{syst)}$	$28 \pm 4 \text{ (stat} \oplus \text{syst)}$	$5.2 \pm 0.6 $ (stat \oplus syst)
341615	$22 \pm 3 $ (stat \oplus syst)	$28 \pm 4 $ (stat \oplus syst)	$5.3 \pm 0.6 $ (stat \oplus syst)

4.5 Comparison with the primary vertex position

In section 4.3, a good consistency of the ToF detector measurements was demonstrated at the level of lumiblock and the z_{BS} observable. In this section it is investigated if a similar consistency is

observed when making a direct comparison of the z_{vtx} measurements on an event-by event-basis by analysing the shape of the $z_{\text{ATLAS}} - z_{\text{ToF}}$ distribution. For this purpose, events with the single-ToF-train signature, observed simultaneously on both the A and C sides are selected. The proton arrival time for a given station and a given event is obtained by averaging over the number of hits, all corrected for the HPTDC bin centres and for the channel delays.

The $z_{ATLAS} - z_{ToF}$ distribution for double-tag events has two components: the signal component corresponding to genuine $pp \to pXp$ processes which is expected to manifest itself as a narrow peak above a broad hump-type distribution corresponding to the second component, the combinatorial background. The latter is expected to follow a double-Gaussian distribution with a special constraint that the width of the secondary component is fixed to the width of the main component divided by $\sqrt{2}$, which stems from different configurations contributing to the combinatorial background, as indicated in figure 1 or see [12]. The shape parameters of the background component are obtained from a fit to the mixed-event sample prepared from combinations of unrelated values of the FAR-A, FAR-C side times and the z_{ATLAS} values from all the lumiblocks now (using the similar reasoning as in section 4.2). The values that are combined correspond to average train times obtained under the single-ToF-train condition on the given side. The mixing of single-tag events gives more statistics for a better background shape estimation while remaining independent of the double-tag events which are the primary focus of this vertex-matching analysis. Figure 15 shows the $z_{ATLAS} - z_{ToF}$ distribution from the mixed-event sample together with a double-Gaussian fit and the extracted parameter values in run 341419. The fitted mean value is again reasonably close to zero given the widths obtained in the closure tests documented in figure 13 bottom plots. These parameters are then used in the subsequent vertex-matching analysis. In this run the secondary Gaussian component is found negligible.

The $z_{\rm ATLAS}-z_{\rm ToF}$ distribution is now analysed to extract information about the $z_{\rm vtx}$ resolution for the signal events. The results presented here are taken from double-tagged events recorded in the large-statistics low- μ run 341419 with ToF channel times calibrated for HPTDC bin centers and fully determined delays. The left panel of figure 16 shows the actual $z_{\rm ATLAS}-z_{\rm ToF}$ distribution while the right panel shows the $z_{\rm ATLAS}^{\rm shifted}-z_{\rm ToF}$, where $z_{\rm ATLAS}^{\rm shifted}$ is taken from the next event, thus, by definition unrelated to $z_{\rm ToF}$ from the signal, for clarity denoted also as 'shifted data' in the legend or 'shifted' in the following paragraphs. The parameters of the signal and background mean and the background shape are fixed from the previous fit to the ME data (see figure 15). The remaining free parameters are thus the numbers of signal and background events and the signal width, $n_{\rm sig}$, $n_{\rm bgd}$ and $\sigma_{\rm sig}$, respectively. Unbinned fits are performed, using the extended likelihood method as implemented in RooFit [24].

The p-value for the background-only hypothesis, p_0 , equal to 0.014 for the nominal data, which corresponds to a significance of 2.2 σ , suggests that the distribution is consistent with the presence of a signal, as shown in figure 16 (a). This is also supported by the fit itself yielding a significant fraction of signal events in the total studied sample and the width, $\sigma_{\rm sig}$, of 6.0 ± 2.0 mm, consistent with the expected value (5.3 \pm 0.6 mm) obtained from the single-channel resolution values in the double-tagged event sample. The right panel then shows that the shifted data where the signal $z_{\rm ATLAS} - z_{\rm ToF}$ combinations cannot be present are indeed compatible with the background-only hypothesis, as seen from a high p_0 value of 0.951. This observation indicates that the ToF detector operates as intended and allows for the measurement of the vertex position in double-tag events.

As explained above, the background stems from coincident double-tag detections of protons from pile-up interactions (dominantly from soft SD processes) or from the non-collision background. It should be noted that no explicit cuts have been applied on the SiT signals. As mentioned in section 3.2.2

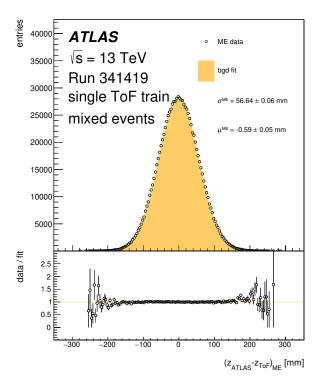


Figure 15. The $z_{\text{ATLAS}} - z_{\text{ToF}}$ distribution from the mixed-event data (open circles) used to model the combinatorial background in run 341419. The two-Gausian fit is shown by the filled area. The ratio of mixed data to the fit is shown in the bottom panel of the plot.

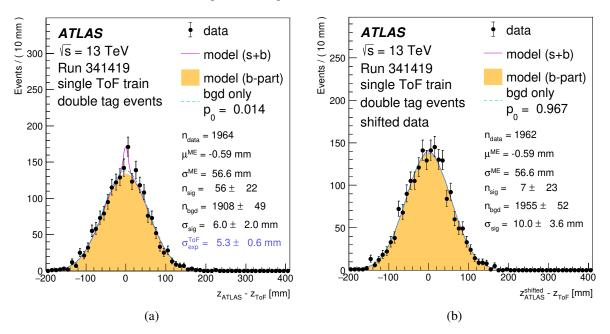


Figure 16. The $z_{\rm ATLAS}-z_{\rm ToF}$ distributions for the nominal data in (a) and $z_{\rm ATLAS}^{\rm shifted}-z_{\rm ToF}$ for the shifted data in (b) measured in run 341419 (dots) using double-tagged events with the single-ToF-train condition. The fits of the sum of signal and background components are represented by solid lines. The background component is indicated by the filled area. The background-only model fits are shown by the dashed lines. In the legends the values of fitted parameters, $n_{\rm sig}$, $n_{\rm bgd}$ and $\sigma_{\rm sig}$ are quoted together with the p-values (p_0) corresponding to the background-only hypothesis.

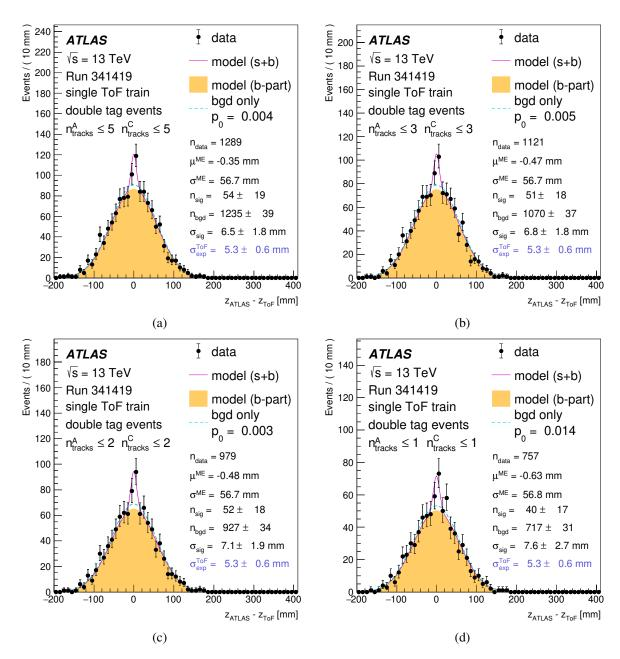


Figure 17. From (a) to (d) the $z_{ATLAS} - z_{ToF}$ distribution and the fit results obtained in run 341419 corresponding to tightening the cut on a maximum number of reconstructed AFP SiT tracks pointing to the relevant station.

the non-collision background contributes less in the events with low SiT track multiplicities. It is therefore useful to check the dependence of the background fraction on such a criterion. Figure 17 shows results of such a study, varying the number of SiT tracks and repeating the whole procedure leading to figure 16. It can be seen that tightening the track multiplicity cut to 5, 3, 2 and 1 on both AFP sides does not decrease the signal contribution appreciably, while the background component falls faster. With slightly increasing statistical uncertainty, the extracted resolution is still well compatible with the expected one for all track multiplicity choices.

The analysis of runs 341534 and 341615 proceeds in the same manner as for run 341419. However here, the presence of the signal indicated by the difference of p_0 values for the nominal and shifted

 $z_{\rm ATLAS} - z_{\rm ToF}$ data is not fully supported by values of $\sigma_{\rm sig}$ and $n_{\rm sig}$ obtained from the fit as documented in table 4. The fits tend to converge to narrow signal widths, caused probably by data fluctuations in the expected signal region. Various tests including the use of HPTDC and delay corrections from run 341419 or tighter SiT track-multiplicity cuts with the aim to suppress the background have not helped to promote the signal in runs 341354 and 341615. In the single-channel analysis using data with the single-tag condition, efficiencies and resolutions were found to be compatible within uncertainties for these runs (see sections 3.3, 3.5). Also the delay corrections were found to provide an identical level of precision in describing the $z_{\rm BS}$ position as documented in figure 13. No reason for a different behaviour in these runs has been identified. One possible hypothesis is a worsening of synchronisation between the two ToF detectors on the A and C sides.

Table 4. Summary table of values of signal parameters σ_{sig} and n_{sig} obtained from fits to the nominal $z_{\text{ATLAS}} - z_{\text{ToF}}$ data (second and third column) and the background only hypothesis p-values, p_0 , for the nominal and shifted data (last two columns). The values are shown for all the minimum bias data in the selected ATLAS runs.

Run	$\sigma_{ m sig}$ [mm]	$n_{ m sig}$	Nominal data p_0	Shifted data p_0
341419	6.0 ± 2.0	57 ± 22	0.014	0.951
341534	4.0 ± 1.2	41 ± 16	0.013	0.702
341615	3.0 ± 6.9	32 ± 14	0.044	0.373

The effects associated with finite HPTDC widths and the precision of determining channel delays were evaluated using randomly smeared data replicas. Two smearing procedures were performed simultaneously. For each replica, the Δz distributions were subjected to fits, as in the nominal case. The measured channel times were uniformly smeared across the actual HPTDC bin width for every event in each replica. Channel delay corrections were modified using a Gaussian distribution centred around the nominal delay value, with a conservative width corresponding to $2.5 \, \text{mm/}c$. This choice is inspired by the values from figure 13, where the individual delay alterations remained fixed for each data replica. The fits, applied repeatedly to each of the unique data replicas, result in model parameter values and associated statistical uncertainties that are no longer fixed. The mean value of the σ_{sig} and its statistical error yield $\sigma_{\text{sig}} = 6.0 \pm 2.1 \, \text{mm}$. This implies a negligible difference compared to values obtained from the fit to the original data. Consequently, it can be concluded that the impact of these two sources of ambiguity can be disregarded.

5 Conclusions

The performance of the AFP Time-of-Flight detector system in ATLAS has been measured using data collected in 2017 at the LHC. Efficiencies of ToF trains and timing resolutions of individual ToF channels are obtained from single-tag events in high-statistics AFP calibration-stream runs, while double-tag events in the minimum-bias runs are used to study the compatibility of the measurement of the *z*-coordinate of the primary vertex by the ToF detector with that of the central ATLAS tracker. The methods and approaches used in this performance study are largely universal, and are hence applicable regardless of the specific detection techniques employed for measuring arrival times in the forward region. This makes them potentially useful as guidelines for the effective utilisation of future data from the Time-of-Flight detector system.

The efficiencies of individual trains are measured for two scenarios which are sensitive to possible contributions of secondary particles. The baseline requirement for both is exactly one local track reconstructed in the Silicon tracker in a given AFP FAR station. For the early data used in this study, the train efficiencies are measured at percent levels reaching up to 20%, degrading with time in 2017 to sub-percent levels for the last studied runs. The rapid decrease of the efficiencies is consistent with an exceeded MCP-PMT lifetime. A clearly visible fraction of events containing secondaries from particle showers is well suppressed by requiring in addition that only a single train is seen in the whole sensitive ToF area. This selection reduces event yields by about a factor of two, but provides favourable conditions for the timing resolution measurements.

The resolutions of individual ToF channels were extracted from the analysis of time differences between the channels of a single train where the events were required to contain hits in just the studied train. Typical single-channel resolutions vary between 23 and 40 ps for three late 2017 runs, and between 30 and 80 ps for the two earlier ones, where the worse resolutions can be explained by a saturation of preamplifiers caused by too high a gain of the MCP-PMTs. The measured single-channel resolutions propagated to the resolutions of the individual ToF stations lead to expected values of 21 ± 3 ps for side A and 28 ± 4 ps for side C, and to the combined z_{vtx} resolution of 5.3 ± 0.6 mm.

The ToF detector is found to provide a good description of the time dependence of the beam-spot z-position in three studied (late) 2017 runs. At a more detailed level, particularly when comparing the z-coordinate of the primary vertex measured by the ATLAS tracker and the ToF detector on an event-by-event basis, an excess over the background level is observed in the $z_{\rm ATLAS} - z_{\rm ToF}$ distribution in one of these runs. This excess is present due to a contribution of central diffraction processes treated as a signal component in the subsequent statistical analysis. The width of the signal component of 6.0 ± 2.0 mm is in agreement, within uncertainties, with the resolution expected from single channels. By testing the persistence of the signal against AFP track multiplicity cuts, it is concluded that the beam-induced halo activity seen by the ToF detectors constitutes a large part of the background. While the ToF detectors performed well in the other two late 2017 runs in all analyses based on single-tag events, extracting signal parameters from double-tag events with an acceptable level of confidence proved difficult. Despite the observed challenges and the low detection efficiency in 2017, it can be concluded that the ToF detector demonstrated promising precision in measuring the vertex position.

To preserve a good level of generality but also for the reason of available statistics, a limited set of cuts was used in the vertex-matching study. When more data are available, and also in physical analyses with specific final states of interest, more stringent cuts can be used, especially the matching between measurements in AFP and the central detector, which can be expected to lead to a more effective suppression of backgrounds.

It is worth mentioning that a measurement of z_{vtx} alone does not in itself provide a measurement of the time of an interaction in the ATLAS tracker. It would be interesting to measure the precise interaction time and use this to evaluate the time of arrival of a single diffractively emitted proton in one of the ToF detectors so as to accept only those events where there is agreement. Such a time measurement in the central detector is planned for a future upgrade to the ATLAS detector, see ref. [25].

Acknowledgments

We thank CERN for the very successful operation of the LHC and its injectors, as well as the support staff at CERN and at our institutions worldwide without whom ATLAS could not be operated efficiently.

The crucial computing support from all WLCG partners is acknowledged gratefully, in particular from CERN, the ATLAS Tier-1 facilities at TRIUMF/SFU (Canada), NDGF (Denmark, Norway, Sweden), CC-IN2P3 (France), KIT/GridKA (Germany), INFN-CNAF (Italy), NL-T1 (The Netherlands), PIC (Spain), RAL (U.K.) and BNL (U.S.A.), the Tier-2 facilities worldwide and large non-WLCG resource providers. Major contributors of computing resources are listed in ref. [26].

We gratefully acknowledge the support of ANPCyT, Argentina; YerPhI, Armenia; ARC, Australia; BMWFW and FWF, Austria; ANAS, Azerbaijan; CNPq and FAPESP, Brazil; NSERC, NRC and CFI, Canada; CERN; ANID, Chile; CAS, MOST and NSFC, China; Minciencias, Colombia; MEYS CR, Czech Republic; DNRF and DNSRC, Denmark; IN2P3-CNRS and CEA-DRF/IRFU, France; SRNSFG, Georgia; BMBF, HGF and MPG, Germany; GSRI, Greece; RGC and Hong Kong SAR, China; ISF and Benoziyo Center, Israel; INFN, Italy; MEXT and JSPS, Japan; CNRST, Morocco; NWO, The Netherlands; RCN, Norway; MEiN, Poland; FCT, Portugal; MNE/IFA, Romania; MESTD, Serbia; MSSR, Slovakia; ARRS and MIZŠ, Slovenia; DSI/NRF, South Africa; MICINN, Spain; SRC and Wallenberg Foundation, Sweden; SERI, SNSF and Cantons of Bern and Geneva, Switzerland; MOST, Taipei; TENMAK, Türkiye; STFC, United Kingdom; DOE and NSF, United States of America.

Individual groups and members have received support from BCKDF, CANARIE, CRC and DRAC, Canada; PRIMUS 21/SCI/017 and UNCE SCI/013, Czech Republic; COST, ERC, ERDF, Horizon 2020, ICSC-NextGenerationEU and Marie Skłodowska-Curie Actions, European Union; Investissements d'Avenir Labex, Investissements d'Avenir Idex and ANR, France; DFG and AvH Foundation, Germany; Herakleitos, Thales and Aristeia programmes co-financed by EU-ESF and the Greek NSRF, Greece; BSF-NSF and MINERVA, Israel; Norwegian Financial Mechanism 2014–2021, Norway; NCN and NAWA, Poland; La Caixa Banking Foundation, CERCA Programme Generalitat de Catalunya and PROMETEO and GenT Programmes Generalitat Valenciana, Spain; Göran Gustafssons Stiftelse, Sweden; The Royal Society and Leverhulme Trust, United Kingdom.

In addition, individual members wish to acknowledge support from CERN: European Organization for Nuclear Research (CERN PJAS); Chile: Agencia Nacional de Investigación y Desarrollo (FONDECYT 1190886, FONDECYT 1210400, FONDECYT 1230987); China: National Natural Science Foundation of China (NSFC - 12175119, NSFC 12275265); European Union: European Research Council (ERC - 948254, ERC 101089007), Horizon 2020 Framework Programme (MUCCA — CHIST-ERA-19-XAI-00), Italian Center for High Performance Computing, Big Data and Quantum Computing (ICSC, NextGenerationEU); France: Agence Nationale de la Recherche (ANR-20-CE31-0013, ANR-21-CE31-0022), Investissements d'Avenir Labex (ANR-11-LABX-0012); Germany: Baden-Württemberg Stiftung (BW Stiftung-Postdoc Eliteprogramme), Deutsche Forschungsgemeinschaft (DFG - 469666862, DFG — CR 312/5-2); Italy: Istituto Nazionale di Fisica Nucleare (ICSC, NextGenerationEU); Japan: Japan Society for the Promotion of Science (JSPS KAKENHI 22H01227, JSPS KAKENHI 22KK0227, JSPS KAKENHI JP21H05085, JSPS KAKENHI JP22H04944); The Netherlands: Netherlands Organisation for Scientific Research (NWO Veni 2020 — VI. Veni 202.179); Norway: Research Council of Norway (RCN-314472); Poland: Polish National Agency for Academic Exchange (PPN/PPO/2020/1/00002/U/00001), Polish National Science Centre (NCN 2021/42/E/ST2/00350, NCN OPUS nr 2022/47/B/ST2/03059, NCN UMO-2019/34/E/ST2/00393, UMO-2020/37/B/ST2/01043, UMO-2021/40/C/ST2/00187, UMO-2022/47/O/ST2/00148); Slovenia: Slovenian Research Agency (ARIS grant J1-3010); Spain: BBVA Foundation (LEO22-1-603), Generalitat Valenciana (Artemisa, FEDER, IDIFEDER/2018/048), La Caixa Banking Foundation (LCF/BQ/PI20/11760025), Ministry of Science and Innovation (RYC2019028510-I, RYC2020-030254-I), PROMETEO and GenT Programmes Generalitat Valenciana (CIDE-GENT/2019/023, CIDEGENT/2019/027); Sweden: Swedish Research Council (VR 2022-03845), Knut and Alice Wallenberg Foundation (KAW 2017.0100, KAW 2018.0157, KAW 2019.0447); Switzerland: Swiss National Science Foundation (SNSF — PCEFP2_194658); United Kingdom: Leverhulme Trust (Leverhulme Trust RPG-2020-004); United States of America: Neubauer Family Foundation.

References

- [1] Y.L. Dokshitzer, S.I. Troian and V.A. Khoze, *Collective QCD Effects in the Structure of Final Multi-Hadron States* (in Russian), *Sov. J. Nucl. Phys.* **46** (1987) 712.
- [2] J.D. Bjorken, Rapidity gaps and jets as a new physics signature in very high-energy hadron hadron collisions, Phys. Rev. D 47 (1993) 101.
- [3] E.L. Feinberg and I. Pomerančuk, High energy inelastic diffraction phenomena, Nuovo Cim. 3 (1956) 652.
- [4] Particle Data collaboration, Review of Particle Physics, Prog. Theor. Exp. Phys. 2022 (2022) 083C01.
- [5] ATLAS collaboration, *The ATLAS Experiment at the CERN Large Hadron Collider*, 2008 *JINST* **3** S08003.
- [6] S. Abdel Khalek et al., *The ALFA Roman Pot Detectors of ATLAS*, 2016 *JINST* 11 P11013 [arXiv:1609.00249].
- [7] ATLAS collaboration, *ATLAS Forward Proton Phase-I Upgrade: Technical Design Report*, ATLAS-TDR-024 (2015).
- [8] C. Fabjan and K. Hübner, *The Intersecting Storage Rings (ISR): The First Hadron Collider*, in *Advanced Series on Directions in High Energy Physics* **27**, World Scientific (2017), pp. 87–133 [DOI:10.1142/9789814749145_0004].
- [9] L.A. Harland-Lang, V.A. Khoze, M.G. Ryskin and M. Tasevsky, LHC Searches for Dark Matter in Compressed Mass Scenarios: Challenges in the Forward Proton Mode, JHEP 04 (2019) 010 [arXiv:1812.04886].
- [10] D.E. Martins, M. Tasevsky and V.P. Gonçalves, *Challenging exclusive top quark pair production at low and high luminosity LHC*, *Phys. Rev. D* **105** (2022) 114002 [arXiv:2202.01257].
- [11] ATLAS collaboration, Exclusive Jet Production with Forward Proton Tagging Feasibility Studies for the AFP Project, ATL-PHYS-PUB-2015-003 (2015).
- [12] K. Černý, T. Sýkora, M. Taševský and R. Žlebčík, *Performance studies of Time-of-Flight detectors at LHC*, 2021 *JINST* **16** P01030 [arXiv:2010.00237].
- [13] R. Staszewski and J.J. Chwastowski, *Timing detectors for forward physics*, *Nucl. Instrum. Meth. A* **940** (2019) 45 [arXiv:1903.03031].
- [14] ATLAS collaboration, *Performance of the ATLAS Forward Proton Time-of-Flight Detector in 2017*, ATL-FWD-PUB-2021-002 (2021).
- [15] J. Lange, E. Cavallaro, S. Grinstein and I. Lopez Paz, 3D silicon pixel detectors for the ATLAS Forward Physics experiment, 2015 JINST 10 C03031 [arXiv:1501.02076].
- [16] J. Lange et al., Beam tests of an integrated prototype of the ATLAS Forward Proton detector, 2016 JINST 11 P09005 [arXiv:1608.01485].
- [17] Heraeus Group company, Suprasil UVL datasheet, (2018).

- [18] L. Nozka et al., Design of Cherenkov bars for the optical part of the time-of-flight detector in Geant4, Opt. Express 22 (2014) 28984.
- [19] PHOTONIS U.S.A. Pensylvania Inc., miniPLANACON XPM85112 datasheet, (2014).
- [20] M. Rijssenbeek, ATLAS Forward Proton Detectors: Time-of-Flight Electronics, in the proceedings of the Workshop on Picosecond Photon Sensors for Physics and Medical Applications, Clermont-Ferrand, France, 12–14 March 2014, Acta Phys. Pol. B Proc. Suppl. 7 (2014) 751.
- [21] M. Mota, J. Christiansen, S. Debieux, V. Ryjov, P. Moreira and A. Marchioro, A flexible multi-channel high-resolution time-to-digital converter ASIC, in the proceedings of the 2000 IEEE Nuclear Science Symposium. Conference Record (Cat. No. 00CH37149), Lyon, France, 15–20 October 2000, pp. 9/155–9/159 [DOI:10.1109/nssmic.2000.949889].
- [22] A. Lehmann et al., Recent developments with microchannel-plate PMTs, Nucl. Instrum. Meth. A 876 (2017) 42.
- [23] L. Nozka et al., *Upgraded Cherenkov time-of-flight detector for the AFP project*, *Opt. Express* **31** (2023) 3998.
- [24] W. Verkerke and D.P. Kirkby, *The RooFit toolkit for data modeling*, eConf C **0303241** (2003) MOLT007 [physics/0306116].
- [25] C. Allaire, A High-Granularity Timing Detector in ATLAS: Performance at the HL-LHC, ATL-LARG-PROC-2018-003 (2018).
- [26] ATLAS collaboration, ATLAS Computing Acknowledgements, ATL-SOFT-PUB-2023-001 (2023).

The ATLAS collaboration

```
G. Aad 10 10 2, E. Aakvaag 10 16, B. Abbott 10 120, K. Abeling 10 55, N.J. Abicht 10 49, S.H. Abidi 10 29,
A. Aboulhorma <sup>135e</sup>, H. Abramowicz <sup>151</sup>, H. Abreu <sup>150</sup>, Y. Abulaiti <sup>117</sup>, B.S. Acharya <sup>69a,69b,m</sup>,
C. Adam Bourdarios <sup>6</sup>, L. Adamczyk <sup>86a</sup>, S.V. Addepalli <sup>626</sup>, M.J. Addison <sup>6101</sup>, J. Adelman <sup>6115</sup>,
A. Adiguzel <sup>21c</sup>, T. Adye <sup>134</sup>, A.A. Affolder <sup>136</sup>, Y. Afik <sup>39</sup>, M.N. Agaras <sup>13</sup>, J. Agarwala <sup>73a,73b</sup>,
A. Aggarwal <sup>100</sup>, C. Agheorghiesei <sup>27c</sup>, A. Ahmad <sup>36</sup>, F. Ahmadov <sup>38,z</sup>, W.S. Ahmed <sup>104</sup>, S. Ahuja <sup>95</sup>,
X. Ai 62e, G. Aielli 676a,76b, A. Aikot 163, M. Ait Tamlihat 635e, B. Aitbenchikh 635a, I. Aizenberg 169,
M. Akbiyik <sup>100</sup>, T.P.A. Åkesson <sup>98</sup>, A.V. Akimov <sup>37</sup>, D. Akiyama <sup>168</sup>, N.N. Akolkar <sup>24</sup>, S. Aktas <sup>21a</sup>,
K. Al Khoury <sup>1</sup> G.L. Alberghi <sup>23b</sup>, J. Albert <sup>165</sup>, P. Albicocco <sup>53</sup>, G.L. Albouy <sup>60</sup>,
S. Alderweireldt <sup>52</sup>, Z.L. Alegria <sup>121</sup>, M. Aleksa <sup>36</sup>, I.N. Aleksandrov <sup>38</sup>, C. Alexa <sup>27b</sup>,
T. Alexopoulos <sup>10</sup>, F. Alfonsi <sup>23b</sup>, M. Algren <sup>56</sup>, M. Alhroob <sup>141</sup>, B. Ali <sup>132</sup>, H.M.J. Ali <sup>91</sup>,
S. Ali 148, S.W. Alibocus 192, M. Aliev 133c, G. Alimonti 171a, W. Alkakhi 155, C. Allaire 166,
B.M.M. Allbrooke <sup>146</sup>, J.F. Allen <sup>52</sup>, C.A. Allendes Flores <sup>137</sup>, P.P. Allport <sup>20</sup>, A. Aloisio <sup>72a,72b</sup>,
F. Alonso 690, C. Alpigiani 6138, M. Alvarez Estevez 699, A. Alvarez Fernandez 1010, M. Alves Cardoso 556,
M.G. Alviggi <sup>©72a,72b</sup>, M. Aly <sup>©101</sup>, Y. Amaral Coutinho <sup>©83b</sup>, A. Ambler <sup>©104</sup>, C. Amelung <sup>36</sup>,
M. Amerl <sup>101</sup>, C.G. Ames <sup>109</sup>, D. Amidei <sup>106</sup>, K.J. Amirie <sup>105</sup>, S.P. Amor Dos Santos <sup>130</sup>,
K.R. Amos <sup>163</sup>, V. Ananiev <sup>125</sup>, C. Anastopoulos <sup>139</sup>, T. Andeen <sup>11</sup>, J.K. Anders <sup>136</sup>,
S.Y. Andrean 0^{47a,47b}, A. Andreazza 0^{71a,71b}, S. Angelidakis 0^9, A. Angerami 0^{41,ac}, A.V. Anisenkov 0^{37},
A. Annovi 0^{74a}, C. Antel 0^{56}, M.T. Anthony 0^{139}, E. Antipov 0^{145}, M. Antonelli 0^{53}, F. Anulli 0^{75a},
M. Aoki 684, T. Aoki 6153, J.A. Aparisi Pozo 6163, M.A. Aparo 6146, L. Aperio Bella 648, C. Appelt 618,
A. Apyan 626, S.J. Arbiol Val 687, C. Arcangeletti 53, A.T.H. Arce 51, E. Arena 52, J-F. Arguin 5108,
S. Argyropoulos <sup>54</sup>, J.-H. Arling <sup>48</sup>, O. Arnaez <sup>4</sup>, H. Arnold <sup>114</sup>, G. Artoni <sup>75a,75b</sup>, H. Asada <sup>111</sup>,
K. Asai 118, S. Asai 153, N.A. Asbah 154, K. Assamagan 129, R. Astalos 154, S. Atashi 159,
R.J. Atkin \mathbb{D}^{33a}, M. Atkinson \mathbb{D}^{162}, H. Atmani \mathbb{D}^{135}, P.A. Atmasiddha \mathbb{D}^{128}, K. Augsten \mathbb{D}^{132},
S. Auricchio <sup>172</sup>a, 72b, A.D. Auriol <sup>20</sup>, V.A. Austrup <sup>101</sup>, G. Avolio <sup>36</sup>, K. Axiotis <sup>56</sup>, G. Azuelos <sup>108</sup>, ag,
D. Babal <sup>©</sup> <sup>28b</sup>, H. Bachacou <sup>©</sup> <sup>135</sup>, K. Bachas <sup>©</sup> <sup>152,q</sup>, A. Bachiu <sup>©</sup> <sup>34</sup>, F. Backman <sup>©</sup> <sup>47a,47b</sup>, A. Badea <sup>©</sup> <sup>39</sup>,
T.M. Baer 106, P. Bagnaia 175a,75b, M. Bahmani 18, D. Bahner 154, K. Bai 123, A.J. Bailey 163,
V.R. Bailey <sup>162</sup>, J.T. Baines <sup>134</sup>, L. Baines <sup>94</sup>, O.K. Baker <sup>172</sup>, E. Bakos <sup>15</sup>, D. Bakshi Gupta <sup>8</sup>,
V. Balakrishnan <sup>120</sup>, R. Balasubramanian <sup>14</sup>, E.M. Baldin <sup>37</sup>, P. Balek <sup>86a</sup>, E. Ballabene <sup>23b,23a</sup>,
F. Balli 135, L.M. Baltes 63a, W.K. Balunas 32, J. Balz 100, E. Banas 87, M. Bandieramonte 129,
A. Bandyopadhyay <sup>©24</sup>, S. Bansal <sup>©24</sup>, L. Barak <sup>©151</sup>, M. Barakat <sup>©48</sup>, E.L. Barberio <sup>©105</sup>,
D. Barberis 657b,57a, M. Barbero 6102, M.Z. Barel 6114, K.N. Barends 633a, T. Barillari 6110,
M-S. Barisits 636, T. Barklow 6143, P. Baron 6122, D.A. Baron Moreno 6101, A. Baroncelli 62a,
G. Barone <sup>©29</sup>, A.J. Barr <sup>©126</sup>, J.D. Barr <sup>©96</sup>, F. Barreiro <sup>©99</sup>, J. Barreiro Guimarães da Costa <sup>©14a</sup>,
U. Barron <sup>151</sup>, M.G. Barros Teixeira <sup>130a</sup>, S. Barsov <sup>37</sup>, F. Bartels <sup>63a</sup>, R. Bartoldus <sup>143</sup>,
A.E. Barton \mathbb{D}^{91}, P. Bartos \mathbb{D}^{28a}, A. Basan \mathbb{D}^{100}, M. Baselga \mathbb{D}^{49}, A. Bassalat \mathbb{D}^{66,b}, M.J. Basso \mathbb{D}^{156a},
C.R. Basson 101, R.L. Bates 59, S. Batlamous 5e, B. Batool 141, M. Battaglia 136, D. Battulga 18,
M. Bauce (10,75a,75b), M. Bauer (10,36), P. Bauer (10,24), L.T. Bazzano Hurrell (10,30), J.B. Beacham (10,51), T. Beau (10,127),
J.Y. Beaucamp 090, P.H. Beauchemin 0158, P. Bechtle 024, H.P. Beck 019, P. K. Becker 167, A.J. Beddall 82,
V.A. Bednyakov 638, C.P. Bee 6145, L.J. Beemster 615, T.A. Beermann 636, M. Begalli 83d, M. Begel 629,
A. Behera <sup>145</sup>, J.K. Behr <sup>48</sup>, J.F. Beirer <sup>36</sup>, F. Beisiegel <sup>24</sup>, M. Belfkir <sup>116b</sup>, G. Bella <sup>151</sup>,
L. Bellagamba (^{\circ}2^{3b}, A. Bellerive (^{\circ}3^{4}, P. Bellos (^{\circ}2^{0}, K. Beloborodov (^{\circ}3^{7}, D. Benchekroun (^{\circ}3^{5a},
F. Bendebba 635a, Y. Benhammou 6151, K.C. Benkendorfer 61, L. Beresford 648, M. Beretta 53,
```

```
E. Bergeaas Kuutmann <sup>161</sup>, N. Berger <sup>4</sup>, B. Bergmann <sup>132</sup>, J. Beringer <sup>17a</sup>, G. Bernardi <sup>5</sup>,
C. Bernius <sup>143</sup>, F.U. Bernlochner <sup>24</sup>, F. Bernon <sup>36,102</sup>, A. Berrocal Guardia <sup>13</sup>, T. Berry <sup>55</sup>,
P. Berta 133, A. Berthold 55, S. Bethke 110, A. Betti 75a,75b, A.J. Bevan 94, N.K. Bhalla 54,
M. Bhamjee (10) 33c, S. Bhatta (14) 145, D.S. Bhattacharya (16) P. Bhattarai (14) K.D. Bhide (15),
V.S. Bhopatkar <sup>121</sup>, R.M. Bianchi <sup>129</sup>, G. Bianco <sup>23b,23a</sup>, O. Biebel <sup>109</sup>, R. Bielski <sup>123</sup>.
M. Biglietti 6, C.S. Billingsley<sup>44</sup>, M. Bindi 6, A. Bingul 6, C. Bini 6, A. Biondini 6, Bingul 6, Bingul 6, C. Bini 6, A. Biondini 6, A. Bio
C.J. Birch-sykes ^{101}, G.A. Bird ^{1032}, M. Birman ^{169}, M. Biros ^{133}, S. Biryukov ^{146}, T. Bisanz ^{149},
E. Bisceglie • 43b, 43a, J.P. Biswal • 134, D. Biswas • 141, K. Bjørke • 125, I. Bloch • 48, A. Blue • 59,
U. Blumenschein <sup>1094</sup>, J. Blumenthal <sup>1000</sup>, V.S. Bobrovnikov <sup>1097</sup>, M. Boehler <sup>1094</sup>, B. Boehm <sup>1660</sup>,
D. Bogavac 636, A.G. Bogdanchikov 637, C. Bohm 647a, V. Boisvert 595, P. Bokan 636, T. Bold 686a,
M. Bomben <sup>65</sup>, M. Bona <sup>694</sup>, M. Boonekamp <sup>6135</sup>, C.D. Booth <sup>695</sup>, A.G. Borbély <sup>659</sup>, I.S. Bordulev <sup>637</sup>,
H.M. Borecka-Bielska <sup>108</sup>, G. Borissov <sup>91</sup>, D. Bortoletto <sup>126</sup>, D. Boscherini <sup>23b</sup>, M. Bosman <sup>13</sup>,
J.D. Bossio Sola 636, K. Bouaouda 635a, N. Bouchhar 6163, J. Boudreau 6129, E.V. Bouhova-Thacker 691,
D. Boumediene <sup>640</sup>, R. Bouquet <sup>57b,57a</sup>, A. Boveia <sup>119</sup>, J. Boyd <sup>36</sup>, D. Boye <sup>29</sup>, I.R. Boyko <sup>38</sup>,
J. Bracinik © 20, N. Brahimi © 4, G. Brandt © 171, O. Brandt © 32, F. Braren © 48, B. Brau © 103, J.E. Brau © 123,
R. Brener <sup>169</sup>, L. Brenner <sup>114</sup>, R. Brenner <sup>161</sup>, S. Bressler <sup>169</sup>, D. Britton <sup>59</sup>, D. Britzger <sup>110</sup>,
I. Brock <sup>©</sup> <sup>24</sup>, G. Brooijmans <sup>©</sup> <sup>41</sup>, E. Brost <sup>©</sup> <sup>29</sup>, L.M. Brown <sup>©</sup> <sup>165</sup>, L.E. Bruce <sup>©</sup> <sup>61</sup>, T.L. Bruckler <sup>©</sup> <sup>126</sup>,
P.A. Bruckman de Renstrom <sup>687</sup>, B. Brüers <sup>648</sup>, A. Bruni <sup>623b</sup>, G. Bruni <sup>623b</sup>, M. Bruschi <sup>623b</sup>,
N. Bruscino 0^{75a,75b}, T. Buanes 0^{16}, Q. Buat 0^{138}, D. Buchin 0^{110}, A.G. Buckley 0^{59}, O. Bulekov 0^{37},
B.A. Bullard <sup>143</sup>, S. Burdin <sup>92</sup>, C.D. Burgard <sup>49</sup>, A.M. Burger <sup>36</sup>, B. Burghgrave <sup>8</sup>, O. Burlayenko <sup>54</sup>,
J.T.P. Burr <sup>1</sup>0<sup>32</sup>, C.D. Burton <sup>1</sup>1, J.C. Burzynski <sup>1</sup>42, E.L. Busch <sup>4</sup>1, V. Büscher <sup>1</sup>00, P.J. Bussey <sup>5</sup>9,
J.M. Butler <sup>625</sup>, C.M. Buttar <sup>59</sup>, J.M. Butterworth <sup>696</sup>, W. Buttinger <sup>6134</sup>, C.J. Buxo Vazquez <sup>6107</sup>,
A.R. Buzykaev <sup>37</sup>, S. Cabrera Urbán <sup>163</sup>, L. Cadamuro <sup>66</sup>, D. Caforio <sup>58</sup>, H. Cai <sup>129</sup>, Y. Cai <sup>14a,14e</sup>,
Y. Cai 6 14c, V.M.M. Cairo 6 36, O. Cakir 3 a, N. Calace 3 6, P. Calafiura 1 7 a, G. Calderini 1 1 27,
P. Calfayan 668, G. Callea 59, L.P. Caloba 83b, D. Calvet 40, S. Calvet 40, M. Calvetti 74a,74b,
R. Camacho Toro 127, S. Camarda 36, D. Camarero Munoz 26, P. Camarri 76a,76b,
M.T. Camerlingo (^{572a,72b}, D. Cameron (^{536}, C. Camincher (^{5165}, M. Campanelli (^{596}, A. Camplani (^{542}).
V. Canale ^{\circ}<sup>72a,72b</sup>, A.C. Canbay ^{\circ}<sup>3a</sup>, J. Cantero ^{\circ}<sup>163</sup>, Y. Cao ^{\circ}<sup>162</sup>, F. Capocasa ^{\circ}<sup>26</sup>, M. Capua ^{\circ}<sup>43b,43a</sup>,
A. Carbone ^{6}<sup>71a,71b</sup>, R. Cardarelli ^{6}<sup>76a</sup>, J.C.J. Cardenas ^{6}<sup>8</sup>, F. Cardillo ^{6}<sup>163</sup>, G. Carducci ^{6}<sup>43b,43a</sup>,
T. Carli 636, G. Carlino 672a, J.I. Carlotto 613, B.T. Carlson 129, E.M. Carlson 165, 156a,
L. Carminati 0^{71a,71b}, A. Carnelli 0^{135}, M. Carnesale 0^{75a,75b}, S. Caron 0^{113}, E. Carquin 0^{137f},
S. Carrá (10,71a), G. Carratta (10,23b,23a), A.M. Carroll (10,123), T.M. Carter (10,52), M.P. Casado (10,13), M. Caspar (10,48),
F.L. Castillo 64, L. Castillo Garcia 613, V. Castillo Gimenez 6163, N.F. Castro 6130a,130e, A. Catinaccio 636,
J.R. Catmore <sup>125</sup>, T. Cavaliere <sup>4</sup>, V. Cavaliere <sup>29</sup>, N. Cavalli <sup>23b,23a</sup>, Y.C. Cekmecelioglu <sup>48</sup>,
E. Celebi • 21a, F. Celli • 126, M.S. Centonze • 70a, 70b, V. Cepaitis • 56, K. Cerny • 122, A.S. Cerqueira • 83a,
A. Cerri 10 146, L. Cerrito 176a, 76b, F. Cerutti 171a, B. Cervato 1141, A. Cervelli 123b, G. Cesarini 153,
S.A. Cetin •82, D. Chakraborty •115, J. Chan •17a, W.Y. Chan •153, J.D. Chapman •32, E. Chapon •135,
B. Chargeishvili <sup>149b</sup>, D.G. Charlton <sup>20</sup>, M. Chatterjee <sup>19</sup>, C. Chauhan <sup>133</sup>, Y. Che <sup>14c</sup>, S. Chekanov <sup>6</sup>,
S.V. Chekulaev (156a, G.A. Chelkov (138,a), A. Chen (1016), B. Chen (1511), B. Chen (1515), H. Chen (1514c),
H. Chen \mathbb{D}^{29}, J. Chen \mathbb{D}^{62c}, J. Chen \mathbb{D}^{142}, M. Chen \mathbb{D}^{126}, S. Chen \mathbb{D}^{153}, S.J. Chen \mathbb{D}^{14c}, X. Chen \mathbb{D}^{62c,135},
X. Chen 14b, af, Y. Chen 162a, C.L. Cheng 170, H.C. Cheng 164a, S. Cheong 143, A. Cheplakov 1838,
E. Cheremushkina 648, E. Cherepanova 614, R. Cherkaoui El Moursli 635e, E. Cheu 7, K. Cheung 65,
L. Chevalier <sup>135</sup>, V. Chiarella <sup>53</sup>, G. Chiarelli <sup>74a</sup>, N. Chiedde <sup>102</sup>, G. Chiodini <sup>70a</sup>, A.S. Chisholm <sup>20</sup>,
A. Chitan (27b), M. Chitishvili (163), M.V. Chizhov (38), K. Choi (11), Y. Chou (138), E.Y.S. Chow (113),
```

```
K.L. Chu 169, M.C. Chu 64a, X. Chu 14a, 14e, J. Chudoba 131, J.J. Chwastowski 87, D. Cieri 110,
K.M. Ciesla 686a, V. Cindro 693, A. Ciocio 617a, F. Cirotto 672a,72b, Z.H. Citron 6169,k, M. Citterio 671a,
D.A. Ciubotaru<sup>27b</sup>, A. Clark <sup>56</sup>, P.J. Clark <sup>52</sup>, C. Clarry <sup>155</sup>, J.M. Clavijo Columbie <sup>48</sup>, S.E. Clawson <sup>48</sup>,
C. Clement (647a,47b), J. Clercx (648), Y. Coadou (6102), M. Cobal (69a,69c), A. Coccaro (657b),
R.F. Coelho Barrue <sup>130a</sup>, R. Coelho Lopes De Sa <sup>103</sup>, S. Coelli <sup>71a</sup>, B. Cole <sup>41</sup>, J. Collot <sup>60</sup>,
P. Conde Muiño 130a,130g, M.P. Connell 33c, S.H. Connell 33c, E.I. Conroy 126, F. Conventi 72a,ah,
H.G. Cooke <sup>20</sup>, A.M. Cooper-Sarkar <sup>126</sup>, A. Cordeiro Oudot Choi <sup>127</sup>, L.D. Corpe <sup>40</sup>,
M. Corradi <sup>6</sup>75a,75b, F. Corriveau <sup>6</sup>104,x, A. Cortes-Gonzalez <sup>6</sup>18, M.J. Costa <sup>6</sup>163, F. Costanza <sup>6</sup>4,
D. Costanzo 139, B.M. Cote 119, G. Cowan 95, K. Cranmer 170, D. Cremonini 23b,23a,
S. Crépé-Renaudin 60, F. Crescioli 127, M. Cristinziani 141, M. Cristoforetti 78a,78b, V. Croft 114,
J.E. Crosby 121, G. Crosetti 43b,43a, A. Cueto 99, T. Cuhadar Donszelmann 159, H. Cui 14a,14e,
Z. Cui <sup>1</sup>0<sup>7</sup>, W.R. Cunningham <sup>1</sup>0<sup>59</sup>, F. Curcio <sup>1</sup>0<sup>43b,43a</sup>, P. Czodrowski <sup>1</sup>0<sup>36</sup>, M.M. Czurylo <sup>1</sup>0<sup>63b</sup>,
M.J. Da Cunha Sargedas De Sousa 657b,57a, J.V. Da Fonseca Pinto 683b, C. Da Via 6101, W. Dabrowski 686a,
G. D'amen (1029), V. D'Amico (1010), J. Damp (1010), J.R. Dandoy (1034), M. Danninger (10142), V. Dao (1036),
G. Darbo 6, S. Darmora 6, S.J. Das 629, ai, S. D'Auria 71a, 71b, A. D'avanzo 130a, C. David 33a,
T. Davidek 133, B. Davis-Purcell 34, I. Dawson 94, H.A. Day-hall 132, K. De 8, R. De Asmundis 72a,
N. De Biase \mathbb{D}^{48}, S. De Castro \mathbb{D}^{23b,23a}, N. De Groot \mathbb{D}^{113}, P. de Jong \mathbb{D}^{114}, H. De la Torre \mathbb{D}^{115},
A. De Maria ^{\circ} 14c, A. De Salvo ^{\circ} 75a, U. De Sanctis ^{\circ} 76a, 76b, F. De Santis ^{\circ} 70a, 70b, A. De Santo ^{\circ} 146,
J.B. De Vivie De Regie 60, D.V. Dedovich J. Degens 114, A.M. Deiana 44, F. Del Corso 23b,23a,
J. Del Peso <sup>99</sup>, F. Del Rio <sup>63a</sup>, L. Delagrange <sup>127</sup>, F. Deliot <sup>135</sup>, C.M. Delitzsch <sup>49</sup>,
M. Della Pietra <sup>672</sup>a, 72b, D. Della Volpe <sup>56</sup>, A. Dell'Acqua <sup>636</sup>, L. Dell'Asta <sup>671</sup>a, M. Delmastro <sup>64</sup>,
P.A. Delsart 60, S. Demers 172, M. Demichev 38, S.P. Denisov 37, L. D'Eramo 40, D. Derendarz 87,
F. Derue <sup>127</sup>, P. Dervan <sup>92</sup>, K. Desch <sup>24</sup>, C. Deutsch <sup>24</sup>, F.A. Di Bello <sup>57b,57a</sup>, A. Di Ciaccio <sup>76a,76b</sup>,
L. Di Ciaccio <sup>1</sup>0<sup>4</sup>, A. Di Domenico <sup>1</sup>0<sup>75a,75b</sup>, C. Di Donato <sup>1</sup>0<sup>72a,72b</sup>, A. Di Girolamo <sup>1</sup>0<sup>36</sup>, G. Di Gregorio <sup>1</sup>0<sup>36</sup>,
A. Di Luca 678a,78b, B. Di Micco 77a,77b, R. Di Nardo 77a,77b, M. Diamantopoulou 34, F.A. Dias 114,
T. Dias Do Vale 142, M.A. Diaz 137a, 137b, F.G. Diaz Capriles 24, M. Didenko 163, E.B. Diehl 166,
S. Díez Cornell <sup>648</sup>, C. Diez Pardos <sup>6141</sup>, C. Dimitriadi <sup>6161,24</sup>, A. Dimitrievska <sup>617a</sup>, J. Dingfelder <sup>624</sup>,
I-M. Dinu <sup>©27b</sup>, S.J. Dittmeier <sup>©63b</sup>, F. Dittus <sup>©36</sup>, F. Djama <sup>©102</sup>, T. Djobava <sup>©149b</sup>, C. Doglioni <sup>©101,98</sup>,
A. Dohnalova 6<sup>28a</sup>, J. Dolejsi 6<sup>133</sup>, Z. Dolezal 6<sup>133</sup>, K.M. Dona 6<sup>39</sup>, M. Donadelli 6<sup>83c</sup>, B. Dong 6<sup>107</sup>,
J. Donini (6)40, A. D'Onofrio (6)72a,72b, M. D'Onofrio (6)92, J. Dopke (6)134, A. Doria (6)72a,
N. Dos Santos Fernandes <sup>130a</sup>, P. Dougan <sup>101</sup>, M.T. Dova <sup>99</sup>, A.T. Doyle <sup>59</sup>, M.A. Draguet <sup>126</sup>,
E. Dreyer <sup>169</sup>, I. Drivas-koulouris <sup>10</sup>, M. Drnevich <sup>117</sup>, M. Drozdova <sup>56</sup>, D. Du <sup>62a</sup>, T.A. du Pree <sup>114</sup>,
F. Dubinin ^{\odot}<sup>37</sup>, M. Dubovsky ^{\odot}<sup>28a</sup>, E. Duchovni ^{\odot}<sup>169</sup>, G. Duckeck ^{\odot}<sup>109</sup>, O.A. Ducu ^{\odot}<sup>27b</sup>, D. Duda ^{\odot}<sup>52</sup>,
A. Dudarev <sup>636</sup>, E.R. Duden <sup>626</sup>, M. D'uffizi <sup>6101</sup>, L. Duflot <sup>66</sup>, M. Dührssen <sup>36</sup>, A.E. Dumitriu <sup>627b</sup>,
M. Dunford 63a, S. Dungs 49, K. Dunne 47a,47b, A. Duperrin 1010, H. Duran Yildiz 3a, M. Düren 58,
A. Durglishvili <sup>149b</sup>, B.L. Dwyer <sup>115</sup>, G.I. Dyckes <sup>17a</sup>, M. Dyndal <sup>86a</sup>, B.S. Dziedzic <sup>87</sup>,
Z.O. Earnshaw <sup>146</sup>, G.H. Eberwein <sup>126</sup>, B. Eckerova <sup>28a</sup>, S. Eggebrecht <sup>55</sup>,
E. Egidio Purcino De Souza <sup>127</sup>, L.F. Ehrke <sup>56</sup>, G. Eigen <sup>16</sup>, K. Einsweiler <sup>17a</sup>, T. Ekelof <sup>161</sup>,
P.A. Ekman <sup>6</sup>98, S. El Farkh <sup>6</sup>35b, Y. El Ghazali <sup>6</sup>35b, H. El Jarrari <sup>6</sup>36, A. El Moussaouy <sup>6</sup>108,
V. Ellajosyula <sup>161</sup>, M. Ellert <sup>161</sup>, F. Ellinghaus <sup>171</sup>, N. Ellis <sup>36</sup>, J. Elmsheuser <sup>29</sup>, M. Elsing <sup>36</sup>,
D. Emeliyanov 134, Y. Enari 153, I. Ene 17a, S. Epari 13, P.A. Erland 187, M. Errenst 171,
M. Escalier ^{66}, C. Escobar ^{6163}, E. Etzion ^{6151}, G. Evans ^{6130a}, H. Evans ^{68}, L.S. Evans ^{695},
A. Ezhilov \mathbb{D}^{37}, S. Ezzarqtouni \mathbb{D}^{35a}, F. Fabbri \mathbb{D}^{23b,23a}, L. Fabbri \mathbb{D}^{23b,23a}, G. Facini \mathbb{D}^{96}, V. Fadeyev \mathbb{D}^{136},
```

```
R.M. Fakhrutdinov <sup>637</sup>, D. Fakoudis <sup>6100</sup>, S. Falciano <sup>675a</sup>, L.F. Falda Ulhoa Coelho <sup>636</sup>, P.J. Falke <sup>624</sup>,
J. Faltova 133, C. Fan 162, Y. Fan 14a, Y. Fan 14a, M. Fanti 171a, M. Faraj 169a,69b,
Z. Farazpay <sup>697</sup>, A. Farbin <sup>8</sup>, A. Farilla <sup>77a</sup>, T. Farooque <sup>107</sup>, S.M. Farrington <sup>52</sup>, F. Fassi <sup>35e</sup>,
D. Fassouliotis <sup>9</sup>, M. Faucci Giannelli <sup>76a,76b</sup>, W.J. Fawcett <sup>32</sup>, L. Fayard <sup>66</sup>, P. Federic <sup>133</sup>,
P. Federicova 131, O.L. Fedin 37,a, M. Feickert 170, L. Feligioni 102, D.E. Fellers 123, C. Feng 162b,
M. Feng (14b), Z. Feng (114), M.J. Fenton (159), L. Ferencz (148), R.A.M. Ferguson (159),
S.I. Fernandez Luengo (137), P. Fernandez Martinez (13, M.J.V. Fernoux (10), J. Ferrando (19),
A. Ferrari <sup>161</sup>, P. Ferrari <sup>114,113</sup>, R. Ferrari <sup>73a</sup>, D. Ferrere <sup>56</sup>, C. Ferretti <sup>106</sup>, F. Fiedler <sup>100</sup>,
P. Fiedler <sup>132</sup>, A. Filipčič <sup>93</sup>, E.K. Filmer <sup>1</sup>, F. Filthaut <sup>113</sup>, M.C.N. Fiolhais <sup>130a,130c,c</sup>, L. Fiorini <sup>163</sup>,
W.C. Fisher 10, T. Fitschen 10, P.M. Fitzhugh, I. Fleck 14, P. Fleischmann 10, T. Flick 17,
M. Flores [0]<sup>33d</sup>, ad, L.R. Flores Castillo [0]<sup>64a</sup>, L. Flores Sanz De Acedo [0]<sup>36</sup>, F.M. Follega [0]<sup>78a</sup>, 78b,
N. Fomin <sup>16</sup>, J.H. Foo <sup>155</sup>, A. Formica <sup>135</sup>, A.C. Forti <sup>101</sup>, E. Fortin <sup>36</sup>, A.W. Fortman <sup>17a</sup>,
M.G. Foti \mathbb{D}^{17a}, L. Fountas \mathbb{D}^{9,j}, D. Fournier \mathbb{D}^{66}, H. Fox \mathbb{D}^{91}, P. Francavilla \mathbb{D}^{74a,74b}, S. Francescato \mathbb{D}^{61},
S. Franchellucci 6, M. Franchini 623b,23a, S. Franchino 63a, D. Francis, L. Franco 6113,
V. Franco Lima 636, L. Franconi 648, M. Franklin 661, G. Frattari 626, W.S. Freund 683b, Y.Y. Frid 6151,
J. Friend <sup>659</sup>, N. Fritzsche <sup>50</sup>, A. Froch <sup>54</sup>, D. Froidevaux <sup>36</sup>, J.A. Frost <sup>126</sup>, Y. Fu <sup>62a</sup>,
S. Fuenzalida Garrido <sup>137</sup>f, M. Fujimoto <sup>102</sup>, K.Y. Fung <sup>64</sup>a, E. Furtado De Simas Filho <sup>83</sup>b,
M. Furukawa 153, J. Fuster 163, A. Gabrielli 23b,23a, A. Gabrielli 155, P. Gadow 36,
G. Gagliardi <sup>57b,57a</sup>, L.G. Gagnon <sup>17a</sup>, S. Galantzan <sup>151</sup>, E.J. Gallas <sup>126</sup>, B.J. Gallop <sup>134</sup>,
K.K. Gan 119, S. Ganguly 153, Y. Gao 52, F.M. Garay Walls 137a, 137b, B. Garcia 79, C. García 163,
A. Garcia Alonso 114, A.G. Garcia Caffaro 172, J.E. García Navarro 163, M. Garcia-Sciveres 17a,
G.L. Gardner <sup>128</sup>, R.W. Gardner <sup>39</sup>, N. Garelli <sup>158</sup>, D. Garg <sup>80</sup>, R.B. Garg <sup>143,n</sup>, J.M. Gargan <sup>52</sup>,
C.A. Garner<sup>155</sup>, C.M. Garvey <sup>633</sup>a, P. Gaspar <sup>83b</sup>, V.K. Gassmann<sup>158</sup>, G. Gaudio <sup>73a</sup>, V. Gautam<sup>13</sup>,
P. Gauzzi 6<sup>75a,75b</sup>, I.L. Gavrilenko 6<sup>37</sup>, A. Gavrilyuk 6<sup>37</sup>, C. Gay 6<sup>164</sup>, G. Gaycken 6<sup>48</sup>, E.N. Gazis 6<sup>10</sup>,
A.A. Geanta <sup>27b</sup>, C.M. Gee <sup>136</sup>, A. Gekow <sup>119</sup>, C. Gemme <sup>57b</sup>, M.H. Genest <sup>60</sup>, A.D. Gentry <sup>112</sup>,
S. George <sup>6</sup> <sup>95</sup>, W.F. George <sup>6</sup> <sup>20</sup>, T. Geralis <sup>6</sup> <sup>46</sup>, P. Gessinger-Befurt <sup>6</sup> <sup>36</sup>, M.E. Geyik <sup>6</sup> <sup>171</sup>, M. Ghani <sup>6</sup> <sup>167</sup>,
M. Ghneimat <sup>141</sup>, K. Ghorbanian <sup>94</sup>, A. Ghosal <sup>141</sup>, A. Ghosh <sup>159</sup>, A. Ghosh <sup>7</sup>, B. Giacobbe <sup>23b</sup>,
S. Giagu <sup>675a,75b</sup>, T. Giani <sup>114</sup>, P. Giannetti <sup>74a</sup>, A. Giannini <sup>62a</sup>, S.M. Gibson <sup>95</sup>, M. Gignac <sup>136</sup>,
D.T. Gil 686, A.K. Gilbert 86a, B.J. Gilbert 41, D. Gillberg 34, G. Gilles 114, L. Ginabat 127,
D.M. Gingrich <sup>©2,ag</sup>, M.P. Giordani <sup>©69a,69c</sup>, P.F. Giraud <sup>©135</sup>, G. Giugliarelli <sup>©69a,69c</sup>, D. Giugni <sup>©71a</sup>,
F. Giuli <sup>636</sup>, I. Gkialas <sup>99, j</sup>, L.K. Gladilin <sup>637</sup>, C. Glasman <sup>699</sup>, G.R. Gledhill <sup>123</sup>, G. Glemža <sup>648</sup>,
M. Glisic<sup>123</sup>, I. Gnesi <sup>6</sup> <sup>43b, f</sup>, Y. Go <sup>629</sup>, M. Goblirsch-Kolb <sup>636</sup>, B. Gocke <sup>649</sup>, D. Godin <sup>108</sup>, B. Gokturk <sup>621a</sup>,
S. Goldfarb <sup>105</sup>, T. Golling <sup>56</sup>, M.G.D. Gololo <sup>33g</sup>, D. Golubkov <sup>37</sup>, J.P. Gombas <sup>107</sup>,
A. Gomes \bigcirc 130a,130b, G. Gomes Da Silva\bigcirc 141, A.J. Gomez Delegido\bigcirc 163, R. Gonçalo\bigcirc 130a,130c,
L. Gonella <sup>©20</sup>, A. Gongadze <sup>©149c</sup>, F. Gonnella <sup>©20</sup>, J.L. Gonski <sup>©143</sup>, R.Y. González Andana <sup>©52</sup>,
S. González de la Hoz 163, R. Gonzalez Lopez 192, C. Gonzalez Renteria 17a,
M.V. Gonzalez Rodrigues <sup>648</sup>, R. Gonzalez Suarez <sup>6161</sup>, S. Gonzalez-Sevilla <sup>56</sup>,
G.R. Gonzalvo Rodriguez <sup>163</sup>, L. Goossens <sup>36</sup>, B. Gorini <sup>36</sup>, E. Gorini <sup>70a,70b</sup>, A. Gorišek <sup>93</sup>,
T.C. Gosart 128, A.T. Goshaw 51, M.I. Gostkin 38, S. Goswami 121, C.A. Gottardo 36, S.A. Gotz 109,
M. Gouighri <sup>35b</sup>, V. Goumarre <sup>48</sup>, A.G. Goussiou <sup>138</sup>, N. Govender <sup>33c</sup>, I. Grabowska-Bold <sup>86a</sup>,
K. Graham <sup>© 34</sup>, E. Gramstad <sup>© 125</sup>, S. Grancagnolo <sup>© 70a,70b</sup>, C.M. Grant <sup>1,135</sup>, P.M. Gravila <sup>© 27f</sup>,
F.G. Gravili (10,70a,70b), H.M. Gray (10,17a), M. Greco (10,70a,70b), C. Grefe (10,24), I.M. Gregor (10,48), P. Grenier (10,143),
S.G. Grewe<sup>110</sup>, A.A. Grillo<sup>136</sup>, K. Grimm<sup>31</sup>, S. Grinstein<sup>13,t</sup>, J.-F. Grivaz<sup>66</sup>, E. Gross<sup>169</sup>,
J. Grosse-Knetter <sup>55</sup>, J.C. Grundy <sup>126</sup>, L. Guan <sup>106</sup>, C. Gubbels <sup>164</sup>, J.G.R. Guerrero Rojas <sup>163</sup>,
```

```
G. Guerrieri 69a,69c, F. Guescini 110, R. Gugel 100, J.A.M. Guhit 1016, A. Guida 18, E. Guilloton 167,
S. Guindon 636, F. Guo 14a, 14e, J. Guo 62c, L. Guo 48, Y. Guo 106, R. Gupta 48, R. Gupta 129,
S. Gurbuz <sup>624</sup>, S.S. Gurdasani <sup>54</sup>, G. Gustavino <sup>636</sup>, M. Guth <sup>56</sup>, P. Gutierrez <sup>6120</sup>,
L.F. Gutierrez Zagazeta <sup>128</sup>, M. Gutsche <sup>50</sup>, C. Gutschow <sup>96</sup>, C. Gwenlan <sup>126</sup>, C.B. Gwilliam <sup>92</sup>,
E.S. Haaland (125), A. Haas (117), M. Habedank (148), C. Haber (117), H.K. Hadavand (188), A. Hadef (150),
S. Hadzic 110, A.I. Hagan 191, J.J. Hahn 111, E.H. Haines 196, M. Haleem 1166, J. Haley 1121,
J.J. Hall <sup>139</sup>, G.D. Hallewell <sup>102</sup>, L. Halser <sup>19</sup>, K. Hamano <sup>165</sup>, M. Hamer <sup>24</sup>, G.N. Hamity <sup>52</sup>,
E.J. Hampshire 0^{95}, J. Han 0^{62b}, K. Han 0^{62a}, L. Han 0^{14c}, L. Han 0^{62a}, S. Han 0^{17a}, Y.F. Han 0^{155},
K. Hanagaki <sup>6</sup> <sup>84</sup>, M. Hance <sup>6</sup> <sup>136</sup>, D.A. Hangal <sup>6</sup> <sup>41</sup>, H. Hanif <sup>6</sup> <sup>142</sup>, M.D. Hank <sup>6</sup> <sup>128</sup>, J.B. Hansen <sup>6</sup> <sup>42</sup>,
P.H. Hansen 642, K. Hara 6157, D. Harada 656, T. Harenberg 6171, S. Harkusha 637, M.L. Harris 6103,
Y.T. Harris <sup>126</sup>, J. Harrison <sup>13</sup>, N.M. Harrison <sup>119</sup>, P.F. Harrison <sup>167</sup>, N.M. Hartman <sup>110</sup>,
N.M. Hartmann <sup>109</sup>, Y. Hasegawa <sup>140</sup>, R. Hauser <sup>107</sup>, C.M. Hawkes <sup>109</sup>, R.J. Hawkings <sup>136</sup>,
Y. Hayashi (10) 153, S. Hayashida (11) D. Hayden (10) C. Hayes (10) R.L. Hayes (11) A. C.P. Hays (12)
J.M. Hays 0^{94}, H.S. Hayward 0^{92}, F. He 0^{62a}, M. He 0^{14a,14e}, Y. He 0^{154}, Y. He 0^{48}, Y. He 0^{96},
N.B. Heatley <sup>194</sup>, V. Hedberg <sup>198</sup>, A.L. Heggelund <sup>125</sup>, N.D. Hehir <sup>194,*</sup>, C. Heidegger <sup>154</sup>,
K.K. Heidegger <sup>54</sup>, W.D. Heidorn <sup>81</sup>, J. Heilman <sup>34</sup>, S. Heim <sup>48</sup>, T. Heim <sup>17a</sup>, J.G. Heinlein <sup>128</sup>,
J.J. Heinrich <sup>123</sup>, L. Heinrich <sup>110,ae</sup>, J. Hejbal <sup>131</sup>, A. Held <sup>170</sup>, S. Hellesund <sup>16</sup>, C.M. Helling <sup>164</sup>,
S. Hellman 0^{47a,47b}, R.C.W. Henderson 1, L. Henkelmann 0^{32}, A.M. Henriques Correia 6, H. Herde 0^{98},
Y. Hernández Jiménez 145, L.M. Herrmann 24, T. Herrmann 50, G. Herten 54, R. Hertenberger 10, T. Herrmann 16, G. Herten 16, R. Hertenberger 10, R.
L. Hervas <sup>36</sup>, M.E. Hesping <sup>100</sup>, N.P. Hessey <sup>156a</sup>, E. Hill <sup>155</sup>, S.J. Hillier <sup>20</sup>, J.R. Hinds <sup>107</sup>,
F. Hinterkeuser <sup>©24</sup>, M. Hirose <sup>©124</sup>, S. Hirose <sup>©157</sup>, D. Hirschbuehl <sup>©171</sup>, T.G. Hitchings <sup>©101</sup>, B. Hiti <sup>©93</sup>,
J. Hobbs <sup>145</sup>, R. Hobincu <sup>27e</sup>, N. Hod <sup>169</sup>, M.C. Hodgkinson <sup>139</sup>, B.H. Hodkinson <sup>126</sup>, A. Hoecker <sup>36</sup>,
D.D. Hofer 106, J. Hofer 148, T. Holm 124, M. Holzbock 110, L.B.A.H. Hommels 132, B.P. Honan 101,
J. Hong 62c, T.M. Hong 129, B.H. Hooberman 161c, W.H. Hopkins 6, Y. Horii 111, S. Hou 148,
A.S. Howard <sup>693</sup>, J. Howarth <sup>59</sup>, J. Hoya <sup>6</sup>, M. Hrabovsky <sup>122</sup>, A. Hrynevich <sup>48</sup>, T. Hryn'ova <sup>4</sup>,
P.J. Hsu 65, S.-C. Hsu 138, Q. Hu 62a, S. Huang 64b, X. Huang 14c, X. Huang 14a, 14e, Y. Huang 139,
Y. Huang 14a, Z. Huang 111, Z. Hubacek 132, M. Huebner 124, F. Huegging 124, T.B. Huffman 126,
C.A. Hugli <sup>6</sup> <sup>48</sup>, M. Huhtinen <sup>6</sup> <sup>36</sup>, S.K. Huiberts <sup>6</sup> <sup>16</sup>, R. Hulsken <sup>6</sup> <sup>104</sup>, N. Huseynov <sup>6</sup> <sup>12</sup>, J. Huston <sup>6</sup> <sup>107</sup>,
J. Huth 6, R. Hyneman 6, G. Iacobucci 5, G. Iakovidis 6, I. Ibragimov 141,
L. Iconomidou-Fayard 66, J.P. Iddon 636, P. Iengo 672a,72b, R. Iguchi 6153, T. Iizawa 6126, Y. Ikegami 84,
N. Ilic <sup>155</sup>, H. Imam <sup>35a</sup>, M. Ince Lezki <sup>56</sup>, T. Ingebretsen Carlson <sup>47a,47b</sup>, G. Introzzi <sup>73a,73b</sup>,
M. Iodice (173), V. Ippolito (175), R.K. Irwin (1992), M. Ishino (173), W. Islam (170), C. Issever (1848),
S. Istin 621a,ak, H. Ito 168, R. Iuppa 678a,78b, A. Ivina 6169, J.M. Izen 645, V. Izzo 672a, P. Jacka 6131,132,
P. Jackson <sup>1</sup>, B.P. Jaeger <sup>142</sup>, C.S. Jagfeld <sup>109</sup>, G. Jain <sup>156a</sup>, P. Jain <sup>54</sup>, K. Jakobs <sup>54</sup>, T. Jakoubek <sup>169</sup>,
J. Jamieson <sup>59</sup>, K.W. Janas <sup>86a</sup>, M. Javurkova <sup>103</sup>, L. Jeanty <sup>123</sup>, J. Jejelava <sup>149a,aa</sup>, P. Jenni <sup>54,g</sup>,
C.E. Jessiman 634, C. Jia62b, J. Jia6145, X. Jia661, X. Jia614a, 14e, Z. Jia614c, S. Jiggins 648,
J. Jimenez Pena 13, S. Jin 14c, A. Jinaru 27b, O. Jinnouchi 154, P. Johansson 139, K.A. Johns 7,
J.W. Johnson (136), D.M. Jones (132), E. Jones (148), P. Jones (132), R.W.L. Jones (1991), T.J. Jones (1992),
H.L. Joos 655,36, R. Joshi 6119, J. Jovicevic 615, X. Ju 617a, J.J. Junggeburth 6103, T. Junkermann 63a,
A. Juste Rozas 0^{13,t}, M.K. Juzek 0^{87}, S. Kabana 0^{137e}, A. Kaczmarska 0^{87}, M. Kado 0^{110}, H. Kagan 0^{119},
M. Kagan <sup>143</sup>, A. Kahn <sup>1</sup>, A. Kahn <sup>128</sup>, C. Kahra <sup>100</sup>, T. Kaji <sup>153</sup>, E. Kajomovitz <sup>150</sup>, N. Kakati <sup>169</sup>,
I. Kalaitzidou <sup>654</sup>, C.W. Kalderon <sup>629</sup>, N.J. Kang <sup>6136</sup>, D. Kar <sup>633g</sup>, K. Karava <sup>6126</sup>, M.J. Kareem <sup>6156b</sup>,
E. Karentzos <sup>654</sup>, I. Karkanias <sup>6152</sup>, O. Karkout <sup>6114</sup>, S.N. Karpov <sup>638</sup>, Z.M. Karpova <sup>638</sup>,
V. Kartvelishvili <sup>91</sup>, A.N. Karyukhin <sup>37</sup>, E. Kasimi <sup>152</sup>, J. Katzy <sup>48</sup>, S. Kaur <sup>34</sup>, K. Kawade <sup>140</sup>,
```

```
M.P. Kawale <sup>120</sup>, C. Kawamoto <sup>88</sup>, T. Kawamoto <sup>62a</sup>, E.F. Kay <sup>36</sup>, F.I. Kaya <sup>158</sup>, S. Kazakos <sup>107</sup>,
V.F. Kazanin 637, Y. Ke 6145, J.M. Keaveney 63a, R. Keeler 6165, G.V. Kehris 61, J.S. Keller 34,
A.S. Kelly<sup>96</sup>, J.J. Kempster <sup>146</sup>, P.D. Kennedy <sup>100</sup>, O. Kepka <sup>131</sup>, B.P. Kerridge <sup>134</sup>, S. Kersten <sup>171</sup>,
B.P. Kerševan <sup>693</sup>, S. Keshri <sup>666</sup>, L. Keszeghova <sup>628a</sup>, S. Ketabchi Haghighat <sup>6155</sup>, R.A. Khan <sup>6129</sup>,
A. Khanov (D<sup>121</sup>, A.G. Kharlamov (D<sup>37</sup>, T. Kharlamova (D<sup>37</sup>, E.E. Khoda (D<sup>138</sup>, M. Kholodenko (D<sup>37</sup>,
T.J. Khoo 618, G. Khoriauli 6166, J. Khubua 6149b, Y.A.R. Khwaira 666, B. Kibirige 33g, A. Kilgallon 6123,
D.W. Kim (10<sup>47a,47b</sup>, Y.K. Kim (10<sup>39</sup>, N. Kimura (10<sup>96</sup>, M.K. Kingston (10<sup>55</sup>, A. Kirchhoff (10<sup>55</sup>, C. Kirfel (10<sup>24</sup>,
F. Kirfel<sup>©24</sup>, J. Kirk<sup>©134</sup>, A.E. Kiryunin<sup>©110</sup>, C. Kitsaki<sup>©10</sup>, O. Kivernyk<sup>©24</sup>, M. Klassen<sup>©63a</sup>,
C. Klein 6 34, L. Klein 6 166, M.H. Klein 6 44, S.B. Klein 5 5, U. Klein 6 92, P. Klimek 6 36, A. Klimentov 6 29,
T. Klioutchnikova 636, P. Kluit 114, S. Kluth 110, E. Kneringer 79, T.M. Knight 155, A. Knue 49,
R. Kobayashi 688, D. Kobylianskii 6169, S.F. Koch 6126, M. Kocian 6143, P. Kodyš 6133, D.M. Koeck 6123,
P.T. Koenig <sup>©</sup><sup>24</sup>, T. Koffas <sup>©</sup><sup>34</sup>, O. Kolay <sup>©</sup><sup>50</sup>, I. Koletsou <sup>©</sup><sup>4</sup>, T. Komarek <sup>©</sup><sup>122</sup>, K. Köneke <sup>©</sup><sup>54</sup>,
A.X.Y. Kong <sup>1</sup>, T. Kono <sup>118</sup>, N. Konstantinidis <sup>96</sup>, P. Kontaxakis <sup>56</sup>, B. Konya <sup>98</sup>, R. Kopeliansky <sup>68</sup>,
S. Koperny <sup>6</sup>86a, K. Korcyl <sup>87</sup>, K. Kordas <sup>152</sup>e, A. Korn <sup>96</sup>, S. Korn <sup>55</sup>, I. Korolkov <sup>13</sup>,
N. Korotkova 637, B. Kortman 6114, O. Kortner 6110, S. Kortner 6110, W.H. Kostecka 6115,
V.V. Kostyukhin <sup>141</sup>, A. Kotsokechagia <sup>135</sup>, A. Kotwal <sup>51</sup>, A. Koulouris <sup>36</sup>,
A. Kourkoumeli-Charalampidi <sup>673</sup>a, C. Kourkoumelis <sup>69</sup>, E. Kourlitis <sup>610</sup>, ae, O. Kovanda <sup>6123</sup>,
R. Kowalewski <sup>165</sup>, W. Kozanecki <sup>135</sup>, A.S. Kozhin <sup>37</sup>, V.A. Kramarenko <sup>37</sup>, G. Kramberger <sup>93</sup>,
P. Kramer <sup>100</sup>, M.W. Krasny <sup>127</sup>, A. Krasznahorkay <sup>36</sup>, J.W. Kraus <sup>171</sup>, J.A. Kremer <sup>48</sup>, T. Kresse <sup>50</sup>,
J. Kretzschmar <sup>92</sup>, K. Kreul <sup>18</sup>, P. Krieger <sup>155</sup>, S. Krishnamurthy <sup>103</sup>, M. Krivos <sup>133</sup>, K. Krizka <sup>20</sup>,
K. Kroeninger <sup>149</sup>, H. Kroha <sup>110</sup>, J. Kroll <sup>131</sup>, J. Kroll <sup>128</sup>, K.S. Krowpman <sup>107</sup>, U. Kruchonak <sup>38</sup>,
H. Krüger <sup>©</sup> <sup>24</sup>, N. Krumnack <sup>81</sup>, M.C. Kruse <sup>©</sup> <sup>51</sup>, O. Kuchinskaia <sup>©</sup> <sup>37</sup>, S. Kuday <sup>©</sup> <sup>3a</sup>, S. Kuehn <sup>©</sup> <sup>36</sup>,
R. Kuesters <sup>654</sup>, T. Kuhl <sup>648</sup>, V. Kukhtin <sup>638</sup>, Y. Kulchitsky <sup>637,a</sup>, S. Kuleshov <sup>6137d,137b</sup>, M. Kumar <sup>633g</sup>,
N. Kumari <sup>648</sup>, P. Kumari <sup>6156b</sup>, A. Kupco <sup>6131</sup>, T. Kupfer<sup>49</sup>, A. Kupich <sup>637</sup>, O. Kuprash <sup>654</sup>,
H. Kurashige <sup>®85</sup>, L.L. Kurchaninov <sup>®156a</sup>, O. Kurdysh <sup>®66</sup>, Y.A. Kurochkin <sup>®37</sup>, A. Kurova <sup>®37</sup>,
M. Kuze <sup>154</sup>, A.K. Kvam <sup>103</sup>, J. Kvita <sup>122</sup>, T. Kwan <sup>104</sup>, N.G. Kyriacou <sup>106</sup>, L.A.O. Laatu <sup>102</sup>,
C. Lacasta 6163, F. Lacava 675a,75b, H. Lacker 18, D. Lacour 127, N.N. Lad 696, E. Ladygin 38,
B. Laforge 127, T. Lagouri 27b, F.Z. Lahbabi 35a, S. Lai 55, I.K. Lakomiec 58a, N. Lalloue 66,
J.E. Lambert <sup>165</sup>, S. Lammers <sup>68</sup>, W. Lampl <sup>7</sup>, C. Lampoudis <sup>152,e</sup>, G. Lamprinoudis <sup>100</sup>,
A.N. Lancaster <sup>115</sup>, E. Lançon <sup>29</sup>, U. Landgraf <sup>54</sup>, M.P.J. Landon <sup>94</sup>, V.S. Lang <sup>54</sup>,
O.K.B. Langrekken <sup>125</sup>, A.J. Lankford <sup>159</sup>, F. Lanni <sup>36</sup>, K. Lantzsch <sup>24</sup>, A. Lanza <sup>73a</sup>,
A. Lapertosa <sup>657b,57a</sup>, J.F. Laporte <sup>6135</sup>, T. Lari <sup>671a</sup>, F. Lasagni Manghi <sup>623b</sup>, M. Lassnig <sup>636</sup>,
V. Latonova <sup>131</sup>, A. Laudrain <sup>100</sup>, A. Laurier <sup>150</sup>, S.D. Lawlor <sup>139</sup>, Z. Lawrence <sup>101</sup>, R. Lazaridou <sup>167</sup>,
M. Lazzaroni \mathbb{D}^{71a,71b}, B. Le<sup>101</sup>, E.M. Le Boulicaut \mathbb{D}^{51}, B. Leban \mathbb{D}^{93}, A. Lebedev \mathbb{D}^{81}, M. LeBlanc \mathbb{D}^{101},
F. Ledroit-Guillon 60, A.C.A. Lee, S.C. Lee 148, S. Lee 47a, T.F. Lee, L.L. Leeuw 33c,
H.P. Lefebvre <sup>695</sup>, M. Lefebvre <sup>6165</sup>, C. Leggett <sup>617a</sup>, G. Lehmann Miotto <sup>636</sup>, M. Leigh <sup>656</sup>,
W.A. Leight <sup>103</sup>, W. Leinonen <sup>113</sup>, A. Leisos <sup>152</sup>, M.A.L. Leite <sup>83</sup>, C.E. Leitgeb <sup>18</sup>, R. Leitner <sup>133</sup>,
K.J.C. Leney <sup>14</sup>, T. Lenz <sup>24</sup>, S. Leone <sup>74a</sup>, C. Leonidopoulos <sup>52</sup>, A. Leopold <sup>144</sup>, C. Leroy <sup>108</sup>,
R. Les 10, C.G. Lester 10, M. Levchenko 10, J. Levêque 10, L.J. Levinson 10, G. Levrini 23b,23a,
M.P. Lewicki <sup>087</sup>, D.J. Lewis <sup>04</sup>, A. Li <sup>05</sup>, B. Li <sup>062b</sup>, C. Li <sup>62a</sup>, C-Q. Li <sup>0110</sup>, H. Li <sup>62a</sup>, H. Li <sup>62b</sup>,
H. Li 14c, H. Li 14t, H. Li 16t, J. Li 16t, K. Li 16t, K. Li 16t, L. Li 16t, M. Li 16t, M. Li 16t, Q.Y. Li 16t,
S. Li<sup>14a,14e</sup>, S. Li<sup>16a,14e</sup>, T. Li<sup>15</sup>, X. Li<sup>16a</sup>, Z. Li<sup>16a</sup>, Z. Li<sup>16a</sup>, Z. Li<sup>16a,14e</sup>, S. Liang<sup>14a,14e</sup>,
Z. Liang <sup>14a</sup>, M. Liberatore <sup>135</sup>, B. Liberti <sup>76a</sup>, K. Lie <sup>64c</sup>, J. Lieber Marin <sup>83b</sup>, H. Lien <sup>68</sup>,
```

```
K. Lin 6 107, R.E. Lindley 7, J.H. Lindon 6 2, E. Lipeles 6 128, A. Lipniacka 16, A. Lister 16, J.D. Little 4,
B. Liu 614a, B.X. Liu 6142, D. Liu 62d,62c, J.B. Liu 62a, J.K.K. Liu 32, K. Liu 62d,62c, M. Liu 62a,
M.Y. Liu 6<sup>62a</sup>, P. Liu 1<sup>14a</sup>, Q. Liu 6<sup>62d</sup>, 138,62c</sup>, X. Liu 6<sup>62a</sup>, X. Liu 6<sup>62b</sup>, Y. Liu 6<sup>14d</sup>, 14e, Y.L. Liu 6<sup>62b</sup>,
Y.W. Liu 6<sup>62a</sup>, J. Llorente Merino 1<sup>42</sup>, S.L. Lloyd 9<sup>4</sup>, E.M. Lobodzinska 4<sup>48</sup>, P. Loch 7, T. Lohse 1<sup>8</sup>,
K. Lohwasser 139, E. Loiacono 48, M. Lokajicek 131, J.D. Lomas 20, J.D. Long 162, I. Longarini 159,
L. Longo o<sup>70a,70b</sup>, R. Longo o<sup>162</sup>, I. Lopez Paz o<sup>67</sup>, A. Lopez Solis o<sup>48</sup>, N. Lorenzo Martinez o<sup>4</sup>,
A.M. Lory <sup>109</sup>, G. Löschcke Centeno <sup>146</sup>, O. Loseva <sup>37</sup>, X. Lou <sup>47a,47b</sup>, X. Lou <sup>14a,14e</sup>, A. Lounis <sup>66</sup>,
P.A. Love <sup>191</sup>, G. Lu <sup>14a,14e</sup>, M. Lu <sup>80</sup>, S. Lu <sup>128</sup>, Y.J. Lu <sup>65</sup>, H.J. Lubatti <sup>138</sup>, C. Luci <sup>75a,75b</sup>,
F.L. Lucio Alves <sup>14c</sup>, F. Luehring <sup>68</sup>, I. Luise <sup>145</sup>, O. Lukianchuk <sup>66</sup>, O. Lundberg <sup>144</sup>,
B. Lund-Jensen (144, N.A. Luongo (6, M.S. Lutz (36, A.B. Lux (25, D. Lynn (29, R. Lysak (131,
E. Lytken <sup>698</sup>, V. Lyubushkin <sup>38</sup>, T. Lyubushkina <sup>638</sup>, M.M. Lyukova <sup>145</sup>, H. Ma <sup>29</sup>, K. Ma<sup>2a</sup>,
L.L. Ma<sup>©62b</sup>, W. Ma<sup>©62a</sup>, Y. Ma<sup>©121</sup>, D.M. Mac Donell<sup>©165</sup>, G. Maccarrone<sup>©53</sup>, J.C. MacDonald<sup>©100</sup>,
P.C. Machado De Abreu Farias <sup>683b</sup>, R. Madar <sup>640</sup>, W.F. Mader <sup>650</sup>, T. Madula <sup>696</sup>, J. Maeda <sup>685</sup>,
T. Maeno (10) 29, H. Maguire (10) 139, V. Maiboroda (10) 135, A. Maio (10) 130a, 130b, 130d, K. Maj (10) 86a, O. Majersky (10) 48,
S. Majewski 123, N. Makovec 166, V. Maksimovic 15, B. Malaescu 127, Pa. Malecki 187, V.P. Maleev 137,
F. Malek 60, M. Mali 69, D. Malito 69, U. Mallik 60, S. Maltezos 10, S. Malyukov 38, J. Mamuzic 61,
G. Mancini <sup>53</sup>, M.N. Mancini <sup>26</sup>, G. Manco <sup>73a,73b</sup>, J.P. Mandalia <sup>94</sup>, I. Mandić <sup>93</sup>,
L. Manhaes de Andrade Filho 683a, I.M. Maniatis 6169, J. Manjarres Ramos 102,ab, D.C. Mankad 169,
A. Mann <sup>109</sup>, S. Manzoni <sup>36</sup>, L. Mao <sup>62c</sup>, X. Mapekula <sup>33c</sup>, A. Marantis <sup>152,s</sup>, G. Marchiori <sup>5</sup>,
M. Marcisovsky ^{\bullet 131}, C. Marcon ^{\bullet 71a}, M. Marinescu ^{\bullet 20}, S. Marium ^{\bullet 48}, M. Marjanovic ^{\bullet 120},
M. Markovitch 66, E.J. Marshall 91, Z. Marshall 17a, S. Marti-Garcia 163, T.A. Martin 167,
V.J. Martin 652, B. Martin dit Latour 616, L. Martinelli 675a,75b, M. Martinez 613,t, P. Martinez Agullo 6163,
V.I. Martinez Outschoorn <sup>103</sup>, P. Martinez Suarez <sup>13</sup>, S. Martin-Haugh <sup>134</sup>, V.S. Martoiu <sup>27b</sup>,
A.C. Martyniuk 6, A. Marzin 6, D. Mascione 78a,78b, L. Masetti 10, T. Mashimo 153, J. Masik 10, T. Mashimo 101,
A.L. Maslennikov <sup>637</sup>, P. Massarotti <sup>672a,72b</sup>, P. Mastrandrea <sup>74a,74b</sup>, A. Mastroberardino <sup>43b,43a</sup>,
T. Masubuchi <sup>153</sup>, T. Mathisen <sup>161</sup>, J. Matousek <sup>133</sup>, N. Matsuzawa <sup>153</sup>, J. Maurer <sup>27b</sup>, B. Maček <sup>93</sup>,
D.A. Maximov (1037), R. Mazini (10148), I. Maznas (10115), M. Mazza (10107), S.M. Mazza (10136), E. Mazzeo (1071a,71b),
C. Mc Ginn (10<sup>29</sup>, J.P. Mc Gowan (10<sup>104</sup>, S.P. Mc Kee (10<sup>106</sup>, C.C. McCracken (10<sup>164</sup>, E.F. McDonald (10<sup>105</sup>),
A.E. McDougall <sup>114</sup>, J.A. Mcfayden <sup>146</sup>, R.P. McGovern <sup>128</sup>, G. Mchedlidze <sup>149b</sup>, R.P. Mckenzie <sup>33g</sup>,
T.C. Mclachlan 648, D.J. Mclaughlin 696, S.J. McMahon 6134, C.M. Mcpartland 692, R.A. McPherson 6165, x,
S. Mehlhase <sup>109</sup>, A. Mehta <sup>92</sup>, D. Melini <sup>163</sup>, B.R. Mellado Garcia <sup>33g</sup>, A.H. Melo <sup>55</sup>, F. Meloni <sup>48</sup>,
A.M. Mendes Jacques Da Costa <sup>101</sup>, H.Y. Meng <sup>155</sup>, L. Meng <sup>91</sup>, S. Menke <sup>110</sup>, M. Mentink <sup>36</sup>,
E. Meoni 643b,43a, G. Mercado 6115, C. Merlassino 69a,69c, L. Merola 72a,72b, C. Meroni 71a,71b,
J. Metcalfe ^{\odot}6, A.S. Mete ^{\odot}6, C. Meyer ^{\odot}68, J-P. Meyer ^{\odot}135, R.P. Middleton ^{\odot}134, L. Mijović ^{\odot}52,
G. Mikenberg <sup>169</sup>, M. Mikestikova <sup>131</sup>, M. Mikuž <sup>193</sup>, H. Mildner <sup>100</sup>, A. Milic <sup>36</sup>, D.W. Miller <sup>39</sup>,
E.H. Miller 143, L.S. Miller 34, A. Milov 169, D.A. Milstead 47a,47b, T. Min 14c, A.A. Minaenko 37,
I.A. Minashvili <sup>149b</sup>, L. Mince <sup>59</sup>, A.I. Mincer <sup>117</sup>, B. Mindur <sup>86a</sup>, M. Mineev <sup>38</sup>, Y. Mino <sup>88</sup>,
L.M. Mir 13, M. Miralles Lopez 59, M. Mironova 17a, A. Mishima 153, M.C. Missio 113, A. Mitra 167,
V.A. Mitsou <sup>163</sup>, Y. Mitsumori <sup>111</sup>, O. Miu <sup>155</sup>, P.S. Miyagawa <sup>94</sup>, T. Mkrtchyan <sup>63a</sup>,
M. Mlinarevic <sup>6</sup> <sup>96</sup>, T. Mlinarevic <sup>6</sup> <sup>96</sup>, M. Mlynarikova <sup>6</sup> <sup>36</sup>, S. Mobius <sup>6</sup> <sup>19</sup>, P. Mogg <sup>6</sup> <sup>109</sup>,
M.H. Mohamed Farook <sup>112</sup>, A.F. Mohammed <sup>14a,14e</sup>, S. Mohapatra <sup>41</sup>, G. Mokgatitswane <sup>33g</sup>,
L. Moleri <sup>169</sup>, B. Mondal <sup>141</sup>, S. Mondal <sup>132</sup>, K. Mönig <sup>48</sup>, E. Monnier <sup>102</sup>, L. Monsonis Romero <sup>163</sup>,
J. Montejo Berlingen <sup>13</sup>, M. Montella <sup>119</sup>, F. Montereali <sup>77a,77b</sup>, F. Monticelli <sup>90</sup>, S. Monzani <sup>69a,69c</sup>,
```

```
N. Morange 66, A.L. Moreira De Carvalho 130a, M. Moreno Llácer 163, C. Moreno Martinez 56,
P. Morettini 657b, S. Morgenstern 536, M. Morii 561, M. Morinaga 5153, F. Morodei 75a,75b, L. Morvaj 536,
P. Moschovakos <sup>©</sup> <sup>36</sup>, B. Moser <sup>©</sup> <sup>36</sup>, M. Mosidze <sup>©</sup> <sup>149b</sup>, T. Moskalets <sup>©</sup> <sup>54</sup>, P. Moskvitina <sup>©</sup> <sup>113</sup>, J. Moss <sup>©</sup> <sup>31,l</sup>,
A. Moussa <sup>©</sup> <sup>35d</sup>, E.J.W. Moyse <sup>©</sup> <sup>103</sup>, O. Mtintsilana <sup>©</sup> <sup>33g</sup>, S. Muanza <sup>©</sup> <sup>102</sup>, J. Mueller <sup>©</sup> <sup>129</sup>,
D. Muenstermann <sup>1</sup>
<sup>91</sup>, R. Müller <sup>19</sup>, G.A. Mullier <sup>161</sup>, A.J. Mullin <sup>32</sup>, J.J. Mullin <sup>128</sup>, D.P. Mungo <sup>155</sup>,
D. Munoz Perez 163, F.J. Munoz Sanchez 1010, M. Murin 1010, W.J. Murray 167, 134, M. Muškinja 1693,
C. Mwewa • A.G. Myagkov • A.J. Myers • G. Myers • M. Myska • B.P. Nachman • Ta,
O. Nackenhorst <sup>649</sup>, K. Nagai <sup>6126</sup>, K. Nagano <sup>684</sup>, J.L. Nagle <sup>629</sup>, ai, E. Nagy <sup>6102</sup>, A.M. Nairz <sup>636</sup>,
Y. Nakahama <sup>684</sup>, K. Nakamura <sup>684</sup>, K. Nakkalil <sup>65</sup>, H. Nanjo <sup>6124</sup>, R. Narayan <sup>644</sup>, E.A. Narayanan <sup>6112</sup>,
I. Naryshkin 6<sup>37</sup>, M. Naseri 6<sup>34</sup>, S. Nasri 6<sup>116b</sup>, C. Nass 6<sup>24</sup>, G. Navarro 6<sup>22a</sup>, J. Navarro-Gonzalez 6<sup>163</sup>,
R. Nayak <sup>151</sup>, A. Nayaz <sup>18</sup>, P.Y. Nechaeva <sup>37</sup>, F. Nechansky <sup>48</sup>, L. Nedic <sup>126</sup>, T.J. Neep <sup>20</sup>,
A. Negri (10<sup>73</sup>a,73b), M. Negrini (10<sup>23</sup>b), C. Nellist (10<sup>11</sup>a), C. Nelson (10<sup>10</sup>a), K. Nelson (10<sup>10</sup>a), S. Nemecek (10<sup>13</sup>a),
M. Nessi 636,h, M.S. Neubauer 6162, F. Neuhaus 6100, J. Neundorf 648, R. Newhouse 6164, P.R. Newman 620,
C.W. Ng 129, Y.W.Y. Ng 48, B. Ngair 116a, H.D.N. Nguyen 108, R.B. Nickerson 126, R. Nicolaidou 135,
J. Nielsen <sup>136</sup>, M. Niemeyer <sup>55</sup>, J. Niermann <sup>55</sup>, N. Nikiforou <sup>36</sup>, V. Nikolaenko <sup>37,a</sup>,
I. Nikolic-Audit <sup>127</sup>, K. Nikolopoulos <sup>20</sup>, P. Nilsson <sup>29</sup>, I. Ninca <sup>48</sup>, H.R. Nindhito <sup>56</sup>, G. Ninio <sup>151</sup>,
A. Nisati 675a, N. Nishu 62, R. Nisius 110, J-E. Nitschke 550, E.K. Nkadimeng 33g, T. Nobe 153,
D.L. Noel <sup>6</sup><sup>32</sup>, T. Nommensen <sup>6</sup><sup>147</sup>, M.B. Norfolk <sup>6</sup><sup>139</sup>, R.R.B. Norisam <sup>6</sup><sup>96</sup>, B.J. Norman <sup>6</sup><sup>34</sup>,
M. Noury (5)35a, J. Novak (5)93, T. Novak (5)48, L. Novotny (5)132, R. Novotny (5)112, L. Nozka (5)122,
K. Ntekas <sup>159</sup>, N.M.J. Nunes De Moura Junior <sup>83b</sup>, J. Ocariz <sup>127</sup>, A. Ochi <sup>85</sup>, I. Ochoa <sup>130a</sup>,
S. Oerdek <sup>648,u</sup>, J.T. Offermann <sup>639</sup>, A. Ogrodnik <sup>6133</sup>, A. Oh <sup>6101</sup>, C.C. Ohm <sup>6144</sup>, H. Oide <sup>684</sup>,
R. Oishi <sup>153</sup>, M.L. Ojeda <sup>48</sup>, Y. Okumura <sup>153</sup>, L.F. Oleiro Seabra <sup>130a</sup>, S.A. Olivares Pino <sup>137d</sup>,
D. Oliveira Damazio <sup>29</sup>, D. Oliveira Goncalves <sup>83a</sup>, J.L. Oliver <sup>159</sup>, Ö.O. Öncel <sup>54</sup>, A.P. O'Neill <sup>19</sup>,
A. Onofre <sup>130a,130e</sup>, P.U.E. Onyisi <sup>11</sup>, M.J. Oreglia <sup>39</sup>, G.E. Orellana <sup>90</sup>, D. Orestano <sup>77a,77b</sup>,
N. Orlando 13, R.S. Orr 155, V. O'Shea 55, L.M. Osojnak 128, R. Ospanov 162a, G. Otero y Garzon 30,
H. Otono <sup>89</sup>, P.S. Ott <sup>63a</sup>, G.J. Ottino <sup>17a</sup>, M. Ouchrif <sup>35d</sup>, F. Ould-Saada <sup>125</sup>, M. Owen <sup>59</sup>,
R.E. Owen <sup>134</sup>, K.Y. Oyulmaz <sup>21a</sup>, V.E. Ozcan <sup>21a</sup>, F. Ozturk <sup>87</sup>, N. Ozturk <sup>8</sup>, S. Ozturk <sup>82</sup>,
H.A. Pacey <sup>126</sup>, A. Pacheco Pages <sup>13</sup>, C. Padilla Aranda <sup>13</sup>, G. Padovano <sup>75a,75b</sup>, S. Pagan Griso <sup>17a</sup>,
G. Palacino 68, A. Palazzo 70a,70b, J. Pampel 24, J. Pan 17, T. Pan 64a, D.K. Panchal 11,
C.E. Pandini 114, J.G. Panduro Vazquez 55, H.D. Pandya 11, H. Pang 14b, P. Pani 48, G. Panizzo 69a,69c,
L. Panwar <sup>127</sup>, L. Paolozzi <sup>56</sup>, S. Parajuli <sup>162</sup>, A. Paramonov <sup>6</sup>, C. Paraskevopoulos <sup>53</sup>,
D. Paredes Hernandez 64b, A. Pareti 73a,73b, K.R. Park 41, T.H. Park 155, M.A. Parker 32,
F. Parodi <sup>657b,57a</sup>, E.W. Parrish <sup>6115</sup>, V.A. Parrish <sup>652</sup>, J.A. Parsons <sup>641</sup>, U. Parzefall <sup>654</sup>,
B. Pascual Dias <sup>108</sup>, L. Pascual Dominguez <sup>151</sup>, E. Pasqualucci <sup>75a</sup>, S. Passaggio <sup>57b</sup>, F. Pastore <sup>95</sup>,
P. Patel 6, U.M. Patel 5, J.R. Pater 10, T. Pauly 6, C.I. Pazos 15, J. Pearkes 14, M. Pedersen 125,
R. Pedro 130a, S.V. Peleganchuk 37, O. Penc 36, E.A. Pender 52, G.D. Penn 172, K.E. Penski 109,
M. Penzin 637, B.S. Peralva 83d, A.P. Pereira Peixoto 138, L. Pereira Sanchez 143, D.V. Perepelitsa 29,ai,
E. Perez Codina <sup>156a</sup>, M. Perganti <sup>10</sup>, H. Pernegger <sup>16</sup>, O. Perrin <sup>140</sup>, K. Peters <sup>148</sup>, R.F.Y. Peters <sup>101</sup>,
B.A. Petersen 6, T.C. Petersen 42, E. Petit 10, V. Petousis 132, C. Petridou 152, T. Petru 133,
A. Petrukhin <sup>141</sup>, M. Pettee <sup>17a</sup>, N.E. Pettersson <sup>36</sup>, A. Petukhov <sup>37</sup>, K. Petukhova <sup>133</sup>, R. Pezoa <sup>137f</sup>,
L. Pezzotti 6<sup>36</sup>, G. Pezzullo 6<sup>172</sup>, T.M. Pham 6<sup>170</sup>, T. Pham 6<sup>105</sup>, P.W. Phillips 6<sup>134</sup>, G. Piacquadio 6<sup>145</sup>,
E. Pianori 17a, F. Piazza 123, R. Piegaia 20, D. Pietreanu 27b, A.D. Pilkington 101,
M. Pinamonti 0^{69a,69c}, J.L. Pinfold 0^2, B.C. Pinheiro Pereira 0^{130a}, A.E. Pinto Pinoargote 0^{100,135},
```

```
L. Pintucci 69a,69c, K.M. Piper 146, A. Pirttikoski 55, D.A. Pizzi 34, L. Pizzimento 64b, A. Pizzini 14,
M.-A. Pleier <sup>129</sup>, V. Plesanovs <sup>54</sup>, V. Pleskot <sup>133</sup>, E. Plotnikova <sup>38</sup>, G. Poddar <sup>194</sup>, R. Poettgen <sup>198</sup>,
L. Poggioli <sup>127</sup>, I. Pokharel <sup>55</sup>, S. Polacek <sup>133</sup>, G. Polesello <sup>73a</sup>, A. Poley <sup>142,156a</sup>, A. Polini <sup>23b</sup>,
C.S. Pollard 167, Z.B. Pollock 119, E. Pompa Pacchi 75a,75b, D. Ponomarenko 113, L. Pontecorvo 36,
S. Popa <sup>© 27a</sup>, G.A. Popeneciu <sup>© 27d</sup>, A. Poreba <sup>© 36</sup>, D.M. Portillo Quintero <sup>© 156a</sup>, S. Pospisil <sup>© 132</sup>,
M.A. Postill 139, P. Postolache 27c, K. Potamianos 167, P.A. Potepa 86a, I.N. Potrap 38, C.J. Potter 32,
H. Potti 1, T. Poulsen 148, J. Poveda 163, M.E. Pozo Astigarraga 136, A. Prades Ibanez 163, J. Pretel 154,
D. Price 101, M. Primavera 170a, M.A. Principe Martin 199, R. Privara 122, T. Procter 159,
M.L. Proffitt 138, N. Proklova 128, K. Prokofiev 64c, G. Proto 110, J. Proudfoot 6, M. Przybycien 86a,
W.W. Przygoda 666, A. Psallidas 646, J.E. Puddefoot 139, D. Pudzha 37, D. Pyatiizbyantseva 537,
J. Qian 6 106, D. Qichen 10 101, Y. Qin 10 101, T. Qiu 10 52, A. Quadt 10 55, M. Queitsch-Maitland 10 101,
G. Quetant <sup>656</sup>, R.P. Quinn <sup>6164</sup>, G. Rabanal Bolanos <sup>61</sup>, D. Rafanoharana <sup>54</sup>, F. Ragusa <sup>71a,71b</sup>,
J.L. Rainbolt <sup>39</sup>, J.A. Raine <sup>56</sup>, S. Rajagopalan <sup>29</sup>, E. Ramakoti <sup>37</sup>, I.A. Ramirez-Berend <sup>34</sup>,
K. Ran 648,14e, N.P. Rapheeha 33g, H. Rasheed 27b, V. Raskina 127, D.F. Rassloff 63a, A. Rastogi 17a,
S. Rave 6 100, B. Ravina 5 5, I. Ravinovich 6 169, M. Raymond 6 36, A.L. Read 6 125, N.P. Readioff 139,
D.M. Rebuzzi \mathbb{O}^{73a,73b}, G. Redlinger \mathbb{O}^{29}, A.S. Reed \mathbb{O}^{110}, K. Reeves \mathbb{O}^{26}, J.A. Reidelsturz \mathbb{O}^{171},
D. Reikher <sup>151</sup>, A. Rej <sup>49</sup>, C. Rembser <sup>36</sup>, M. Renda <sup>27b</sup>, M.B. Rendel <sup>110</sup>, F. Renner <sup>48</sup>,
A.G. Rennie <sup>159</sup>, A.L. Rescia <sup>48</sup>, S. Resconi <sup>71a</sup>, M. Ressegotti <sup>57b,57a</sup>, S. Rettie <sup>36</sup>,
J.G. Reyes Rivera 10<sup>107</sup>, E. Reynolds 17<sup>10</sup>, O.L. Rezanova 13<sup>37</sup>, P. Reznicek 13<sup>33</sup>, H. Riani 13<sup>35</sup>,
N. Ribaric <sup>19</sup>, E. Ricci <sup>78a,78b</sup>, R. Richter <sup>11</sup>, S. Richter <sup>47a,47b</sup>, E. Richter-Was <sup>86b</sup>, M. Ridel <sup>127</sup>,
S. Ridouani 635d, P. Rieck 117, P. Riedler 36, E.M. Riefel 47a,47b, J.O. Rieger 114, M. Rijssenbeek 145,
M. Rimoldi 636, L. Rinaldi 23b,23a, T.T. Rinn 29, M.P. Rinnagel 109, G. Ripellino 161, I. Riu 13,
J.C. Rivera Vergara 6 165, F. Rizatdinova 121, E. Rizvi 94, B.R. Roberts 17a, S.H. Robertson 104,x,
D. Robinson <sup>32</sup>, C.M. Robles Gajardo <sup>137</sup>f, M. Robles Manzano <sup>100</sup>, A. Robson <sup>59</sup>, A. Rocchi <sup>76a,76b</sup>,
C. Roda (5,74a,74b), S. Rodriguez Bosca (5,74), Y. Rodriguez Garcia (5,22a), A. Rodriguez Rodriguez (5,74),
A.M. Rodríguez Vera <sup>156b</sup>, S. Roe<sup>36</sup>, J.T. Roemer <sup>159</sup>, A.R. Roepe-Gier <sup>136</sup>, J. Roggel <sup>171</sup>,
O. Røhne 125, R.A. Rojas 103, C.P.A. Roland 127, J. Roloff 29, A. Romaniouk 37, E. Romano 73a,73b,
M. Romano <sup>23b</sup>, A.C. Romero Hernandez <sup>162</sup>, N. Rompotis <sup>92</sup>, L. Roos <sup>127</sup>, S. Rosati <sup>75a</sup>,
B.J. Rosser <sup>139</sup>, E. Rossi <sup>126</sup>, E. Rossi <sup>72a,72b</sup>, L.P. Rossi <sup>61</sup>, L. Rossini <sup>54</sup>, R. Rosten <sup>119</sup>,
M. Rotaru <sup>©27b</sup>, B. Rottler <sup>©54</sup>, C. Rougier <sup>©102</sup>, D. Rousseau <sup>©66</sup>, D. Rousso <sup>©32</sup>, A. Roy <sup>©162</sup>,
S. Roy-Garand <sup>155</sup>, A. Rozanov <sup>102</sup>, Z.M.A. Rozario <sup>59</sup>, Y. Rozen <sup>150</sup>, A. Rubio Jimenez <sup>163</sup>,
A.J. Ruby <sup>692</sup>, V.H. Ruelas Rivera <sup>618</sup>, T.A. Ruggeri <sup>61</sup>, A. Ruggiero <sup>6126</sup>, A. Ruiz-Martinez <sup>6163</sup>,
A. Rummler <sup>36</sup>, Z. Rurikova <sup>54</sup>, N.A. Rusakovich <sup>38</sup>, H.L. Russell <sup>165</sup>, G. Russo <sup>75a,75b</sup>,
J.P. Rutherfoord <sup>1</sup><sup>0</sup><sup>7</sup>, S. Rutherford Colmenares <sup>1</sup><sup>32</sup>, K. Rybacki <sup>1</sup><sup>9</sup>, M. Rybar <sup>1</sup><sup>33</sup>, E.B. Rye <sup>1</sup><sup>25</sup>,
A. Ryzhov <sup>644</sup>, J.A. Sabater Iglesias <sup>566</sup>, P. Sabatini <sup>6163</sup>, H.F-W. Sadrozinski <sup>6136</sup>, F. Safai Tehrani <sup>675a</sup>,
B. Safarzadeh Samani <sup>134</sup>, M. Safdari <sup>143</sup>, S. Saha <sup>165</sup>, M. Sahinsoy <sup>110</sup>, A. Saibel <sup>163</sup>,
M. Saimpert (135), M. Saito (153), T. Saito (153), D. Salamani (154), A. Salnikov (154), J. Salt (154),
A. Salvador Salas <sup>151</sup>, D. Salvatore <sup>43b,43a</sup>, F. Salvatore <sup>146</sup>, A. Salzburger <sup>36</sup>, D. Sammel <sup>54</sup>,
D. Sampsonidis 6152,e, D. Sampsonidou 6123, J. Sánchez 6163, V. Sanchez Sebastian 6163, H. Sandaker 125,
C.O. Sander <sup>648</sup>, J.A. Sandesara <sup>6103</sup>, M. Sandhoff <sup>6171</sup>, C. Sandoval <sup>622b</sup>, D.P.C. Sankey <sup>6134</sup>, T. Sano <sup>688</sup>,
A. Sansoni 653, L. Santi 675a,75b, C. Santoni 640, H. Santos 6130a,130b, A. Santra 6169, K.A. Saoucha 6160,
J.G. Saraiva 130a, 130d, J. Sardain 7, O. Sasaki 84, K. Sato 157, C. Sauer 63b, F. Sauerburger 54,
E. Sauvan <sup>64</sup>, P. Savard <sup>155,ag</sup>, R. Sawada <sup>153</sup>, C. Sawyer <sup>134</sup>, L. Sawyer <sup>97</sup>, I. Sayago Galvan <sup>163</sup>,
```

```
C. Sbarra <sup>©23b</sup>, A. Sbrizzi <sup>©23b,23a</sup>, T. Scanlon <sup>©96</sup>, J. Schaarschmidt <sup>©138</sup>, U. Schäfer <sup>©100</sup>,
A.C. Schaffer 66,44, D. Schaile 619, R.D. Schamberger 145, C. Scharf 618, M.M. Schefer 19,
V.A. Schegelsky <sup>© 37</sup>, D. Scheirich <sup>© 133</sup>, F. Schenck <sup>© 18</sup>, M. Schernau <sup>© 159</sup>, C. Scheulen <sup>© 55</sup>,
C. Schiavi 657b,57a, M. Schioppa 643b,43a, B. Schlag 143,n, K.E. Schleicher 54, S. Schlenker 56,
J. Schmeing 171, M.A. Schmidt 171, K. Schmieden 100, C. Schmitt 170, N. Schmitt 170, S. Schmitt 171, S. Schmitt 171, Schmitt 171, N. Schmitt 1
L. Schoeffel 135, A. Schoening 63b, P.G. Scholer 34, E. Schopf 126, M. Schott 100, J. Schovancova 36,
S. Schramm <sup>656</sup>, T. Schroer <sup>556</sup>, H-C. Schultz-Coulon <sup>63a</sup>, M. Schumacher <sup>54</sup>, B.A. Schumm <sup>136</sup>,
Ph. Schune <sup>135</sup>, A.J. Schuy <sup>138</sup>, H.R. Schwartz <sup>136</sup>, A. Schwartzman <sup>143</sup>, T.A. Schwarz <sup>106</sup>,
Ph. Schwemling 6135, R. Schwienhorst 6107, A. Sciandra 6136, G. Sciolla 626, F. Scuri 674a,
C.D. Sebastiani <sup>692</sup>, K. Sedlaczek <sup>6115</sup>, P. Seema <sup>618</sup>, S.C. Seidel <sup>6112</sup>, A. Seiden <sup>6136</sup>, B.D. Seidlitz <sup>641</sup>,
C. Seitz (1948, J.M. Seixas (1983b), G. Sekhniaidze (1972a), L. Selem (1960), N. Semprini-Cesari (1923b), 23a,
D. Sengupta <sup>56</sup>, V. Senthilkumar <sup>163</sup>, L. Serin <sup>66</sup>, L. Serkin <sup>69a,69b</sup>, M. Sessa <sup>76a,76b</sup>, H. Severini <sup>120</sup>,
F. Sforza <sup>657b,57a</sup>, A. Sfyrla <sup>56</sup>, Q. Sha <sup>14a</sup>, E. Shabalina <sup>55</sup>, R. Shaheen <sup>144</sup>, J.D. Shahinian <sup>128</sup>,
D. Shaked Renous 6169, L.Y. Shan 614a, M. Shapiro 617a, A. Sharma 636, A.S. Sharma 6164, P. Sharma 680,
P.B. Shatalov (1037), K. Shaw (10146), S.M. Shaw (1011), A. Shcherbakova (1037), Q. Shen (1062c,5), D.J. Sheppard (10142),
P. Sherwood <sup>6</sup> <sup>96</sup>, L. Shi <sup>6</sup> <sup>96</sup>, X. Shi <sup>6</sup> <sup>14a</sup>, C.O. Shimmin <sup>6</sup> <sup>172</sup>, J.D. Shinner <sup>6</sup> <sup>95</sup>, I.P.J. Shipsey <sup>126</sup>,
S. Shirabe <sup>689</sup>, M. Shiyakova <sup>638,v</sup>, J. Shlomi <sup>6169</sup>, M.J. Shochet <sup>639</sup>, J. Shojaii <sup>6105</sup>, D.R. Shope <sup>6125</sup>,
B. Shrestha • 120, S. Shrestha • 119, aj, E.M. Shrif • 33g, M.J. Shroff • 165, P. Sicho • 131, A.M. Sickles • 162,
E. Sideras Haddad <sup>33g</sup>, A. Sidoti <sup>23b</sup>, F. Siegert <sup>50</sup>, Dj. Sijacki <sup>15</sup>, F. Sili <sup>90</sup>, J.M. Silva <sup>52</sup>,
M.V. Silva Oliveira <sup>©</sup> <sup>29</sup>, S.B. Silverstein <sup>©</sup> <sup>47a</sup>, S. Simion <sup>66</sup>, R. Simoniello <sup>©</sup> <sup>36</sup>, E.L. Simpson <sup>©</sup> <sup>59</sup>,
H. Simpson 146, L.R. Simpson 16, N.D. Simpson 8, S. Simsek 82, S. Sindhu 55, P. Sinervo 155,
S. Singh 6 155, S. Sinha 6 48, S. Sinha 6 101, M. Sioli 6 23b, 23a, I. Siral 6 36, E. Sitnikova 6 48, J. Sjölin 6 47a, 47b,
A. Skaf 655, E. Skorda 620, P. Skubic 120, M. Slawinska 87, V. Smakhtin 69, B.H. Smart 134,
S.Yu. Smirnov \bigcirc^{37}, Y. Smirnov \bigcirc^{37}, L.N. Smirnova \bigcirc^{37,a}, O. Smirnova \bigcirc^{98}, A.C. Smith \bigcirc^{41}, E.A. Smith \bigcirc^{39},
H.A. Smith 6126, J.L. Smith 692, R. Smith 143, M. Smizanska 691, K. Smolek 6132, A.A. Snesarev 637,
S.R. Snider <sup>155</sup>, H.L. Snoek <sup>114</sup>, S. Snyder <sup>29</sup>, R. Sobie <sup>165,x</sup>, A. Soffer <sup>151</sup>, C.A. Solans Sanchez <sup>36</sup>,
E.Yu. Soldatov <sup>37</sup>, U. Soldevila <sup>163</sup>, A.A. Solodkov <sup>37</sup>, S. Solomon <sup>26</sup>, A. Soloshenko <sup>38</sup>,
K. Solovieva <sup>54</sup>, O.V. Solovyanov <sup>40</sup>, V. Solovyev <sup>37</sup>, P. Sommer <sup>36</sup>, A. Sonay <sup>13</sup>, W.Y. Song <sup>156b</sup>,
A. Sopczak <sup>132</sup>, A.L. Sopio <sup>96</sup>, F. Sopkova <sup>28b</sup>, J.D. Sorenson <sup>112</sup>, I.R. Sotarriva Alvarez <sup>154</sup>,
V. Sothilingam<sup>63a</sup>, O.J. Soto Sandoval <sup>137c</sup>, 137b, S. Sottocornola <sup>68</sup>, R. Soualah <sup>160</sup>, Z. Soumaimi <sup>35e</sup>,
D. South <sup>648</sup>, N. Soybelman <sup>6169</sup>, S. Spagnolo <sup>670</sup>a, M. Spalla <sup>6110</sup>, D. Sperlich <sup>54</sup>, G. Spigo <sup>36</sup>,
S. Spinali <sup>91</sup>, D.P. Spiteri <sup>59</sup>, M. Spousta <sup>133</sup>, E.J. Staats <sup>34</sup>, R. Stamen <sup>63a</sup>, A. Stampekis <sup>20</sup>,
M. Standke 624, E. Stanecka 87, M.V. Stange 50, B. Stanislaus 17a, M.M. Stanitzki 48, B. Stapf 48,
E.A. Starchenko <sup>137</sup>, G.H. Stark <sup>136</sup>, J. Stark <sup>102</sup>, P. Staroba <sup>131</sup>, P. Starovoitov <sup>63a</sup>, S. Stärz <sup>104</sup>,
R. Staszewski 6<sup>87</sup>, G. Stavropoulos 6<sup>46</sup>, J. Steentoft 6<sup>161</sup>, P. Steinberg 6<sup>29</sup>, B. Stelzer 6<sup>142,156a</sup>,
H.J. Stelzer <sup>129</sup>, O. Stelzer-Chilton <sup>156a</sup>, H. Stenzel <sup>58</sup>, T.J. Stevenson <sup>146</sup>, G.A. Stewart <sup>36</sup>,
J.R. Stewart 121, M.C. Stockton 36, G. Stoicea 276, M. Stolarski 130a, S. Stonjek 110, A. Straessner 55,
J. Strandberg <sup>144</sup>, S. Strandberg <sup>47a,47b</sup>, M. Stratmann <sup>171</sup>, M. Strauss <sup>120</sup>, T. Strebler <sup>102</sup>,
P. Strizenec <sup>©</sup> <sup>28b</sup>, R. Ströhmer <sup>©</sup> <sup>166</sup>, D.M. Strom <sup>©</sup> <sup>123</sup>, R. Stroynowski <sup>©</sup> <sup>44</sup>, A. Strubig <sup>©</sup> <sup>47a,47b</sup>,
S.A. Stucci 6<sup>29</sup>, B. Stugu 6<sup>16</sup>, J. Stupak 6<sup>120</sup>, N.A. Styles 6<sup>48</sup>, D. Su 6<sup>143</sup>, S. Su 6<sup>62a</sup>, W. Su 6<sup>62d</sup>,
X. Su<sup>62a</sup>, D. Suchy <sup>28a</sup>, K. Sugizaki <sup>153</sup>, V.V. Sulin <sup>37</sup>, M.J. Sullivan <sup>92</sup>, D.M.S. Sultan <sup>126</sup>,
L. Sultanaliyeva <sup>37</sup>, S. Sultansoy <sup>3</sup>, T. Sumida <sup>88</sup>, S. Sun <sup>106</sup>, S. Sun <sup>170</sup>,
O. Sunneborn Gudnadottir <sup>161</sup>, N. Sur <sup>102</sup>, M.R. Sutton <sup>146</sup>, H. Suzuki <sup>157</sup>, M. Svatos <sup>131</sup>,
```

```
M. Swiatlowski (156a), T. Swirski (166), I. Sykora (128a), M. Sykora (133), T. Sykora (133), D. Ta (140),
K. Tackmann <sup>648,u</sup>, A. Taffard <sup>6159</sup>, R. Tafirout <sup>6156a</sup>, J.S. Tafoya Vargas <sup>666</sup>, Y. Takubo <sup>684</sup>, M. Talby <sup>6102</sup>,
A.A. Talyshev <sup>37</sup>, K.C. Tam <sup>64b</sup>, N.M. Tamir <sup>151</sup>, A. Tanaka <sup>153</sup>, J. Tanaka <sup>153</sup>, R. Tanaka <sup>66</sup>,
M. Tanasini ^{\circ}57b,57a, Z. Tao ^{\circ}164, S. Tapia Araya ^{\circ}137f, S. Tapprogge ^{\circ}100,
A. Tarek Abouelfadl Mohamed <sup>107</sup>, S. Tarem <sup>150</sup>, K. Tariq <sup>150</sup>, G. Tarna <sup>150</sup>, G.F. Tartarelli <sup>150</sup>,
P. Tas 133, M. Tasevsky 131, E. Tassi 43b,43a, A.C. Tate 162, G. Tateno 153, Y. Tayalati 35e,w,
G.N. Taylor <sup>105</sup>, W. Taylor <sup>156b</sup>, A.S. Tee <sup>170</sup>, R. Teixeira De Lima <sup>143</sup>, P. Teixeira-Dias <sup>195</sup>,
J.J. Teoh (155), K. Terashi (153), J. Terron (199), S. Terzo (153), M. Testa (153), R.J. Teuscher (155), A. Thaler (159),
O. Theiner <sup>656</sup>, N. Themistokleous <sup>52</sup>, T. Theveneaux-Pelzer <sup>6102</sup>, O. Thielmann <sup>6171</sup>, D.W. Thomas <sup>95</sup>,
J.P. Thomas © 20, E.A. Thompson © 17a, P.D. Thompson © 20, E. Thomson © 128, Y. Tian © 55,
V. Tikhomirov ^{\circ} 37,a, Yu.A. Tikhonov ^{\circ} 57, S. Timoshenko 37, D. Timoshyn ^{\circ} 133, E.X.L. Ting ^{\circ} 1,
P. Tipton • 172, S.H. Tlou • 33g, A. Tnourji • 40, K. Todome • 154, S. Todorova-Nova • 133, S. Todt 50,
M. Togawa <sup>684</sup>, J. Tojo <sup>689</sup>, S. Tokár <sup>628a</sup>, K. Tokushuku <sup>684</sup>, O. Toldaiev <sup>688</sup>, R. Tombs <sup>32</sup>,
M. Tomoto 684,111, L. Tompkins 6143,n, K.W. Topolnicki 686b, E. Torrence 6123, H. Torres 6102,ab,
E. Torró Pastor 163, M. Toscani 30, C. Tosciri 39, M. Tost 11, D.R. Tovey 139, A. Traeet, A. Traeet,
I.S. Trandafir <sup>©27b</sup>, T. Trefzger <sup>©166</sup>, A. Tricoli <sup>©29</sup>, I.M. Trigger <sup>©156a</sup>, S. Trincaz-Duvoid <sup>©127</sup>,
D.A. Trischuk 626, B. Trocmé 60, L. Truong 33c, M. Trzebinski 687, A. Trzupek 687, F. Tsai 145,
M. Tsai <sup>106</sup>, A. Tsiamis <sup>152,e</sup>, P.V. Tsiareshka<sup>37</sup>, S. Tsigaridas <sup>156a</sup>, A. Tsirigotis <sup>152,s</sup>,
V. Tsiskaridze <sup>155</sup>, E.G. Tskhadadze <sup>149a</sup>, M. Tsopoulou <sup>152</sup>, Y. Tsujikawa <sup>88</sup>, I.I. Tsukerman <sup>37</sup>,
V. Tsulaia <sup>17a</sup>, S. Tsuno <sup>84</sup>, K. Tsuri <sup>118</sup>, D. Tsybychev <sup>145</sup>, Y. Tu <sup>64b</sup>, A. Tudorache <sup>27b</sup>,
V. Tudorache <sup>©27b</sup>, A.N. Tuna <sup>©61</sup>, S. Turchikhin <sup>©57b,57a</sup>, I. Turk Cakir <sup>©3a</sup>, R. Turra <sup>©71a</sup>,
T. Turtuvshin ^{\odot 38,y}, P.M. Tuts ^{\odot 41}, S. Tzamarias ^{\odot 152,e}, P. Tzanis ^{\odot 10}, E. Tzovara ^{\odot 100}, F. Ukegawa ^{\odot 157},
P.A. Ulloa Poblete (137c, 137b), E.N. Umaka (29, G. Unal (36, M. Unal (11), A. Undrus (29, G. Unel (15)),
J. Urban 628b, P. Urquijo 6105, P. Urrejola 6137a, G. Usai 68, R. Ushioda 6154, M. Usman 6108, Z. Uysal 682,
V. Vacek <sup>132</sup>, B. Vachon <sup>104</sup>, K.O.H. Vadla <sup>125</sup>, T. Vafeiadis <sup>36</sup>, A. Vaitkus <sup>96</sup>, C. Valderanis <sup>109</sup>,
E. Valdes Santurio (1047a,47b), M. Valente (10156a), S. Valentinetti (1023b,23a), A. Valero (10163),
E. Valiente Moreno 6163, A. Vallier 5102, ab, J.A. Valls Ferrer 16163, D.R. Van Arneman 6114,
T.R. Van Daalen 138, A. Van Der Graaf 49, P. Van Gemmeren 6, M. Van Rijnbach 125, S. Van Stroud 66,
I. Van Vulpen <sup>114</sup>, M. Vanadia <sup>76a,76b</sup>, W. Vandelli <sup>36</sup>, E.R. Vandewall <sup>121</sup>, D. Vannicola <sup>151</sup>,
L. Vannoli 57b,57a, R. Vari 75a, E.W. Varnes 7, C. Varni 17b, T. Varol 148, D. Varouchas 66,
L. Varriale 6163, K.E. Varvell 6147, M.E. Vasile 6276, L. Vaslin84, G.A. Vasquez 6165, A. Vasyukov 638,
R. Vavricka<sup>100</sup>, F. Vazeille <sup>1040</sup>, T. Vazquez Schroeder <sup>1036</sup>, J. Veatch <sup>1031</sup>, V. Vecchio <sup>1011</sup>, M.J. Veen <sup>1031</sup>,
I. Veliscek <sup>©29</sup>, L.M. Veloce <sup>©155</sup>, F. Veloso <sup>©130a,130c</sup>, S. Veneziano <sup>©75a</sup>, A. Ventura <sup>©70a,70b</sup>,
S. Ventura Gonzalez <sup>135</sup>, A. Verbytskyi <sup>110</sup>, M. Verducci <sup>74a,74b</sup>, C. Vergis <sup>24</sup>,
M. Verissimo De Araujo 683b, W. Verkerke 114, J.C. Vermeulen 114, C. Vernieri 143, M. Vessella 1013,
M.C. Vetterli 142,ag, A. Vgenopoulos 152,e, N. Viaux Maira 137f, T. Vickey 139, O.E. Vickey Boeriu 139,
G.H.A. Viehhauser <sup>126</sup>, L. Vigani <sup>63b</sup>, M. Villa <sup>23b,23a</sup>, M. Villaplana Perez <sup>163</sup>, E.M. Villhauer, E.M. Villhauer,
E. Vilucchi <sup>653</sup>, M.G. Vincter <sup>34</sup>, G.S. Virdee <sup>620</sup>, A. Vishwakarma <sup>52</sup>, A. Visibile <sup>114</sup>, C. Vittori <sup>636</sup>,
I. Vivarelli D<sup>23b,23a</sup>, E. Voevodina D<sup>110</sup>, F. Vogel D<sup>109</sup>, J.C. Voigt D<sup>50</sup>, P. Vokac D<sup>132</sup>, Yu. Volkotrub D<sup>86a</sup>,
J. Von Ahnen <sup>648</sup>, E. Von Toerne <sup>624</sup>, B. Vormwald <sup>636</sup>, V. Vorobel <sup>6133</sup>, K. Vorobev <sup>637</sup>, M. Vos <sup>6163</sup>,
K. Voss 6 141, M. Vozak 6 114, L. Vozdecky 6 120, N. Vranjes 6 15, M. Vranjes Milosavljevic 6 15,
M. Vreeswijk ^{\odot} 114, N.K. Vu ^{\odot} 62d,62c, R. Vuillermet ^{\odot} 36, O. Vujinovic ^{\odot} 100, I. Vukotic ^{\odot} 39, S. Wada ^{\odot} 157,
C. Wagner<sup>103</sup>, J.M. Wagner<sup>104</sup>, W. Wagner<sup>114</sup>, S. Wahdan<sup>114</sup>, H. Wahlberg<sup>114</sup>, M. Wakida<sup>111</sup>,
```

```
J. Walder <sup>134</sup>, R. Walker <sup>109</sup>, W. Walkowiak <sup>141</sup>, A. Wall <sup>128</sup>, E.J. Wallin <sup>98</sup>, T. Wamorkar <sup>6</sup>
A.Z. Wang 136, C. Wang 100, C. Wang 11, H. Wang 17a, J. Wang 164c, R.-J. Wang 100, R. Wang 161,
R. Wang 6, S.M. Wang 148, S. Wang 62b, T. Wang 62a, W.T. Wang 80, W. Wang 14a, X. Wang 14c,
X. Wang <sup>162</sup>, X. Wang <sup>162</sup>, Y. Wang <sup>162</sup>, Y. Wang <sup>162</sup>, Y. Wang <sup>162</sup>, Z. Wang <sup>163</sup>, Z. Wang <sup>164</sup>, Z. Wang <sup>164</sup>, Z. Wang <sup>165</sup>, Z. Wan
A. Warburton <sup>104</sup>, R.J. Ward <sup>20</sup>, N. Warrack <sup>59</sup>, S. Waterhouse <sup>95</sup>, A.T. Watson <sup>20</sup>, H. Watson <sup>59</sup>,
M.F. Watson (50, E. Watton (59,134), G. Watts (138), B.M. Waugh (196), C. Weber (129), H.A. Weber (138),
M.S. Weber <sup>19</sup>, S.M. Weber <sup>63a</sup>, C. Wei <sup>62a</sup>, Y. Wei <sup>126</sup>, A.R. Weidberg <sup>126</sup>, E.J. Weik <sup>117</sup>,
J. Weingarten <sup>649</sup>, M. Weirich <sup>100</sup>, C. Weiser <sup>54</sup>, C.J. Wells <sup>48</sup>, T. Wenaus <sup>29</sup>, B. Wendland <sup>49</sup>,
T. Wengler <sup>36</sup>, N.S. Wenke <sup>110</sup>, N. Wermes <sup>24</sup>, M. Wessels <sup>63a</sup>, A.M. Wharton <sup>91</sup>, A.S. White <sup>61</sup>,
A. White 68, M.J. White 11, D. Whiteson 6159, L. Wickremasinghe 124, W. Wiedenmann 170,
M. Wielers <sup>134</sup>, C. Wiglesworth <sup>42</sup>, D.J. Wilbern H.G. Wilkens <sup>36</sup>, D.M. Williams <sup>41</sup>,
H.H. Williams <sup>128</sup>, S. Williams <sup>128</sup>, S. Willocq <sup>103</sup>, B.J. Wilson <sup>101</sup>, P.J. Windischhofer <sup>39</sup>, F.I. Winkel <sup>30</sup>,
F. Winklmeier <sup>123</sup>, B.T. Winter <sup>54</sup>, J.K. Winter <sup>101</sup>, M. Wittgen <sup>143</sup>, M. Wobisch <sup>97</sup>, Z. Wolffs <sup>114</sup>,
J. Wollrath<sup>159</sup>, M.W. Wolter <sup>687</sup>, H. Wolters <sup>6130</sup>a, 130c, E.L. Woodward <sup>641</sup>, S.D. Worm <sup>648</sup>,
B.K. Wosiek 687, K.W. Woźniak 87, S. Wozniewski 55, K. Wraight 59, C. Wu 20, M. Wu 14d,
M. Wu 113, S.L. Wu 170, X. Wu 156, Y. Wu 162a, Z. Wu 135, J. Wuerzinger 110, ae, T.R. Wyatt 1011,
B.M. Wynne 652, S. Xella 642, L. Xia 614c, M. Xia 614b, J. Xiang 64c, M. Xie 62a, X. Xie 62a,
S. Xin 6 14a, 14e, A. Xiong 6 123, J. Xiong 6 17a, D. Xu 6 14a, H. Xu 6 62a, L. Xu 6 62a, R. Xu 6 128, T. Xu 6 106,
Y. Xu 14b, Z. Xu 52, Z. Xu 52, Z. Xu 54c, B. Yabsley 147, S. Yacoob 33a, Y. Yamaguchi 154, E. Yamashita 153,
H. Yamauchi <sup>157</sup>, T. Yamazaki <sup>17a</sup>, Y. Yamazaki <sup>85</sup>, J. Yan<sup>62c</sup>, S. Yan <sup>59</sup>, Z. Yan <sup>103</sup>,
H.J. Yang 0^{62c,62d}, H.T. Yang 0^{62a}, S. Yang 0^{62a}, T. Yang 0^{64c}, X. Yang 0^{36}, X. Yang 0^{14a}, Y. Yang 0^{44},
Y. Yang<sup>62a</sup>, Z. Yang <sup>62a</sup>, W-M. Yao <sup>617a</sup>, H. Ye <sup>614c</sup>, H. Ye <sup>655</sup>, J. Ye <sup>614a</sup>, S. Ye <sup>629</sup>, X. Ye <sup>662a</sup>,
Y. Yeh 096, I. Yeletskikh 038, B.K. Yeo 017b, M.R. Yexley 096, P. Yin 041, K. Yorita 0168, S. Younas 027b,
C.J.S. Young 636, C. Young 143, C. Yu 14a,14e, Y. Yu 62a, M. Yuan 1616, R. Yuan 62b, L. Yue 696,
M. Zaazoua 62a, B. Zabinski 87, E. Zaid52, Z.K. Zak 87, T. Zakareishvili 163, N. Zakharchuk 34,
S. Zambito 656, J.A. Zamora Saa 137d,137b, J. Zang 153, D. Zanzi 54, O. Zaplatilek 132, C. Zeitnitz 171,
H. Zeng 14a, J.C. Zeng 162, D.T. Zenger Jr 26, O. Zenin 37, T. Ženiš 28a, S. Zenz 34, S. Zerradi 35a,
D. Zerwas 66, M. Zhai 14a, 14e, D.F. Zhang 139, J. Zhang 62b, J. Zhang 66, K. Zhang 14a, 14e,
L. Zhang 614c, P. Zhang 14a, 14e, R. Zhang 170, S. Zhang 1016, S. Zhang 144, T. Zhang 153, X. Zhang 162c,
X. Zhang 62b, Y. Zhang 62c, Y. Zhang 96, Y. Zhang 14c, Z. Zhang 17a, Z. Zhang 166, H. Zhao 18a,
T. Zhao 62b, Y. Zhao 136, Z. Zhao 62a, A. Zhemchugov 538, J. Zheng 14c, K. Zheng 162,
X. Zheng 62a, Z. Zheng 143, D. Zhong 162, B. Zhou 166, H. Zhou 7, N. Zhou 62c, Y. Zhou 14c,
Y. Zhou<sup>7</sup>, C.G. Zhu 6<sup>62b</sup>, J. Zhu 6<sup>106</sup>, Y. Zhu 6<sup>62c</sup>, Y. Zhu 6<sup>62a</sup>, X. Zhuang 6<sup>14a</sup>, K. Zhukov 6<sup>37</sup>,
N.I. Zimine <sup>638</sup>, J. Zinsser <sup>63b</sup>, M. Ziolkowski <sup>6141</sup>, L. Živković <sup>615</sup>, A. Zoccoli <sup>623b,23a</sup>, K. Zoch <sup>61</sup>,
T.G. Zorbas 6139, O. Zormpa 646, W. Zou 641, L. Zwalinski 636
```

¹ Department of Physics, University of Adelaide, Adelaide, Australia

² Department of Physics, University of Alberta, Edmonton AB, Canada

³ (a) Department of Physics, Ankara University, Ankara; ^(b) Division of Physics, TOBB University of Economics and Technology, Ankara, Türkiye

⁴ LAPP, Université Savoie Mont Blanc, CNRS/IN2P3, Annecy, France

⁵ APC, Université Paris Cité, CNRS/IN2P3, Paris, France

⁶ High Energy Physics Division, Argonne National Laboratory, Argonne IL, United States of America

⁷ Department of Physics, University of Arizona, Tucson AZ, United States of America

⁸ Department of Physics, University of Texas at Arlington, Arlington TX, United States of America

⁹ Physics Department, National and Kapodistrian University of Athens, Athens, Greece

- ¹⁰ Physics Department, National Technical University of Athens, Zografou, Greece
- ¹¹ Department of Physics, University of Texas at Austin, Austin TX, United States of America
- ¹² Institute of Physics, Azerbaijan Academy of Sciences, Baku, Azerbaijan
- ¹³ Institut de Física d'Altes Energies (IFAE), Barcelona Institute of Science and Technology, Barcelona, Spain
- ¹⁴ (a) Institute of High Energy Physics, Chinese Academy of Sciences, Beijing; (b) Physics Department, Tsinghua University, Beijing; (c) Department of Physics, Nanjing University, Nanjing; (d) School of Science, Shenzhen Campus of Sun Yat-sen University; (e) University of Chinese Academy of Science (UCAS), Beijing, China
- ¹⁵ Institute of Physics, University of Belgrade, Belgrade, Serbia
- ¹⁶ Department for Physics and Technology, University of Bergen, Bergen, Norway
- ¹⁷ (a) Physics Division, Lawrence Berkeley National Laboratory, Berkeley CA; (b) University of California, Berkeley CA, United States of America
- ¹⁸ Institut für Physik, Humboldt Universität zu Berlin, Berlin, Germany
- 19 Albert Einstein Center for Fundamental Physics and Laboratory for High Energy Physics, University of Bern, Bern, Switzerland
- ²⁰ School of Physics and Astronomy, University of Birmingham, Birmingham, United Kingdom
- ²¹ (a) Department of Physics, Bogazici University, Istanbul; (b) Department of Physics Engineering, Gaziantep University, Gaziantep; (c) Department of Physics, Istanbul University, Istanbul, Türkiye
- ²² (a) Facultad de Ciencias y Centro de Investigaciónes, Universidad Antonio Nariño, Bogotá; (b) Departamento de Física, Universidad Nacional de Colombia, Bogotá, Colombia
- ²³ (a) Dipartimento di Fisica e Astronomia A. Righi, Università di Bologna, Bologna; ^(b) INFN Sezione di Bologna, Italy
- ²⁴ Physikalisches Institut, Universität Bonn, Bonn, Germany
- ²⁵ Department of Physics, Boston University, Boston MA, United States of America
- ²⁶ Department of Physics, Brandeis University, Waltham MA, United States of America
- ²⁷ (a) Transilvania University of Brasov, Brasov; (b) Horia Hulubei National Institute of Physics and Nuclear Engineering, Bucharest; (c) Department of Physics, Alexandru Ioan Cuza University of Iasi, Iasi; (d) National Institute for Research and Development of Isotopic and Molecular Technologies, Physics Department, Cluj-Napoca; (e) National University of Science and Technology Politechnica, Bucharest; (f) West University in Timisoara, Timisoara; (g) Faculty of Physics, University of Bucharest, Bucharest, Romania
- ²⁸ (a) Faculty of Mathematics, Physics and Informatics, Comenius University, Bratislava; (b) Department of Subnuclear Physics, Institute of Experimental Physics of the Slovak Academy of Sciences, Kosice, Slovak Republic
- ²⁹ Physics Department, Brookhaven National Laboratory, Upton NY, United States of America
- 30 Universidad de Buenos Aires, Facultad de Ciencias Exactas y Naturales, Departamento de Física, y CONICET, Instituto de Física de Buenos Aires (IFIBA), Buenos Aires, Argentina
- ³¹ California State University, CA, United States of America
- ³² Cavendish Laboratory, University of Cambridge, Cambridge, United Kingdom
- 33 (a) Department of Physics, University of Cape Town, Cape Town; (b) iThemba Labs, Western Cape; (c) Department of Mechanical Engineering Science, University of Johannesburg, Johannesburg; (d) National Institute of Physics, University of the Philippines Diliman (Philippines); (e) University of South Africa, Department of Physics, Pretoria; (f) University of Zululand, KwaDlangezwa; (g) School of Physics, University of the Witwatersrand, Johannesburg, South Africa
- ³⁴ Department of Physics, Carleton University, Ottawa ON, Canada
- 35 (a) Faculté des Sciences Ain Chock, Réseau Universitaire de Physique des Hautes Energies Université Hassan II, Casablanca; (b) Faculté des Sciences, Université Ibn-Tofail, Kénitra; (c) Faculté des Sciences Semlalia, Université Cadi Ayyad, LPHEA-Marrakech; (d) LPMR, Faculté des Sciences, Université Mohamed Premier, Oujda; (e) Faculté des sciences, Université Mohammed V, Rabat; (f) Institute of Applied Physics, Mohammed VI Polytechnic University, Ben Guerir, Morocco
- ³⁶ CERN, Geneva, Switzerland
- ³⁷ Affiliated with an institute covered by a cooperation agreement with CERN
- ³⁸ Affiliated with an international laboratory covered by a cooperation agreement with CERN
- ³⁹ Enrico Fermi Institute, University of Chicago, Chicago IL, United States of America
- ⁴⁰ LPC, Université Clermont Auvergne, CNRS/IN2P3, Clermont-Ferrand, France
- ⁴¹ Nevis Laboratory, Columbia University, Irvington NY, United States of America
- ⁴² Niels Bohr Institute, University of Copenhagen, Copenhagen, Denmark

- ⁴³ (a) Dipartimento di Fisica, Università della Calabria, Rende; ^(b) INFN Gruppo Collegato di Cosenza, Laboratori Nazionali di Frascati, Italy
- ⁴⁴ Physics Department, Southern Methodist University, Dallas TX, United States of America
- ⁴⁵ Physics Department, University of Texas at Dallas, Richardson TX, United States of America
- ⁴⁶ National Centre for Scientific Research "Demokritos", Agia Paraskevi, Greece
- ⁴⁷ (a) Department of Physics, Stockholm University; (b) Oskar Klein Centre, Stockholm, Sweden
- ⁴⁸ Deutsches Elektronen-Synchrotron DESY, Hamburg and Zeuthen, Germany
- ⁴⁹ Fakultät Physik, Technische Universität Dortmund, Dortmund, Germany
- ⁵⁰ Institut für Kern- und Teilchenphysik, Technische Universität Dresden, Dresden, Germany
- ⁵¹ Department of Physics, Duke University, Durham NC, United States of America
- ⁵² SUPA School of Physics and Astronomy, University of Edinburgh, Edinburgh, United Kingdom
- ⁵³ INFN e Laboratori Nazionali di Frascati, Frascati, Italy
- ⁵⁴ Physikalisches Institut, Albert-Ludwigs-Universität Freiburg, Freiburg, Germany
- ⁵⁵ II. Physikalisches Institut, Georg-August-Universität Göttingen, Göttingen, Germany
- ⁵⁶ Département de Physique Nucléaire et Corpusculaire, Université de Genève, Genève, Switzerland
- ⁵⁷ (a) Dipartimento di Fisica, Università di Genova, Genova; ^(b) INFN Sezione di Genova, Italy
- ⁵⁸ II. Physikalisches Institut, Justus-Liebig-Universität Giessen, Giessen, Germany
- ⁵⁹ SUPA School of Physics and Astronomy, University of Glasgow, Glasgow, United Kingdom
- ⁶⁰ LPSC, Université Grenoble Alpes, CNRS/IN2P3, Grenoble INP, Grenoble, France
- ⁶¹ Laboratory for Particle Physics and Cosmology, Harvard University, Cambridge MA, United States of America
- 62 (a) Department of Modern Physics and State Key Laboratory of Particle Detection and Electronics, University of Science and Technology of China, Hefei; (b) Institute of Frontier and Interdisciplinary Science and Key Laboratory of Particle Physics and Particle Irradiation (MOE), Shandong University, Qingdao; (c) School of Physics and Astronomy, Shanghai Jiao Tong University, Key Laboratory for Particle Astrophysics and Cosmology (MOE), SKLPPC, Shanghai; (d) Tsung-Dao Lee Institute, Shanghai; (e) School of Physics and Microelectronics, Zhengzhou University, China
- ⁶³ (a) Kirchhoff-Institut für Physik, Ruprecht-Karls-Universität Heidelberg, Heidelberg; ^(b) Physikalisches Institut, Ruprecht-Karls-Universität Heidelberg, Heidelberg, Germany
- ⁶⁴ (a) Department of Physics, Chinese University of Hong Kong, Shatin, N.T., Hong Kong; (b) Department of Physics, University of Hong Kong, Hong Kong; (c) Department of Physics and Institute for Advanced Study, Hong Kong University of Science and Technology, Clear Water Bay, Kowloon, Hong Kong, China
- ⁶⁵ Department of Physics, National Tsing Hua University, Hsinchu, Taiwan
- ⁶⁶ IJCLab, Université Paris-Saclay, CNRS/IN2P3, 91405, Orsay, France
- ⁶⁷ Centro Nacional de Microelectrónica (IMB-CNM-CSIC), Barcelona, Spain
- ⁶⁸ Department of Physics, Indiana University, Bloomington IN, United States of America
- ⁶⁹ (a) INFN Gruppo Collegato di Udine, Sezione di Trieste, Udine; ^(b)ICTP, Trieste; ^(c)Dipartimento Politecnico di Ingegneria e Architettura, Università di Udine, Udine, Italy
- 70 (a) INFN Sezione di Lecce; (b) Dipartimento di Matematica e Fisica, Università del Salento, Lecce, Italy
- ⁷¹ (a) INFN Sezione di Milano; ^(b) Dipartimento di Fisica, Università di Milano, Milano, Italy
- ⁷² (a) INFN Sezione di Napoli; ^(b) Dipartimento di Fisica, Università di Napoli, Napoli, Italy
- ⁷³ (a) INFN Sezione di Pavia; ^(b) Dipartimento di Fisica, Università di Pavia, Pavia, Italy
- ⁷⁴ (a) INFN Sezione di Pisa; ^(b) Dipartimento di Fisica E. Fermi, Università di Pisa, Pisa, Italy
- ⁷⁵ (a) INFN Sezione di Roma; ^(b) Dipartimento di Fisica, Sapienza Università di Roma, Roma, Italy
- ⁷⁶ (a) INFN Sezione di Roma Tor Vergata; ^(b) Dipartimento di Fisica, Università di Roma Tor Vergata, Roma, Italy
- ⁷⁷ (a) INFN Sezione di Roma Tre; (b) Dipartimento di Matematica e Fisica, Università Roma Tre, Roma, Italy
- ⁷⁸ (a) INFN-TIFPA: (b) Università degli Studi di Trento, Trento, Italy
- ⁷⁹ Universität Innsbruck, Department of Astro and Particle Physics, Innsbruck, Austria
- ⁸⁰ University of Iowa, Iowa City IA, United States of America
- 81 Department of Physics and Astronomy, Iowa State University, Ames IA, United States of America
- 82 Istinye University, Sariyer, Istanbul, Türkiye
- 83 (a) Departamento de Engenharia Elétrica, Universidade Federal de Juiz de Fora (UFJF), Juiz de Fora;
 (b) Universidade Federal do Rio De Janeiro COPPE/EE/IF, Rio de Janeiro; (c) Instituto de Física, Universidade de São Paulo, São Paulo; (d) Rio de Janeiro State University, Rio de Janeiro, Brazil
- ⁸⁴ KEK, High Energy Accelerator Research Organization, Tsukuba, Japan

- 85 Graduate School of Science, Kobe University, Kobe, Japan
- ⁸⁶ (a) AGH University of Krakow, Faculty of Physics and Applied Computer Science, Krakow; ^(b) Marian Smoluchowski Institute of Physics, Jagiellonian University, Krakow, Poland
- ⁸⁷ Institute of Nuclear Physics Polish Academy of Sciences, Krakow, Poland
- 88 Faculty of Science, Kyoto University, Kyoto, Japan
- ⁸⁹ Research Center for Advanced Particle Physics and Department of Physics, Kyushu University, Fukuoka, Japan
- ⁹⁰ Instituto de Física La Plata, Universidad Nacional de La Plata and CONICET, La Plata, Argentina
- 91 Physics Department, Lancaster University, Lancaster, United Kingdom
- 92 Oliver Lodge Laboratory, University of Liverpool, Liverpool, United Kingdom
- ⁹³ Department of Experimental Particle Physics, Jožef Stefan Institute and Department of Physics, University of Ljubljana, Ljubljana, Slovenia
- ⁹⁴ School of Physics and Astronomy, Queen Mary University of London, London, United Kingdom
- 95 Department of Physics, Royal Holloway University of London, Egham, United Kingdom
- ⁹⁶ Department of Physics and Astronomy, University College London, London, United Kingdom
- 97 Louisiana Tech University, Ruston LA, United States of America
- ⁹⁸ Fysiska institutionen, Lunds universitet, Lund, Sweden
- ⁹⁹ Departamento de Física Teorica C-15 and CIAFF, Universidad Autónoma de Madrid, Madrid, Spain
- 100 Institut für Physik, Universität Mainz, Mainz, Germany
- ¹⁰¹ School of Physics and Astronomy, University of Manchester, Manchester, United Kingdom
- 102 CPPM, Aix-Marseille Université, CNRS/IN2P3, Marseille, France
- 103 Department of Physics, University of Massachusetts, Amherst MA, United States of America
- 104 Department of Physics, McGill University, Montreal QC, Canada
- ¹⁰⁵ School of Physics, University of Melbourne, Victoria, Australia
- 106 Department of Physics, University of Michigan, Ann Arbor MI, United States of America
- 107 Department of Physics and Astronomy, Michigan State University, East Lansing MI, United States of America
- ¹⁰⁸ Group of Particle Physics, University of Montreal, Montreal QC, Canada
- ¹⁰⁹ Fakultät für Physik, Ludwig-Maximilians-Universität München, München, Germany
- 110 Max-Planck-Institut für Physik (Werner-Heisenberg-Institut), München, Germany
- ¹¹¹ Graduate School of Science and Kobayashi-Maskawa Institute, Nagoya University, Nagoya, Japan
- 112 Department of Physics and Astronomy, University of New Mexico, Albuquerque NM, United States of America
- 113 Institute for Mathematics, Astrophysics and Particle Physics, Radboud University/Nikhef, Nijmegen, The Netherlands
- ¹¹⁴ Nikhef National Institute for Subatomic Physics and University of Amsterdam, Amsterdam, The Netherlands
- ¹¹⁵ Department of Physics, Northern Illinois University, DeKalb IL, United States of America
- 116 (a) New York University Abu Dhabi, Abu Dhabi; (b) United Arab Emirates University, Al Ain, United Arab Emirates
- 117 Department of Physics, New York University, New York NY, United States of America
- 118 Ochanomizu University, Otsuka, Bunkyo-ku, Tokyo, Japan
- ¹¹⁹ Ohio State University, Columbus OH, United States of America
- ¹²⁰ Homer L. Dodge Department of Physics and Astronomy, University of Oklahoma, Norman OK, United States of America
- ¹²¹ Department of Physics, Oklahoma State University, Stillwater OK, United States of America
- 122 Palacký University, Joint Laboratory of Optics, Olomouc, Czech Republic
- 123 Institute for Fundamental Science, University of Oregon, Eugene, OR, United States of America
- 124 Graduate School of Science, Osaka University, Osaka, Japan
- 125 Department of Physics, University of Oslo, Oslo, Norway
- 126 Department of Physics, Oxford University, Oxford, United Kingdom
- ¹²⁷ LPNHE, Sorbonne Université, Université Paris Cité, CNRS/IN2P3, Paris, France
- 128 Department of Physics, University of Pennsylvania, Philadelphia PA, United States of America
- 129 Department of Physics and Astronomy, University of Pittsburgh, Pittsburgh PA, United States of America
- 130 (a) Laboratório de Instrumentação e Física Experimental de Partículas LIP, Lisboa; (b) Departamento de Física, Faculdade de Ciências, Universidade de Lisboa, Lisboa; (c) Departamento de Física, Universidade de Coimbra, Coimbra; (d) Centro de Física Nuclear da Universidade de Lisboa, Lisboa; (e) Departamento de Física, Universidade do Minho, Braga; (f) Departamento de Física Teórica y del Cosmos, Universidad de Granada, Granada (Spain); (g) Departamento de Física, Instituto Superior Técnico, Universidade de Lisboa, Lisboa, Portugal
- 131 Institute of Physics of the Czech Academy of Sciences, Prague, Czech Republic

- 132 Czech Technical University in Prague, Prague, Czech Republic
- 133 Charles University, Faculty of Mathematics and Physics, Prague, Czech Republic
- 134 Particle Physics Department, Rutherford Appleton Laboratory, Didcot, United Kingdom
- ¹³⁵ IRFU, CEA, Université Paris-Saclay, Gif-sur-Yvette, France
- 136 Santa Cruz Institute for Particle Physics, University of California Santa Cruz, Santa Cruz CA, United States of America
- 137 (a) Departamento de Física, Pontificia Universidad Católica de Chile, Santiago; (b) Millennium Institute for Subatomic physics at high energy frontier (SAPHIR), Santiago; (c) Instituto de Investigación Multidisciplinario en Ciencia y Tecnología, y Departamento de Física, Universidad de La Serena; (d) Universidad Andres Bello, Department of Physics, Santiago; (e) Instituto de Alta Investigación, Universidad de Tarapacá, Arica; (f) Departamento de Física, Universidad Técnica Federico Santa María, Valparaíso, Chile
- 138 Department of Physics, University of Washington, Seattle WA, United States of America
- 139 Department of Physics and Astronomy, University of Sheffield, Sheffield, United Kingdom
- ¹⁴⁰ Department of Physics, Shinshu University, Nagano, Japan
- ¹⁴¹ Department Physik, Universität Siegen, Siegen, Germany
- ¹⁴² Department of Physics, Simon Fraser University, Burnaby BC, Canada
- 143 SLAC National Accelerator Laboratory, Stanford CA, United States of America
- ¹⁴⁴ Department of Physics, Royal Institute of Technology, Stockholm, Sweden
- 145 Departments of Physics and Astronomy, Stony Brook University, Stony Brook NY, United States of America
- ¹⁴⁶ Department of Physics and Astronomy, University of Sussex, Brighton, United Kingdom
- ¹⁴⁷ School of Physics, University of Sydney, Sydney, Australia
- ¹⁴⁸ Institute of Physics, Academia Sinica, Taipei, Taiwan
- ¹⁴⁹ (a) E. Andronikashvili Institute of Physics, Iv. Javakhishvili Tbilisi State University, Tbilisi; (b) High Energy Physics Institute, Tbilisi State University, Tbilisi; (c) University of Georgia, Tbilisi, Georgia
- ¹⁵⁰ Department of Physics, Technion, Israel Institute of Technology, Haifa, Israel
- ¹⁵¹ Raymond and Beverly Sackler School of Physics and Astronomy, Tel Aviv University, Tel Aviv, Israel
- ¹⁵² Department of Physics, Aristotle University of Thessaloniki, Thessaloniki, Greece
- ¹⁵³ International Center for Elementary Particle Physics and Department of Physics, University of Tokyo, Tokyo, Japan
- ¹⁵⁴ Department of Physics, Tokyo Institute of Technology, Tokyo, Japan
- 155 Department of Physics, University of Toronto, Toronto ON, Canada
- ¹⁵⁶ (a) TRIUMF, Vancouver BC; (b) Department of Physics and Astronomy, York University, Toronto ON, Canada
- 157 Division of Physics and Tomonaga Center for the History of the Universe, Faculty of Pure and Applied Sciences, University of Tsukuba, Tsukuba, Japan
- 158 Department of Physics and Astronomy, Tufts University, Medford MA, United States of America
- ¹⁵⁹ Department of Physics and Astronomy, University of California Irvine, Irvine CA, United States of America
- ¹⁶⁰ University of Sharjah, Sharjah, United Arab Emirates
- ¹⁶¹ Department of Physics and Astronomy, University of Uppsala, Uppsala, Sweden
- ¹⁶² Department of Physics, University of Illinois, Urbana IL, United States of America
- 163 Instituto de Física Corpuscular (IFIC), Centro Mixto Universidad de Valencia CSIC, Valencia, Spain
- ¹⁶⁴ Department of Physics, University of British Columbia, Vancouver BC, Canada
- ¹⁶⁵ Department of Physics and Astronomy, University of Victoria, Victoria BC, Canada
- ¹⁶⁶ Fakultät für Physik und Astronomie, Julius-Maximilians-Universität Würzburg, Würzburg, Germany
- ¹⁶⁷ Department of Physics, University of Warwick, Coventry, United Kingdom
- ¹⁶⁸ Waseda University, Tokyo, Japan
- ¹⁶⁹ Department of Particle Physics and Astrophysics, Weizmann Institute of Science, Rehovot, Israel
- ¹⁷⁰ Department of Physics, University of Wisconsin, Madison WI, United States of America
- ¹⁷¹ Fakultät für Mathematik und Naturwissenschaften, Fachgruppe Physik, Bergische Universität Wuppertal, Wuppertal, Germany
- ¹⁷² Department of Physics, Yale University, New Haven CT, United States of America
- ^a Also Affiliated with an institute covered by a cooperation agreement with CERN
- ^b Also at An-Najah National University, Nablus, Palestine
- ^c Also at Borough of Manhattan Community College, City University of New York, New York NY, United States of America
- ^d Also at Center for High Energy Physics, Peking University, China
- ^e Also at Center for Interdisciplinary Research and Innovation (CIRI-AUTH), Thessaloniki, Greece

- f Also at Centro Studi e Ricerche Enrico Fermi, Italy
- g Also at CERN, Geneva, Switzerland
- ^h Also at Département de Physique Nucléaire et Corpusculaire, Université de Genève, Genève, Switzerland
- ⁱ Also at Departament de Fisica de la Universitat Autonoma de Barcelona, Barcelona, Spain
- ^j Also at Department of Financial and Management Engineering, University of the Aegean, Chios, Greece
- ^k Also at Department of Physics, Ben Gurion University of the Negev, Beer Sheva, Israel
- ¹ Also at Department of Physics, California State University, Sacramento, United States of America
- ^m Also at Department of Physics, King's College London, London, United Kingdom
- ⁿ Also at Department of Physics, Stanford University, Stanford CA, United States of America
- ^o Also at Department of Physics, Stellenbosch University, South Africa
- ^p Also at Department of Physics, University of Fribourg, Fribourg, Switzerland
- ^q Also at Department of Physics, University of Thessaly, Greece
- ^r Also at Department of Physics, Westmont College, Santa Barbara, United States of America
- s Also at Hellenic Open University, Patras, Greece
- ^t Also at Institucio Catalana de Recerca i Estudis Avancats, ICREA, Barcelona, Spain
- ^u Also at Institut für Experimentalphysik, Universität Hamburg, Hamburg, Germany
- ^v Also at Institute for Nuclear Research and Nuclear Energy (INRNE) of the Bulgarian Academy of Sciences, Sofia, Bulgaria
- w Also at Institute of Applied Physics, Mohammed VI Polytechnic University, Ben Guerir, Morocco
- ^x Also at Institute of Particle Physics (IPP), Canada
- ^y Also at Institute of Physics and Technology, Mongolian Academy of Sciences, Ulaanbaatar, Mongolia
- ^z Also at Institute of Physics, Azerbaijan Academy of Sciences, Baku, Azerbaijan
- ^{aa} Also at Institute of Theoretical Physics, Ilia State University, Tbilisi, Georgia
- ab Also at L2IT, Université de Toulouse, CNRS/IN2P3, UPS, Toulouse, France
- ac Also at Lawrence Livermore National Laboratory, Livermore, United States of America
- ad Also at National Institute of Physics, University of the Philippines Diliman (Philippines), Philippines
- ae Also at Technical University of Munich, Munich, Germany
- af Also at The Collaborative Innovation Center of Quantum Matter (CICQM), Beijing, China
- ag Also at TRIUMF, Vancouver BC, Canada
- ^{ah} Also at Università di Napoli Parthenope, Napoli, Italy
- ai Also at University of Colorado Boulder, Department of Physics, Colorado, United States of America
- aj Also at Washington College, Chestertown, MD, United States of America
- ^{ak} Also at Yeditepe University, Physics Department, Istanbul, Türkiye
 - * Deceased