UNIVERSITY of York

This is a repository copy of Integrated processing of sugarcane bagasse:Arabinoxylan extraction integrated with ethanol production.

White Rose Research Online URL for this paper: <u>https://eprints.whiterose.ac.uk/153613/</u>

Version: Accepted Version

## Article:

Campbell, G. M., Čukelj Mustač, N., Alyassin, M. et al. (6 more authors) (2019) Integrated processing of sugarcane bagasse:Arabinoxylan extraction integrated with ethanol production. Biochemical Engineering Journal. pp. 31-40. ISSN 1873-295X

https://doi.org/10.1016/j.bej.2019.03.001

### Reuse

This article is distributed under the terms of the Creative Commons Attribution-NonCommercial-NoDerivs (CC BY-NC-ND) licence. This licence only allows you to download this work and share it with others as long as you credit the authors, but you can't change the article in any way or use it commercially. More information and the full terms of the licence here: https://creativecommons.org/licenses/

### Takedown

If you consider content in White Rose Research Online to be in breach of UK law, please notify us by emailing eprints@whiterose.ac.uk including the URL of the record and the reason for the withdrawal request.



eprints@whiterose.ac.uk https://eprints.whiterose.ac.uk/ Elsevier Editorial System(tm) for Biochemical Engineering Journal

Manuscript Draft

Manuscript Number:

Title: Integrated processing of sugarcane bagasse: Arabinoxylan extraction integrated with ethanol production

Article Type: VSI: Bioprocess Development

Keywords: sugarcane bagasse, wheat bran, arabinoxylans, bioethanol, biorefinery integration

Corresponding Author: Professor Grant Murray Campbell, PhD

Corresponding Author's Institution: University of Huddersfield

First Author: Grant Murray Campbell, PhD

Order of Authors: Grant Murray Campbell, PhD; Nikolina Cukelj; Mohammad Alyassin; Leo Gomez; Rachael Simister; James Flint; Darren Phillips; Mark Gronnow; Nicholas Westwood

Abstract: A proof-of-concept project compared extraction of arabinoxylans (AX) from sugarcane bagasse and wheat bran via alkaline hydrogen peroxide followed by enzyme-assisted extraction with combinations of feruloyl esterases and a xylanase. Bagasse contains comparable amounts of AX to wheat bran, but with a much lower arabinoxylan substitution on the xylan backbone (A:X ratio of around 0.2 compared with 0.6 for wheat bran), hence offering AX products with distinctive functionality and potential end uses. In the current work, bagasse released its AX more readily than wheat bran, and released a wider range of molecular weights. Use of feruloyl esterase and xylanase enzymes on their own or following alkaline peroxide extraction did not enhance AX release substantially; however, the xylanase appeared to be effective at reducing the size of AX molecules, and there is scope to optimise the effects of enzymes to produce specific AX product fractions. As bagasse frequently arises within the context of bioethanol production, integration of AX extraction with ethanol production could allow economic production of a portfolio of AX products, as has been demonstrated in principle for AX co-production in a wheat ethanol plant.



THE AWARDS AWARD WINNER UNIVERSITY OF THE YEAR

Dr James Winterburn Guest Editor *Biochemical Engineering Journal* – "Bioprocesses Development" Special Issue

17<sup>th</sup> November 2018

Dear Dr Winterburn,

We are pleased to submit to the *Biochemical Engineering Journal* a manuscript entitled:

"Integrated processing of sugarcane bagasse: Arabinoxylan extraction integrated with ethanol production."

for consideration for the upcoming Special Issue entitled "Bioprocess Development". The work arose from a proof-of-concept project funded by the Lignocellulosic Biorefinery Network (LBNet). We are aware that the small scope of the project limits the findings; however, the findings are sufficiently robust to support the objectives and conclusions, while the paper contains additional value in terms of some specific technical outcomes as well the broader perspectives it illustrates that are well aligned with the Bioresources and Biorefinery Engineering theme and with the momentum of research in this area. We therefore hope that the manuscript will be considered well suited to publication in this Special Issue of the *Biochemical Engineering Journal*.

Declaration of interests: None.

Yours sincerely,

partaged

**Professor Grant Campbell** *Professor of Chemical Engineering* 

Professor Grant Campbell PhD, CEng, CSci, FIChemE, FIFST, SFHEA Professor of Chemical Engineering, School of Applied Sciences. Tel: +44(0)1484 472 134; Email: grant.campbell@hud.ac.uk

Queensgate, Huddersfield, HD1 3DH, UK

📞 +44 (0) 1484 422288 🔮 +44 (0) 1484 516151

Patron: HRH The Duke of York, KG

Vice-Chancellor: Professor Bob Cryan DL MBA DSc CEng FIET FHEA



# Integrated processing of sugarcane bagasse: Arabinoxylan extraction integrated with ethanol production.

# Highlights

- Bagasse released arabinoxylan more readily than bran, with a wider range of sizes
- Feruloyl esterase and xylanase enzymes could help to produce specific AX fractions
- Integration of AX extraction with ethanol production may allow economic production

Image: Integrated processing of sugarcane bagasse:         Arabinoxylan extraction integrated with ethanol production.         Campbell GM <sup>e*</sup> , Čukelj N <sup>e1</sup> , Alyassin, M <sup>e</sup> , Gomez LP <sup>b</sup> , Simister R <sup>b</sup> , Flint J <sup>e</sup> , Phillps DJ <sup>e</sup> , Gronnow MJ <sup>d</sup> a. School of Applied Sciences, University of Huddersfield, Queensgate, Huddersfield         b. Centre for Novel Agricultural Products, Department of Biology, University of York, Heslington,         York, UK         c. College of Science, Joseph Banks Laboratories, University of St. Andrews         1       d. Biorenewables Development Centre, 1 Hassacarr Close, Chessingham Park, Dunnington, York, UK         c. School of Chemistry and Biomedical Sciences, University of St. Andrews         13       1. Currently at: Faculty of Food Technology and Biotechnology, University of Zagreb, Croatia         * Author for correspondence, g.campbell@hud.ac.uk         * Author for correspondence, g.campbell@hud.ac.uk         * Author for correspondence, in a xylanase. Bagasse contains comparable amounts of AX to wheat bran, but with a much lower arabinoxylan subtitution on the xylan backbone (AX ratio of around 0.2 compared with 0.6 for wheat bran), hence offering AX products with distinctive functionality and potential end uses. In the current work, bagasse released its AX more readily than tweet bran and released a wider range of molecular weights. Use of feruloyl esterase and xylanase         * Author and released a wider range of molecular weights. Use of feruloy esterase and xylanase         * Aportoof-concept project compared extraction of arabinoxylans subtitution on th		1											
3       Campbell GM**, Čukelj N*1, Alyassin, M*, Gomez LD*, Simister R*, Flint J*, Philips DJ*, Gronnow MJ*         5       and Westwood NJ*         6       a. School of Applied Sciences, University of Huddersfield, Queensgate, Huddersfield         7       a. School of Applied Sciences, University of Huddersfield, Queensgate, Huddersfield         8       b. Centre for Novel Agricultural Products, Department of Biology, University of York, Heslington, York, UK         10       c. College of Science, Joseph Banks Laboratories, University of St Andrews         11       d. Biorenewables Development Centre, 1 Hassacarr Close, Chessingham Park, Dunnington, York, UK         12       e. School of Chemistry and Biomedical Sciences, University of St Andrews         13       1. Currently at: Faculty of Food Technology and Biotechnology, University of Zagreb, Croatia         * Author for correspondence, g.campbell@hud.ac.uk       *         * Abstract       Meat bran via alkaline hydrogen peroxide followed by enzyme-assisted extraction with         20       wheat bran, but with a much lower arabinoxylans substitution on the xylan backbone (A:X ratio of         * around 0.2 compared with 0.6 for wheat bran), hence offering AX products with distinctive         * functionality and potential end uses. In the current work, bagase released its AX more readily than         wheat bran, and released a wider range of molecular weights. Use of feruloyl sterase and xylanase         21       peroscience AX mo	1												
4       Campbell GM**, Čukelj N*!, Alyassin, M*, Gomez LD*, Simister R*, Flint J*, Philips DJ*, Gronnow MJ*         5       and Westwood NJ*         6       a. School of Applied Sciences, University of Huddersfield, Queensgate, Huddersfield         8       b. Centre for Novel Agricultural Products, Department of Biology, University of York, Heslington,         9       York, UK         10       c. College of Science, Joseph Banks Laboratories, University of Lincoln         11       d. Biorenewables Development Centre, 1 Hassacarr Close, Chessingham Park, Dunnington, York, UK         12       e. School of Chemistry and Biomedical Sciences, University of St Andrews         13       1. Currently at: Faculty of Food Technology and Biotechnology, University of Zagreb, Croatia         *       A vathor for correspondence, g.campbell@hud.ac.uk         16       Abstract         17       Abstract         18       A proof-of-concept project compared extraction of arabinoxylans (AX) from sugarcane bagase and wheat bran via alkaline hydrogen peroxide followed by enzyme-assisted extraction with combinations of feruloy! esterases and a xylanase. Bagasse contains comparable amounts of AX to wheat bran, bence offering AX products with distinctive functionality and potential end uses. In the current work, bagasse released its AX more readily than wheat bran, and released a wider range of molecular weights. Use of feruloy! esterase and xylanase         19       enzymes on their own or following alkaline peroxide extractin did not enhance AX rele	2			Arabinoxylan extraction integrated with ethanol production.									
5       and Westwood NJ*         6       a. School of Applied Sciences, University of Huddersfield, Queensgate, Huddersfield         8       b. Centre for Novel Agricultural Products, Department of Biology, University of York, Heslington,         9       York, UK         10       c. College of Science, Joseph Banks Laboratories, University of Lincoln         11       d. Biorenewables Development Centre, 1 Hassacarr Close, Chessingham Park, Dunnington, York, UK         12       e. School of Chemistry and Biomedical Sciences, University of St Andrews         13       1. Currently at: Faculty of Food Technology and Biotechnology, University of Zagreb, Croatia         *       * Author for correspondence, g.campbell@hud.ac.uk         16       17         17       Abstract         18       4         19       A proof-of-concept project compared extraction of arabinoxylans (AX) from sugarcane bagasse and wheat bran, via alkaline hydrogen peroxide followed by enzyme-assisted extraction with combinations of feruloyl esterases and a xylanase. Bagase contains comparable amounts of AX to wheat bran, but with a much lower arabinoxylan substitution on the xylan backbone (A:X ratio of around 0.2 compared with 0.6 for wheat bran, hence offering AX products with distinctive around 0.2 compared nither on following alkaline peroxide extraction did not enhance AX relase         26       enzymes on their own or following alkaline peroxide extraction in din ot enhance AX relase         28       substantially; howev													
6       a. School of Applied Sciences, University of Huddersfield, Queensgate, Huddersfield         7       a. School of Applied Sciences, University of Huddersfield, Queensgate, Huddersfield         8       b. Centre for Novel Agricultural Products, Department of Biology, University of York, Heslington,         9       York, UK         10       c. College of Science, Joseph Banks Laboratories, University of Lincoln         11       d. Biorenewables Development Centre, 1 Hassacarr Close, Chessingham Park, Dunnington, York, UK         12       e. School of Chemistry and Biomedical Sciences, University of St Andrews         13       1. Currently at: Faculty of Food Technology and Biotechnology, University of Zagreb, Croatia         * Author for correspondence, g.campbell@hud.ac.uk         16         17       Abstract         18         19       A proof-of-concept project compared extraction of arabinoxylans (AX) from sugarcane bagasse and wheat bran via alkaline hydrogen peroxide followed by enzyme-assisted extraction with combinations of feruloyl esterase and a xylanase. Bagasse contains comparable amounts of AX to wheat bran, but with a much lower arabinoxylan substitution on the xylan backbone (AX ratio of around 0.2 compared with 0.6 for wheat bran), hence offering AX products with distinctive functionality and potential end uses. In the current work, bagasse released its AX more readily than wheat bran, and released a wider range of molecular weights. Use of fruloyl esterase and xylanase.         26       enzymes on their own or following alkaline p			Campbell GN										
a. School of Applied Sciences, University of Huddersfield, Queensgate, Huddersfield         b. Centre for Novel Agricultural Products, Department of Biology, University of York, Heslington,         York, UK         c. College of Science, Joseph Banks Laboratories, University of Lincoln         d. Biorenewables Development Centre, 1 Hassacarr Close, Chessingham Park, Dunnington, York, UK         e. School of Chemistry and Biomedical Sciences, University of St Andrews         1. Currently at: Faculty of Food Technology and Biotechnology, University of Zagreb, Croatia         * Author for correspondence, g.campbell@hud.ac.uk         Abstract         A proof-of-concept project compared extraction of arabinoxylans (AX) from sugarcane bagasse and wheat bran via alkaline hydrogen peroxide followed by enzyme-assisted extraction with combinations of feruloyl esterases and a xylanase. Bagasse contains comparable amounts of AX to wheat bran, but with a much lower arabinoxylan substitution on the xylan backbone (A:X ratio of around 0.2 compared with 0.6 for wheat bran, hut evert work, bagasse released its AX more readily than wheat bran, and released a wider range of molecular weights. Use of feruloyl esterase and xylanase         enzymes on their own or following alkaline peroxide extraction did not enhance AX release         substantially; however, the xylanase appeared to be effective at reducing the size of AX molecules, and there is scope to optimise the effects of enzymes to produce specific AX product, as has been demonstrated in principle for AX co-production in a wheat ethanol plant.         33       Keywords: sugarcane bagasse, wheat bran, arabinoxylans, bioethanol, b	6			and Westwood NJ <sup>e</sup>									
8       b. Centre for Novel Agricultural Products, Department of Biology, University of York, Heslington,         9       York, UK         10       c. College of Science, Joseph Banks Laboratories, University of Lincoln         11       d. Biorenewables Development Centre, 1 Hassacarr Close, Chessingham Park, Dunnington, York, UK         12       e. School of Chemistry and Biomedical Sciences, University of St Andrews         13       1. Currently at: Faculty of Food Technology and Biotechnology, University of Zagreb, Croatia         * Author for correspondence, g.campbell@hud.ac.uk         * 16         * Aproof-of-concept project compared extraction of arabinoxylans (AX) from sugarcane bagasse and wheat bran via alkaline hydrogen peroxide followed by enzyme-assisted extraction with combinations of feruloyl esterases and a xylanase. Bagasse contains comparable amounts of AX to wheat bran, but with a much lower arabinoxylan substitution on the xylan backbone (AX ratio of around 0.2 compared with 0.6 for wheat bran), hence offering AX products with distinctive functionality and potential end uses. In the current work, bagasse released its AX more readily than wheat bran, and released a wider range of molecular weights. Use of feruloyl esterase and xylanase         82       at there is scope to optimise the effects of enzymes to produce specific AX product fractions. As bagasse frequently arises within the context of bioethanol production, integration of AX extraction with ethanol production could allow economic production of a portfolio of AX product fractions. As bagasse frequently arises within the context of bioethanol plant.         83       AK	7												
0       0. Center for Noter Agricultural Products, Department of Biology, Oniversity of York, Pasington, York, UK         10       c. College of Science, Joseph Banks Laboratories, University of Lincoln         11       d. Biorenewables Development Centre, 1 Hassacarr Close, Chessingham Park, Dunnington, York, UK         12       e. School of Chemistry and Biomedical Sciences, University of St Andrews         13       1. Currently at: Faculty of Food Technology and Biotechnology, University of Zagreb, Croatia         *       Author for correspondence, g.campbell@hud.ac.uk         *       Abstract         *       Abstract         *       A proof-of-concept project compared extraction of arabinoxylans (AX) from sugarcane bagasse and wheat bran via alkaline hydrogen peroxide followed by enzyme-assisted extraction with combinations of feruloyl esterases and a xylanase. Bagasse contains comparable amounts of AX to a around 0.2 compared with 0.6 for wheat bran, here offering AX products with distinctive functionality and potential end uses. In the current work, bagasse released its AX more readily than wheat bran, and released a wider range of molecular weights. Use of feruloyl esterase and xylanase         **       substantially; however, the xylanase appeared to be effective at reducing the size of AX molecules, and there is scope to optimise the effects of enzymes to product specific AX product set raction with ethanol production could allow economic production of a portfolio of AX products, as has been demonstrated in principle for AX co-production in a wheat ethanol, biorefinery integration.         **       Attheral brain, arabi			a. School of Ap	oplied Sciences, University of Huddersfield, Queensgate, Huddersfield									
11       9       York, UK         12       10       c. College of Science, Joseph Banks Laboratories, University of Lincoln         11       d. Biorenewables Development Centre, 1 Hassacarr Close, Chessingham Park, Dunnington, York, UK         12       i. Currently at: Faculty of Food Technology and Biotechnology, University of Zagreb, Croatia         **       Author for correspondence, g.campbell@hud.ac.uk         11       Abstract         12       Abstract         13       A proof-of-concept project compared extraction of arabinoxylans (AX) from sugarcane bagasse and wheat bran via alkaline hydrogen peroxide followed by enzyme-assisted extraction with combinations of feruloyl esterases and a xylanase. Bagasse contains comparable amounts of AX to wheat bran, but with a much lower arabinoxylan substitution on the xylan backbone (AX ratio of around 0.2 compared with 0.6 for wheat bran), hence offering AX products with distinctive functionality and potential end uses. In the current work, bagasse released its AX more readily than wheat bran, and released a wider range of molecular weights. Use of feruloyl esterase and xylanase enzymes on their own or following alkaline peroxide estraction did not enhance AX release substantially, however, the xylanase appeared to be effective at reducing the size of AX molecules, as has been demonstrated in principle for AX co-production of a portfolio of AX product fractions. As bagasse frequently arises within the context of bioethanol production, integration. AA stabinoxylan         33       Keywords: sugarcane bagasse, wheat bran, arabinoxylans, bioethanol, biorefinery integration.         34       Abbreviatio		8	b. Centre for	Novel Agricultural Products, Department of Biology, University of York, Heslington,									
11       d. Biorenewables Development Centre, J Hassacarr Close, Chessingham Park, Dunnington, York, UK         12       e. School of Chemistry and Biomedical Sciences, University of St Andrews         13       1. Currently at: Faculty of Food Technology and Biotechnology, University of Zagreb, Croatia         * Author for correspondence, g.campbell@hud.ac.uk         16         17       Abstract         18         19       A proof-of-concept project compared extraction of arabinoxylans (AX) from sugarcane bagasse and         20       wheat bran via alkaline hydrogen peroxide followed by enzyme-assisted extraction with         21       combinations of feruloyl esterases and a xylanase. Bagasse contains comparable amounts of AX to         22       wheat bran, but with a much lower arabinoxylan substitution on the xylan backbone (A:X ratio of         23       around 0.2 compared with 0.6 for wheat bran), hence offering AX products with distinctive         24       functionality and potential end uses. In the current work, bagasse released its AX more readily than         25       wheat bran, and released a wider range of molecular weights. Use of feruloyl esterase and xylanase         27       substantially; however, the xylanase appeared to be effective at reducing the size of AX molecules,         28       uhatree is scope to optimise the effects of enzymes to produce specific AX product fractions. As         28       bagasse frequently arises within		9	York, UK										
11       0. Biorenewables bevelopment Centre, J Hassadar Close, Chessingham Park, Dumington, York, ok         12       e. School of Chemistry and Biomedical Sciences, University of St Andrews         13       1. Currently at: Faculty of Food Technology and Biotechnology, University of Zagreb, Croatia         * Author for correspondence, g.campbell@hud.ac.uk         * Abstract         * Aproof-of-concept project compared extraction of arabinoxylans (AX) from sugarcane bagasse and wheat bran via alkaline hydrogen peroxide followed by enzyme-assisted extraction with combinations of feruloyl esterases and a xylanase. Bagasse contains comparable amounts of AX to wheat bran, but with a much lower arabinoxylan substitution on the xylan backbone (A:X ratio of around 0.2 compared with 0.6 for wheat bran), hence offering AX products with distinctive functionality and potential end uses. In the current work, bagasse released its AX more readily than wheat bran, and released a wider range of molecular weights. Use of feruloyl esterase and xylanase enzymes on their own or following alkaline peroxide extraction did not enhance AX release substantially; however, the xylanase appeared to be effective at reducing the size of AX molecules, and there is scope to optimise the effects of enzymes to product specific AX products, as has been demonstrated in principle for AX co-production of a portfolio of AX products, as has been demonstrated in principle for AX co-production in a wheat ethanol plant.         23       AX       Arabinoxylan         34       UoH       University of Huddersfield         35       UoH       University of Huddersfield         36       4X       Varab		10	c. College of So	cience, Joseph Banks Laboratories, University of Lincoln									
<ul> <li>e. School of Chemistry and Biomedical Sciences, University of St Andrews</li> <li>1. Currently at: Faculty of Food Technology and Biotechnology, University of Zagreb, Croatia</li> <li>* Author for correspondence, g.campbell@hud.ac.uk</li> <li>Abstract</li> <li>Abstract</li> <li>A proof-of-concept project compared extraction of arabinoxylans (AX) from sugarcane bagasse and wheat bran via alkaline hydrogen peroxide followed by enzyme-assisted extraction with combinations of feruloyl esterases and a xylanase. Bagasse contains comparable amounts of AX to</li> <li>wheat bran, but with a much lower arabinoxylan substitution on the xylan backbone (A:X ratio of around 0.2 compared with 0.6 for wheat bran), hence offering AX products with distinctive functionality and potential end uses. In the current work, bagasse released its AX more readily than wheat bran, and released a wider range of molecular weights. Use of feruloyl esterase and xylanase enzymes on their own or following alkaline peroxide extraction did not enhance AX release substantially; however, the xylanase appeared to be effective at reducing the size of AX molecules, and there is scope to optimise the effects of enzymes to produce specific AX product fractions. As bagasse frequently arises within the context of bioethanol production, integration of AX extraction with ethanol production could allow economic production of a portfolio of AX products, as has been demonstrated in principle for AX co-production in a wheat ethanol plant.</li> <li>Keywords: sugarcane bagasse, wheat bran, arabinoxylans, bioethanol, biorefinery integration.</li> <li>Abbreviations</li> <li>AX Arabinoxylan</li> <li>UoH University of Huddersfield</li> <li>UoH University of Huddersfield</li> <li>UoY University of Fork</li> </ul>		11	d. Biorenewab	les Development Centre, 1 Hassacarr Close, Chessingham Park, Dunnington, York, UK									
11       * Author for correspondence, g.campbell@hud.ac.uk         12       * Author for correspondence, g.campbell@hud.ac.uk         13       * Author for correspondence, g.campbell@hud.ac.uk         14       * Author for correspondence, g.campbell@hud.ac.uk         15       Abstract         16       Abstract         17       Abstract         18       A proof-of-concept project compared extraction of arabinoxylans (AX) from sugarcane bagasse and wheat bran via alkaline hydrogen peroxide followed by enzyme-assisted extraction with combinations of feruloyl esterases and a xylanase. Bagasse contains comparable amounts of AX to wheat bran, but with a much lower arabinoxylan substitution on the xylan backbone (A:X ratio of around 0.2 compared with 0.6 for wheat bran), hence offering AX products with distinctive functionality and potential end uses. In the current work, bagasse released its AX more readily than wheat bran, and released a wider range of molecular weights. Use of feruloyl esterase and xylanase enzymes on their own or following alkaline peroxide extraction did not enhance AX release substantially; however, the xylanase appeared to be effective at reducing the size of AX molecules, and there is scope to optimise the effects of enzymes to produce specific AX products, as has been demonstrated in principle for AX co-production in a wheat ethanol plant.         13       34         14       4X         15       Abbreviations         16       34         17       Author of a portfolio of AX products, as has been demonstrated in principle for AX co-production		12	e. School of Ch	nemistry and Biomedical Sciences, University of St Andrews									
14       * Author for correspondence, g.campbell@hud.ac.uk         19       15         16       16         17       Abstract         28       19         29       A proof-of-concept project compared extraction of arabinoxylans (AX) from sugarcane bagasse and wheat bran via alkaline hydrogen peroxide followed by enzyme-assisted extraction with combinations of feruloyl esterases and a xylanase. Bagasse contains comparable amounts of AX to wheat bran, but with a much lower arabinoxylan substitution on the xylan backbone (A:X ratio of around 0.2 compared with 0.6 for wheat bran), hence offering AX products with distinctive functionality and potential end uses. In the current work, bagasse released its AX more readily than wheat bran, and released a wider range of molecular weights. Use of feruloyl esterase and xylanase enzymes on their own or following alkaline peroxide extraction did not enhance AX release and there is scope to optimise the effects of enzymes to produce specific AX product fractions. As bagasse frequently arises within the context of bioethanol production, integration of AX extraction with ethanol production could allow economic production of a portfolio of AX products, as has been demonstrated in principle for AX co-production in a wheat ethanol plant.         20       34         37       Abbreviations         38       4         39       AX         40       UoH         41       UoL         42       University of Huddersfield         43       UoY       University of York <td></td> <td>13</td> <td>1. Currently at</td> <td>: Faculty of Food Technology and Biotechnology, University of Zagreb, Croatia</td>		13	1. Currently at	: Faculty of Food Technology and Biotechnology, University of Zagreb, Croatia									
15         16         17       Abstract         18         19       A proof-of-concept project compared extraction of arabinoxylans (AX) from sugarcane bagasse and wheat bran via alkaline hydrogen peroxide followed by enzyme-assisted extraction with combinations of feruloyl esterases and a xylanase. Bagasse contains comparable amounts of AX to wheat bran, but with a much lower arabinoxylan substitution on the xylan backbone (A:X ratio of around 0.2 compared with 0.6 for wheat bran), hence offering AX products with distinctive functionality and potential end uses. In the current work, bagasse released its AX more readily than wheat bran, and released a wider range of molecular weights. Use of feruloyl esterase and xylanase enzymes on their own or following alkaline peroxide extraction did not enhance AX release substantially; however, the xylanase appeared to be effective at reducing the size of AX molecules, and there is scope to optimise the effects of enzymes to produce specific AX product fractions. As bagasse frequently arises within the context of bioethanol production, integration of AX extraction with ethanol production could allow economic production of a portfolio of AX products, as has been demonstrated in principle for AX co-production in a wheat ethanol plant.         32         33         34         37         Abbreviations         38         39         30         31         32         33         34         36         37         38		14	* Author for co	orrespondence, g.campbell@hud.ac.uk									
Abstract         Abstract         Image: Second Seco		15											
22       17       Abstract         23       18         24       19       A proof-of-concept project compared extraction of arabinoxylans (AX) from sugarcane bagasse and         26       20       wheat bran via alkaline hydrogen peroxide followed by enzyme-assisted extraction with         26       20       wheat bran, via alkaline hydrogen peroxide followed by enzyme-assisted extraction with         27       combinations of feruloyl esterases and a xylanase. Bagasse contains comparable amounts of AX to         28       wheat bran, but with a much lower arabinoxylan substitution on the xylan backbone (A:X ratio of         29       around 0.2 compared with 0.6 for wheat bran), hence offering AX products with distinctive         21       functionality and potential end uses. In the current work, bagasse released its AX more readily than         22       wheat bran, and released a wider range of molecular weights. Use of feruloyl esterase and xylanase         22       enzymes on their own or following alkaline peroxide extraction did not enhance AX release         32       substantially; however, the xylanase appeared to be effective at reducing the size of AX molecules,         32       and there is scope to optimise the effects of enzymes to produce specific AX product fractions. As         34       bagasse frequently arises within the context of bioethanol production, integration.         35       demonstrated in principle for AX co-production in a wheat eth		16											
18         24       19       A proof-of-concept project compared extraction of arabinoxylans (AX) from sugarcane bagasse and         20       wheat bran via alkaline hydrogen peroxide followed by enzyme-assisted extraction with         21       combinations of feruloyl esterases and a xylanase. Bagasse contains comparable amounts of AX to         22       wheat bran, but with a much lower arabinoxylan substitution on the xylan backbone (A:X ratio of         23       around 0.2 compared with 0.6 for wheat bran), hence offering AX products with distinctive         24       functionality and potential end uses. In the current work, bagasse released its AX more readily than         25       wheat bran, and released a wider range of molecular weights. Use of feruloyl esterase and xylanase         26       enzymes on their own or following alkaline peroxide extraction did not enhance AX release         27       substantially; however, the xylanase appeared to be effective at reducing the size of AX molecules,         30       with ethanol production could allow economic production of a portfolio of AX products, as has been         31       demonstrated in principle for AX co-production in a wheat ethanol plant.         32       33         33       Abbreviations         34       Keywords: sugarcane bagasse, wheat bran, arabinoxylans, bioethanol, biorefinery integration.         35       36         36       37      <			Abstract										
24 25 26 27 28 29A proof-of-concept project compared extraction of arabinoxylans (AX) from sugarcane bagasse and wheat bran via alkaline hydrogen peroxide followed by enzyme-assisted extraction with combinations of feruloyl esterases and a xylanase. Bagasse contains comparable amounts of AX to wheat bran, but with a much lower arabinoxylan substitution on the xylan backbone (A:X ratio of around 0.2 compared with 0.6 for wheat bran), hence offering AX products with distinctive functionality and potential end uses. In the current work, bagasse released its AX more readily than wheat bran, and released a wider range of molecular weights. Use of feruloyl esterase and xylanase enzymes on their own or following alkaline peroxide extraction did not enhance AX release substantially; however, the xylanase appeared to be effective at reducing the size of AX molecules, and there is scope to optimise the effects of enzymes to produce specific AX product fractions. As bagasse frequently arises within the context of bioethanol production, integration of AX extraction with ethanol production could allow economic production of a portfolio of AX products, as has been demonstrated in principle for AX co-production in a wheat ethanol plant.29 30 31 33 34Keywords: sugarcane bagasse, wheat bran, arabinoxylans, bioethanol, biorefinery integration.30 31 32 33 34 34 34Arabinoxylan 340 34034 35 36 37 38 39 340Ax 34 340 34035 36 37 38 39 340Ax 34 340 340 34036 36 37 38 39 340Az 340 340 340 34036 37 38 39 340Ax 340 340 340 34036 36 37 38 39 340Az 													
2520wheat bran via alkaline hydrogen peroxide followed by enzyme-assisted extraction with21combinations of feruloyl esterases and a xylanase. Bagasse contains comparable amounts of AX to22wheat bran, but with a much lower arabinoxylan substitution on the xylan backbone (A:X ratio of23around 0.2 compared with 0.6 for wheat bran), hence offering AX products with distinctive24functionality and potential end uses. In the current work, bagasse released its AX more readily than25wheat bran, and released a wider range of molecular weights. Use of feruloyl esterase and xylanase26enzymes on their own or following alkaline peroxide extraction did not enhance AX release27substantially; however, the xylanase appeared to be effective at reducing the size of AX molecules,38and there is scope to optimise the effects of enzymes to produce specific AX product fractions. As39bagasse frequently arises within the context of bioethanol production, integration of AX extraction30with ethanol production could allow economic production of a portfolio of AX products, as has been31demonstrated in principle for AX co-production in a wheat ethanol plant.323334Keywords: sugarcane bagasse, wheat bran, arabinoxylans, bioethanol, biorefinery integration.3637383439AX40UoH41UoL42University of Huddersfield4344444542464247University of York	24		A proof-of-cor	acept project compared extraction of arabinoxylans (AX) from sugarcane bagasse and									
<ul> <li>combinations of feruloyl esterases and a xylanase. Bagasse contains comparable amounts of AX to</li> <li>wheat bran, but with a much lower arabinoxylan substitution on the xylan backbone (A:X ratio of</li> <li>around 0.2 compared with 0.6 for wheat bran), hence offering AX products with distinctive</li> <li>functionality and potential end uses. In the current work, bagasse released its AX more readily than</li> <li>wheat bran, and released a wider range of molecular weights. Use of feruloyl esterase and xylanase</li> <li>enzymes on their own or following alkaline peroxide extraction did not enhance AX release</li> <li>substantially; however, the xylanase appeared to be effective at reducing the size of AX molecules,</li> <li>and there is scope to optimise the effects of enzymes to produce specific AX product fractions. As</li> <li>bagasse frequently arises within the context of bioethanol production, integration of AX extraction</li> <li>with ethanol production could allow economic production of a portfolio of AX products, as has been</li> <li>demonstrated in principle for AX co-production in a wheat ethanol plant.</li> <li><b>Abbreviations</b></li> <li>Abbreviations</li> <li>Abbreviations</li> <li>Atabinoxylan</li> <li>UoH</li> <li>University of Huddersfield</li> <li>UoL</li> <li>University of Vork</li> </ul>			•										
2822wheat bran, but with a much lower arabinoxylan substitution on the xylan backbone (A:X ratio of2922wheat bran, but with a much lower arabinoxylan substitution on the xylan backbone (A:X ratio of21around 0.2 compared with 0.6 for wheat bran), hence offering AX products with distinctive24functionality and potential end uses. In the current work, bagasse released its AX more readily than23wheat bran, and released a wider range of molecular weights. Use of feruloyl esterase and xylanase26enzymes on their own or following alkaline peroxide extraction did not enhance AX release37substitution;38substitution of the effects of enzymes to produce specific AX product fractions. As39bagasse frequently arises within the context of bioethanol production, integration of AX extraction30with ethanol production could allow economic production of a portfolio of AX products, as has been41demonstrated in principle for AX co-production in a wheat ethanol plant.4233443445A46374736493740UoH51385239534054415542UoY5642UoY57University of York													
<ul> <li>around 0.2 compared with 0.6 for wheat bran), hence offering AX products with distinctive</li> <li>functionality and potential end uses. In the current work, bagasse released its AX more readily than</li> <li>wheat bran, and released a wider range of molecular weights. Use of feruloyl esterase and xylanase</li> <li>enzymes on their own or following alkaline peroxide extraction did not enhance AX release</li> <li>substantially; however, the xylanase appeared to be effective at reducing the size of AX molecules,</li> <li>and there is scope to optimise the effects of enzymes to produce specific AX product fractions. As</li> <li>bagasse frequently arises within the context of bioethanol production, integration of AX extraction</li> <li>with ethanol production could allow economic production of a portfolio of AX products, as has been</li> <li>demonstrated in principle for AX co-production in a wheat ethanol plant.</li> <li><b>Keywords:</b> sugarcane bagasse, wheat bran, arabinoxylans, bioethanol, biorefinery integration.</li> <li><b>Abbreviations</b></li> <li>AX Arabinoxylan</li> <li>41 UoL University of Huddersfield</li> <li>41 UoL University of Lincoln</li> <li>42 UoY University of York</li> </ul>	28												
3124functionality and potential end uses. In the current work, bagasse released its AX more readily than3225wheat bran, and released a wider range of molecular weights. Use of feruloyl esterase and xylanase3326enzymes on their own or following alkaline peroxide extraction did not enhance AX release3426substantially; however, the xylanase appeared to be effective at reducing the size of AX molecules,3637283728and there is scope to optimise the effects of enzymes to produce specific AX product fractions. As3930with ethanol production could allow economic production of a portfolio of AX products, as has been41314333443345344637473649374040H503851395239534041UoL41UoL41UoL41UoL41UoL425542435455565758595959505050515254555656575758595959595050505152													
<ul> <li>wheat bran, and released a wider range of molecular weights. Use of feruloyl esterase and xylanase</li> <li>enzymes on their own or following alkaline peroxide extraction did not enhance AX release</li> <li>substantially; however, the xylanase appeared to be effective at reducing the size of AX molecules,</li> <li>and there is scope to optimise the effects of enzymes to produce specific AX product fractions. As</li> <li>bagasse frequently arises within the context of bioethanol production, integration of AX extraction</li> <li>with ethanol production could allow economic production of a portfolio of AX products, as has been</li> <li>demonstrated in principle for AX co-production in a wheat ethanol plant.</li> <li>32</li> <li><b>Keywords:</b> sugarcane bagasse, wheat bran, arabinoxylans, bioethanol, biorefinery integration.</li> <li><b>Abbreviations</b></li> <li>Ax</li> <li>Arabinoxylan</li> <li>UoH</li> <li>University of Huddersfield</li> <li>UoL</li> <li>University of York</li> </ul>													
<ul> <li>26 enzymes on their own or following alkaline peroxide extraction did not enhance AX release</li> <li>27 substantially; however, the xylanase appeared to be effective at reducing the size of AX molecules,</li> <li>and there is scope to optimise the effects of enzymes to produce specific AX product fractions. As</li> <li>bagasse frequently arises within the context of bioethanol production, integration of AX extraction</li> <li>with ethanol production could allow economic production of a portfolio of AX products, as has been</li> <li>demonstrated in principle for AX co-production in a wheat ethanol plant.</li> <li>30</li> <li>44</li> <li>45</li> <li>46</li> <li>47</li> <li>48</li> <li>49</li> <li>40</li> <li>40</li> <li>41</li> <li>41</li> <li>44</li> <li>41</li> <li>44</li> <li>45</li> <li>44</li> <li>45</li> <li>44</li> <li>45</li> <li>44</li> <li>45</li> <li>44</li> <li>45</li> <li>45</li> <li>46</li> <li>47</li> <li>48</li> <li>49</li> <li>40</li> <li>40</li> <li>41</li> <li>40</li> <li>41</li> <li>41</li> <li>44</li> <li>45</li> <li>44</li> <li>45</li> <li>44</li> <li>45</li> <li>45</li> <li>46</li> <li>47</li> <li>46</li> <li>47</li> <li>48</li> <li>49</li> <li>40</li> <li>40</li> <li>41</li> <li>41</li> <li>40</li> <li>41</li> <li>41</li> <li>44</li> <li>45</li> <li>44</li> <li>45</li> <li>44</li> <li>45</li> <li>44</li> <li>45</li> <li>45</li> <li>46</li> <li>47</li> <li>46</li> <li>47</li> <li>48</li> <li>49</li> <li>40</li> <li>40</li> <li>41</li> <li>40</li> <li>41</li> <li>45</li> <li>42</li> <li>44</li> <li>44</li> <li>45</li> <li>44</li> <li>45</li> <li>44</li> <li>45</li> <li>45</li> <li>46</li> <li>47</li> <li>47</li> <li>48</li> <li>48</li> <li>49</li> <li>48</li> <li>49</li> <li>49</li> <li>40</li> <li>40</li> <li>41</li> <li>41</li> <li>41</li> <li>42</li> <li>41</li> <li>44</li> <li>45</li> <li>42</li> <li>44</li> <li>44</li> <li>45</li> <li>44</li> <li>45</li> <li>44</li> <li>45</li> <li>44</li> <li>45</li> <li>44</li> <li>45</li> <li>44</li> <li>46</li> <li>47</li> <li>48</li> <li></li></ul>													
<ul> <li>35 27 substantially; however, the xylanase appeared to be effective at reducing the size of AX molecules,</li> <li>36 28 and there is scope to optimise the effects of enzymes to produce specific AX product fractions. As</li> <li>38 29 bagasse frequently arises within the context of bioethanol production, integration of AX extraction</li> <li>30 with ethanol production could allow economic production of a portfolio of AX products, as has been</li> <li>41 demonstrated in principle for AX co-production in a wheat ethanol plant.</li> <li>32 43 33</li> <li>44 33</li> <li>45 34 Keywords: sugarcane bagasse, wheat bran, arabinoxylans, bioethanol, biorefinery integration.</li> <li>46 35</li> <li>47 36</li> <li>48 36</li> <li>49 37 Abbreviations</li> <li>50 38</li> <li>51 39 AX Arabinoxylan</li> <li>53 40 UoH University of Huddersfield</li> <li>54 41 UoL University of Huddersfield</li> <li>56 42 UoY University of York</li> </ul>													
<ul> <li>and there is scope to optimise the effects of enzymes to produce specific AX product fractions. As</li> <li>bagasse frequently arises within the context of bioethanol production, integration of AX extraction</li> <li>with ethanol production could allow economic production of a portfolio of AX products, as has been</li> <li>demonstrated in principle for AX co-production in a wheat ethanol plant.</li> <li>32</li> <li>33</li> <li>44</li> <li>34</li> <li>Keywords: sugarcane bagasse, wheat bran, arabinoxylans, bioethanol, biorefinery integration.</li> <li>46</li> <li>35</li> <li>47</li> <li>36</li> <li>49</li> <li>37</li> <li>Abbreviations</li> <li>38</li> <li>40</li> <li>UoH</li> <li>University of Huddersfield</li> <li>41</li> <li>UoL</li> <li>University of York</li> </ul>													
<ul> <li>bagasse frequently arises within the context of bioethanol production, integration of AX extraction</li> <li>with ethanol production could allow economic production of a portfolio of AX products, as has been</li> <li>demonstrated in principle for AX co-production in a wheat ethanol plant.</li> <li>action</li> <li>action<td></td><td></td><td colspan="10"></td></li></ul>													
<ul> <li>39 30 with ethanol production could allow economic production of a portfolio of AX products, as has been demonstrated in principle for AX co-production in a wheat ethanol plant.</li> <li>32 43 33 444 33 444 33 444 33 444 33 444 33 444 33 444 33 444 33 444 34 444 34 444 34 444 34 444 34 444 34 444 34 444 34 444 34 444 34 444 34 444 34 444 34 444 34 444 34 444 34 444 34 444 34 444 34 444 34 444 34 444 34 444 34 444 34 444 34 444 34 444 34 444 34 444 34 444 34 444 34 444 34 444 34 444 34 444 444 444 444 444 444 444 444 444 444 444 444 444 444 444 444 444 444 444 444 444 444 444 444 444 444 444 444 444 444 444 444 444 444 444 444 444 444 444 444 444 444 444 444 444 444 444 444 444 444 444 444 444 444 444 444 444 444 444 444 444 444 444 444 444 444 444 444 444 444 444 444 444 444 444 444 444 444 444 444 444 444 444 444 444 444 444 444 444 444 444 444 444 444 444 444 444 444 444 444 444 444 444 444 444 444 444 444 444 444 444 444 444 444 444 444 444 444 444 444 444 444 444 444 444 444 444 444 444 444 444 444 444 444 444 444 444 444 444 444 444 444 444 444 444 444 444 444 444 444 444 444 444 444 444 444 444 444 444 444 444 444 444 444 444 444 444 444 444 444 444 444 444 444 444 444 444 444 444 444 444 444 444 444 444 444 444 444 444 444 444 444 444 444 444 444 444 444 444 444 444 444 444 444 444 444 444 444 444 444 444 444 444 444 444 444 444 444 444 444 444 444 444 444 444 444 444 444 444 444 444 444 444 444 444 444 444 444 444 444 444 444 444 444 444 444 444 444 444 444 444 444 444 444 444 444 444 444 444 444 444 444 444 444 444 444 444 444 444 444 444 444 444 444 444 444 444 444 444 444 444 444 444 444 444 444 444 444 444 444 444 444 444 444 444 444 444 444 444 444 444 444 444 444 444 444 444 444 444 444 444 444 444 444 444 444 444 444 444 444 444 444 444 444 444 444 444 444 444 444 444 444 444 444 444 444 444 444 444 444 444 444 444 444 444 444 444 444 444 444 444 444 444 444 444 444 444 444 444 444 444 444 444 444 444 444 444 444 444 444 444 444 444 444 444 444 444 444 444 444 444 444 444 444 444</li></ul>													
<ul> <li>with enhalts production could allow economic production of a portion of AX products, as has been demonstrated in principle for AX co-production in a wheat ethanol plant.</li> <li>32</li> <li>33</li> <li>44</li> <li>33</li> <li>45</li> <li>34</li> <li>Keywords: sugarcane bagasse, wheat bran, arabinoxylans, bioethanol, biorefinery integration.</li> <li>46</li> <li>35</li> <li>47</li> <li>36</li> <li>49</li> <li>37</li> <li>Abbreviations</li> <li>50</li> <li>38</li> <li>51</li> <li>52</li> <li>39</li> <li>AX</li> <li>Arabinoxylan</li> <li>53</li> <li>40</li> <li>41</li> <li>41</li> <li>42</li> <li>41</li> <li>42</li> <li>41</li> <li>44</li> <li>45</li> <li>41</li> <li>44</li> <li>45</li> <li>42</li> <li>44</li> <li>45</li> <li>44</li> <li>45</li> <li>46</li> <li>47</li> <li>48</li> <li>49</li> <li>49</li> <li>40</li> <li>41</li> <li>41</li> <li>42</li> <li>44</li> <li>44</li> <li>45</li> <li>44</li> <li>44</li> <li>45</li> <li>44</li> <li>44</li> <li>45</li> <li>46</li> <li>47</li> <li>48</li> <li>49</li> <li>49</li> <li>40</li> <li>40</li> <li>41</li> <li>41</li> <li>42</li> <li>42</li> <li>43</li> <li>44</li> <li>44</li> <li>45</li> <li>44</li> <li>45</li> <li>46</li> <li>47</li> <li>48</li> <li>49</li> <li>49</li> <li>40</li> <li>41</li> <li>41</li> <li>42</li> <li>43</li> <li>44</li> <li>44</li> <li>45</li> <li>44</li> <li>46</li> <li>47</li> <li>48</li> <li>49</li> <li>49</li> <li>40</li> <li>40</li></ul>													
<ul> <li>32</li> <li>33</li> <li>44</li> <li>33</li> <li>45</li> <li>34</li> <li>48</li> <li>37</li> <li>48</li> <li>37</li> <li>49</li> <li>37</li> <li>40</li> <li>51</li> <li>39</li> <li>47</li> <li>48</li> <li>51</li> <li>52</li> <li>39</li> <li>47</li> <li>48</li> <li>51</li> <li>52</li> <li>41</li> <li>53</li> <li>40</li> <li>41</li> &lt;</ul>													
<ul> <li>43</li> <li>44</li> <li>43</li> <li>44</li> <li>44</li> <li>45</li> <li>46</li> <li>47</li> <li>48</li> <li>49</li> <li>37</li> <li>48</li> <li>49</li> <li>37</li> <li>48</li> <li>50</li> <li>38</li> <li>51</li> <li>39</li> <li>40</li> <li>41</li> <li>42</li> <li>43</li> <li>44</li> &lt;</ul>			demonstrated in principle for AX co-production in a wheat ethanol plant.										
44554534Keywords: sugarcane bagasse, wheat bran, arabinoxylans, bioethanol, biorefinery integration.463547364937Abbreviations50385139AX5239AX40UoHUoHUniversity of Huddersfield5441UoL5642UoY5642UoY													
463547364937Abbreviations50385139AX5239AX5340UoH5441UoL5542UoY5642UoY		33											
473648364937Abbreviations50385139AX5239AX5340UoH5441UoL5542UoY5642UoY		34	Keywords: sugarcane bagasse, wheat bran, arabinoxylans, bioethanol, biorefinery integration.										
48364937Abbreviations50385139AX5239AX5340UoH5441UoL5542UoY5642UoY		35											
4937Abbreviations50385139AX5239AX5340UoH5441UoL5542UoY5642UoY		36											
51505239AXArabinoxylan5340UoHUniversity of Huddersfield5441UoLUniversity of Lincoln5542UoYUniversity of York		37	Abbreviations										
5239AXArabinoxylan5340UoHUniversity of Huddersfield5441UoLUniversity of Lincoln5542UoYUniversity of York		38											
5340UoHUniversity of Huddersfield5441UoLUniversity of Lincoln5542UoYUniversity of York		39	AX	Arabinoxylan									
$\begin{array}{cccc} 55 \\ 56 \end{array} 42 \\ \begin{array}{cccc} 42 \\ \end{array} \\ \begin{array}{c} 001 \\ 010 \\ 010 \\ 010 \\ 010 \\ 010 \\ 010 \\ 010 \\ 010 \\ 010 \\ 010 \\ 010 \\ 010 \\ 010 \\ 010 \\ 010 \\ 010 \\ 010 \\ 010 \\ 010 \\ 010 \\ 010 \\ 010 \\ 010 \\ 010 \\ 010 \\ 010 \\ 010 \\ 010 \\ 010 \\ 010 \\ 010 \\ 010 \\ 010 \\ 010 \\ 010 \\ 010 \\ 010 \\ 010 \\ 010 \\ 010 \\ 010 \\ 010 \\ 010 \\ 010 \\ 010 \\ 010 \\ 010 \\ 010 \\ 010 \\ 010 \\ 010 \\ 010 \\ 010 \\ 010 \\ 010 \\ 010 \\ 010 \\ 010 \\ 010 \\ 010 \\ 010 \\ 010 \\ 010 \\ 010 \\ 010 \\ 010 \\ 010 \\ 010 \\ 010 \\ 010 \\ 010 \\ 010 \\ 010 \\ 010 \\ 010 \\ 010 \\ 010 \\ 010 \\ 010 \\ 010 \\ 010 \\ 010 \\ 010 \\ 010 \\ 010 \\ 010 \\ 010 \\ 010 \\ 010 \\ 010 \\ 010 \\ 010 \\ 010 \\ 010 \\ 010 \\ 010 \\ 010 \\ 010 \\ 010 \\ 010 \\ 010 \\ 010 \\ 010 \\ 010 \\ 010 \\ 010 \\ 010 \\ 010 \\ 010 \\ 010 \\ 010 \\ 010 \\ 010 \\ 010 \\ 010 \\ 010 \\ 010 \\ 010 \\ 010 \\ 010 \\ 010 \\ 010 \\ 010 \\ 010 \\ 010 \\ 010 \\ 010 \\ 010 \\ 010 \\ 010 \\ 010 \\ 010 \\ 010 \\ 010 \\ 010 \\ 010 \\ 010 \\ 010 \\ 010 \\ 010 \\ 010 \\ 010 \\ 010 \\ 010 \\ 010 \\ 010 \\ 010 \\ 010 \\ 010 \\ 010 \\ 010 \\ 010 \\ 010 \\ 010 \\ 010 \\ 010 \\ 010 \\ 010 \\ 010 \\ 010 \\ 010 \\ 010 \\ 010 \\ 010 \\ 010 \\ 010 \\ 010 \\ 010 \\ 010 \\ 010 \\ 010 \\ 010 \\ 010 \\ 010 \\ 010 \\ 010 \\ 010 \\ 010 \\ 010 \\ 010 \\ 010 \\ 010 \\ 010 \\ 010 \\ 010 \\ 010 \\ 010 \\ 010 \\ 010 \\ 010 \\ 010 \\ 010 \\ 010 \\ 010 \\ 010 \\ 010 \\ 010 \\ 010 \\ 010 \\ 010 \\ 010 \\ 010 \\ 010 \\ 010 \\ 010 \\ 010 \\ 010 \\ 010 \\ 010 \\ 010 \\ 010 \\ 010 \\ 010 \\ 010 \\ 010 \\ 010 \\ 010 \\ 010 \\ 010 \\ 010 \\ 010 \\ 010 \\ 010 \\ 010 \\ 010 \\ 010 \\ 010 \\ 010 \\ 010 \\ 010 \\ 010 \\ 010 \\ 010 \\ 010 \\ 010 \\ 010 \\ 010 \\ 010 \\ 010 \\ 010 \\ 010 \\ 010 \\ 010 \\ 010 \\ 010 \\ 010 \\ 010 \\ 010 \\ 010 \\ 010 \\ 010 \\ 010 \\ 010 \\ 010 \\ 010 \\ 010 \\ 010 \\ 010 \\ 010 \\ 010 \\ 010 \\ 010 \\ 010 \\ 010 \\ 010 \\ 010 \\ 010 \\ 010 \\ 010 \\ 010 \\ 010 \\ 010 \\ 010 \\ 010 \\ 010 \\ 010 \\ 010 \\ 010 \\ 010 \\ 010 \\ 010 \\ 010 \\ 010 \\ 010 \\ 010 \\ 010 \\ 010 \\ 010 \\ 010 \\ 010 \\ 010 \\ 010 \\ 010 \\ 010 \\ 010 \\ 010 \\ 010 \\ 010 \\ 010 \\ 010 \\ 010 \\ 010 \\ 010 \\ 010 \\ 010 \\ 010 \\ 010 \\ 010 \\ 010 \\ 010 \\ 010 \\ 010 \\ 010 \\ 010 \\ 010 \\ 010 \\ 010 \\ 010 \\ 010 \\ 010 \\ 010 \\ 010 \\ 010 \\ 010 \\ 010 \\ 010 \\ 010 \\ 010 \\ 010 \\ 010 \\ 010 \\ 010 \\ 0$	53	40	UoH	University of Huddersfield									
56 42 UoY University of York		41	UoL	University of Lincoln									
		42	UoY	University of York									
	57	43	UoStA	University of St Andrews									
58 11 PDC Bioronourables Development Centre		44	BDC										
59 45 LBNet Lignocellulosic Biorefinery Network													
<sup>61</sup> 46 P2PNet Plants to Products Network	61												
62 $47$ CE High													
64			0.										
65													

48	CE-Low	Low cut-off fraction (<10 kDa) following chemical extraction
49	EE-High	High cut-off fraction following enzyme-assisted extraction
50	EE-Low	Low cut-off fraction following enzyme-assisted extraction
51	XYL	β-Xylanase ( <i>C. mixtus,</i> PRO-E0051, Prozomix UK)
52	FE-E0355	Feruloyl esterase (A. cellulolyticus, PRO-E0355, Prozomix UK)
53	FE-E0356	Feruloyl esterase (A. cellulolyticus, PRO-E0356, Prozomix UK)
54		

Declarations of interest: None.

#### Introduction

For a reaction to take place, entities must come together and interact under the right conditions. The interactions leading to the current work arose from a workshop organized in September 2014 by the Lignocellulosic Biorefinery Network (LBNet, https://lb-net.net), a Biotechnology and Biological Sciences Research Council Network in Industrial Biotechnology and Bioenergy (BBSRC NIBB). At this workshop, one of those who eventually formed a consortium asked of another, "If I want to use a source of lignin for a chemical conversion process I have developed, what lignin would make a good source?", to which the other advised "One that already arises naturally within existing biorefineries, such that transportation costs are negated and the infrastructure and integration opportunities are in place to enable the lignin processing to be undertaken economically, and in which the raw material might already be partially degraded through earlier processing, to give more ready access to the lignin." At a later point in the workshop, the participants were asked to write on pieces of paper what we would like to research, and place them on the floor. One of us wrote "Arabinoxylans", based on a long-standing interest in this subject as a promising co-product of ethanol biorefineries, as the ethanol is used to precipitate the arabinoxylans, making the production of AX potentially economically viable in that context [1]. Meanwhile a representative of AB Sugar wrote "Something valuable from sugarcane bagasse (not furfural, we already do that)". Seeing these notes together prompted the idea that arabinoxylans might similarly be extracted from bagasse in an integrated biorefinery producing ethanol from sugarcane, and that the residual bagasse following AX extraction might reveal a suitable source of lignin for further processing. A proof-of-concept project was constructed, to demonstrate the feasibility of AX extraction from sugarcane bagasse, and to examine the residual lignin, following partial deconstruction during the AX extraction process, for its suitability as a feedstock for conversion into a phenolic monomer using an established reaction sequence [2]. A parallel activity studying wheat bran was included, to extend the scope and make the findings more immediately applicable to the UK context (where bioethanol production is largely from wheat). Enzyme enhancement of the AX release, a scale-up component and a techno-economic analysis of AX production were also included in the project, to give a consortium comprising the Universities of Huddersfield, St Andrews, York, Lincoln and Nottingham along with the Biorenewables Development Centre in York (http://www.biorenewables.org/). Later a student project supported by the Plants to Products Network (another BBSRC NIBB, http://www.nibbp2p.org) extended the project by undertaking a bioethanol pinch analysis, following the approaches of Martinez et al. [3], to minimise ethanol usage while producing a range of AX products including arabinoxylan-oligosaccharides (AXOS) [4]. 

This paper describes the proof-of-concept work undertaken to demonstrate AX extraction from sugarcane bagasse and to compare it with extraction from wheat bran in terms of yield, composition

95 and responsiveness of the extraction process to enzyme enhancement. A future paper will describe 96 the investigation of the residual bagasse following AX extraction, in terms of the nature of its lignin 97 and its suitability for further processing, including further integration opportunities with ethanol and 98 butanol.

6 100 Global sugarcane production is around 1.9 billion tonnes per annum 7 8 101 (https://www.statista.com/statistics/249604/sugar-cane-production-worldwide/), resulting in 9 102 around 570 million tonnes wet bagasse or half this amount if dried. Sugarcane bagasse thus 10  $_{11}$  103 represents a major waste stream arising from sugar and alcohol industries, typically containing 12 104 around 40-50% cellulose, 25-35% hemicelluloses (predominantly xylans) and 20-30% lignin [5,6]. A 13 105 focus of previous work has been to deploy feruloyl esterases and xylanases to assist the 14 15 106 saccharification of bagasse to increase recovery of fermentable sugars, by removing the 16 107 hemicelluloses that (to put it simply) link lignin and cellulose, thus increasing accessibility of the 17  $^{+}_{18}$  108 latter to cellulases and hence the release of glucose [7]. A difference in the current work is that the 19 109 intention was not to hydrolyse arabinoxylan hemicelluloses to their constituent sugars, but rather to  $^{20}$  110 release and recover them as intact large AX molecules, in which form they have potential as 21 <sup>--</sup><sub>22</sub> 111 functional food ingredients and non-food products [8,9]. The context of the ethanol biorefinery 23 112 gives scope for AX co-production to be economic as a result of integration with ethanol production 24 113 (used for precipitating the AX), as has been shown previously for AX production from wheat bran in 25  $_{26}$  114 a wheat ethanol biorefinery [1]. Wheat bran typically contains 20-30% AX [10,11], similar to 27 115 bagasse, but with a much higher ratio of arabinose to xylose units; in wheat bran the A:X ratio is 28 116 typically in the range 0.5-0.6 [12,13]), while in sugarcane bagasse it is much lower at around 0.2 29 30 117 typically [14]. This "cleaner" xylan backbone with fewer arabinose substitutions is likely to exhibit <sup>31</sup> 118 different functional properties compared with wheat bran AX, including reduced solubility and <sup>52</sup><sub>33</sub> 119 32 greater susceptibility to enzyme action, as well as effects on viscosity and gel formation, and 34 120 performance in food products or animal feed.

### <sup>35</sup> 121 36 3<sub>7</sub> 122

39 124

40

43

44

47

1

2

3

4 5

99

#### 38 123 **Materials and Methods**

 $_{41}$  125 Sugarcane bagasse (25 kg) and wheat bran (50 kg) were sourced commercially by AB Sugar and 42 126 provided to the project. The bagasse and bran were milled at the Biorenewables Development 127 Centre (BDC) using a Retsch Cutting Mill SM 300 (Retsch GmbH, Germany) with a 2.00 mm screen, 45 128 and AX extraction studies undertaken at the University of Huddersfield (UoH). Proximate analysis <sup>46</sup> 129 and arabinoxylan (AX) content measurements were performed at the University of York (UoY). 48<sup>130</sup> Lignin studies, to be presented in a future paper, were undertaken at the University of St Andrews 49 131 (UoStA). <sup>50</sup> 132

51 133 Figure 1 describes the chemical extraction process using alkaline hydrogen peroxide applied to the 52 53 134 milled wheat bran and sugarcane bagasse, based on the work of Hollmann and Lindhauer [15] and 54 135 Du et al. [16]. The residue material was then subjected to enzyme treatment to see if further 55 <sub>56</sub> 136 release of AX resulted, using selected combinations of  $\beta$ -Xylanase (*C. mixtus*, PRO-E0051, referred to <sup>57</sup> 137 here as XYL) and two types of Feruloyl esterase (A. cellulolyticus, PRO-E0355 and PRO-E0356, 58 138 referred to here as FE-E0355 and FE-E0356) from Prozomix UK. Enzyme-assisted extraction on its 59 60 139 own was also investigated, along with chemical extraction followed by further extraction with buffer <sup>61</sup> 140 solution, and buffer extraction on its own. 62

- 141 63
- 64 65

- 142 In total eight extractions were performed for each feedstock:
- <sup>1</sup> 143 1. Direct buffer extraction (control for all trials, particularly Trials 7-8);
- $\frac{2}{3}$  144 2 Chemical extraction followed by buffer extraction (control for Trials 3-6);
- 4 145 3. Chemical extraction followed by FE-E0355 and XYL;
- <sup>5</sup> 146 4. Chemical extraction followed by FE-E0356 and XYL;
- ${\stackrel{_{\scriptstyle \circ}}{_{\scriptstyle 7}}}$  147 5. Chemical extraction followed by FE-E0355;
- 8 148 6. Chemical extraction followed by FE-E0356;
- $^{9}_{10}$  149 7. Direct enzyme extraction with FE-E0355 and XYL;
- $11^{\circ}$  150 8. Direct enzyme extraction with FE-E0356 and XYL.

13 152 The supernatant following treatment, centrifugation and filtering was separated by ultrafiltration 14 15 153 over a 10 kDa membrane (see below for details). The chemical extraction thus yielded High cut-off 16 154 (CE-High) and Low cut-off (CE-Low) fractions and a pellet of residual material; enzyme extractions 17 18<sup>1</sup>18<sup>1</sup>155 directly on the raw material or on the pellet following chemical extraction similarly yielded High cut-19 156 off (EE-High) and Low cut-off (EE-Low) fractions and a pellet. A single chemical extraction was <sup>20</sup> 157 performed to produce residual material for subsequent enzyme extraction in Trials 3-6; a second 21 22 158 chemical extraction was performed for subsequent buffer extraction (Trial 2).

24 160 For the chemical extraction, 50 g bran or 11 g bagasse (because of the lower bulk density of the 25  $_{26}$  161 latter restricting the amount that could be processed in a bottle) was weighed into a 1 L Duran 27 162 bottle. Foaming is a problem during AX extraction, so 15 drops of anti-foaming agent (Dimeticon 28 163 SILFAR® SE 4, Wacker Chemie AG, Germany) were added, then 400 mL of 2% hydrogen peroxide 29 30 164 (Fisher Scientific UK Limited, analytical grade) was added very slowly, with stirring with a magnetic 31 165 stirrer. 5 more drops of anti-foaming agent were added, followed by the final 100 mL of hydrogen 32 166 peroxide solution. The pH was adjusted to 11.5 with 50% NaOH. The bottle was placed in a 50°C 33 34 167 water bath and the solution stirred for 4 h. The pH was controlled every hour and readjusted to 11.5 <sup>35</sup> 168 if needed. After cooling to room temperature the pH of the mixture was adjusted to 7 with 36 37<sup>3</sup>169 concentrated sulphuric acid. The solution was centrifuged for 15 minutes at 4000 rpm using a 38 170 Beckman GS-6S centrifuge (Beckman Coulter Life Sciences, USA). The supernatant was filtered and 39 171 the remaining solids washed with 150 mL of water, then centrifuged, filtered, washed with 150 mL 40  $_{41}$  172 water and centrifuged again. The final supernatant was filtered and pooled with the previous two. 42 173 The residual solid (the pellet) was placed in the oven to dry overnight at 50°C. 43

44 45 175 The high molecular weight material in the supernatant was concentrated by ultrafiltration using a 46 176 Vivaflow<sup>™</sup> 200 system (Sartorius Stedim Biotech GmbH, Germany) with polyethersulfone 47 <sup>ч</sup>/<sub>48</sub> 177 membranes with a molecular weight cut-off of 10 kDa. (Ultrafiltration would be done as part of a 49 178 commercial process to reduce the amount of ethanol needed subsequently to precipitate the AX <sup>50</sup> 179 [1,15]; in the current work the fractions were not precipitated. The ultrafiltration served to separate 51 52<sup>1</sup> 180 the released AX into larger MW and smaller MW fractions.) Retentate was recycled until the volume 53 181 was reduced to one fifth of the original. The retentate (High cut-off) and permeate (Low cut-off) 54 182 fractions were freeze-dried using a Christ Freeze Dryer Alpha 1-4 LDplus, (Martin Christ 55 <sub>56</sub> 183 Gefriertrocknungsanlagen GmbH, Germany) at -47.8°C and 0.35 mbar. Samples of freeze-dried High 57 184 cut-off and Low cut-off material and oven-dried pellets were sent to UoY for AX analysis (see below). 58 185 Samples of the dried pellet material were also sent to the University of St Andrews (UoStA) for 59 60 186 assessment of its lignin, to be described in a future paper.

61 **187** 

12 151

23 159

- 63 64
- 65

188 For enzyme-assisted extraction trials on raw wheat bran or sugarcane bagasse or on pellets after <sup>1</sup> 189 chemical extraction, material (30 g for the wheat bran and 6 g for the sugarcane bagasse) was <sup>2</sup><sub>3</sub> 190 2 weighed into a 1 L Duran bottle with a magnetic stirrer. 300 mL of a buffer (composed of 107.4 mL 4 191 of 0.2 M disodium phosphate, 42.6 mL of citric acid and 150 mL of water) at pH 6.5 was added, the <sup>5</sup> 192 bottles placed in a 37°C water bath and the pH of the solution readjusted to 6.5 with citric acid when 6  $\frac{1}{7}$  193 the temperature reached 37°C. The different enzymes were added at a level of 10  $\mu$ g/10 g for the 8 194 XYL and FE-E0355 and  $5\mu g/10 g$  for the FE-E0356, and the solution was stirred for 2 h. As above, <sup>9</sup> 195 9 samples were centrifuged, filtered and washed, in this case using 100 mL of water for each washing, 11 196 and the residual solid pellet oven-dried overnight at 50°C. Again the supernatant was passed  $^{12}$  197 through ultrafiltration over 10 kDa and the retentate (High cut-off, EE-H) and permeate (Low cut-off, 13 14<sup>13</sup> 198 EE-L) freeze dried and sent to UoY for analysis along with the oven-dried pellet, with pellet samples 15 **199** also sent to UoStA for lignin analysis. <sup>16</sup> 200

17  $\frac{1}{18}$  201 Due to the limited scope of this small proof-of-concept project, replicate enzyme extractions were 19 202 not performed, the aim being to demonstrate broad effects in relation to AX yields from wheat bran 20 203 and bagasse and the potential effects of enzyme-assisted extraction. Five replicate chemical 21  $_{22}^{-}$  204 extractions were performed, as enzyme extraction Trials 3-6 and buffer Trial 2 each required a 23 205 chemical extraction first, although High and Low cut-off fractions were subsequently produced for 24 206 only two of these (2 and 3), and only these two pellets were sent for lignin analysis. Subsequent 25  $_{26} 207$ similar work with replication has confirmed the broad trends reported here and shown sufficient <sup>27</sup> 208 reproducibility to have confidence in the trends, which are reported and discussed here within the 28 29 **209** limits of the acknowledged lack of replication.

<sup>31</sup> 211 Proximate analysis of the wheat bran and sugar cane bagasse was undertaken as follows:

33<sup>2</sup>212

30 210

32

#### 34 213 Lignin determination: acetyl bromide method

<sup>35</sup> 214 Biomass powder was weighed out (4 mg) into 2 mL tubes. The biomass was heated at 50°C for 3 36 37 215 hours after adding 250 µL of acetyl bromide solution (25% acetyl bromide and 75% glacial acetic acid 38 216 by volume) and vortexing every 15 minutes. After the samples were cooled to room temperature, <sup>39</sup> 217 the contents were transferred into 5 mL volumetric flasks. A further 1 mL of NaOH (2 mol L<sup>-1</sup>) was 40  $_{41}\ 218$ used to rinse the tubes pouring the NaOH into the 5 mL flasks. 175 µL of hydroxylamine HCl (0.5 mol <sup>42</sup> 219  $L^{-1}$ ) was added to the volumetric flasks and, after vortexing, the latter were filled up to 5 mL with 43 <sup>43</sup><sub>44</sub> 220 glacial acetic acid and mixed several times. Finally, in order to measure the 280 nm UV adsorption 45 **221** by spectrophotometer, 100  $\mu$ L of each sample was diluted in 900  $\mu$ L of glacial acetic acid. The <sup>46</sup> 222 amount of lignin was calculated using the following formula: [absorbance/(coefficient pathlength)] · 47 <sup>-</sup><sub>48</sub> 223 [(total volume  $\cdot$  100%)/biomass weight], where coefficient = 15.69, pathlength = 1, total volume = 5, 49 224 biomass weight = 4.

<sup>50</sup> 225

#### 51 <sub>52</sub> 226 Non-cellulosic monosaccharide determination

53 227 Following the method of Fry [17], biomass dry powder (4 mg) was partially hydrolyzed by adding 0.5 54 228 mL of trifluoroacetic acid (TFA, 2 mol  $L^{-1}$ ). Then, the vials were flushed with dry argon, mixed and 55 56 229 heated at 100°C for 4 hours, mixing periodically. The vials were then cooled to room temperature <sup>57</sup> 230 and dried in centrifugal evaporator with fume extraction overnight. The pellets were washed twice 5° 231 58 with 500  $\mu$ L of 2-propanol and vacuum dried. Finally, the samples were resuspended in 200  $\mu$ L of 60 232 deionised water, filtered with 0.45 µm PTFE filters, and analyzed by HPAEC (see below).

- <sup>61</sup> 233 62
- 63 64
- 65

234 It became evident that these hydrolysis conditions were inadequate to release all the AX in the <sup>1</sup> 235 original wheat bran (see below, where the mass balance indicates more AX in the extracted fractions <sup>2</sup><sub>3</sub> 236 than appeared to be present initially in the bran). The wheat bran was therefore hydrolysed under a 4 237 range of conditions, to investigate the effects on AX measurement and to draw conclusions about 238 the most appropriate conditions for AX analysis in wheat bran. The bran samples were hydrolysed in 239 4M TFA (2 mL per 4 mg bran) for 1, 2 and 4 hours, and in 2M (2 mL per 4 mg bran) for 4 and 6 hours 7 8 240 at 120°C. In addition, samples were pretreated in 98% TFA for 1, 2, 4 and 6 hours at room 9 241 temperature, then diluted to 4M and boiled for 1 hour at 120°C.

#### 12 243 Crystalline cellulose

2

5

6

10  $_{11}$  242

13

14

17

21

24 252

25

28

29

38 262

40

43

44

47

51

55

57 276

244 Biomass dry pellets after TFA hydrolysis were washed once with 1.5 mL of water, and twice using 1.5 15 245 mL of acetone. The dried pellets were left to air dry overnight before complete hydrolysis by adding 16 246 90 μL of 72% w/w sulphuric acid, incubating at room temperature for 4 hours. 1.89 mL of water was 18 247 <sup>1</sup>8 subsequently added and the sample was heated for 4 hours at 120°C. The glucose content of the 19 248 supernatant was assessed using the colorimetric Anthrone assay, using a glucose standard curve. <sup>20</sup> 249

22 **250** Analysis of the sugar compositions of the wheat bran and bagasse samples and of fractions and 23 251 residues following the various chemical and enzyme extractions was undertaken as follows:

26 **253** Monosaccharide analysis was performed by high performance anion-exchange chromatography 27 254 (HPAEC) (Dionex IC 2500) on a Dionex Carbopac PA-10 column with integrated amperometry 255 detection [18]. The separated monosaccharides were quantified using external calibration with an 30 256 equimolar mixture of nine monosaccharide standards (arabinose, fucose, galactose, galacturonic <sup>31</sup> 257 acid, glucose, glucuronic acid, mannose, rhamnose, and xylose), which were subjected to TFA 33 **258** hydrolysis in parallel with the samples.

## **Results and Discussion**

<sup>39</sup> 263 Table 1 shows the compositions of the wheat bran and sugarcane bagasse used in the current work. 41 264 The wheat bran had a significant starch content; therefore for the scale-up work undertaken at BDC, 42 265 the wheat bran was washed with water to remove starch prior to extraction, in line with the 266 recommendation of Du et al. [16]. The bagasse had 28% lignin and nearly 20% AX, suggesting it was 45 267 a promising candidate for recovery of both materials. The analytical procedure used indicated 10% <sup>46</sup> 268 lignin in the wheat bran, although subsequent NMR work suggested a much lower lignin content, in <sup>ч</sup>/<sub>48</sub> 269 line with other recent reports that wheat bran contains less lignin than previously thought. These 49 270 results also suggest an AX content of only 8.64% in the wheat bran; this figure is lower than the 20-<sup>50</sup> 271 30% generally expected for wheat bran, and later proved to be incompatible with the mass balance 52 272 for AX recovered in the various fractions and residues, which suggested an AX content in the original 53 **273** material of around 24% (see below). The A:X ratio for the wheat bran was 0.57, and for the bagasse <sup>54</sup> 274 0.21, in line with typical values expected from the literature, and showing the much "cleaner" xylan <sub>56</sub> 275 backbone for the bagasse AX, with fewer arabinose substitutions compared with the wheat AX.

58 277 Tables 2 and 3 report the crude yields, AX concentrations and hence AX yields from 50 g wheat bran 59 60 278 and 11 g sugarcane bagasse, respectively, in the starting materials and in the fractions following the <sup>61</sup> 279 various chemical, enzyme and buffer treatments. The second column in each table is for chemical 62 280 extraction only, showing the data from two replicates, with good agreement. Considering the wheat 63

281 bran results first, chemical extraction of around 50.6 g of bran (moisture content 9.5%) yielded a 1 282 residual dry pellet weighing 29.94 g (averaged from Trials 2 and 3), a High cut-off (CE-High) of 8.21 g, 2 <sup>∠</sup><sub>3</sub> 283 and a Low cut-off (CE-Low) of 4.40 g (total 42.55 g, c.f. about 45 g solids in the original material). 4 284 The AX concentration in the pellet was 35.81% and in the High and Low cut-off fractions was 16.32% 5 285 and 1.25%, respectively. This implies a total amount of AX in the pellet and two fractions of 6 286  $29.94 \times 35.81\% + 8.21 \times 16.32\% + 4.40 \times 1.25\% = 10.72 + 1.34 + 0.06 = 12.12$  g. The mass balance 7 8 287 therefore implies an AX concentration of 12.12/50.6 = 24% in the original wheat bran, higher than 9 288 the 8.64% reported in Table 1, and more in line with the expected AX content of wheat bran, 10 11 289 suggesting that the 8.64% figure is erroneous.

13 291 It is well known that the appropriate hydrolysis conditions for this sort of analysis depend on the 14 15 292 nature of the sample, with different samples requiring different combinations of time, temperature <sup>16</sup> 293 and acidity to get an optimum balance between release and degradation of monosaccharides <sup>1</sup>/<sub>18</sub> 294 17 [19,20]. The bran sample was therefore reanalysed under a range of hydrolysis conditions as 19 295 described above. Figure 2 shows the AX contents calculated for each of the hydrolysis regimes. <sup>20</sup> 296 Under similar conditions to the original analysis (2M for 4 hours, but at a higher temperature, 21 22 **297** 120°C), the measurement was similar at 8.79%, while 2M for 6 hours released more AX to give 23 **298** 14.04%. 4M for 1 or 2 hours released even more (18.58-19.71%), but 4M for 4 hours appears to give <sup>24</sup> 299 substantial degradation and a final measurement of only 5.50%. Pretreatment in concentrated acid 25  $_{26} 300$ appeared effective at releasing more AX for effective hydrolysis, giving measurements of around 27 301 26.7% after 1 or 2 hours of pretreatment, decreasing to 22.8 and 20.6% after 4 and 6 hours, 28 302 suggesting degradation at the high acid concentration despite the low temperature. Overall, these 29 30 303 results demonstrate that an AX content of around 24%, as implied by the mass balance, is plausible, 31 304 but that measuring the AX content of raw wheat bran requires different hydrolysis conditions 32 33 **305** 32 compared to extracts or the residual pellet following extraction.

<sup>35</sup> **307** Thus, of a total of around 12 g AX in the original 50 sample, 1.4 g or 11.5% was released by the 36 37 **308** alkaline hydrogen peroxide extraction process. This is much lower than the recoveries of 46-50% 38 **309** reported by Hollmann and Lindhauer [15] and Du et al. [16] for alkali-extracted AX from wheat bran <sup>39</sup> 310 using similar conditions. In those studies the wheat bran was boiled in 70% ethanol at 80°C for 4 40 41 311 hours prior to alkaline H<sub>2</sub>O<sub>2</sub> treatment, which Hollmann and Lindhauer [15] advised was necessary to 42 312 achieve high yields; this step was omitted in the current work (for safety and cost reasons in relation 43 313 to the planned scale-up work, and because related unpublished work from our labs on extraction 44 45 314 from maize meal had found that this step was not needed, as also confirmed by work from Doner <sup>46</sup> 315 and Hicks [21] on AX extraction from maize fibre). The omission of this ethanol boiling step is 47 316 possibly the reason for the lower yields than in this previously reported work. 48

<sup>50</sup> 318 Considering the sugarcane bagasse results, chemical extraction of around 11.5 g of bagasse 51 52 **319** (moisture content 9.3%) yielded a residual dry pellet weighing 5.43 g (averaged from Trials 2 and 3), 53 **320** a High cut-off (CE-High) of 3.11 g, and a Low cut-off (CE-Low) of 8.70 g. The total appears to be 54 321 17.34 g, c.f. about 10.5 g solids in the original material; the mass balance does not give good 55 <sub>56</sub> 322 agreement in this case. This is probably because the Low cut-off was extrapolated from the solids 57 **323** left after freeze-drying dilute samples (and the freeze-dried samples may not have been completely 58 324 dry), such that the 8.70 g figure is not accurate, while overall the mass balance from just 11 g of 59 60 325 bagasse is inherently less accurate than that from 50 g wheat bran, and the contribution from salts 61 326 formed on neutralisation relatively greater. 62

63 64

327

12 **290** 

34 306

49 317

328 The AX concentration in the pellet was 14.02% (averaged from Trials 2 and 3, although higher in <sup>1</sup> 329 Trials 4-6) and in the High and Low cut-off fractions was 23.64% and 7.23%, respectively. This 2 330 implies a total amount of AX in the pellet and two fractions of 5.53×14.02% + 3.11×23.64% + 3 4 331 8.70×7.23% = 0.775 + 0.735 + 0.629 = 2.139 g, compared with 11.54×19.58% = 2.260 g of AX in the 5 332 original sample. This mass balance appears reasonable, although the uncertainty over the Low cut-6 333 off contribution is acknowledged. In this case it appears that the AX left in the pellet (assuming this 7 8 334 to be a more accurate figure) is about one-third of the AX in the original material (0.775/2.25 = 34%), 9 335 implying nearly two-thirds has been released, compared with only 11.5% for the wheat bran. This 10  $_{11} 336$ suggests sugarcane bagasse may be very amenable to AX extraction, as it appears to yield its AX 12 337 more readily than wheat bran. The readiness of the bagasse to release its AX compared with wheat 13 338 bran suggests the expensive and hazardous ethanol boiling step advised by Hollmann and Lindhauer 14 15 **339** [15] for wheat bran may not be needed in a bagasse-based AX extraction process. As noted above, 16 340 Doner and Hicks [21] advised that dewaxing with toluene-ethanol was unnecessary for AX extraction 17  $^{+}_{18}$  341 from maize fibre.

<sup>20</sup> 343 Figure 3 shows the crude yields of High and Low cut-off material following the various wheat bran 21 22 344 extractions, the AX concentrations in the fractions and hence the absolute yields of AX in each 23 345 fraction. Trial 1 shows the recovery of High and Low fractions from just extraction with Buffer. 24 346 Clearly, while guite a lot of small molecular weight material (<10 kDa) was recovered in the Low cut-25 26 347 off fraction, it contained very little AX, while some high MW AX was extracted just with the use of 27 348 Buffer. Chemical extraction is shown in Trials 2 and 3, with good agreement, showing roughly twice 28 349 as much High cut-off material as Low was recovered, but that the latter contained very little AX, such 29 30 350 that the majority of the recovered AX was in the High cut-off fraction, giving a yield of around 2.6% 31 351 compared with only 0.62% with Buffer. Thus chemical extraction using alkaline hydrogen peroxide 32 32 33 352 was somewhat successful at releasing high MW AX from wheat bran. Further extraction with Buffer 34 353 (Trial 2) recovered a little more high MW AX. <sup>35</sup> 354

36 37 **355** Turning to Trials 7 and 8, use of FEA enzymes in combination with XYL appeared to enhance release 38 356 of AX a little compared with just Buffer, but not substantially. Trials 3-7 taken together indicate that <sup>39</sup> 357 enzyme treatment following chemical extraction was able to release a little more AX, with the 40 <sub>41</sub> 358 balance changing towards low MW material when the xylanase was included. This makes sense, 42 **359** although the absence of any detectable AX in the fractions from Trial 6 is unexpected. However, in 43 360 general the enzymes did not dramatically enhance the further extraction of AX, and it is not possible 44 45 361 to infer any meaningful differences in the performance of the different enzyme combinations. <sup>46</sup> 362

47 363 Figure 4 shows the equivalent results for sugarcane bagasse. Clearly the patterns are overall quite 48 49 364 contrasting to those for the wheat bran. Most obviously, from Figure 4(c), the recovery of AX by <sup>50</sup> 365 chemical extraction was much greater than for wheat bran for both High and Low cut-off material, 51 366 with yields of around 6-7% for high MW AX and 5.5% for low MW AX, compared with 2.6% and 0.1%, 52 53 **367** respectively, for wheat bran. Thus the bagasse released its AX much more readily following chemical 54 368 extraction, and released a more balanced profile of AX between large and small MW molecules; this 55 <sub>56</sub> 369 is also apparent in Figure 4(a) which shows much greater crude yields of Low cut-off material than 57 **370** High, in contrast to the yields from wheat bran. A consequence of the ready release of AX under 58 371 chemical extraction is that there is therefore less material for the enzymes subsequently to work on, 59 60 372 hence the subsequent enzyme treatments yield very little extra AX, although again there is evidence  $^{61}$  373 that the presence of the xylanase shifts the balance towards smaller molecules, as expected; this is 62 374 clearer in Figure 5 which presents an expanded view of the Absolute yields, to allow the effects of 63

64 65

375 the enzyme treatments, such as they are, to be seen more clearly. Even on their own, however, 1 376 without prior chemical extraction, the enzymes release little more than Buffer alone (Trials 7-8 c.f. 377 Trial 1), with the extra being entirely small MW material. It is recognised, however, that this small 3 4 378 study did not explore a wider range of enzyme dosages and incubation conditions; it is likely that the 5 379 effects of the enzymes could be enhanced under optimised conditions. 6

8 381 Figure 6 shows the A:X ratios in the various wheat bran and bagasse extracts. In line with the 9 382 starting material and as expected from literature reports, the wheat bran extracts have much higher 10  $_{11}$  383 A:X ratios than those from bagasse. Given the limitations of the work, not much more can be read 12 384 into the fine detail of Figure 6, beyond noting that for the bagasse extracts, the smaller molecular 13 385 weight material (Low cut-off fractions) consistently had lower A:X ratios than the corresponding 14 15 386 larger MW fractions, whereas the wheat-derived AX presents a more mixed picture. It is well 16 387 established that in general different parts of the biomass structure contain AX with different 17 18 **388** molecular weights and A:X ratios, reflective of different botanical functions of AX in different parts of 19 389 the plant [22]. For the bagasse extracts, it appears to be consistently the case that material initially <sup>20</sup> 390 released by whichever means (chemical extraction, enzymes or buffer) has higher A:X ratios than 21 22 **391** material released subsequently via further extraction with buffer or enzymes, again reflecting 23 392 differences in the nature of AX material given up easily compared with that released on further 24 393 processing. The picture is less consistent for the wheat bran extracts, reflecting that the initial 25 26 **394** release was less extensive from the wheat bran than from the bagasse, such that comparisons are 27 395 less dominated by that initial release; for the bagasse, so much was released initially that the 28 396 remaining AX material is understandably quite different, whereas for the wheat bran, so little was 29 30 397 released at all that what was released at any point was similar in structure. The A:X ratios greater 31 398 than 1 for some of the Low cut-off wheat bran fractions (Trials 1 and 2) are probably erroneous, 32 33 **399** arising from errors in measuring very low concentrations of A and X in these samples (see Figure 34 400 2(b)), although some components of wheat outer layers (cross-cells and pericarp) can have A:X <sup>35</sup> 401 ratios great than 1 [22]. 36 37 **402** 

38 403 As noted already, the cleaner xylan chains of bagasse AX would offer somewhat different properties <sup>39</sup> 404 compared to those of wheat AX. This is an important consideration in developing commercial 40  $_{41}$  405 products; the challenge is to understand the functional performance and potential uses of AX 42 406 fractions as affected by molecular weight and A:X ratio, and hence to understand which feedstocks 43 407 and extraction processes are suitable for producing specific fractions. Even then, the likely scenario 44 45 408 is not that specific fractions would be targeted for exclusive production, but rather that processing 46 409 would co-produce a range of AX fractions, each suitable for different end-use applications, including 47 410 small AXOS fractions with prebiotic functionality in food and in animal feed, alongside mid-range and 48 49 411 large molecular weight fractions offering gradations of product functionality in relation to viscosity, <sup>50</sup> 412 gel formation and interaction with other food components [4]. In this respect, commercialisation of 51 413 AX-based products is likely to follow the fractionation paradigm of crude oil cracking, to produce a 52 53 414 range of products and to find markets for each. The use of enzymes would form part of the <sup>54</sup> 415 approach for creating specific fractions with targeted end-uses. 55

<sub>56</sub> 416

2

380 7

57 417 The above observations and comments regarding the results from the current work are made in full 58 418 recognition of the limits of replication and accuracy of the study; nevertheless, the overall patterns 59  $_{60}$  419 are clear, relative to the objectives of the work and the wider commercial context, and lead 61 420 confidently to the following conclusions: 62

63 64 65

- 422 1. Arabinoxylans can be extracted from sugarcane bagasse via similar protocols previously used for  $\frac{1}{2}$  423 wheat bran, yielding AX with a lower A:X ratio than for wheat bran.
- 2 424
   2. Bagasse released its AX more readily than wheat bran, and released a wider range of AX molecules, with a greater proportion of small MW (<10 kDa) molecules. In the current work, around two-thirds of the AX in the bagasse was released by chemical extraction, more or less equally divided between High and Low cut-off material, compared with just 11% of mostly large MW AX initially in the wheat bran.</li>
- 9 429
   3. Within the conditions used, feruloyl esterase and xylanase enzymes had small effects on releasing AX from raw wheat bran or sugarcane bagasse or from residues following chemical extraction, with the xylanase tending to shift the balance from large to small MW molecules.

14 15 433 Following these results, larger scale extractions of AX from bran and bagasse were performed at the 16 434 Biorenewables Development Centre (BDC) using alkaline hydrogen peroxide extraction. Bran was 17  $^{1}_{18}$  435 washed with water prior to extraction to remove the starch. 25 kg of bran and bagasse, in 5 kg 19 436 batches, were subject to chemical extraction, centrifugation, ultrafiltration, ethanol precipitation, <sup>20</sup> 437 recovery and drying. A total of 1250 g of wheat bran extract (5% yield) of 54% purity and 848 g of 21 22 438 bagasse extract (17% yield) at 52% purity were produced, with much of the rest being analysed as 23 **439** glucose, either from residual starch or from cellulose. <sup>24</sup> 440

# 27 442 Conclusions

432

<sup>25</sup> 26 441

<sup>28</sup> 443

29 30 444 The hypotheses that arabinoxylans could be extracted from sugarcane bagasse using similar 31 445 protocols used for wheat bran, and that enzyme treatment might enhance the extraction, were 32 446 investigated in a small proof-of-concept project. Bagasse was shown to be a promising source of AX 33 34 447 in terms of its content (around 20%) and structure (with a low A:X ratio) and the readiness with <sup>35</sup> 448 which it yielded its AX to give a balanced release of both large (>10 kDa) and small (<10 kDa) 36 <sub>37</sub> 449 molecules. Use of feruloyl esterase and xylanase enzymes on their own or following alkaline 38 450 peroxide extraction was not particularly effective at enhancing AX release; however, there was <sup>39</sup> 451 evidence that the xylanase was effective at reducing the size of AX molecules, and there is scope to 40  $_{41}$  452 optimise the action of the enzymes through a more comprehensive study of dosage and incubation 42 453 effects. 43

45455Thus, the metaphorical reactions that arose from the LBNet workshop were successful in46456demonstrating the proof of concept, but the literal reactions in relation to optimising AX extraction474845748457from wheat bran and sugarcane bagasse retain some scope for further enhancement.

<sup>50</sup> 459 As bagasse frequently arises within the context of bioethanol production, integration of AX 51 52 **460** extraction with ethanol production could allow economic production of AX products, as has been 53 **461** demonstrated in principle for AX co-production in a wheat ethanol plant [1]. Further processing of <sup>54</sup> 462 the now lignin-rich residue could give even further opportunities within the biorefinery, both for co-55 <sub>56</sub> 463 production of additional products and for further integration (particularly if the lignin processing 57 464 also involves ethanol). The nature and additional processing of the lignin in the residual fractions 58 465 from the current work were therefore studied further, and will be the topic of a future paper. 59

60 466

454

49 458

44

- 61 **467**
- 63
- 64 65

#### 468 Acknowledgements

1 469 2

6

9

10

13

14 15 479 16 480

17

29

478

470 The authors gratefully acknowledge the funding for "Project POC02\_NOV 14 Campbell" from the 3 4 471 Lignocellulosic Biorefinery Network (LBNet), funded by the Biotechnology and Biological Sciences <sup>5</sup> 472 Research Council (BBSRC). Dr Matthew White and Prof Julian Cooper from AB Sugar are gratefully  $\frac{3}{7}$  473 acknowledged for supporting the project through provision of wheat bran and sugarcane bagasse 8 474 and ongoing guidance throughout the project. Dr Gavin Thomas from the University of York and Dr 475 Maggie Smallwood from BDC are thanked for facilitation of the project during its inception and 11 476 implementation. Alice Tibessart is gratefully acknowledged for performing some of the extraction 12 477 work during her placement visit from Chimie ParisTech.

### References

- $\frac{1}{18}^{481}$ 19 482 N. Misailidis, G.M. Campbell, C. Du, J. Sadhukhan, M. Mustafa, F. Mateos-Salvador, R.M. [1] 20 483 Weightman, Evaluating the feasibility of commercial arabinoxylan production in the context <sup>21</sup> 484 of a wheat biorefinery principally producing ethanol. Part 2. Process simulation and economic <sup>22</sup> 485 analysis, Chem. Eng. Res. Des. 87 (2009). doi:10.1016/j.cherd.2008.12.028.
- 23 24 **486** [2] C.S. Lancefield, O.S. Ojo, F. Tran, N.J. Westwood, Isolation of functionalized phenolic 25 **487** monomers through selective oxidation and CO bond cleavage of the  $\beta$ -O-4 linkages in Lignin, 26 488 Angew. Chemie - Int. Ed. (2015). doi:10.1002/anie.201409408.
- <sup>27</sup> 489 [3] E. Martinez-Hernandez, J. Sadhukhan, G.M. Campbell, Integration of bioethanol as an in-<sup>28</sup> 490 process material in biorefineries using mass pinch analysis, Appl. Energy. 104 (2013). <sub>30</sub> 491 doi:10.1016/j.apenergy.2012.11.054.
- <sub>31</sub> 492 E. Martinez-Hernandez, A. Tibessart, G.M. Campbell, Conceptual design of integrated [4] 32 **493** production of arabinoxylan products using bioethanol pinch analysis, Food Bioprod. Process. 33 494 (2018). doi:10.1016/j.fbp.2018.08.005.
- <sup>34</sup> 495 [5] Z.C. Geng, J.X. Sun, S.F. Liang, F.Y. Zhang, Y.Y. Zhang, F. Xu, R.C. Sun, Characterization of 35 496 water- and alkali-soluble hemicellulosic polymers from sugarcane bagasse, Int. J. Polym. Anal. 36 <sub>37</sub> 497 Charact. (2006). doi:10.1080/10236660600649095.
- 38 498 P. Feng, R. Jun-Li, X. Feng, B. Jing, P. Pai, S. Run-Cang, Comparative study of hemicelluloses [6] 39 **499** obtained by graded ethanol precipitation from sugarcane bagasse, J. Agric. Food Chem. 57 <sup>40</sup> 500 6305-6317. (2009). doi:10.1021/jf900986b.
- <sup>41</sup> 501 [7] C.M.P. Braga, P. da S. Delabona, D.J. da S. Lima, D.A.A. Paixão, J.G. da C. Pradella, C.S. Farinas, 42 43 **502** Addition of feruloyl esterase and xylanase produced on-site improves sugarcane bagasse  $_{44} 503$ hydrolysis, Bioresour. Technol. (2014). doi:10.1016/j.biortech.2014.07.115.
- 45 **504** M. Aguedo, H.A. Ruiz, A. Richel, Non-alkaline solubilization of arabinoxylans from destarched [8] <sup>46</sup> 505 wheat bran using hydrothermal microwave processing and comparison with the hydrolysis by <sup>47</sup> 506 an endoxylanase, Chem. Eng. Process. Process Intensif. (2015). 48 507 doi:10.1016/j.cep.2015.07.020. 49
- <sub>50</sub> 508 [9] L. Jacquemin, A. Mogni, R. Zeitoun, C. Guinot, C. Sablayrolles, L. Saulnier, P.Y. Pontalier, 51 **509** Performance evaluation of a semi-industrial production process of arabinoxylans from wheat <sup>52</sup> **510** bran, Process Biochem. (2015). doi:10.1016/j.procbio.2015.01.015.
- <sup>53</sup> 511 [10] C. Maes, J.A. Delcour, Alkaline hydrogen peroxide extraction of wheat bran non-starch 54 512 polysaccharides, J. Cereal Sci. (2001). doi:10.1006/jcrs.2001.0377. 55
- <sub>56</sub> 513 [11] C. Maes, J.A. Delcour, Structural characterisation of water-extractable and water-57 514 unextractable arabinoxylans in wheat bran, J. Cereal Sci. 35 (2002) 315–326. 58 515 doi:10.1006/jcrs.2001.0439.
- <sup>59</sup> 516 C.M. Courtin, J.A. Delcour, Arabinoxylans and endoxylanases in wheat flour bread-making, J. [12] <sup>60</sup> 517 Cereal Sci. (2002). doi:10.1006/jcrs.2001.0433. 61
- 62 **518** [13] J.J. Ordaz-Ortiz, L. Saulnier, Structural variability of arabinoxylans from wheat flour. <sub>63</sub> 519 Comparison of water-extractable and xylanase-extractable arabinoxylans, J. Cereal Sci. 42
- 64 65

12

- 520 (2005) 119-125. doi:10.1016/j.jcs.2005.02.004. 1 521 [14] A.P. de Souza, D.C.C. Leite, S. Pattathil, M.G. Hahn, M.S. Buckeridge, Composition and <sup>2</sup> 522 Structure of Sugarcane Cell Wall Polysaccharides: Implications for Second-Generation <sup>3</sup>. 523 Bioethanol Production, Bioenergy Res. 6 (2013) 564–579. doi:10.1007/s12155-012-9268-1. 4 524 [15] J. Hollmann, M.G. Lindhauer, Pilot-scale isolation of glucuronoarabinoxylans from wheat 5 <sub>6</sub> 525 bran, Carbohydr. Polym. (2005). doi:10.1016/j.carbpol.2004.09.015. 7 526 C. Du, G.M. Campbell, N. Misailidis, F. Mateos-Salvador, J. Sadhukhan, M. Mustafa, R.M. [16] 8 527 Weightman, Evaluating the feasibility of commercial arabinoxylan production in the context <sup>9</sup> 528 of a wheat biorefinery principally producing ethanol. Part 1. Experimental studies of 10<sup>10</sup> 529 arabinoxylan extraction from wheat bran, Chem. Eng. Res. Des. 87 (2009) 1232–1238.  $_{12}$  530 doi:10.1016/j.cherd.2008.12.027. 13 531 S.C. Fry, The growing plant cell wall: chemical and metabolic analysis, The Blackburn Press, [17] 14 532 New Jersey, USA, 1988. doi:10.1111/j.1469-8137.2003.00980.x. <sup>15</sup> 533 [18] L. Jones, J.L. Milne, D. Ashford, S.J. McQueen-Mason, Cell wall arabinan is essential for guard <sup>16</sup> 534 cell function, Proc. Natl. Acad. Sci. (2003). doi:10.1073/pnas.1832434100. 17  $_{18}$  535 [19] S. Ranganathan, D.G. Macdonald, N.N. Bakhshi, Kinetic studies of wheat straw hydrolysis 19 536 using sulphuric acid, Can. J. Chem. Eng. 63 (1985) 840–844. doi:10.1002/cjce.5450630521. 20 537 [20] S. Willför, A. Pranovich, T. Tamminen, J. Puls, C. Laine, A. Suurnäkki, B. Saake, K. Uotila, H. 21 538 Simolin, J. Hemming, B. Holmbom, Carbohydrate analysis of plant materials with uronic acid-<sup>22</sup> 539 containing polysaccharides-A comparison between different hydrolysis and subsequent 23 540 chromatographic analytical techniques, Ind. Crops Prod. 29 (2009) 571–580. 24  $_{25}$  541 doi:10.1016/j.indcrop.2008.11.003. 26 542 L.W. Doner, K.B. Hicks, Isolation of hemicellulose from corn fiber by alkaline hydrogen [21] 27 543 peroxide extraction, Cereal Chem. (1997). doi:10.1094/CCHEM.1997.74.2.176. <sup>28</sup> 544 [22] L. Saulnier, P.E. Sado, G. Branlard, G. Charmet, F. Guillon, Wheat arabinoxylans: Exploiting 29 545 variation in amount and composition to develop enhanced varieties, J. Cereal Sci. 46 (2007) 30 <sub>31</sub> 546 261–281. doi:10.1016/j.jcs.2007.06.014. 32 547 33 34 35 36 37 38 39 40 41 42 43 44 45 46 47 48 49 50 51 52 53 54
- 62 63 64

1			
2			
3			
4			
5	Table 1 Compasitions of wheat h		/due.heede)
6	Table 1. Compositions of wheat b	oran and sugarcane bagasse (%w)	w dry basis).
7		1	
8	Component	Wheat bran	Suga
9 0	Starch	29.8	
	Hemicellulose	16.6	
	Cellulose	21.8	
		10.4	
	Lignin		
	Other	21.2	
	AX (=0.88×(A+X))	8.64	
	A:X ratio	0.57	

Sugarcane bagasse ND 22.1 28.3 22.0 27.6.8 19.58 0.21

	1. Buffer (Control)	2. Chemical + Buffer (Control)	3. Chemical + Enzymes FEA E0355 + XYL E0051	4. Chemical + Enzymes FEA E0356 + XYL 0051	5. Chemical + Enzyme FEA E0355	6. Chemical + Enzyme FEA E0356	7. Enzymes FEA E0355 + XYL E0051	8. Enzymes FEA E0356 + XY E0051
Initial bran (g)	30.34	50.73	50.20	50.47 <sup>c</sup>	50.47 <sup>c</sup>	50.47°	30.61	30.47
AX concentration (%) <sup>a</sup>	8.64	8.64	8.64	8.64	8.64	8.64	8.64	8.64
AX amount (g) <sup>a</sup>	2.62	4.38	4.34	4.36	4.36	4.36	2.64	2.63
CE Pellet (g)		30.29	29.58	29.21	29.54	30.27		
AX concentration (%)		34.05	38.50	33.67	36.98	35.87		
AX amount in CE pellet (g)		10.31	11.39	9.84	10.92	10.86		
CE High (g)		8.11	8.31					
AX concentration (%)		16.43	16.21					
AX amount in CE High (g)		1.33	1.35					
Absolute yield (%)		2.63	2.68					
CE Low (g)		3.84	4.97					
AX concentration (%)		1.75	0.74					
AX amount in CE Low (g)		0.067	0.037					
Absolute yield (%)		0.13	0.07					
EE Pellet (g)	14.63 <sup>b</sup>	16.02	15.28	15.04	14.10	15.06	15.88	15.71
AX concentration (%)	31.00	38.19	35.82	31.21	35.74	22.61	36.07	31.85
AX amount in EE pellet (g)	4.54	6.12	5.47	4.69	5.04	3.41	5.73	5.00
Absolute yield (%)	14.95	12.06	10.90	9.30	9.99	6.75	18.71	16.42
EE High (g)	1.81	2.00	1.21	1.32	1.62	2.23	2.69	3.36
AX concentration (%)	10.42	12.2	21.25	19.46	23.23	0.00	8.43	5.22
AX amount in EE High (g)	0.19	0.24	0.26	0.26	0.38	0.00	0.23	0.18
Absolute yield (%)	0.62	0.48	0.51	0.51	0.75	0.00	0.74	0.58
EE Low (g)	4.78	0.97	3.20	2.64	3.20	1.95	4.93	4.97
AX concentration (%)	1.15	0.29	13.47	11.83	0.47	0.21	3.72	2.70
AX amount in EE Low (g)	0.05	0.00	0.43	0.31	0.02	0.00	0.18	0.13
Absolute yield (%)	0.18	0.01	0.86	0.62	0.03	0.01	0.60	0.44

a. The data reported for AX concentration and amount in the bran appear to be erroneous, as they indicate less AX in the raw material than in the residual pellet; a starting concentration of 24% is more in line with the mass balance and with the expected AX content of wheat bran.

b. The results for the pellet and high- and low-cutoff fractions following just buffer extraction are reported in these EE rows, but these are not to be understood as having undergone enzyme treatment. 

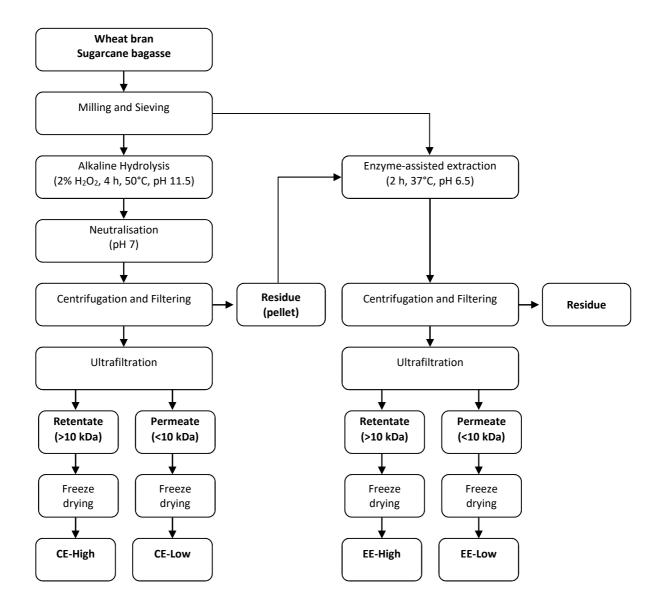
c. Initial weights averaged from Trials 2 and 3.

	1. Buffer (Control)	2. Chemical + Buffer (Control)	3. Chemical + Enzymes FEA E0355 + XYL E0051	4. Chemical + Enzymes FEA E0356 + XYL 0051	5. Chemical + Enzyme FEA E0355	6. Chemical + Enzyme FEA E0356	7. Enzymes FEA E0355 + XYL E0051	8. Enzymes FEA E0356 + XY E0051
Initial bran (g)	6.34	11.31	11.76	11.54 <sup>b</sup>	11.54 <sup>b</sup>	11.54 <sup>b</sup>	6.29	6.15
AX concentration (%)	19.54	19.54	19.54	19.54	19.54	19.54	19.54	19.54
AX amount (g)	1.24	2.21	2.30	2.25	2.25	2.25	1.23	1.20
CE Pellet (g)		5.37	5.48	5.68	5.36	5.39		
AX concentration (%)		14.56	13.47	16.06	20.52	17.75		
AX amount in CE pellet (g)		0.78	0.74	0.91	1.10	0.96		
CE High (g)		2.91	3.30					
AX concentration (%)		23.23	24.05					
AX amount in CE High (g)		0.68	0.79					
Absolute yield (%)		5.98	6.75					
CE Low (g)		7.97	9.43					
AX concentration (%)		7.49	6.97					
AX amount in CE Low (g)		0.60	0.66					
Absolute yield (%)		5.28	5.59					
EE Pellet (g)	3.36ª	4.12	3.94	4.25	4.23	4.18	3.54	3.93
AX concentration (%)	29.81	17.37	18.42	15.95	17.07	21.25	23.84	25.95
AX amount in EE pellet (g)	1.00	0.72	0.73	0.68	0.72	0.89	0.84	1.02
Absolute yield (%)	15.80	6.33	6.17	5.88	6.26	7.70	13.42	16.58
EE High (g)	1.00	1.17	0.96	1.00	1.12	1.02	0.92	0.97
AX concentration (%)	3.86	5.05	4.56	2.82	3.88	5.26	4.17	3.72
AX amount in EE High (g)	0.039	0.06	0.04	0.03	0.04	0.05	0.04	0.04
Absolute yield (%)	0.61	0.52	0.37	0.24	0.38	0.46	0.61	0.59
EE Low (g)	3.01	3.04	3.13	3.06	2.97	3.36	2.78	2.94
AX concentration (%)	1.44	0.44	0.85	1.10	0.46	0.66	2.25	1.86
AX amount in EE Low (g)	0.043	0.01	0.03	0.03	0.01	0.02	0.06	0.05
Absolute yield (%)	0.68	0.12	0.23	0.29	0.12	0.19	1.00	0.89

a. The results for the pellet and high- and low-cutoff fractions following just buffer extraction are reported in these EE rows, but these are not to be understood as having undergone enzyme treatment.

b. Initial weights averaged from Trials 2 and 3. 

Figure 1. Procedure for chemical extraction of AX from wheat bran or sugarcane bagasse, yielding High cut-off (CE-High) and Low cut-off (CE-Low) fractions and a residual pellet; and procedure for further enzyme treatment of the pellet to yield further High (EE-High) and Low (EE-Low) cut-off fractions.



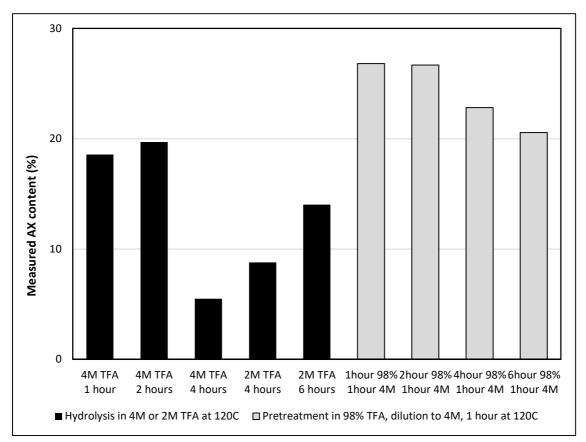
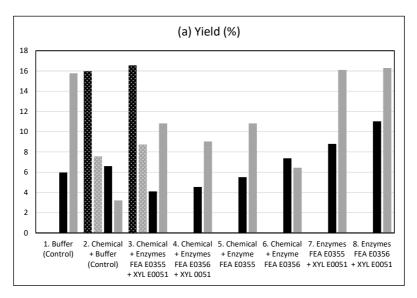
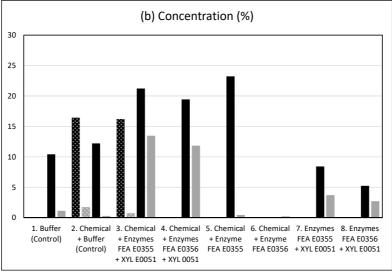


Figure 2. Measurement of arabinoxylan content in wheat bran following different hydrolysis conditions.

Figure 3. (a) Yield, (b) Concentration and (c) Absolute Yield in fractions following arabinoxylan extraction from wheat bran.





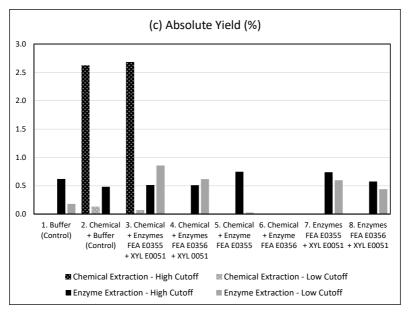
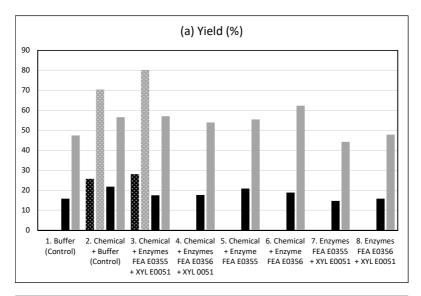
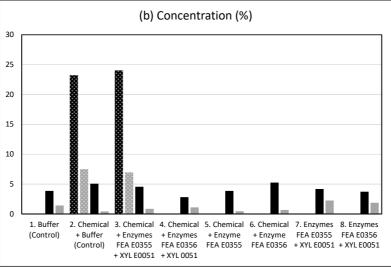
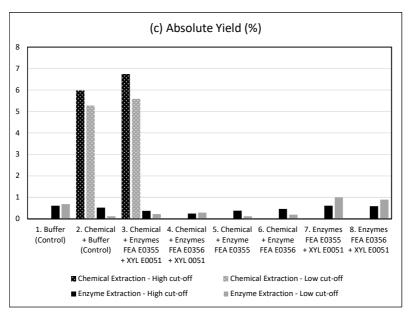


Figure 4. (a) Yield, (b) Concentration and (c) Absolute Yield in fractions following arabinoxylan extraction from sugarcane bagasse.







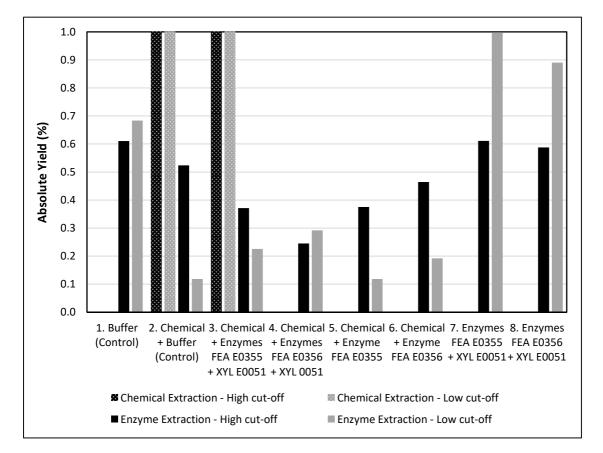


Figure 5. Expanded view of Absolute Yields in fractions following arabinoxylan extraction from sugarcane bagasse under various chemical and enzyme treatments.

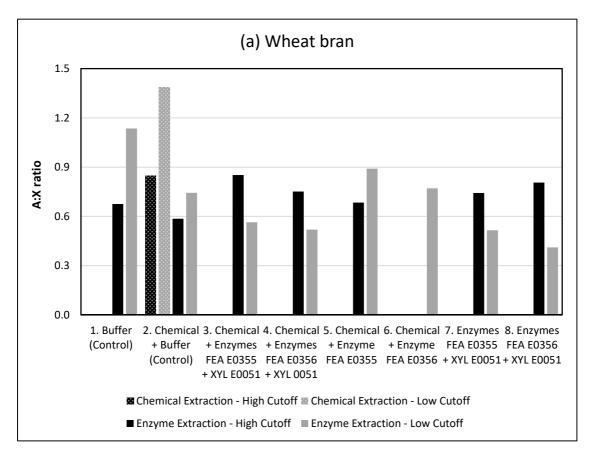


Figure 6. Arabinose:Xylose ratios in fractions following arabinoxylan extraction from (a) wheat bran and (b) sugarcane bagasse.

