

This is a repository copy of *Enantioseparation of flurbiprofen enantiomers using chiral ionic liquids by liquid-liquid extraction*.

White Rose Research Online URL for this paper: <u>https://eprints.whiterose.ac.uk/146714/</u>

Version: Accepted Version

Article:

Cui, X, Ding, Q, Shan, R-N et al. (2 more authors) (2019) Enantioseparation of flurbiprofen enantiomers using chiral ionic liquids by liquid-liquid extraction. Chirality, 31 (6). pp. 457-467. ISSN 0899-0042

https://doi.org/10.1002/chir.23071

© 2019 Wiley Periodicals, Inc. This is the peer reviewed version of the following article: Cui, X, Ding, Q, Shan, R-N, He, C-H, Wu, K-J. Enantioseparation of flurbiprofen enantiomers using chiral ionic liquids by liquid-liquid extraction. Chirality. 2019; 31: 457– 467, which has been published in final form at https://doi.org/10.1002/chir.23071. This article may be used for non-commercial purposes in accordance with Wiley Terms and Conditions for Self-Archiving. Uploaded in accordance with the publisher's self-archiving policy.

Reuse

Items deposited in White Rose Research Online are protected by copyright, with all rights reserved unless indicated otherwise. They may be downloaded and/or printed for private study, or other acts as permitted by national copyright laws. The publisher or other rights holders may allow further reproduction and re-use of the full text version. This is indicated by the licence information on the White Rose Research Online record for the item.

Takedown

If you consider content in White Rose Research Online to be in breach of UK law, please notify us by emailing eprints@whiterose.ac.uk including the URL of the record and the reason for the withdrawal request.



eprints@whiterose.ac.uk https://eprints.whiterose.ac.uk/

Enantioseparation of Flurbiprofen Enantiomers Using Chiral Ionic Liquids by Liquid-Liquid Extraction

Xing Cui^[a,b], Qi Ding^[a,b], Ruo-Ni Shan^[a,b], Chao-Hong He*^[a,b], Ke-Jun Wu*^[c]

Abstract

Flurbiprofen is a kind of non-steroidal anti-inflammatory drug which has been widely used in clinic for treatment of rheumatoid arthritis and osteoarthritis. It has been reported that S-flurbiprofen shows good performance on clinic anti-inflammatory treatment, while R-enantiomer almost has no pharmacological activities. It has important practical values to obtain optically pure S-flurbiprofen. In this work, chiral ionic liquids which have good structural designability and chiral recognize ability were selected as the extraction selector by the assistance of quantum chemistry calculations. The distribution behaviors of flurbiprofen enantiomers were investigated in the extraction system, which composed of organic solvent and aqueous phase containing chiral ionic liquid. The results show that maximum enantioselectivity up to 1.20 was attained at pH 2.0, 25 °C using 1,2-dichloroethane as organic solvent, 1-butyl-3-methylimidazole Ltryptophan ([Bmim][L-trp]) as chiral selector. The racemic flurbiprofen initial concentration was 0.2 mmol·L⁻¹ and [Bmim][L-trp] concentration 0.02 mol·L⁻¹. was Furthermore, the recycle of chiral ionic liquids has been achieved by reverse extraction process of the aqueous phase with chiral selector, which is significant for industrial application of chiral ionic liquids and scale-up of Key word: flurbiprofen; chiral separation; liquid-liquid extraction; amino acid ionic liquid; reverse extraction

1. Introduction

Flurbiprofen, namely (±)-2-(2-fluoro-4-biphenyl)-propionic acid, is a commonly used non-steroidal anti-inflammatory drug in clinic. It is one of the most effective drugs in this kind, better than aspirin and ibuprofen in anti-inflammatory and analgesic effects. It is mainly used for the treatment of rheumatoid arthritis, osteoarthritis and other diseases as a chiral compound (Figure 1).^{1,2} Its S enantiomer has less side effects, smaller dosage requirement and higher pharmacological activity compared with its racemate, while its R enantiomer has little therapeutic effect and presents some toxic side effects to the human body.^{3,4} In recent research, it has been found that the R enantiomer has a certain therapeutic effect on Helmer's disease, inhibiting tumor growth and reduction of neuropathic pain.⁵⁻¹¹ However, at present, flurbiprofen is mainly produced and used as racemate. So it is significant to obtain pure enantiomers of flurbiprofen.

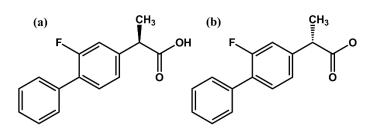


FIGURE 1 The chemical structures of flurbiprofen enantiomers. (a) S-flurbiprofen, (b) R-flurbiprofen.

Now, the artificial monomeric enantiomers of chiral drug are mainly obtained through asymmetric chemical synthesis and racemic mixture resolution. Asymmetric chemical synthesis usually requires more complex synthetic process and higher cost, which is not conducive to industrial production.¹²⁻¹⁴ Nevertheless, the resolution of the racemate is relatively simple and it is possible to obtain two enantiomers simultaneously, which need to be considered.^{15,16} Most of the resolution methods, such as crystallization, ¹⁷⁻¹⁹ kinetic resolution method, ²⁰⁻²² chromatographic resolution method, ²³ membrane separation method, ²⁴ etc., are difficult to achieve industrialization due to low capacity and narrow

application range. Chromatography and electrochemical methods are mainly used for the analysis of enantiomers, currently.²⁵⁻²⁷ However, chiral liquid-liquid extraction which applies the liquidliquid extraction technology to racemate separation is the most prospective method to scale-up because of low energy consumption, simple equipment requirements and mild operating conditions.^{16,28-33} Tang et al.³⁴ reported enantioselective partitioning of flurbiprofen enantiomers in a biphasic recognition chiral extraction (BRCE) system combining a hydrophobic Ltartrate in organic phase and hydrophilic-cyclodextrin derivative in aqueous phase, which preferentially recognize R-enantiomer and S-enantiomer, respectively. In these biphasic resolutions, the influence of the concentrations of the extractants and flurbiprofen enantiomers, the types of organic solvents and extractants, pH and temperature on the biphasic recognition process have been investigated and the enantioselectivity is 1.24 in optimized condition at 25 °C. Chen et al.35 also developed a method using aqueous two-phase extraction (ATPE) coupled with biphasic recognition chiral extraction to separate flurbiprofen by L-dioctyl tartrate and L-tryptophan and achieved good separation effect. But because of the more complex separation system, longer phase separation time and the use of a certain amount of salts (NH₄SO₄) as addictive, the extraction process is not beneficial to subsequent drug separation and the recycled utilization of extractants, which should be mainly considered and improved.

In general, the selection of high enantioselectivity chiral selector is the key step of the flurbiprofen enantiomer resolution technology by liquid-liquid extraction.³⁶ Ionic liquids which are composed of organic cations and inorganic or organic anions, have been extensively applied to electrochemical, chemical catalysis, gas absorption, extraction separation and other aspects recently, based on their negligible vapor pressure, good thermal stability, and adjustable structure.³⁷⁻³⁹ Chiral ionic liquid (CIL) which has chiral center in the molecular structure, with the general characteristics of chiral molecules, is an important subclass of ionic liquids with good chiral recognition ability. Recently, the related studies about chiral ionic liquids applied in [a] Institute of Zhejiang University-Quzhou, Quzhou, 324000, China

[b] Zhejiang Provincial Key Laboratory of Advanced Chemical Engineering Manufacture Technology, College of Chemical and Biological Engineering, Zhejiang University, Hangzhou, 310027, China

[c] School of Chemical and Process Engineering, University of Leeds, Leeds LS2 9JT, UK

Corresponding Author

Chao-Hong He, Zhejiang Provincial Key Laboratory of Advanced Chemical Engineering Manufacture Technology, College of Chemical and Biological Engineering, Zhejiang University, Unserboy, China

chemical separation process have sustained grown, especially in enantioseparation extraction aspect.^{30,40-44} So, it is expected that the introduction of the chiral ionic liquid as a chiral selector into the enantioselective liquid-liquid extraction system of flurbiprofen can achieve a better separation effect.

Quantum chemistry calculations has been proved to be a useful tool to investigate the structure-effective relationship, analyze the interaction relation and further predict the distribution behaviors of ionic liquids in the extraction separation process. Recently, we have successfully applied the quantum chemistry calculations for the guidance of chiral ionic liquids selection in the racemic amlodipine extraction system. The extraction system was consistent with the simulation calculation predictions and obtained favorable separation effect.³⁰ Based on this work, the preliminary prediction before the extraction experiment for the optical isomer separation systems by the quantum chemistry calculations is feasible and simple, which should be considered for the flurbiprofen extraction process.

In this work, the distribution behavior of flurbiprofen enantiomers is investigated in the chiral liquid-liquid extraction system, which is composed of organic solvent and the methanol aqueous solution containing chiral ionic liquid as an aqueous chiral extractant. The influence of chiral ionic liquid type was first studied with quantum chemistry calculation method by Gauss 16 (Gaussian) software and further verified by extraction experiments, subsequently. The influences of the organic solvent, the concentration of chiral extractant, the concentration of drug enantiomers, the pH of aqueous phase and the temperature on enantioseparation were also optimized. Moreover, a reverse extraction process was also carried out to separate and recover the aqueous phase with chiral ionic liquid, which is conductive to industrial application of chiral ionic liquids.

2. Materials and Methods

2.1 Materials

Flurbifropfen (racemate, purity > 99%) was purchased from J&K Chemical Co. Ltd. (Beijing, China). The standard reference sample of flurbifropfen (racemate, purity > 99.8%) was purchased from National Institutes for Food and Drug Control (Beijing, China). The R-flurbifropfen enantiomer standard sample (purity > 98%) was purchased from J&K Chemical Co. Ltd. (Beijing, China). 1-Butyl-3-methylimidazolium L-tryptophan ([BMIM][L-trp], 97%), 1butyl-3-methylimidazolium L-phenylalanine ([BMIM][L-phe], 97%), 1-butyl-3-methylimidazolium L-serinate ([BMIM][L-ser], 97%), 1butyl-3-methylimidazolium L-glutamate ([BMIM][L-glu], 97%) was purchased from Chengjie Chemical Co. Ltd (Shanghai, China). The molecular structures of the above chiral ionic liquids are displayed in Figure 2. 1,2-Dichloroethane (AR, 99%), dichloromethane (AR, 99.5%), methanol (HPLC grade, 99.5%) was purchased from Sinopharm Chemical Reagent Co. Ltd (China). n-Octanol (AR, 99%), n-decanol (AR, 98%), ethanol (HPLC grade, 99.8%), phosphoric acid (H₃PO₄, AR, 85%), sodium (NaH₂PO₄, AR. dihydrogenphosphate 99%), disodium hydrogenphosphate (Na₂HPO₄, AR, 99%), trifluoroacetic acid (TFA, HPLC grade, 99.5%) was purchased from Aladdin Reagent Co. Ltd (Shanghai, China). N-hexane(HPLC grade, 95%) was Sigma-Aldrich purchased from Chemical Co. Ltd. H₃PO₄/NaH₂PO₄/Na₂HPO₄ buffer solutions in different pH ranges were prepared by mixing of sodium dihydrogenphosphate, disodium hydrogenphosphate and phosphoric acid solutions (both 0.3 mol/L) in proper proportions, and the pH measurements were performed with a pHs-3C digital pH-meter (LeiCi, Shanghai, China).

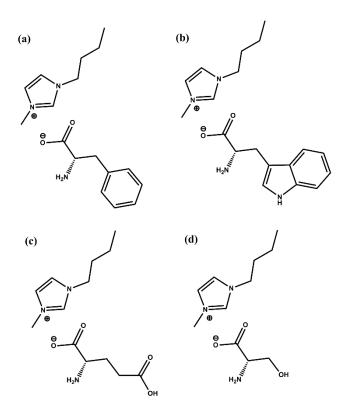


FIGURE 2 The molecular structures of chiral ionic liquids used in this work. (a) [BMIM][L-trp], (b) [BMIM][L-phe], (c) [BMIM][L-glu], (d) [BMIM][L-ser]

2.2 Extraction Experiments

Extraction process

Chiral amino ionic liquid and flurbiprofen racemate dissolved in a certain pH 0.3 mol/L phosphate salt buffer solution. Due to poor solubility of flurbiprofen in water, 10% (v/v) methanol was added to improve its solubility in aqueous phase and it has been reported that the addition of alcohol has no influence on ibuprofen drugs.^{45,46} The aqueous phase was mixed with an equal volume of pure organic solvent as the organic phase and shaken for two hours until the phase equilibrium in a water bath at a fixed temperature. After completing phase separation, a small amount of organic phase was taken to determine the concentration of flurbiprofen enantiomers by HPLC. The concentration of flurbiprofen in aqueous phase can then be calculated with mass subtraction method.

Reverse extraction process

The extracted aqueous phase is collected, mixed with an equal volume of dichloromethane, and shaken at 25 °C for 2 hours to perform the reverse extraction process until phase equilibrium. After setting for a while and phase separation, the reverse extracted aqueous phase is re-used for extraction step to achieve the recovery of the aqueous phase containing the ionic liquid without further separation and purification. The schematic representation of the experimental procedure is shown in Figure 3.

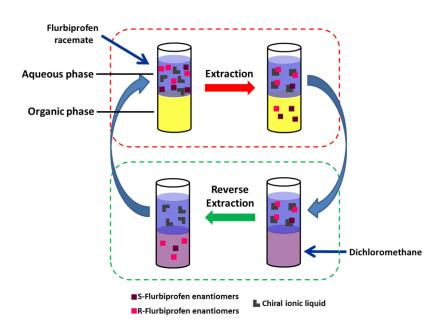


FIGURE 3 Schematic representation of the experimental procedure.

2.3 Analytical Method

The concentration of flurbiprofen enantiomers in organic phase was performed by HPLC using a UV detector (Agilent 1260 Infinity II) at the UV wavelength of 254 nm at 20 °C. The column was CHIRALPAKR IG (5 µm, 4.6 × 250 mm²). The mobile phase was hexane (containing 0.1% trifluoroacetic acid): ethanol (95:5, v/v) at a flow of 1mL·min⁻¹. The inject volume is 20 µL. The retention time of the R-enantiomer is less than that of the S-enantiomer which was verified by the standard R-flurbiprofen enantiomers and the peaks of R-flurbiprofen and S-flurbiprofen enantiomer were completely separated. The standard curves of both Rflurbiprofen (A = 119.05C+138.68, r = 0.9996, where A (mAu·s) is the peak area and C (µg·mL⁻¹) is the enantiomer concentration) and S-flurbiprofen (A = 156.26C-31.41, r = 0.9992) were used to quantify the enantiomers. The detector responses were linear from 10 µg mL⁻¹ to 200.00 µg mL⁻¹ and the detection limit was 0.06 µg·mL⁻¹ for R-flurbiprofen and 0.12 µg·mL⁻¹ for S-flurbiprofen. All the extraction processes were repeated at least three times. The standard uncertainties of measurement are u(T) = 0.1 °C, u(pH) = 0.01. The relative standard uncertainty of enantiomers concentration measurement is u = 0.6%. The reproducibility of distribution coefficient was within 5% and the reproducibility of the calculated enantioselectivity is within ±2%.

2.4 Mechanism

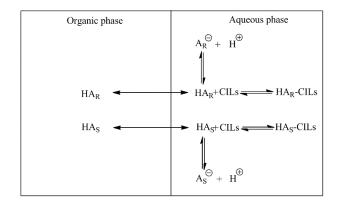


FIGURE 4 The mechanism of flurbiprofen extraction system. HA_R and HA_S represent the R-flurbiprofen and S-flurbiprofen molecules, respectively. A_R^- and A_S^- represent the R-flurbiprofen and S-flurbiprofen ionics, respectively.

The aqueous equilibrium and reaction extraction mechanism is shown in Figure 4. The equilibrium mechanism of the extraction system includes the distribution behaviors of flurbiprofen enantiomer molecules between the two phases, the dissociation equilibrium of flurbiprofen in aqueous phase and the diastereomeric complex equilibrium between the chiral ionic liquids and flurbiprofen enantiomer molecules due to molecular interactions such as hydrogen bond interaction, Van de Waals and electrostatic.

Distribution coefficient (k) and operational enantioselectivity (a) of enantiomers in the equilibrium state are two important parameters to describe the efficiency of the chiral extraction system in this work, which can be calculated from the following equations, respectively.

$$k_{S} = \frac{C_{S,O}}{C_{S,W}} \tag{1}$$

$$k_{R} = \frac{C_{R,O}}{C_{R,W}} \tag{2}$$

$$\alpha = \frac{k_s}{k_R} \tag{3}$$

where $C_{S,O}$ and $C_{S,W}$ represent the concentrations of Sflurbiprofen in organic phase and aqueous phase, respectively; $C_{R,O}$ and $C_{R,W}$ represent the concentrations of R-flurbiprofen in organic phase and aqueous phase, respectively; k_S and k_R are the distribution coefficients of S-flurbiprofen and R-flurbiprofen; α is the operational enantioselectivity, while the intrinsic enantioselectivity (α_{int}) is the ratio of the complexation constants, which is the upper limit of α .

3. Result and Discussion

3.1 Quantum chemistry calculation details

Quantum chemistry calculations in this work were performed with Gaussian 16 software. The density functional theory (DFT) and hybrid Becke 3-LeeYang-Parr (B3LYP) exchange-correlation functional with 6–31++G(d,p) basis set were applied to explore the proper geometries without any symmetry constraints. All of the optimizations were performed in vacuo and all optimized initial geometries were locally optimum on the potential energy surface verified by vibrational frequency calculations. Similar simulation process can be found in our previous work.³⁰ In brief, firstly, the molecular conformations of S-flurbiprofen, R-flurbiprofen, the anion and cation of chiral ionic liquids were optimized under B3LYP/6-31++G(d,p) level on the basis of the reported conformations⁴⁷⁻⁴⁹ and selected by their chemical molecular potential energy. Then, the optimization ion pair geometries of chiral ionic liquids were studied by placing the anion and cation in different relative adjacent positions to form different initial geometries, which referred to the electrostatic distribution of optimized individual molecular structure, and optimizing respectively. The geometry with the lowest potential energy was chosen as the optimum conformation. The complexes of chiral ionic liquids and flurbiprofen enantiomers were optimized through similar procedures of ion pairs to obtain the global optimum. [Bmim][L-trp] in this work was chosen as a representative for brief description. The optimized geometries of the diastereomeric complex formed by [Bmim][L-trp] and S-flurbiprofen or Rflurbiprofen at B3LYP/6-31++G(d,p) level are shown in Figure 5. It can be observed that the binding geometries of the two complexes are both affected by C-H...O interactions, distances of which are between 1.5 Å and 3.0 Å, indicating that the chiral recognition ability between [Bmim][L-Trp] and flurbiprofen enantiomers are mainly caused by hydrogen-bonding interactions. Because the number of hydrogen bonds is three in R-flurbiprofen-[Bmim][L-trp] complexion and two in S-flurbiprofen-[Bmim][L-trp] complexion, the former complexion is more stable than the latter.

Subsequently, the complexation energy between chiral ionic liquids and flurbiprofen enantiomers were calculated by Gaussian 16 and corrected by basis set superposition errors (BSSE) and zero-point energies (ZPE). The complexation energies difference $(\Box E)$ of the two optimization geometry was also calculated. The analogous simulation and calculation processes of three other extraction systems containing different chiral ionic liquids were also investigated and the results are shown in Table 1, where $\Box E_R$ and $\Box E_S$ represent for the complexation energy of chiral ionic liquid with R-flurbiprofen and S-flurbiprofen, respectively. □E represents for the energy difference which was calculated by subtracting $\Box E_R$ from $\Box E_S$. It can be seen from Table 1. that the complexation energy of R-flurbiprofen-[Bmim][L-trp] is larger than that of S-flurbiprofen-[Bmim][L-trp], revealing that there exists stronger interaction between R-flurbiprofen and [Bmim][L-trp]. The analogous tendentiousness can be also found in [BMIM][L-glu] and [BMIM][L-phe] extraction system, while [BMIM][L-ser] system exhibits a weak opposite disparity. □ *E* presents the discrepancies of interaction energy between two diastereomers formed by flurbiprofen enantiomers and chiral ionic liquid. The larger absolute value of $\Box E$ often corresponds to higher selectivity referring to our previous work. So we guess that the [Bmim][L-trp] with larger $\Box E$ is the better extractant and focus on it to perform the extraction experiments.

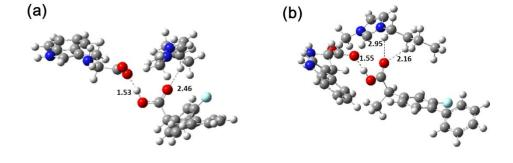


FIGURE 5 Optimazed geometries of S-flurbiprofen-[Bmim][L-trp] and R-flurbiprofen-[Bmim][L-trp] at B3LYP/6-31++G(d,p) level.

TABLE 1 BSSE and ZPE corrected interaction energies calculated on

 B3LYP/6–31++G(d,p) level.

chiral ionic liquid $\triangle E_R$ $\triangle E_S$ $\triangle E$

	(kcal⋅mol ⁻¹)	(kcal⋅mol⁻¹)	(kcal·mol⁻¹)
[BMIM][L-trp]	-23.82	-20.9	2.92
[BMIM][L-glu]	-26.23	-24.6	1.63
[BMIM][L-ser]	-30.08	-31.3	-1.22
[BMIM][L-phe]	-23.55	-20.84	2.71

3.2 Screening of chiral ionic liquids

The 1-butyl-3-methylimidazole was selected as the cation of chiral ionic liquids and the influence of anion was further studied by extraction experiments to verify the quantum chemistry calculation results. Four different kinds of chiral anions including tryptophan, glutamic, phenylalanine and serine determined in the simulation section were used and the results are shown in Table 2. It can be observed that [BMIM][L-glu] existing systems have low enantioselectivety under 1.05 which can't meet the practical application requirements. The lower enantioselectiveties of them correspond to the smaller value of $\Box E$ in the quantum chemistry calculations, referring to previous work.^{30,50} When [BMIM][L-ser] was employed as the extractant, an opposite enantioselectivity was obtained, which validated that its $\Box E_R > \Box E_S$ and $\Box E < 0$. Distribution coefficient of R-flurbiprofen is definitely lower than that of S-flurbiprofen in the extraction systems including [Bmim][L-trp] or [Bmim][L-phe] as chiral selector, indicating that the molecular interaction between [Bmim][L-Trp] and R-flurbiprofen is higher than that of S-flurbiprofen, which accords with the quantum chemistry calculation results. The two systems have higher enantioselectivity and well distribution coefficient, probably due to the similar aromatic ring structure in amino acid anion, corresponding to the high $\Box E$ in simulation calculations. Meanwhile, the overall effect of [Bmim][L-trp] system is slightly better than that of [Bmim][L-phe]. Thus, [Bmim][L-Trp] was selected as the chiral selector for the extraction system of flurbiprofen. The relationship between the energies difference ($\Box E$) of diastereomers pairs and enantioselectivity was displayed in Figure 6. A positive correlation between the differences of complexation energy and enantioselectivities can be found, similar with our previous studies,³⁰ which reveals the guidance meaning of quantum chemistry calculations results for the chiral extraction process.

TABLE 2 The influence of different CILs on distribution coefficient and enantioselectivity^a

chiral ionic liquids	k _R	ks	α
[BMIM][L-trp]	20.69	25.11	1.213
[BMIM][L-glu]	20.46	22.05	1.077
[BMIM][L-ser]	18.80	18.52	0.985
[BMIM][L-phe]	20.23	23.85	1.180

a. the concentration of CILs is 0.02 mol·L⁻¹, the concentration of flurbiprofen is 0.2 mmol·L⁻¹, the organic solvent is 1,2-dichloroethane, pH = 2.0, 25 °C.

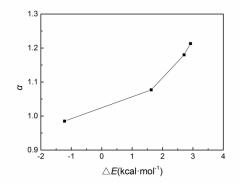


FIGURE 6 The relationship between enantioselectivity and $\Box E$ calculated at B3LYP/6-31++G(d,p) level

3.3 Influence of organic solvents

Several solvents commonly used in chiral extraction process were employed in this work and the influence of different solvents on the distribution behavior of flurbiprofen enantiomers was determined with 0.02 mol·L⁻¹ [Bmim][L-Trp] in aqueous phase at pH 2.0, 25 °C, as shown in Table 3. There is almost no enantioselectivity when n-hexane is used as solvent, and the distribution coefficient is relatively low. When dichloromethane is used as the organic solvent, the enantioselectivity of flurbiprofen enantiomers is 1.21, but the distribution coefficient reach up to around 40, which is too large to extract. However, dichloromethane may be used as the organic solvent in the

reverse extraction step. The extraction selector [Bmim][L-Trp] can slightly dissolve in n-decanol and n-octanol, which causes the decrease of the distribution coefficients of the both enantiomers and an unsatisfactory selectivity. With comprehensive consideration of selectivity and distribution coefficient, 1,2dichloroethane is an appropriate organic solvent which shows high enantioselectivity and proper distribution coefficient, compared with all other hydrophobic organic solvents used in the experiment.

TABLE 3 The influence of solvents on distribution coefficient and enantioselectivity^a

solvents	k _R	k _s	α
dichloroethane	20.03	24.09	1.203
n-hexane	1.152	1.168	1.013
n-decanol	15.48	16.89	1.091
dichloromethane	36.06	42.11	1.167
n-octanol	10.52	10.87	1.033

a. the concentration of [Bmim][L-Trp] is 0.02 mol·L⁻¹, the concentration of flurbiprofen is 0.2 mmol·L⁻¹, pH = 2.0, 25 °C.

3.4 Influence of pH

pH is an important factor that affects the state of flurbiprofen molecules in the aqueous phase to further influence on the distribution behaviors in extraction system. The distribution coefficients and enantioselectivity of flurbiprofen enantiomers were studied in extraction system with aqueous phase containing 0.3 mol·L⁻¹ phosphate salt buffers with pH ranging from 2 to 8. Obviously, it can be seen from Figure 7 that the distribution coefficients of both enantiomers and enantioselectivity were strongly affected by the aqueous phase pH and decreased with the increase of pH sharply.

Since the flurbiprofen is a weak acid drug with the pKa of 4.24, a large amount of flurbiprofen molecules changed into flurbiprofen ions as the pH increases, which caused the increase of the solubility of flurbiprofen in aqueous phase and the significant decrease of distribution coefficient. Meanwhile, the chiral ionic liquids have stronger interaction with the molecular flurbiprofen compared with flurbiprofen ions. The interactions between flurbiprofen enantiomer and the chiral selector decreased as pH increasing, resulting in a decrease of the separation factor. Therefore, the extraction process should be kept at lower pH. During this experiment, the optimal pH of the aqueous phase was fixed on 2.0.

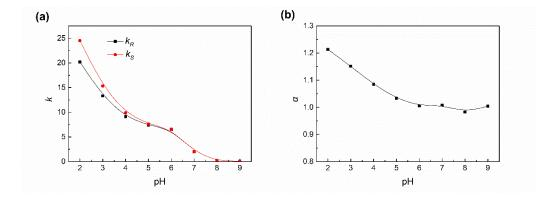


FIGURE 7 The influence of pH on distribution coefficients and enantioselectivity. The concentration of [Bmim][L-Trp] is 0.02 mol·L⁻¹, the concentration of flurbiprofen is 0.2 mmol·L⁻¹, 25 °C.

3.5 Influence of [Bmim][L-Trp] concentration

The effect of concentrations of chiral selector [Bmim][L-Trp] on distribution coefficients and enantioselectivity of flurbiprofen was

investigated at pH 2.0, 25 °C and the result are shown in Figure 8. The distribution coefficients of both enantiomers obviously decreased with the increase of the concentration of [Bmim][L-Trp], because the higher concentration of [Bmim][L-Trp] leads to more guest-host compounds generated between [Bmim][L-Trp] and flurbiprofen molecules which cause higher concentration of flurbiprofen in aqueous phase. k_S is greater than k_R in the whole experimental concentration range, indicating that the interaction strength of R-flurbiprofen is always higher than that of S enantiomer. It can also be seen that enantioselectivity increased

with the concentration of [Bmim][L-Trp] in low [Bmim][L-Trp] concentration range and reach the top at the concentration of [Bmim][L-Trp] 0.02 mol·L⁻¹. With the further increase of [Bmim][L-Trp] concentration, the enantioselectivity shows an opposite tendency, which can be explained by the enhanced non-selective recognition interactions between [Bmim][L-Trp] and flurbiprofen. Besides, it is noted that the concentration of chiral ionic liquids used is much less than that of the traditional extractants such as tartaric ester and β -cyclodextrin derivatives which could contribute to the cost reduction in the industrial application.

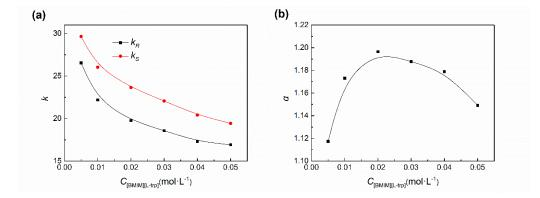


FIGURE 8 The influence of concentration of [Bmim][L-Trp] on distribution coefficients and enantioselectivity. The concentration of flurbiprofen is $0.2 \text{ mmol} \cdot \text{L}^{-1}$, pH = 2.0, 25 °C.

3.6 Influence of flurbiprofen concentration

The initial concentration of flurbiprofen racemates has effect on the concentration of complex formed by chiral selector and flurbiprofen, which can further affect the extraction process. Figure 9 shows the influence of initial flurbiprofen concentration on distribution coefficients and enantioselectivity at the concentration ranging from 0.08 to 0.4 mmol·L⁻¹ (from 20 to 100 μ g·mL⁻¹). Clear tendencies were observed from Figure 9 that the distribution coefficients increased with the initial concentration and the enantioselectivity followed the opposite.

The similar phenomenon were observed by Tang when hydrophilic-cyclodextrin derivative was used as the aqueous

phase extractants.³⁴ That can be explained by that along with the increase of initial concentration, larger amounts of flurbiprofen molecules in aqueous phase are directly extracted into the organic phase without being selected, while the drugs molecules actually interacted with [Bmim][L-Trp] in the aqueous phase is limited, due to the lower solubility of flurbiprofen in aqueous phase. The gradually increase of the flurbiprofen molecules in organic phase causes the rise of distribution coefficients and the existence of more non-selective extraction leads to the decline of enantioselectivity. So the lower initial concentration is beneficial for higher enantioselectivity and 0.2 mmol·L⁻¹ is selected as the suitable concentration in comprehensive consideration of extraction capacity.

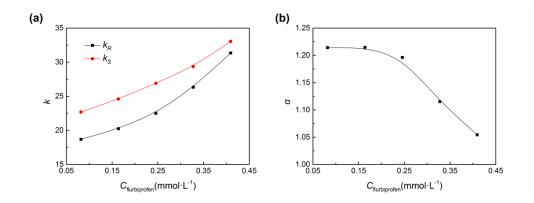


FIGURE 9 The influence of concentration of initial flurbiprofen racemates on distribution coefficients and enantioselectivity. The concentration of [Bmim][L-Trp] is 0.02 mol·L⁻¹, pH = 2.0, 25 °C.

3.7 Influence of temperature

Temperature is an important factor in the liquid-liquid extraction process. In general, lower temperature is preferred to obtain better separation efficiency because both the selector-enantiomer interaction and discrimination ability of the selector for enantiomers usually weaken at a higher temperature.^{28,29,34,51} The conventional chiral drug extraction systems containing chiral selectors, like cyclodextrin derivative and tartaric acid derivative, exhibited a poor enantioselectivity, below 1.12, at room temperature (25 °C).

In this work, the influence of temperature on extraction system was studied from 5 to 55 $^{\circ}$ C at 10 $^{\circ}$ C interval approximately and the results were shown in Figure 10. With the increase of temperature, the distribution coefficients of both enantiomers

increase gradually and rise sharply when temperature is higher than 35 °C owing to the non-selective physical distributions. The enantioselectivity declines slightly with the increase of temperature from 0 to 25 °C and remains 1.21 at 25 °C because of the outstanding recognition ability of [Bmim][L-Trp]. When the temperature continues to increase above 35 °C, an increase of enantioselectivity has been observed due to the too large distribution coefficients and lower drug concentrations in aqueous phase which has an adverse impact on extraction process. Overall, the extraction performance near room temperature is improved by [Bmim][L-Trp] and decreases slightly compared with that at frigid temperature. Taking into account of the energy conservation and cost saving in practical industrial application, 25 °C is considered as a suitable extraction temperature.

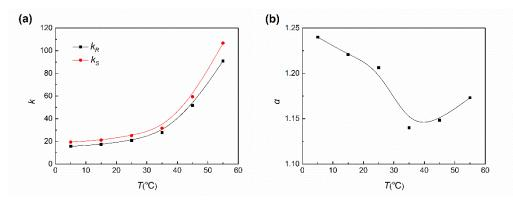


FIGURE 10 The influence of temperature on distribution coefficients and enantioselectivity. The concentration of [Bmim][L-Trp] is $0.02 \text{ mol} \cdot \text{L}^{-1}$, the concentration of flurbiprofen is $0.2 \text{ mmol} \cdot \text{L}^{-1}$, pH = 2.0.

3.8 Recycling of [Bmim][L-trp]

The reuse of ionic liquids is crucial for developing an economic and environmentally extraction separation process. In this work, a reverse extraction process was developed to recycle the [Bmim][L-trp] by collecting and reusing the whole aqueous phase after extraction without further separation and purification. Dichloromethane was chosen as the appropriate organic solvents in the reverse extraction process because of the higher distribution coefficients compared with dichloroethane and consequently higher reverse extraction rate. The results of HPLC analysis show that the concentration of flurbiprofen in the aqueous phase is below 0.3 µg·mL⁻¹ after the reverse extraction and the reverse extraction rate is up to 98%. The performance of the reused [Bmim][L-trp] containing aqueous phase within 5 cycles is shown in Figure 11. Compared with the initial extraction process, the distribution coefficients obtained by the reverse extraction process remain stable and increase slightly after fifth reuse. Meanwhile, the enantioselectivity declines a little and remains above 1.20, indicating that the regenerated aqueous phase is saturated and stable, which has continuous and efficient separation ability. And there is almost no loss of [Bmim][L-trp].

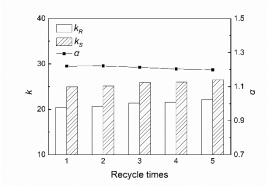


FIGURE 11 The distribution coefficients and enantioselectivity of flurbiprofen in different recycles. The concentration of [Bmim][L-Trp] is $0.02 \text{ mol} \cdot \text{L}^{-1}$, the concentration of flurbiprofen is $0.2 \text{ mmol} \cdot \text{L}^{-1}$, pH = 2.0, 25 °C.

4. Conclusion

In this work, a two phase liquid-liquid extraction system containing chiral ionic liquid in aqueous phase was proposed for the enantiosepration of flurbiprofen. The screening of the type of amino acid ionic liquids as extractant was performed by the assistance of quantum chemical calculation and was further verified through extraction experiments of different biphasic systems. [Bmim][L-Trp] was selected as the suitable chiral extractant. The influence of organic solvents, concentration of chiral extractants, initial concentration of flurbiprofen, pH values, and temperature on the extraction process were also investigated. Under the optimized condition, when dichloroethane is used as organic solvent, the concentration of [Bmim][L-Trp] is 0.02 mol L-¹, the initial concentration of flurbiprofen is 0.2 mmol·L⁻¹, the buffer pH is 2.0 and temperature is 25 °C, the distribution coefficients of R-flurbiprofen and S-flurbiprofen are 21.1 and 25.5, respectively. The enantioselectivity can reach to 1.24 at 5 °C and remain above 1.20 near room temperature, exhibiting good separation effect on flurbiprofen enantiomers. Moreover, the recycle of aqueous phase was performed through a reverse extraction process to achieve the reuse of chiral ionic liquids. And the experiment data show that the regenerated aqueous phase still remains good separation ability. Thus, we successfully developed an enantioseparation system for flurbiprofen and the results can provide references for the further application of chiral ionic liquids in extraction.

Acknowledgement

The authors are grateful for the financial support from National Natural Science Foundation of China (Grant No. 21576231) to this work.

Reference

- Davies NM. Clinical pharmacokinetics of flurbiprofen and its enantiomers. Clinical Pharmacokinetics 1995;28(2):100-114.
- Brogden RN, Heel RC, Speight TM, Avery GS. Fenbufen A review of its pharmacological properties and therapeutic use in rheumatic diseases and acute pain. Drugs 1981;21(1):1-22.
- Wechter WJ, Bigornia AE, Murray ED, Levine BH, Young JW. Rac-flurbiprofen is more ulcerogenic than its (S)-enantiomer. Chirality 1993;5(7):492-494.

- Yataba I, Otsuka N, Matsushita I, Matsumoto H, Hoshino Y. Efficacy of S-flurbiprofen plaster in knee osteoarthritis treatment: Results from a phase iii, randomized, activecontrolled, adequate, and well-controlled trial. Modern Rheumatology 2017;27(1):130-136.
- Geerts H. Drug evaluation: (R)-flurbiprofen an enantiomer of flurbiprofen for the treatment of Alzheimer's Disease. Idrugs 2007;10(2):121-133.
- Kukar T, Prescott S, Eriksen JL, Holloway V, Murphy MP, Koo EH, Golde TE, Nicolle MM. Chronic administration of Rflurbiprofen attenuates learning impairments in transgenic amyloid precursor protein mice. Bmc Neuroscience 2007;8.
- Black S, Wilcock GK, Haworth J, Hendrix S, Zavitz K, Christensen D, Binger MH, Bass S, Laughlin M, Swabb E. Efficacy and safety of MPC-7869 (R-flurbiprofen), a selective AB42-lowering agent, in mild Alzheimer's Disease (AD): Results of a 12-month phase 2 trial and 1-year follow-on study. Neurology 2006;66(5):A347-A347.
- Mccormick DL, Moon RC. Inhibition 8. of mammary carcinogenesis by flurbiprofen, а non-steroidal antiinflammatory agent. British Journal Cancer of 1983;48(6):859-861.
- Wechter WJ, Leipold DD, Murray ED, Quiggle D, McCracken JD, Barrios RS, Greenberg NM. E-7869 (R-flurbiprofen) inhibits progression of prostate cancer in the tramp mouse. Cancer Research 2000;60(8):2203-2208.
- Bishay P, Schmidt H, Marian C, Haussler A, Wijnvoord N, Ziebell S, Metzner J, Koch M, Myrczek T, Bechmann I and others. R-flurbiprofen reduces neuropathic pain in rodents by restoring endogenous cannabinoids. Plos One 2010;5(5).
- Liu JK, Patel SK, Gillespie DL, Whang K, Couldwell WT. Rflurbiprofen, a novel nonsteroidal anti-inflammatory drug, decreases cell proliferation and induces apoptosis in pituitary adenoma cells in vitro. Journal of Neuro-Oncology 2012;106(3):561-569.
- Han X, Zhou HB, Dong CE. Applications of chiral squaramides: From asymmetric organocatalysis to biologically active compounds. Chemical Record 2016;16(2):897-906.

- Hawkins JM, Watson TJN. Asymmetric catalysis in the pharmaceutical industry. Angewandte Chemie-International Edition 2004;43(25):3224-3228.
- Dondoni A, Massi A. Asymmetric organocatalysis: From infancy to adolescence. Angewandte Chemie-International Edition 2008;47(25):4638-4660.
- Dzygiel P, Wieczorek P, Jonsson JA, Milewska M, Kafarski P. Separation of amino acid enantiomers using supported liquid membrane extraction with chiral phosphates and phosphonates. Tetrahedron 1999;55(32):9923-9932.
- Schuur B, Verkuijl BJV, Minnaard AJ, de Vries JG, Heeres HJ, Feringa BL. Chiral separation by enantioselective liquid-liquid extraction. Organic & Biomolecular Chemistry 2011;9(1):36-51.
- Menahem T, Mastai Y. Enantioselective crystallization in miniemulsions based on chiral surfactants. New Journal of Chemistry 2008;32(6):925-928.
- Lorenz H, Polenske D, Seidel-Morgenstern A. Application of preferential crystallization to resolve racemic compounds in a hybrid process. Chirality 2006;18(10):828-840.
- Lu YH, Wang XJ, Ching CB. Application of preferential crystallization for different types of racemic compounds. Industrial & Engineering Chemistry Research 2009;48(15):7266-7275.
- Mesas-Sanchez L, Diaz-Alvarez AE, Koukal P, Diner P. Kinetic resolution of 2-hydroxy-2-aryl-ethylphosphonates by a nonenzymatic acylation catalyst. Tetrahedron 2014;70(24):3807-3811.
- Vedejs E, Jure M. Efficiency in nonenzymatic kinetic resolution. Angewandte Chemie-International Edition 2005;44(26):3974-4001.
- Sikora A, Siodmiak T, Marszall MP. Kinetic resolution of profens by enantioselective esterification catalyzed by candida antarctica and candida rugosa lipases. Chirality 2014;26(10):663-669.
- 23. Ward TJ, Baker BA. Chiral separations. Analytical Chemistry 2008;80(12):4363-4372.

- Gossi A, Riedl W, Schuur B. Enantioseparation with liquid membranes. Journal of Chemical Technology and Biotechnology 2018;93(3):629-644.
- Zhao PF, Wang ZK, Gao X, Guo XJ, Zhao LS. Simultaneous enantioselective determination of 22 chiral pesticides in fruits and vegetables using chiral liquid chromatography coupled with tandem mass spectrometry. Food Chemistry 2019;277:298-306.
- 26. Zou J, Chen XQ, Zhao GQ, Jiang XY, Jiao FP, Yu JG. A novel electrochemical chiral interface based on the synergistic effect of polysaccharides for the recognition of tyrosine enantiomers. Talanta 2019;195:628-637.
- Niu XH, Yang X, Mo ZL, Guo RB, Liu NJ, Zhao P, Liu ZY, Ouyang MX. Voltammetric enantiomeric differentiation of tryptophan by using multiwalled carbon nanotubes functionalized with ferrocene and beta-cyclodextrin. Electrochimica Acta 2019;297:650-659.
- Tang KW, Song LT, Liu YB, Miao JB. Enantioselective partitioning of 2-phenylpropionic acid enantiomers in a biphasic recognition chiral extraction system. Chemical Engineering Journal 2012;180:293-298.
- Tang KW, Yi JM, Liu YB, Jiang XY, Pan Y. Enantioselective separation of R,S-phenylsuccinic acid by biphasic recognition chiral extraction. Chemical Engineering Science 2009;64(18):4081-4088.
- Ding Q, Cui X, Xu GH, He CH, Wu KJ. Quantum chemistry calculation aided design of chiral ionic liquid-based extraction system for amlodipine separation. Aiche Journal 2018;64(11):4080-4088.
- Schuur B, Blahusiak M, Vitasari CR, Gramblicka M, De Haan AB, Visser TJ. Selector screening for enantioseparation of DL-alpha-methyl phenylglycine amide by liquid-liquid extraction. Chirality 2015;27(2):123-130.
- 32. Wang J, Chen XQ, Jiao FP. Enantioseparation of phenylsuccinic acid enantiomers based on aqueous twophase system with ethanol/ammonium sulfate: Phase diagrams optimization and partitioning experiments. Journal of Inclusion Phenomena and Macrocyclic Chemistry 2015;81(3-4):475-484.

- 33. Zhuang JL, Yang WJ, Chen XQ, Jiao FP. Enantioseparation of phenylsuccinic acid enantiomers using aqueous two-phase flotation and their determination by hplc and uv detection. Chromatographia 2014;77(9-10):679-685.
- Tang KW, Song LT, Liu YB, Pan Y, Jiang XY. Separation of flurbiprofen enantiomers by biphasic recognition chiral extraction. Chemical Engineering Journal 2010;158(3):411-417.
- Chen Z, Zhang W, Wang LP, Fan HJ, Wan Q, Wu XH, Tang XY, Tang JZ. Enantioseparation of racemic flurbiprofen by aqueous two-phase extraction with binary chiral selectors of L-dioctyl tartrate and L-tryptophan. Chirality 2015;27(9):650-657.
- Huang YQ, Bao ZB, Xing HB, Yang YW, Zhang ZG, Ren QL. Chiral extractants and enantioselective liquid-liquid extraction. Chemical industry and engneering progress (China) 2015;34(12):4324-4332.
- Werner S, Haumann M, Wasserscheid P. Ionic liquids in chemical engineering. Annual Review of Chemical and Biomolecular Engineering, Vol 1 2010;1:203-230.
- Salanne M. Ionic liquids for supercapacitor applications. Topics in Current Chemistry 2017;375(3).
- Lin H, Bai P, Guo XH. Ionic liquids for SO₂ capture: Development and progress. Asian Journal of Chemistry 2014;26(9):2501-2506.
- Cui X, Yu F, Zhu H, Wu KJ, He CH. Progress of enantioseparation using chiral ionic liquids. Journal of Chemical Engineering of Chinese Universities 2016;30(6):1229-1240.
- Tang F, Zhang QL, Ren DD, Nie Z, Liu QA, Yao SZ. Functional amino acid ionic liquids as solvent and selector in chiral extraction. Journal of Chromatography A 2010;1217(28):4669-4674.
- 42. Wu HR, Yao S, Qian GF, Yao T, Song H. A resolution approach of racemic phenylalanine with aqueous two-phase systems of chiral tropine ionic liquids. Journal of Chromatography A 2015;1418:150-157.

- 43. Wu DT, Zhou Y, Cai PF, Shen SS, Pan YJ. Specific cooperative effect for the enantiomeric separation of amino acids using aqueous two-phase systems with task-specific ionic liquids. Journal of Chromatography A 2015;1395:65-72.
- Qing HQ, Jiang XY, Yu JG. Separation of tryptophan enantiomers by ligand-exchange chromatography with novel chiral ionic liquids ligand. Chirality 2014;26(3):160-165.
- 45. Pelczarska A, Ramjugernath D, Rarey J, Domanska U. Prediction of the solubility of selected pharmaceuticals in water and alcohols with a group contribution method. Journal of Chemical Thermodynamics 2013;62:118-129.
- Zhou D, Liu JJ, Tang KW, Huang KL. Chiral extraction of ketoprofen enantiomers with chiral selector tartaric esters. Journal of Central South University of Technology 2007;14(3):353-356.
- Sagdinc S, Pir H. Spectroscopic and dft studies of flurbiprofen as dimer and its Cu(ii) and Hg(ii) complexes. Spectrochimica Acta Part a-Molecular and Biomolecular Spectroscopy 2009;73(1):181-194.
- Geng JY, Guo YM, Li BZ. Theoretical calculation on the conformers of flurbiprofen. Chemical Research (China) 2009;20(3):98-107.
- Baek KY, Fujimura Y, Hayashi M, Lin SH, Kim SK. Density functional theory study of conformation-dependent properties of neutral and radical cationic l-tyrosine and l-tryptophan. Journal of Physical Chemistry A 2011;115(34):9658-9668.
- 50. Yang QW, Xing HB, Su BG, Bao ZB, Wang J, Yang YW, Ren QL. The essential role of hydrogen-bonding interaction in the extractive separation of phenolic compounds by ionic liquid. Aiche Journal 2013;59(5):1657-1667.
- Tang KW, Zhang PL, Pan CY, Li HJ. Equilibrium studies on enantioselective extraction of oxybutynin enantiomers by hydrophilic beta-cyclodextrin derivatives. Aiche Journal 2011;57(11):3027-3036.