

This is a repository copy of *The Biomedical Bubble: Why UK research and innovation needs a greater diversity of priorities, politics, places and people.* 

White Rose Research Online URL for this paper: http://eprints.whiterose.ac.uk/133525/

Version: Published Version

### Monograph:

Jones, R. and Wilsdon, J.R. orcid.org/0000-0002-5395-5949 (2018) The Biomedical Bubble: Why UK research and innovation needs a greater diversity of priorities, politics, places and people. Report. Nesta , London.

### Reuse

This article is distributed under the terms of the Creative Commons Attribution-NonCommercial-ShareAlike (CC BY-NC-SA) licence. This licence allows you to remix, tweak, and build upon this work non-commercially, as long as you credit the authors and license your new creations under the identical terms. More information and the full terms of the licence here: https://creativecommons.org/licenses/

### Takedown

If you consider content in White Rose Research Online to be in breach of UK law, please notify us by emailing eprints@whiterose.ac.uk including the URL of the record and the reason for the withdrawal request.



eprints@whiterose.ac.uk https://eprints.whiterose.ac.uk/

# The Biomedical Bubble

Why UK research and innovation needs a greater diversity of priorities, politics, places and people

Richard Jones and James Wilsdon July 2018



### Acknowledgements

This paper started life as a conversation with Geoff Mulgan, and we are hugely grateful to Geoff and his Nesta colleagues – particularly Kirsten Bound, Halima Khan and John Loder – for their encouragement and advice, which has strengthened and sharpened our argument. Thanks also to those who have provided helpful input or commented on earlier drafts, including Andrew Baker, Athene Donald, Paul Martin, Jasper Montana, Jon Nicholl, David Price, Shamit Saggar, Jack Scannell and Jack Stilgoe. At the University of Sheffield, Jenn Chubb and Jon Griffiths provided valuable research support. At Nesta, Cath Sleeman and Helen Durham lent us their skills in data visualisation and design. Any errors or omissions remain our own. Our analysis is inevitably influenced – we hope not unduly so – by our own perspectives as a physicist and social scientist, based in the north of England. But it draws on wider strands of our work over recent years: on research policy and funding; industrial strategy and innovation; productivity and public engagement. Above all, it is motivated by our abiding conviction that the ultimate purpose of research is for the widest benefit of society, and our hope is to provoke a richer debate about how best that is effected.

Richard Jones and James Wilsdon, July 2018

### About the authors

**Richard Jones** (@RichardALJones) is Professor of Physics at the University of Sheffield, and was a member of the Council of the Engineering and Physical Sciences Research Council (EPSRC) from 2013 to 2018. From 2009 to 2016 he was Pro-Vice Chancellor for Research and Innovation at the University of Sheffield, where he helped to develop the Sheffield City Region Advanced Manufacturing Innovation District. He was elected a Fellow of the Royal Society in 2006, and is an Associate Fellow of the Sheffield Political Economy Research Institute (SPERI). He is an experimental soft matter physicist, and in addition to his work as an experimental scientist has written extensively on science, innovation, productivity and economic policy. He is the author of over 160 research papers, and three books including Soft Machines: nanotechnology and life (2004). He is a member of the Industrial Strategy Commission, which published a major report in November 2017.

James Wilsdon (@jameswilsdon) is Professor of Research Policy and Director of Research and Innovation in the Faculty of Social Sciences at the University of Sheffield. He is also vice-chair of the International Network for Government Science Advice (INGSA). From 2013 to 2017, he chaired the UK's Campaign for Social Science, and from 2014 to 2015, he led an independent government review of the role of metrics in the UK research system, published as The Metric Tide. Previously, he worked at the universities of Sussex and Lancaster, and as Director of Science Policy at the Royal Society. He is co-editor of the Guardian's Political Science blog on research and innovation policy. In 2015, he was elected a Fellow of the Academy of Social Sciences, and he now chairs its Policy Working Group.

### **About Nesta**

Nesta is a global innovation foundation. We back new ideas to tackle the big challenges of our time.

We use our knowledge, networks, funding and skills - working in partnership with others, including governments, businesses and charities. We are a UK charity but work all over the world, supported by a financial endowment.

To find out more visit www.nesta.org.uk

If you'd like this publication in an alternative format such as Braille, large print or audio, please contact us at: **information@nesta.org.uk** 

nesta

# The Biomedical Bubble

Why UK research and innovation needs a greater diversity of priorities, politics, places and people

July 2018

Foreword				
The Biomedical Bubble - a summary	5			
1 The long boom of UK	9			
biomedical science				
1.1 The age of the genome	9			
1.2 Unravelling the secrets of the cell	10			
1.3 The golden years of the UK's pharmaceutical industry	10			
1.4 The health dividend	11			
1.5 Return on past investments	13			
1.6 People power: medical charities and public support for research	14			
2 Priorities: doubling down	15			
on biomedical science				
2.1 Changing priorities for UK research	15			
2.2 The UK health research landscape	17			
2.3 Mismatches between disease burden and research effort	19			
2.4 The right research for population health outcomes	21			
2.5 The right research for industrial strategies	22			
2.6 What else matters, apart from health?	25			
3 Politics: how biomedical	26			
models shape policy thinking				
3.1 Big pharma now - a broken business model?	26			
3.2 Whatever happened to the UK's biotechnology revolution?	30			
3.3 Biomedical science and its discontents	33			
3.4 A bubble at bursting point?	37			

4	Places: how biomedical science exacerbates inequality			
	4.1 The gilding of the golden triangle	40		
	4.2 The benefits of clustering	41		
	4.3 How many clusters can we have?	42		
	<ul><li>4.4 Where the ill people are</li><li>4.5 The revolt against the elites</li></ul>	43 45		
5	People: who sets the	46		
	agendas for biomedical research?			
	5.1 Gene editing, Asilomar and epistemic bubbles	46		
	5.2 Experiments in engagement	47		
	5.3 Diversity dividends and collective	49		
	intelligence			
6	Beyond the bubble:	51		
6		51		
6	Beyond the bubble:	51 52		
6	<b>Beyond the bubble</b> : the opportunity of UKRI			
6	Beyond the bubble: the opportunity of UKRI 6.1 The return of industrial strategy 6.2 An industrial strategy for the pharmaceutical, biotech and medtech	52		
6	<ul> <li>Beyond the bubble: the opportunity of UKRI</li> <li>6.1 The return of industrial strategy</li> <li>6.2 An industrial strategy for the pharmaceutical, biotech and medtech sectors</li> <li>6.3 The innovation we need for health</li> </ul>	52 54		
6	<ul> <li>Beyond the bubble: the opportunity of UKRI</li> <li>6.1 The return of industrial strategy</li> <li>6.2 An industrial strategy for the pharmaceutical, biotech and medtech sectors</li> <li>6.3 The innovation we need for health and social care</li> <li>6.4 Pushing for 2.4 per cent R&amp;D intensity -</li> </ul>	52 54 56		
6	<ul> <li>Beyond the bubble: the opportunity of UKRI</li> <li>6.1 The return of industrial strategy</li> <li>6.2 An industrial strategy for the pharmaceutical, biotech and medtech sectors</li> <li>6.3 The innovation we need for health and social care</li> <li>6.4 Pushing for 2.4 per cent R&amp;D intensity - what kind of research and where?</li> <li>6.5 Getting serious about place and</li> </ul>	52 54 56 58 62 63		
6	<ul> <li>Beyond the bubble: the opportunity of UKRI</li> <li>6.1 The return of industrial strategy</li> <li>6.2 An industrial strategy for the pharmaceutical, biotech and medtech sectors</li> <li>6.3 The innovation we need for health and social care</li> <li>6.4 Pushing for 2.4 per cent R&amp;D intensity - what kind of research and where?</li> <li>6.5 Getting serious about place and regional balance</li> </ul>	52 54 56 58 62		

Endnotes

67

### Foreword

The UK is on the cusp of what we hope will be the greatest surge in public investment in science and innovation for a generation. And the launch of UK Research and Innovation (UKRI) brings a radical reorganisation of its institutions. This presents a huge opportunity to do things better, and not just to remake the existing system on a grander scale.

We want to see a UK research and innovation system which is not only more productive and dynamic, securing long-term economic growth and competitiveness, but also fairly geared towards addressing the priorities of the people within it.

There have been important discussions about the need to shape the 'direction' as well as speed of economic growth through investments in science and innovation - for instance about 'mission driven,' 'transformative' and 'inclusive' innovation policy. Yet we are still early in implementing the bold shifts in policy thinking and practical organisation required, and in understanding how to deal with the complex trade-offs.

The 'biomedical bubble' is the ideal lens through which to consider these difficult balances. The authors show it is a field the UK excels in, and one that has benefited disproportionately from public funding as a result. But as funding as grown, the productivity of that investment has declined. The authors question not only a broken R&D model, but an endemic bias in public support for R&D which still hugely prioritises manufacturing over services, decades after the UK economy shifted. They also question a system in which the health benefits of research and innovation spending do not spread in a way that is fast or fair enough.

Around half of all health issues are rooted in environmental and behavioural factors, yet too little of the R&D budget for health is invested in exploring these more fully.

The authors are not arguing against vital medical research or discovery-led biological research. Far from it. They are champions of UK science investment. But they are arguing for a review and reassessment of spending priorities, and a more sophisticated way to get the balance right in the future.

So far this concentration on biomedical life sciences has not been challenged or debated. We believe that there needs to be a proper debate about whether or not this is the right balance. For the first time, this report sets out the evidence, facts and analysis we need to have that debate.

This report raises important and challenging questions, and also offers practical ways to capitalise on the opportunity of UKRI for the UK's future. We look forward to the ideas and conversations it generates, and to working with UKRI and the wider community to shape an innovation system that powers a thriving future economy and society.

#### Kirsten Bound, Executive Director of Research, Analysis and Policy at Nesta

## The Biomedical Bubble a summary

"As a government, we have set the goal of research and development investment reaching 2.4 per cent of GDP by 2027 - more than ever before. That could translate to an additional £80 billion investment in the ideas of the future over the next decade." 1

Prime Minister Theresa May, speech at Jodrell Bank, 21 May 2018

Biomedical science and innovation has benefited from significant increases in public investment over the past 15 years. This builds on the remarkable strengths of the UK's academic life sciences base and pharmaceutical industry. But continuing to prioritise the biomedical, in a period when government aims to boost research and development (R&D) spending to 2.4 per cent of GDP, risks unbalancing our innovation system, and is unlikely to deliver the economic benefits or improvements to health outcomes that society expects.

For too long, the pharmaceutical and biotechnology sectors have dominated policy thinking about translating research, but these sectors are in deep trouble, with R&D productivity plummeting and R&D investment falling. Meanwhile, much of the wider innovation needed for the NHS, public health and social care has been under-resourced. Greater emphasis needs to be given to the social, environmental, digital and behavioural determinants of health, and decisions about research priorities need to involve a greater diversity of perspectives, drawn from across the country. The creation of UK Research and Innovation (UKRI), which aims to bring a more strategic approach to funding and prioritisation, is the right moment to rethink this balance. This paper sets out why and how the UK needs to escape the biomedical bubble if it is to realise the economic, social and health potential of extra investment in R&D.

### A question of balance

Over recent decades, research in the biomedical sciences has been a great British success story. It has produced a remarkable body of knowledge with direct impact on people's lives, through new medicines and improved health outcomes. It has underpinned the pharmaceutical industry, the UK's leading knowledge-intensive sector. And it enjoys widespread public support, with around 11 million people donating to medical charities each month.

Globally, in excess of US\$200 billion is invested each year in biomedical research. In the UK, since the mid-2000s, there has been a substantial expansion of health-related research as a fraction of overall public investment in R&D. This covers a range of disciplines and goals, but around half of all health-related research is in basic biomedical science. The share of overall research council spending accounted for by the Medical Research Council (MRC) has risen from 16 per cent in 2004 to 24 per cent in 2015 – a 75 per cent increase in real terms. There have also been substantial uplifts in the volume of funding available from the Wellcome Trust and other charities.

This emphasis on the biomedical components of the wider health and research system is not well supported by evidence of impact or value for money, but reflects the power and influence of the biomedical community in shaping research priorities and the allocation of resources. A biomedical bubble has developed, which threatens to unbalance the UK's research and innovation system, by crowding out the space and funding for alternative priorities. This is not a speculative bubble, as developed for tulips in the 1630s, or dotcoms in the early 2000s; there is far too much substance in the biomedical sciences for this. But it is a social, political and epistemic bubble (similar to the 'Westminster bubble', or the 'filter bubble'), in which supporters of biomedical science create reinforcing networks, feedback loops and commitments beyond anything that can be rationalised through cost-benefit analysis.<sup>2</sup>

The biomedical bubble represents a risky bet on the continued success of the pharmaceutical industry, despite mounting evidence that this sector faces a deepening crisis of R&D productivity, and is cutting its own investment. And it favours a particular approach to the commercialisation of science, based on protectable intellectual property and venture capital based spinouts – despite the evidence that this model rarely works.

Our health and social care system is under growing strain, and as the NHS marks its 70th birthday this month, there is renewed debate about its long-term affordability. Too often, the biomedical bubble distracts attention and draws resources away from alternative ways of improving health outcomes. Only 5 per cent of health research funding is spent on researching ways of preventing poor health.<sup>3</sup> And more than half is spent in three cities - London, Oxford and Cambridge - despite variations in life expectancies of up to eight years across the country. This paper argues for a more balanced distribution, aligned to what the evidence clearly shows are crucial social, economic, environmental and behavioural determinants of better health outcomes.

### The UKRI moment

Despite the Prime Minister's recent announcement of extra investment, the UK's ageing population means that pressures can only intensify across our health and social care system. As a country, we are also aiming to invest more than ever in research and innovation, with an ambitious R&D intensity target of 2.4 per cent of GDP by 2027 (up from 1.7 per cent of GDP today).

In this paper, we argue that the current weighting in the research and innovation system towards biomedical science needs to be rethought. The contours and distorting effects of the biomedical bubble are becoming more visible: in terms of corporate R&D and industrial strategy; health outcomes and inequalities; regional growth; and the long-term sustainability of the research and innovation system. After decades of success, the biomedical sector is in danger of becoming a case study in how research and innovation policy go wrong.

What lies beyond the bubble? This is the right time to be asking this question. In April 2018, the UK's new strategic funding agency - UK Research and Innovation (UKRI) - opened its doors for business. By 2020, UKRI will have a turnover of £8 billion a year. In return, it promises smarter coordination and prioritisation, more creative interdisciplinarity, and a step-change in research and innovation performance.

UKRI recently published an initial prospectus, which signals its intention to look afresh at questions of prioritisation and balance across the research and innovation system.<sup>4</sup> There are multiple aspects of balance to consider: between disciplines and research councils; between quality-related, responsive mode and directed funds for industrial strategy, global challenges and other strategic priorities; between the south-east of England and the rest of the UK. The outcomes of this process are likely to coincide with the 2019 Spending Review, which will present UKRI with its first opportunity to start reshaping the funding landscape.

#### The structure of this paper

We begin by revisiting some of the highlights of UK biomedical research, rewarded with a succession of Nobel prizes. For a golden period, these breakthroughs were complemented by a world-leading pharmaceutical industry, which yielded bumper returns on investment, both financially and in terms of health gains. Chapter two describes how the UK has doubled down on biomedical research over recent years, ploughing an ever-greater share of public funding into this part of the system, despite growing signs of a mismatch between disease burden and research efforts.

Chapter three explores the extent of the R&D productivity crisis now afflicting the pharmaceutical industry, as the number of new drugs developed per billion US dollars of investment has been halving every nine years. It describes how the UK's biotechnology 'revolution' continues to disappoint, and outlines the problems that are created by relying too heavily on innovation models based on the particular features of this sector. Chapter four examines the uneven regional distribution of biomedical R&D in the UK, and how this maps onto health needs and priorities. Chapter five considers the dividends that flow from involving a greater diversity of people, disciplines and perspectives in setting research and innovation priorities – and drawing on more collective, distributed and democratically-accountable forms of intelligence and expertise.

Finally, chapter six asks: how can we make the most of the exciting possibilities of UKRI? Questions of balance across the research and innovation system need to be addressed with robust evidence, pluralism of views, and a genuine openness to rethink what's not working.

To escape the biomedical bubble and realise the potential of future investment, we end with nine recommendations. Two of these are focused on the future of health research and the rest on how UKRI tackles questions of balance, prioritisation, place and public engagement.

### Recommendations for the future of health research

The purposes of the Government's Life Sciences Strategy should be more clearly articulated and separated into two distinct strands: a strategy for the UK's pharmaceutical and biotech industries; and a wider strategy for its health and social care systems. As part of this, UKRI should make targeted interventions to support the pharmaceutical and biotech sectors as they tackle a deepening crisis of R&D productivity, and to accelerate the development of an internationally competitive medtech sector.

The research system needs to scale up investment in integrated strategies for innovation in health, public health and social care. In the past decade, government has demonstrated its commitment to cutting-edge biomedical science through the establishment of the Francis Crick Institute. A similar commitment is now needed to a National Institute for People Powered Health, able to harness patient and community participation to improve the effectiveness of the health and social care system including effective preventative approaches that address the social, behavioural and wider determinants of health. This could be delivered at a fraction of the cost of the Crick Institute but bring just as much benefit to the UK population, particularly if it was located outside the south-east of England.

### **Recommendations for UK Research and Innovation (UKRI):**

- In the context of the Government's 2.4 per cent of GDP R&D intensity target, UKRI should lead a debate about the nation's research and innovation goals, missions and priorities - for health, defence, energy decarbonisation, economic productivity and so on - and the optimal balance of funding to deliver these.
- In developing a roadmap towards the 2.4 per cent GDP target, UKRI needs to benchmark interventions against the scale of its strategic aspirations, and the need to increase R&D spending across the public and private sectors by tens of billions of pounds. The 2019 Spending Review needs to commit to significant stepped increases in R&D investment, and UKRI should produce an annual 'state of UK research and innovation' report on progress towards the 2.4 per cent target and measures of outcome, performance and effectiveness.
- In its recent strategic prospectus, UKRI commits to reviewing the balance of funding across the UK R&I system. This review must be open, inclusive and evidence-informed, addressing multiple dimensions of balance: between individual disciplines and councils, and new cross-disciplinary schemes; between quality-related (QR), responsive mode and directed funding for industrial strategy, global challenges and other strategic priorities; between the south-east of England and the rest of the UK.
- UKRI is a funder for all the nations and regions of the UK, and its governance

structures need to reflect this. A high level UKRI advisory group should be created with representatives of the devolved administrations, city-region mayors and other regional authorities. In the context of the 2.4 per cent GDP target, greater priority for new facilities and large strategic investments should given to regions outside the south-east of England.

- As UKRI reviews balance and priorities across the research and innovation system, it must ensure diverse public and stakeholder engagement. Its forthcoming vision for public engagement must be backed up by significant resource and meaningful mechanisms to influence highlevel strategy and priorities.
- To better support interdisciplinary health research, UKRI needs to be more experimental in the modes of funding it deploys - for example, through greater use of sandpits, lottery-based mechanisms, and co-design of research with patients, carers and clinicians. There should be a particular focus on supporting early career researchers through diverse, cross-disciplinary career pathways.
- UKRI should join forces with others to commission a What Works Centre for Meta-Research (or 'research on research'). This could support small-scale experiments across the research and innovation system and undertake independent evaluation of policies, funding schemes and wider progress towards long-term goals.



# The long boom of UK biomedical science

### 1.1 The age of the genome

On 25 June 2000, a scientific breakthrough was announced, not just with a paper and a press release, but through a joint statement by Prime Minister Tony Blair and President Bill Clinton.<sup>5</sup> The release of the first draft sequence of the human genome made front page news around the world.

This was the culmination of an international race that, to many, symbolised all that is best about modern biomedical science. It was underpinned by remarkable technological progress, its approach was collaborative and truly international. The USA played the leading role, providing about half of the estimated US\$300 million cost of the first draft, but there were sizeable contributions from the UK, Japan, France, Germany and China. It brought together publicly-funded science, medical charities – particularly the UK's Wellcome Trust and the private sector. That collaboration shaded into outright competition, with the entry of a rival effort from the private sector, venture-funded Celera, whose brash CEO Craig Venter's commercial attitudes contrasted with the public service ethos of the UK lead, John Sulston.

But there was agreement about the ultimate goal – improving human health. The ambition was obvious. Craig Venter, in his remarks at the launch event, focused on cancer: "...each day approximately 2,000 die in America from cancer. As a consequence of the genome efforts that you've heard described by Dr. Collins and myself this morning, and the research that will be catalyzed by this information, there's at least the potential to reduce the number of cancer deaths to zero during our lifetimes."

Since the first announcement of the human genome sequence, the field has accelerated. The cost of sequencing whole human genomes has been falling exponentially;<sup>6</sup> dropping from about US\$100 million per genome in 2001 to below the psychologically important US\$1,000 benchmark in the last year or two. We can now envisage routine sequencing of individual patients, to establish genetic susceptibilities to certain diseases and profiles for the efficacy of certain drugs.

This is the promise of stratified medicine - the benefits of which have been long anticipated, though slower to materialise than expected.<sup>7</sup> The significance of the Human Genome Project has also been emphasised by the chief executive of UKRI, Mark Walport. Interviewed after stepping down from his earlier role leading the Wellcome Trust,<sup>8</sup> he said: *"People said it was hyped, but if anything the benefits of the project were underestimated."* 

### 1.2 Unravelling the secrets of the cell

But there is much more to the progress of the biomedical sciences than genomics. The discovery of ribonucleic acid (RNA) interference – for which Andrew Fire and Craig Mello received a 2006 Nobel prize<sup>9</sup> – provides an example of the uncovering of an entirely new role for RNAs, a twist in our understanding of gene expression, and a fresh avenue for the development of anti-viral drugs.<sup>10</sup>

The mechanisms of some of the central elements of biology have been unravelled at astonishing levels of detail. For example, Venki Ramakrishnan, from the MRC Laboratory of Molecular Biology (LMB) in Cambridge, shared the 2009 Nobel prize for chemistry with Thomas Steitz and Ada Yonath for disentangling the details of how ribosomes are build and operate.<sup>11</sup> Paul Nurse and Tim Hunt, then working at the Imperial Cancer Research Fund, shared the 2001 Nobel prize for medicine (with Leland Hartwell) for their discoveries of how the cell cycle is controlled.<sup>12</sup>

Our new understanding of fundamental mechanisms at the level of the molecule and cell has been driven by the development of new techniques, especially in microscopy. The 2017 Nobel prize for chemistry was awarded to Richard Henderson, also based at the LMB, for one such technique, cryo-TEM.<sup>13</sup>

Other breakthroughs in UK biomedical science have had direct implications for medicine. In Aberdeen, Philip Cohen identified the signalling networks that control the inflammation response in the innate immune system. Another promising avenue for regenerative medicine - the repair of organs and tissues - rests on the discovery that mature cells can be reprogrammed to form pluripotent stem cells (which led to the award of a 2012 Nobel prize to John Gurdon and Shinya Yamanaka).

The unravelling of mechanisms by which cells recover damaged DNA won Tomas Lindahl, of the Cancer Research UK Laboratory at Clare Hall, a 2015 Nobel prize (shared with Modrich and Sancar). These insights led directly to the development of drugs which stop the operating of these repair mechanisms in tumour cells. These so-called PARP inhibitors, for example AstraZeneca's olaparib, are now being commercialised as anti-cancer drugs.

### 1.3 The golden years of the UK's pharmaceutical industry

The historic strength of the UK in academic biomedical research was matched by a powerful and innovative pharmaceutical industry. No-one did more to shape that industry than William Black, who developed the beta-blocker propranolol for ICI in the 1960s. Then, having fallen out with ICI's management, Black went to rival drug company Smith Kline and French, where he developed the histamine H2 receptor antagonist Cimetidine, for the treatment of stomach ulcers. This went on to make US\$14 billion during the 17 years it was protected by patent.<sup>14</sup>

By 1987, H2 and beta-blockers accounted for 36 per cent of the value of the world's top 20 selling medicines, with nearly 75 per cent of these sales of products invented and developed in the UK.<sup>15</sup> Black's work has been described by the economist John Kay as perhaps the biggest individual contribution to shareholder value ever made.<sup>16</sup> And it went well beyond discovering two highly lucrative drugs. The dominant paradigm for drug discovery - based on the idea of drug receptors and a systematic exploration of chemical space to find molecules that would bind to and block those receptors - was largely his creation; and for this he was awarded a Nobel prize in 1988.

In 1975, César Milstein and Georges Köhler laid the foundations for an entirely new class of drugs, with their discovery of a method of making monoclonal antibodies. This work, which won a Nobel prize for medicine in 1984, was again carried out at the LMB in Cambridge. Later LMB work by Greg Winter developed methods for 'humanising' these antibodies, rendering them suitable for use as drugs.

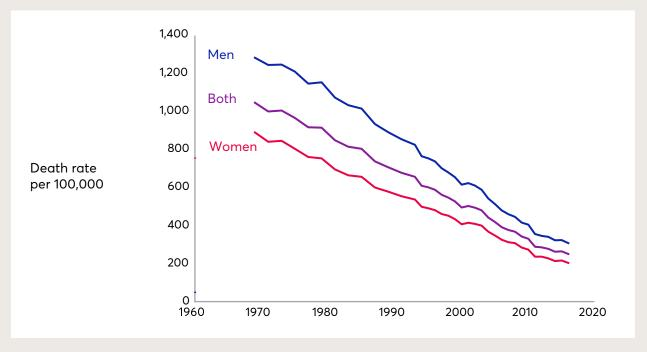
The UK's first major biotechnology company - Celltech - was created in 1980 to capitalise on the discovery of monoclonal antibodies, with an initial 44 per cent UK government stake. Greg Winter later founded another biotech company - Cambridge Antibody Technology - in 1989. This company had a success with the development of Adalimumab (Humira) - a humanised antibody effective against auto-immune diseases like rheumatoid arthritis. Celltech was sold for £1.5 billion in 2004 to the Belgian chemical company UCB, while Cambridge Antibody Technology was bought by AstraZeneca for £702 million in 2006.

By the 1990s, there were already signs that the flow of 'blockbuster' drugs was slowing, prompting a series of corporate rearrangements and mergers. The UK pharmaceutical industry is now dominated by just two companies: AstraZeneca, the successor to ICI Pharmaceutical; and GlaxoSmithKline, the successor to Smith Kline and French and Glaxo Wellcome. Their importance to the national innovation landscape is underlined by the fact that they are the only two UK entries in the world's top 100 firms by R&D spending.<sup>17</sup>

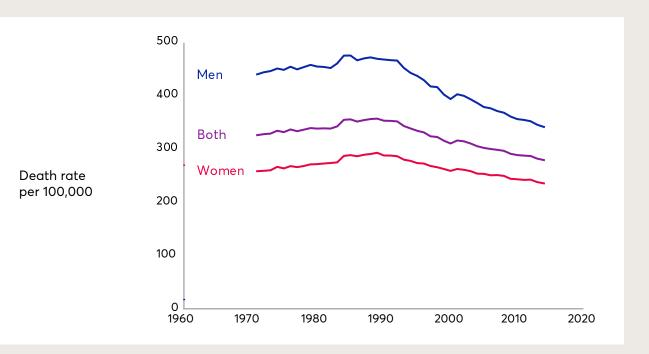
### 1.4 The health dividend

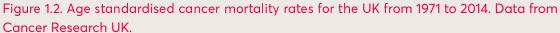
The most direct benefits of health research are visible in the data on mortality, morbidity and disease. The big killers of the past are still with us, but we have seen steady improvements. Cardiovascular diseases - coronary heart disease, strokes and other circulatory diseases - still account for more than a quarter of all deaths in the UK, but death rates have seen a 73 per cent fall between 1974 and 2013.

Figure 1.1. Improvement in cardiovascular disease death rates in the UK. Age standardised death rates per 100,000 from cardiovascular disease.



Source: British Heart Foundation.<sup>18</sup>

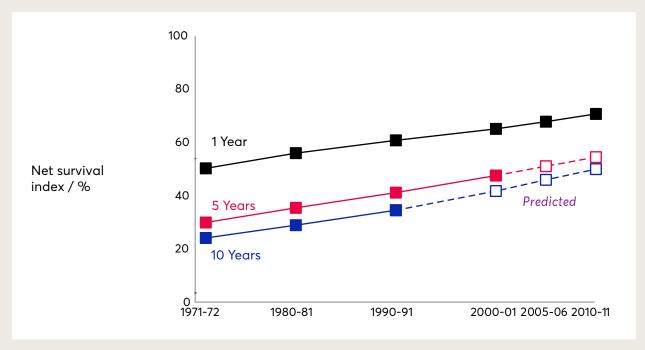




Source: Cancer Research UK.<sup>19</sup>

More dramatic improvements are to be found in cancer survival rates, which are steadily increasing. The 1 year standardised survival rate in England increased from 50 per cent in 1971, to 65 per cent in 2000 to 70 per cent in 2010.





Source: Licenciatura et al. (2015).<sup>20</sup>

A key question is what proportion of these improvements can be ascribed to biomedical research, and what to other factors, such as public health measures? We contend that the biomedical contribution is exaggerated and diminishing, but will return to this question in section 6.4.

### 1.5 Return on past investments

What was the rate of return on these golden years for academic biomedical science and the pharmaceutical sector? We can express this both in improved health outcomes for the population at large, and in direct financial returns as measured by increased GDP growth. A series of influential *What's it worth*? reports by the Wellcome Trust, Medical Research Council and Academy of Medical Sciences have attempted to quantify these outcomes.<sup>21</sup> These studies consider the impacts of all kinds of medical research, not just biomedical science.

Looking first at the health improvements that have resulted, we can quantify these in terms of a net value of £25,000 for one extra quality adjusted life year, less the cost of the treatment to achieve that.

- For cardiovascular disease, the UK public and charity research effort amounted to £133 million a year between 1975 and 1998. This represented about 17 per cent of the world research in the area, which in total produced a net health gain valued at £3.6 billion between 1992 and 2005.
- The largest health gain was found for cancer. Here, UK public and charity research investment was about £290 million a year between 1976 and 1995. This represented 17 per cent of the world's investment, which in total produced a net health gain valued at £6.5 billion between 1991 and 2010.

The second outcome is in direct economic returns to GDP. This builds on the finding that an increase in public-sector R&D leads to a corresponding increase in private sector R&D.<sup>22</sup> This in turn leads to a direct return to the sponsoring company through the development of new and improved products, and to wider spillovers to other companies, who can use the knowledge generated to create further value of their own. Recent estimates put the total economic rate of return on public health research spending from 1975 to 1995 at between 15 and 18 per cent.<sup>23</sup>

Combining this economic return with the net estimated monetary value of the health gain puts the total rate of return on this historic investment at between 24 and 28 per cent per annum - that is, society gains between 24 and 28 pence every year, into the indefinite future, for every pound that we invested in medical research in the 1980s and 1990s.

This work is part of a large literature attempting to quantify the economic and social returns on R&D, which use a variety of methodologies and produce a diverse set of estimates.<sup>24</sup> It is important to understand the assumptions behind this work so as not to misuse it. Two issues stand out.

The first is one of attribution. Any particular health or economic benefit will flow from a multiplicity of causes, and identifying what proportion of the benefit should be ascribed to underlying biomedical research is likely to be problematic. As we describe in section 6.4, important questions remain about the relative contributions of biomedical research and public health measures, particularly in the case of cardiovascular disease, where smoking cessation and other public health measures have played a significant role.

The second issue relates to timing. Such analysis is necessarily retrospective, but from a public policy or UKRI perspective, what we need to understand now is the likely future return on current investments. Estimates of economic return rest on assumptions about the relationship between the volume of public and private R&D, and the rate of return on that private R&D. Both of these relationships have changed since the period considered in the Wellcome/MRC/AMS studies. As we discuss in section 6.5, a strong correlation between public health-related R&D and business R&D in pharmaceuticals broke down around 2012, while the fall in the productivity of pharmaceutical R&D (see section 3.1) means that the rate of return on private sector R&D is considerably lower now than in the period considered in these studies.

### 1.6 People power: medical charities and public support for research

There is no doubt that medical research is a popular cause. Of the £9.7 billion given to charitable causes in the UK in 2016, 8 per cent (£776 million) went towards medical research,<sup>25</sup> and around 11 million people donate to medical charities each month.<sup>26</sup> This helps to create and sustain a direct connection between the British public and medical research, and many charities are exemplary in the way in which they connect public, patient and carer priorities to the research they support. The Alzheimer's Society, for example, aims to "put the knowledge and experiences of people affected by dementia at the heart of the research agenda", and supports such engagement through its Research Network Volunteer programme.<sup>27</sup>

The UK's largest medical research charity, the Wellcome Trust, supports research through funding generated through its endowment, rather than by direct donations from the public. Wellcome has also been a long-term and thoughtful supporter of public engagement, not least through a series of reports tracking public views on science and biomedical research.<sup>28</sup> In the latest of these, carried out in 2015, 77 per cent of respondents are very or fairly interested in medical research, and 94 per cent think medical research will definitely or probably lead to an improvement in the quality of life for people in the UK over the next 20 years.<sup>29</sup> Wellcome's new strategy for public engagement, developed by Imran Khan and colleagues, promises a greater focus on 'people-centred health research', which aligns well with the arguments in this paper.<sup>30</sup>



# **Priorities**: doubling down on biomedical science

Success breeds success, and the strength of the UK's biomedical life science sector has led to its further growth. Especially since the mid-2000s, there has been a substantial expansion of the fraction of overall government research spending devoted to health-related research, and to biomedical research within this. This increase in public funding has been supplemented by additional charitable funding, particularly from the Wellcome Trust.

What is the strategy underlying this expansion? The research effort devoted to different disease areas does not closely match the burdens those diseases place on the health of the population; rather the model has been one of emphasising excellence in basic biomedical science, with the assumption that this will naturally translate into clinical benefits and wider economic gains.

The danger of this expansion is that it is starting to unbalance the system as a whole. A strategic approach to government support for research and innovation needs to consider questions of balance explicitly, uncomfortable though these discussions might be. What is the right balance between health research and research in support of other strategic goals? What is the right priority to attach to the pharmaceutical and biotech industries, compared to other industrial sectors? And within the overall envelope of health research, what is the right balance between biomedical life sciences and other approaches to improving health, which may be based as much on digital, environmental, social and behavioural factors.<sup>31</sup>

### 2.1 Changing priorities for UK research

What are the big trends in UK government research and development spending over the past 25 years? The first is a relative decline in defence-related R&D.<sup>32</sup> In 1995, this accounted for 37 per cent of government R&D spending; by 2015, this had fallen by more than half, to 16 per cent. Research related to health has been one of the main beneficiaries of this 'peace dividend', with a particularly steep increase beginning around 2005, to become - in the OECD's classification - the second largest objective of publicly-funded R&D, after the 'general advancement of knowledge', accounting for around 23 per cent of total expenditure. Other objectives, such as industrial production (3.6 per cent in 2015), agriculture (3.5 per cent in 2015) and energy (2.5 per cent in 2015), remain surprisingly modest components of overall government support for research.

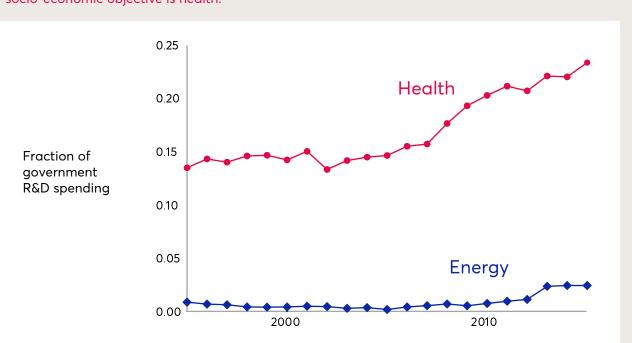
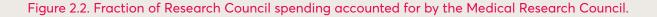
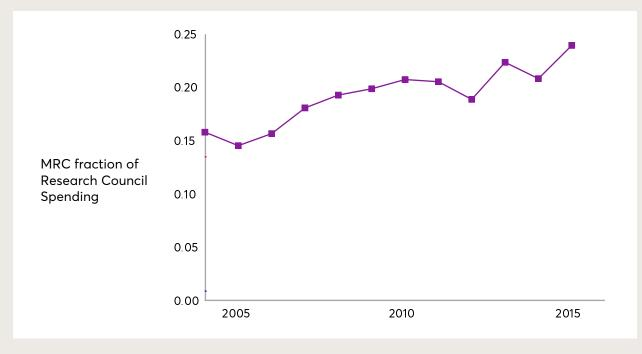


Figure 2.1. The fraction of overall UK Government spending since 1995 on R&D whose socio-economic objective is health.

Source: OECD 'Government budget or appropriations for RD by socio-economic objective' Data extracted 13 Feb 2018.

This rise partly reflects the introduction of a new organisation to coordinate R&D in the NHS - the National Institute of Health Research - created in 2006,<sup>33</sup> with a budget rising to over £1 billion in 2015/16.<sup>34</sup>



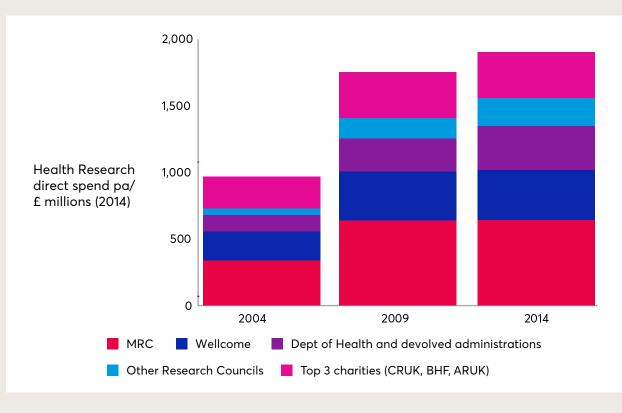


There has also been a shift in the balance across the research councils, with the fraction of total research council spend accounted for by the Medical Research Council rising from 16 per cent in 2004 to 24 per cent in 2015, a 75 per cent budgetary increase in real terms.<sup>35</sup>

### 2.2 The UK health research landscape

The most detailed analysis of the UK's health research landscape is that produced by the UK Clinical Research Collaboration (UKCRC), most recently in 2015.<sup>36</sup> This provides a complete, bottom up analysis of research grants, covering all significant funders in the public sector. And it includes medical research charities, which are themselves significant funders.

The most important charity funder is the Wellcome Trust. Thanks to a highly effective investment strategy, the size of Wellcome's endowment portfolio has grown substantially over the past decade, and in 2017 reached £23.2 billion.<sup>37</sup> This enabled it to spend £1.1 billion on research in the past year, double what it was investing a decade ago. Around £800 million of this annual spend goes into biomedical research or related infrastructure, though Wellcome has also diversified in recent years to support more work on the social and environmental determinants of global health, and on policy, ethical and regulatory issues.<sup>38</sup>





Health related research covers a variety of disciplines and goals. Within the 2014 UKCRC analysis, 5.4 per cent is classified as 'prevention', which includes behavioural and environmental factors, 6.1 per cent is classified as 'health services', covering organisational

and system-wide studies of healthcare. 'Disease management', accounting for 4 per cent of research, is concerned with the experience of patients and practitioners, including selfmanagement and palliative care.

Detection and diagnosis, at 10.2 per cent of research, focuses on the development of new biomarkers and new diagnostic methods, and as such will include physical as well as biomedical science.

The majority of research supported is in classifications dominated by biomedical science, either basic or translational. 'Underpinning' research accounts for 22.7 per cent, with 'aetiology' (studies of the fundamental causes of disease and its development) accounting for a further 29.3 per cent.<sup>39</sup>

At the translational stage, 13 per cent is classified as 'treatment development' - translating basic biomedical research into experimental treatments in the preclinical stage, and 9.7 per cent is 'treatment evaluation', including clinical trials of new treatments.

So overall, more than half - 52 per cent - of health research is in basic biomedical science, while a further 22.7 per cent is devoted to translational biomedical science. Funders have different emphases, but around 81 per cent of the spending of the research councils and medical research charities falls into areas dominated by basic and translational biomedical research.

Another lens through which to scrutinise health research expenditure is that provided by the Higher Education Statistics Agency (HESA), which collects research income statistics for universities by category. (This data does not give a complete picture, as it leaves out freestanding research institutes run by research councils or charities.)

### Table 2.1. Research income (expenditure) in Medicine, health, and bioscience in UK Universities, 2014/14.

HESA Cost Centre	Research income 2014/15, £k	Fraction of total medicine, health and bioscience income
101 Clinical medicine	1,866,116	63.0 per cent
102 Clinical dentistry	21,933	0.7 per cent
103 Nursing and allied health professions	56,898	1.9 per cent
104 Psychology and behavioural sciences	93,833	3.2 per cent
105 Health and community studies	82,840	2.8 per cent
106 Anatomy and physiology	63,668	2.1 per cent
107 Pharmacy and pharmacology	72,002	2.4 per cent
112 Biosciences	7,06,433	23.8 per cent
Total	2,963,723	100 per cent

Source: Higher Education Statistics Agency.

This classification is much coarser than the detailed analysis in the UKCRC data, but it confirms the broad picture of an overwhelming dominance of clinical medicine and fundamental bioscience in the overall balance of health-related research.

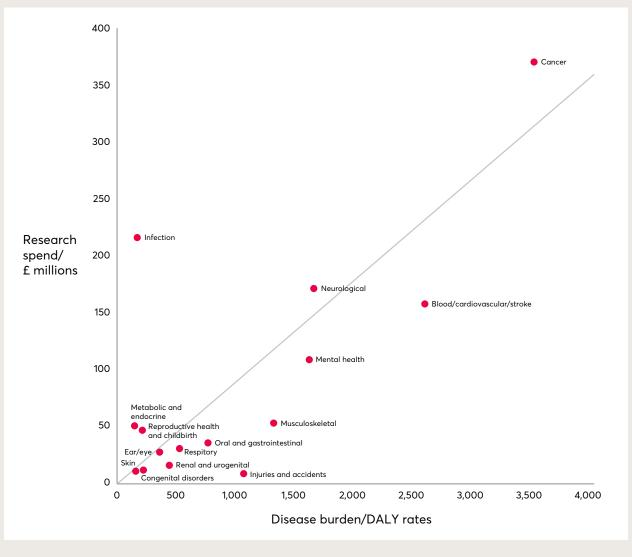
### 2.3 Mismatches between disease burden and research effort

What is the mechanism by which the supply of research is matched to the demand for its results?<sup>40</sup> A natural expectation by those who support biomedical research is that it addresses the health problems that are most important to society - too much focus on questions that are academically interesting but not relevant to clinicians and patients has been characterised by Iain Chalmers and Paul Glasziou as a form of research waste.<sup>41</sup> But on a global scale, the misalignment between research effort and the burden of disease has been frequently remarked upon, most recently by Ismael Rafols and Alfredo Yegros.<sup>42</sup>

We should not expect a complete correlation between the diseases that cause the highest burden in mortality and morbidity and the research effort devoted to them. To some extent we should expect that research will follow lines of attack that are most likely to yield results, and some diseases may just be too difficult to address given the current state of background knowledge. It may also be prudent to undertake research for disease areas that currently don't impose major burdens, on a precautionary basis against future changes. But this kind of analysis should be an essential first step in assessing whether research efforts are being appropriately prioritised.

The UKCRC analysis compared research spending in specific disease areas with a measure of their impacts derived from the World Health Organisation's 'Global Burden of Disease' project.<sup>43</sup> Here, disease burden is measured by the total number of 'disability adjusted life years' lost to that disease in the UK. We plot the results below, together with the line that would represent an assignment of total research income in proportion to the disease burden. The correlation isn't strong.

Figure 2.4. The relationship between the disease burden for the UK and the total research funding in that disease category. Disease burden is measured as lost disability adjusted life years. The solid line is the relationship expected if research funding was in exact proportion to the UK disease burden.



Source: UK Health Research Analysis 2014, UK Clinical Research Collaboration 2015.

Some caution is needed in interpreting this graph. First, the analysis doesn't include the 29 per cent of research funding not assignable to these disease categories, which is dominated by basic science in the category 'generic health relevance'. Second, given the breadth of the categories, even if the research effort was strictly proportional to the burden of a particular disease, that is no indication that the kind of research being supported within that category is directed in the most effective way to reduce it.

Nor should we always expect the research effort in a given disease to be proportional to the existing disease burden in the UK. The apparent overemphasis on infection is a case in point; research in this category accounts for about 11 per cent of the UK's total 2014 spending, second only to cancer, and ahead of neurology and cardiovascular. This is despite the fact that infection only accounts for 1.2 per cent of the disease burden in the UK, as measured by impact on disability adjusted life years.

The international dimension is important here. Infection represents a much higher disease burden in other parts of the world; accounting globally for 19 per cent of disability adjusted life years.<sup>44</sup> So a focus on infection that might be disproportionate judged solely by its importance in the UK, can be justified by taking a global view on at least three grounds:

- On a humanitarian basis: many people rightly feel that the UK's research base should contribute to the health and wellbeing of people across the world, including in the least developed countries. This aspiration is supported by UK funders (such as the Wellcome Trust) and overseas counterparts (e.g. the Gates Foundation). The UK government has also supported this aspiration by earmarking £1.5 billion of the overseas aid budget to support research through the Global Challenges Research Fund.
- In the context of industrial strategy: such investment can help to expand UK export markets for drugs, vaccines, diagnostic devices and so on. Countries like India and Brazil, with growing middle classes and expanding health systems, offer fast-growing markets, and still suffer from a substantial burden of infectious disease.
- As a precaution against the possibility that infectious disease might again become important in the UK. We need to take account of the ability of infectious diseases to cross borders with ease in a highly connected world, exacerbated by the problem of antimicrobial resistance<sup>45</sup> and the potential for climate change to drive changes in the geographical range of pathogens (the growing prevalence of tick-borne Lyme disease in the UK being a good example).<sup>46</sup>

Nonetheless, other disparities are striking. There is a relative lack of research attention paid to cardiovascular disease - the cause of more than a quarter of all deaths in the UK. And categories that are less susceptible to a purely biomedical approach - such as mental health, injuries and accidents - appear under-researched.

A perfect correlation between 'demand' for research - in the form of the relative burden of mortality and morbidity arising from different disease burdens - and its 'supply', in terms of research priorities, is neither expected nor desirable. But we need to understand and be able to rationalise such mismatches, and correct them if necessary.

### 2.4 The right research for population health outcomes

It is hard to be opposed to more health research. But resources are limited, and every decision to devote more to one goal is in effect a decision to devote less to another. Public policy has to consider the opportunity costs of investments not made, as well as the outcomes of investments that are made, and concentrate effort where the marginal pound delivers the most benefit.

The advent of UKRI creates the opportunity for a more considered approach. It needs to open up a debate about how we as a nation set priorities within the overall budget for health research - and about the emphasis we place on health research relative to other strategic imperatives.

If the goal is to improve the overall health outcomes of our citizens, what is the right balance between the biomedical science which currently dominates budgets, and other approaches? New drugs underpinned by biomedical science have transformed the lives of many patients, and there are untreatable conditions for which a desperate need for new medicines persists. But the pharmaceutical industry's research efforts are largely steered by economic and market conditions which don't obviously map onto societal goals.<sup>47</sup> More generally, a focus on finding new medicines may blind or distract us from the possibility of more cost effective interventions.

A series of recent studies – including by Nesta's Health Lab – have coalesced around the need for a people-centred health and social care system, enabled by digital technologies as much as biomedical innovations.<sup>48</sup> Has the UK got the balance right between the biomedical and the social, physical, environmental and digital sciences that will be required for this approach? Many would argue that the answer is no. The issues here include:

- Many of the improvements in mortality and morbidity that we now take for granted arose from improved nutrition and public health measures. Can continued improvements be taken for granted?
- Social and economic determinants of health remain dominant influences on our life expectancy, as made clear by the persistence of wide health inequalities across our nation and its regions and cities. What can be done to reduce these inequalities?
- Many effective ways of improving health outcomes demand large-scale behaviour change. How can this be achieved?
- Variations in quality of care remain widespread. How can these be reduced?
- If the prospects for the cure of conditions like dementia remain distant, as we discuss in section 6.3, then should we be considering care as much as cure?
- Hard clinical outcomes may not always be the same as quality of life what is the right balance between autonomy and control, and raw life years?

These are the sorts of questions that UKRI must address as it develops a set of national research and innovation priorities. The evidence we present suggests that, at the moment, the balance isn't right.

### 2.5 The right research for industrial strategies

The pharmaceutical industry is one important route through which the results of biomedical research can get translated into health benefits for patients. It also forms an important sector of the economy, with high productivity and a good export performance. This high productivity - defined here as the value of the output produced per hour of labour input - is a consequence of its success in introducing innovative new products, which meet clinical needs and can command high prices, under the temporary monopoly provided by patent protection.

But as we shall see, the industry faces serious challenges. The innovative new products it depends upon are the product of intensive R&D. A different kind of productivity - the productivity of this R&D effort, defined as the number of new products introduced per millions of pounds of R&D spend - has been falling for some time. As the returns on investment of R&D fall, so too does the total amount invested. For this reason, it is entirely appropriate for the sector to be a key focus of the government's new industrial strategy.

How much support and attention should the sector receive? The scale and nature of support needs to be tensioned against that given to other sectors of the economy, looking at what each sector can potentially deliver in terms of driving up the overall productivity of the economy, improving its trading performance, and reducing regional economic inequalities.

It is tempting to compare the pharmaceutical and biotech sectors with other R&D-intensive, high productivity sectors such as aerospace and automotive. These are the kinds of areas that industrial policies have in the past focused on. But there is a growing recognition that we should give at least equal attention to those sectors of the economy which combine lower productivity with larger scale.<sup>49</sup> Here even relatively small increases in productivity could have a significant impact on the overall economy.

We should, therefore, think of health and social care as a big and important sector in its own right. So in the context of government support for industrial strategy, we need to ask, have we got the balance right between supporting pharma and biotech, and driving innovation and productivity increases through the wider health and social care sectors? Are we seizing the opportunities to create high value industries in medical technology, including digital technologies, to underpin the health and social care sector in the UK, and compete for large and growing markets around the world?

As the government's industrial strategy takes shape, these are the kinds of choices that need to be made, and which need to inform UKRI's developing strategy for public R&D. Our view is that these questions have not yet been clearly posed, much less answered.

### Three types of productivity: in R&D, healthcare and the whole economy

Productivity is a measure of the efficiency with which inputs are converted into outputs of value – increasing productivity enables us to get more from less. In this paper, we address three different kinds of productivity:

- Economic productivity: at the level of the nation, regions and industry sectors, most usefully expressed as labour productivity.
- **R&D productivity**: the effectiveness with which R&D expenditure translates into new products and processes, and generates economic value.
- Healthcare productivity: the effectiveness with which given inputs of money and labour produce improved health outcomes.

The performance of the entire national economy is measured by labour productivity – the value of the goods and services (as measured by GDP) produced by an (average) hour of work. Increases in labour productivity arise from a combination of capital investment and technological progress, and are fundamental drivers of economic growth and increased living standards.

Labour productivity in the UK has stagnated since the global financial crisis a decade ago<sup>50</sup> and is now 15 to 20 per cent below what would be expected if the pre-crisis trend had continued.<sup>51</sup> It is this stagnation of labour productivity - the worst performance for a century - that sets the wider economic environment, and has led directly to wage stagnation, a persistently challenging fiscal situation for the government, and sustained austerity.

The overall labour productivity of the economy is an aggregate; we can break it down to consider the contribution of different geographical regions or industry sectors. A regional breakdown reveals how geographically unbalanced our economy is.<sup>52</sup> London dominates, with labour productivity 33 per cent above the UK average. Of all other regions, only the South East is above the national average. Wales and Northern Ireland are 17 per cent below average, with regions in the English North and Midlands between 7 and 15 per cent below average.

There's a very wide dispersion of labour productivity across industrial sectors. In understanding their contribution to the overall productivity puzzle, it's important to consider both the level of labour productivity and the rate of growth. The pharmaceutical industry is particularly important to the UK here – its level of labour productivity is very high, so even though it only constitutes a relatively small part of the overall economy, shifts in its performance can have a material effect on the whole economy.

But recent years have seen a big fall in the rate of growth of labour productivity in the pharmaceutical industry.<sup>53</sup> Between 1999 and 2007, labour productivity in the pharmaceutical industry grew by 9.7 per cent a year – this excellent performance made a material difference to the whole economy, contributing 0.11 percentage points to the total annual labour productivity growth in the pre-crisis economy of 2.8 per cent. But between 2008 and 2015, labour productivity in pharma actually shrank by 11 per cent a year, dragging down labour productivity growth in the whole economy.

Labour productivity gains arise from the introduction of new, high value, products and improved processes. In the pharmaceutical industry, new products are created by R&D, with their value being protected by patents.

R&D productivity expresses the efficiency with which R&D produces value through new products and processes. This can be difficult to quantify: a new drug is the product of perhaps 15 years of R&D and for each successful drug produced many candidates fail. One simple measure is the number of new drugs produced for a given value of R&D; as we shall see, on this measure R&D productivity has fallen substantially over the decades.

Falling R&D productivity explains falling labour productivity in pharmaceuticals, with a lag time that expresses the time it takes to develop and test new drugs. This will be exacerbated if the total volume of R&D falls as well, as it has begun to do in recent years.

The recent weak performance of the UK economy can be linked in part to its low overall R&D intensity,<sup>54</sup> and this has been recognised by the government's commitment to raise this to 2.4 per cent of GDP. As we shall see, R&D intensity varies strongly across the country, with these variations being correlated with regional economic performance. The commitment to raise the overall R&D intensity of the UK economy is welcome, but it will only deliver the hoped-for economic benefits if overall R&D productivity across all sectors can be maintained or increased.

Of course, the purpose of health-related research and development is not simply economic. It aims to improve people's lives, reducing mortality and morbidity. But we can't avoid the economic dimension of healthcare either – in its 70th year, the pressures on NHS budgets are all too obvious.<sup>55</sup> So the idea that innovation – technological, social and organisational – can enable us to achieve the same or better healthcare outcomes for less money is compelling.

Healthcare productivity can be estimated by comparing inputs – labour, goods, services and capital expenditure – with some measure of the amount of treatment delivered. This needs to be adjusted for improved quality of care – for example, from improved survival rates, and measures of patient satisfaction. The ONS produces estimates of quality adjusted public service healthcare productivity,<sup>56</sup> which show an average increase of 0.8 per cent a year, between 1995 and 2015.

The context for this continuous improvement in healthcare productivity is an even larger increase in demand for healthcare.<sup>57</sup> For example, between 2003-2004 and 2015-2016, there was a 40 per cent rise in the number of hospital admissions per year among people aged 85 and over. Demand pressures are likely to continue into the future, so without further increases in healthcare productivity, quality will suffer and costs will rise.

These three aspects of productivity are linked. Falling R&D productivity in pharmaceuticals has led to falling labour productivity across that industry. That in turn has made a material contribution to stagnant labour productivity across the whole economy. And stagnant labour productivity has produced a government response of continuing austerity, putting pressure on health service budgets, and increasing the demand for improved healthcare productivity.

How can we break out of this trap? Improving the effectiveness and targeting of our R&D effort has to be a central part of any solution. Better R&D productivity will lead to improvements in labour productivity in pharmaceuticals, biotechnology and medical technology across the whole country, leading to sustained, geographically balanced economic growth. And if R&D is targeted towards improved healthcare productivity, that will lead to better health outcomes for everyone.

### 2.6 What else matters, apart from health?

Health is hugely important, but it's not the only thing that matters for the country. Decisions need to be made about the overall balance between research spending on health and other crucial areas of importance. How much resource and effort should be given to the challenge of shifting to a sustainable, low carbon economy? Should we be doing more to support productivity growth across UK industry? Do we need to rethink the decrease in defence and security-related research, given new geopolitical and strategic threats?

These are difficult and politically controversial questions, but that's all the more reason to address them with data, deliberation and seriousness of purpose. The UKRI moment is the right time for this discussion to get properly underway.

### 3

# **Politics**: how biomedical models shape policy thinking

If research in the biomedical sciences has been a UK success story, why shouldn't we simply have more of it? In this chapter, we consider the sustainability of these research fields, and the prospects of the pharmaceutical and biotechnology industries that are underpinned by them. And we explore a subtler, but more pervasive issue - whether the dominance of biomedical models privileges particular approaches to research, innovation and industrial policy, and to the challenges of improving the effectiveness of healthcare.

### What do we mean by a Biomedical Bubble?

The bubble metaphor can be applied in a variety of contexts:

- A speculative bubble, as developed for tulips in the 1630s, or dotcoms in the early 2000s.<sup>58</sup>
- An epistemic bubble, where individuals or groups are closed off from alternative views and voices (e.g. the 'Westminster bubble' or the 'filter bubble').<sup>59</sup>
- A valuation bubble, where share prices are artificially inflated (e.g. a 'carbon bubble' in the value of oil companies, which fails to account for the costs of climate change).<sup>60</sup>
- A social bubble, in which interactions between strong supporters (e.g. of an emerging technology or sector) create reinforcing networks, feedback loops and commitments beyond anything that can be rationalised through cost-benefit analysis.<sup>61</sup>
- An attention bubble, which crowds out the political, public and investment space for support of alternatives.<sup>62</sup>

We use biomedical bubble to convey several of these meanings. Biomedical research has far too much substance to constitute a formal speculative bubble, but it does reflect aspects of an epistemic, valuation, social and attention bubble.

### 3.1 Big pharma now - a broken business model?

There is a widespread view that the pace of innovation is accelerating, with new techniques and new technologies making research and innovation ever more productive, leading to a virtuous circle of exponential change. But this is not happening in the pharmaceutical industry. On the contrary, while the cost of inputs to pharmaceutical research are falling, the costs of developing new drugs - the outputs of R&D - are rising exponentially.

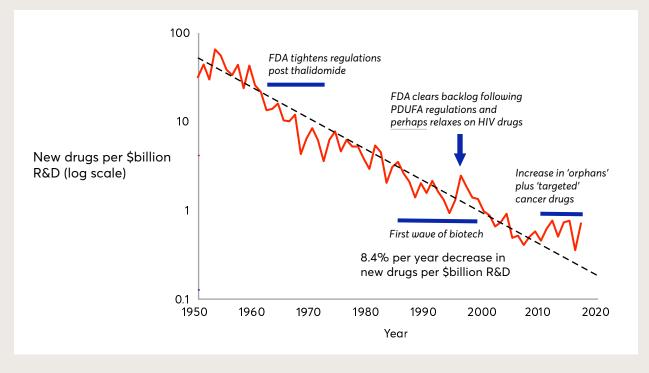


Figure 3.1. Eroom's law: the number of new molecules approved by the US Food and Drug Administration (pharma and biotech) per US\$bn global R&D spending.

Source: Plot after Scannell et al. (2012),<sup>63</sup> with additional post-2012 data.<sup>64</sup>

In the 1960s, by some measures a golden age of drug discovery, developing a successful drug cost US\$100 million on average. Since then, the number of new drugs developed per billion (inflation adjusted) dollars has halved every nine years. Around 2000, the cost per new drug passed the US\$1 billion dollar milestone, and R&D productivity has since fallen for another decade. This dismal tendency, which analyst Jack Scannell has called Eroom's Law, in ironic reference to Moore's law in computing - is clearly unsustainable. A slight stabilisation of the situation since 2012 is perhaps attributable to incentives for 'orphan drugs' for rare diseases.

The exponentially increasing cost of developing new drugs is directly reflected in low rates of return on R&D spending. A recent estimate puts this rate of return at 3.2 per cent for the world's biggest drug companies; substantially less than their cost of capital.<sup>65</sup> A more detailed study puts this into historical context.<sup>66</sup> The drugs launched between the late 1970s and early 1990s benefitted from relatively cheap R&D, growing markets and strong real-terms price inflation in the USA, and decreasing tax rates, yet produced rates of return only moderately higher than their cost of capital. New drugs are now being produced in a much less favourable environment, with expensive R&D, slower market growth, and a growing sense that recent levels of US drug price inflation are unsustainable.

If these estimates of rates of do reflect future reality, it is not clear that R&D expenditure can be justified as a good use of shareholders' money. Certainly, European pharmaceutical stocks are not valued in a way that reflects confidence in the future growth of the sector. It is also clear that low rates of return do not reflect a decrease in the cost of new drugs. On the contrary, the very high cost - especially of some anti-cancer treatments - is hugely politically sensitive, with a number of new drugs failing to pass the cost-benefit tests imposed by the National Institute for Health and Care Excellence (NICE), so not available on the NHS.

The price of new drugs reflects the pricing power of the pharmaceutical industry, which varies across the world. This pricing power is at its maximum in the US, where the healthcare system sustains drug prices at a higher level than is possible in the UK or European systems. If pharmaceutical companies do not have the pricing power sufficient to make their business plans add up, they won't do the R&D.

Differentials in pricing power for different therapeutic areas also account for the way priorities are set in pharmaceutical research. There is currently a massive emphasis on oncology: 37 per cent of the late-stage pipeline by forecast revenue is for new cancer drugs, with only 3 per cent in the cardiovascular area.

Diminishing returns to pharmaceutical R&D present an existential challenge to the UK's current model of biomedical research and innovation, so it is urgent that we understand the origins of this problem.

The fall in R&D productivity isn't happening because inputs are increasing in price. On the contrary, there have been exponential drops in the costs of genome sequencing and information technology (leading to massive improvements in bioinformatics). There are wider ranges of chemical libraries, and we should have an expanding biomedical knowledge base to draw on, underpinned by the share of resources being devoted to it.

Despite all this, the costs of the outputs of R&D - new drugs - continues to rise.<sup>67</sup> We are left with two broad (and non-exclusive) possibilities to explain this slow-down in R&D productivity. First, that there is something fundamentally wrong with our approach: the classical model of creating fundamental knowledge in basic cell biology and genomics, and then translating that knowledge into the discovery of new medicines is flawed.<sup>68</sup>

Second, that the process of discovering new drugs is encountering increasing headwinds, summarised by the idea that 'we've taken all the low-hanging fruit'. This phrase is commonly heard but is not a very precise analogy. There are several separate issues here:

- The 'Better than the Beatles' problem.<sup>69</sup> A new drug has to be better than existing drugs: a lot better, since drugs out of patent cost very little. The growing repertoire of existing drugs reduces the potential value of undiscovered drugs until the point at which it isn't worth spending money to develop them. This accounts, for example, for the low level of investment in hypertension, despite its continuing clinical importance. New drugs here would have to displace existing generics, which are very cheap and generally effective.
- Have we cured all the easy diseases? More precisely, there is an argument that we have cured all the diseases for which we have good screening and disease models. We have made good progress with diseases based on single gene defects that can be reproduced in animal models. But for diseases where it is less clear whether the animal models are good representations many solid cancers, and neurological diseases like Alzheimer's and motor neurone disease progress has been slow or non-existent.
- The drugs don't work. Perhaps the most far-reaching conclusion is that the assumption that there is a drug to cure every disease, even if still undiscovered, is incorrect. In this more pessimistic view, the idea of rational drug design in which protein binding sites associated with key biological processes are identified, and then a molecule is found which selectively binds to that site has almost run its course.

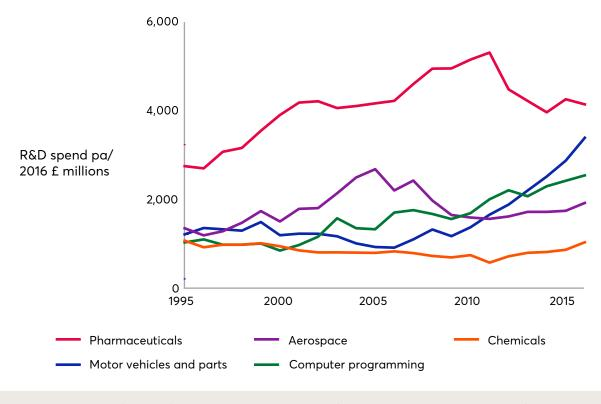


Figure 3.2. Business R&D by sector, expressed in constant 2016 terms. Source: Office for National Statistics (2017) Business Enterprise Research and Development (BERD) data, November 2017.

Source: www.ons.gov.uk/economy/governmentpublicsectorandtaxes/researchanddevelopmentexpenditure/ bulletins/businessenterpriseresearchanddevelopment/2016 [Accessed 22 June 2018]

The industry response to this issue has taken two forms. Pharmaceutical companies have tried to address the problem of falling R&D productivity directly, for example through AstraZeneca's 5R Framework.<sup>70</sup> This focuses decision-making on five technical determinants: the 'right target, right tissue, right safety, right patient, right commercial potential', and AstraZeneca claims that it has boosted the success rate from drug candidate nomination to successful completion of phase III clinical trials from 4 per cent (for the 2005 to 2010 cohort) to 18 per cent (for the 2012 to 2016 cohort).

Nonetheless, across the sector, 81 per cent of drug candidates are failing, with 84 per cent of failures at phase III arising from lack of efficacy. The drugs don't work, either because they don't effectively engage their molecular target, or because the scientific hypothesis on which they are based is incorrect.

At the same time, pressure from financial markets on the pharmaceutical industry has led to reductions in R&D spending on a significant scale. In real terms, R&D spending by the UK pharmaceutical sector peaked in 2011 and has since fallen by more than 20 per cent, reflecting an R&D shift towards physical and digital sciences.

The pharmaceutical industry, then, is in serious trouble. Our biomedical research enterprise largely depends on the pharmaceutical industry to translate its results into clinical benefit. The industry's ability to deliver on this is increasingly in doubt.

And it doesn't attract much public sympathy. High public trust in biomedical research is mirrored by low trust in the pharmaceutical industry.<sup>71</sup> Fewer than one in five think the industry is 'trustworthy' or has 'high ethical and moral standards',<sup>72</sup> and 67 per cent of people believe that clinical trials funded by industry are often biased to produce a positive outcome. Some might ask if these low levels of trust reflect some kind of public ignorance. But medical experts are even more sceptical, with 82 per cent of general practitioners agreeing that clinical trials funded by the industry are biased.<sup>73</sup>

### 3.2 What happened to the UK's biotechnology revolution?

For many years, the hope has been that a biotechnology revolution would cure the malaise of the pharmaceutical industry. At a global level, the impact of biotechnology has been substantial: six out of ten of the current best selling drugs are monoclonal antibodies.<sup>74</sup> This reflects the very high prices that US manufacturers can command for these biological agents, and regulatory barriers placed in the way of competing 'biosimilars'. The top placed drug is Humira, which (as mentioned earlier) was developed by Cambridge Antibody Technology on the basis of research from the MRC LMB, before being brought to market by the US firm Abbott (now AbbVie).

And yet none of the top six biotech drugs is manufactured or marketed by a UK company. Humira has brought substantial licensing revenues to Cambridge Antibody Technology and the MRC, yet the long-anticipated biotechnology revolution has not happened in the UK.<sup>75</sup>

The UK commercial landscape for pharmaceuticals and biotechnology remains unbalanced and dominated by two major players: AstraZeneca and GSK. The long-held aspiration for a middle tier of innovative, well-capitalised and profitable biotechnology companies has not materialised. The contrast with the US is stark, where four large and profitable companies - Gilead, Amgen, Celgene and Biogen - anchor a dynamic sector with more than 20 companies, each valued at more than US\$10 billion. This sector has brought many therapeutically valuable and commercially successful biological drugs to market.

Yet the importance of the biotechnology sector has been an article of faith for UK governments for more than 20 years, even when any notion of industrial strategy in other sectors was derided. So the failure of the UK to develop a thriving biotechnology sector at anything like the scale anticipated should prompt reflection on our assumptions about how technology transfer from the science base occurs. The most dominant of these is that biomedical science would be brought to market through IP-based, venture capital funded spin-outs. This approach has largely failed, and we are yet to find an alternative.

As discussed in chapter one, UK government sponsorship of the biotech industry began in 1980, with the foundation of Celltech with a large public stake. By the mid-1990s, Celltech and other public companies like British Biotech and Scotia were seeing their share prices rise, but after a 1996 peak, a series of setbacks caused a loss of investor confidence in the sector.<sup>76</sup>

Across the Atlantic, biotech companies saw valuations rise even faster, against the backdrop of the dot-com boom. Excitement around the Human Genome Project took valuations of genomic companies in particular into speculative bubble territory.<sup>77</sup> The subsequent market fall in 2001 was as painful as it was inevitable, and contributed to a general shift of emphasis in the UK venture capital community away from high risk, early-stage technology-based companies, to management buy-outs in more established sectors like retail.

By the 2000s, the most successful UK biotech companies had crystallised their value by being sold to larger companies. Celltech itself sold to Belgium's UCB for £1.5 billion in 2004; Cambridge Antibody Technology sold to AstraZeneca for £702 million in 2006, and Powderject sold to Chiron for £500 million in 2003. The biggest success was perhaps Shire, although this came by moving away from being a pure biotech company, and specialising instead in buying in late-stage drug candidates, to reduce risk. In 2008, Shire moved its headquarters to Ireland for tax reasons, reducing further its involvement in the UK, and is currently in the process of being acquired for US\$46 billion by the Japanese company Takeda.

The financial crisis hit the UK's still emerging biotech industry badly. In 2009, one commentary concluded "the UK's industry has suffered a near collapse in the past two years and now has little private or public investment and no candidates for world class companies".<sup>78</sup> According to this account, failure was down to "two interacting factors: first, undercapitalization, especially in the early stages of a company's evolution...and second, excessive expenditure on items other than R&D, and especially on board- and executive-level salaries."

By 2015, some signs of recovery were visible, with companies like GW Pharmaceuticals and Circassia successfully floated on the markets. A £205 million funding round was completed for Oxford spin-out Immunocore.<sup>79</sup> The sector was also helped by long-term investment from specialist groups such as IP Group and Imperial Innovations.

Such successes should be celebrated, but they need to be placed in context. The overall scale of the VC-backed sector remains tiny, in the context of the economy as a whole, and compared to the pharmaceutical majors. Between 2010 and 2015, total VC investments in pharmaceutical and biotechnology companies averaged just £60 million a year.<sup>80</sup>

Could the government do more to encourage VC investment in early-stage pharma and biotech firms? The total extent of current support is not widely appreciated. This takes indirect forms, through tax breaks given to all R&D-intensive companies (R&D tax credits), through specific tax breaks generated from profits from protectable intellectual property (the Patent Box), through to tax breaks given to investors in startup companies (Venture Capital Trusts and the Enterprise Allowance). It also takes the direct form of the government or its agencies (including EU agencies) injecting money directly into companies by taking equity stakes.

It is not always possible to separate out how much of this support goes to pharmaceutical or biotech companies, but here are some figures illustrating the scale:

- R&D tax credits. Annual cost: £2.875 billion (2015-16).<sup>81</sup> Assuming this is distributed between sectors in the same way as business R&D (likely a good assumption, as the total R&D expenditure found in the ONS BERD survey closely corresponds with the amount cited in R&D tax credit claims), about £570 million of this will have gone to the pharmaceutical sector (which accounted for just under 20 per cent of all business R&D).
- Patent Box.<sup>82</sup> Annual cost: £651.9 million (2014-15) up from £365 million (2013-14).
- Venture Capital Trusts (VCTs). Annual cost: VCTs raised £570 million (2016-17). Investments in these attract 30 per cent income tax relief.<sup>83</sup>
- Enterprise Investment Scheme (EIS). Annual cost: £460 million (2015-16). This supports direct investment into new high-tech companies.<sup>84</sup> About a quarter of companies invested in through VCTs and EIS were R&D-intensive companies,<sup>85</sup> and these reported 54 per cent of their funding was subject to tax relief.
- Direct investment in VC supported companies (all sectors) by government and its agencies (including EU). Annual cost: £293 million a year (average from 2010-15), compared to total UK VC investment of £323 million a year over the same period.<sup>86</sup>

VC-backed biotech companies have brought some useful technologies to market, and have created some value for individual inventors, their employers, and for investors. This modest success has left a big downside, though. The legacy of decades of uncritical cheerleading for the 'biotech revolution' has been an over-emphasis on spin-out companies as the most important route for knowledge transfer from the academic research base.<sup>87</sup>

There is ample evidence that other routes for knowledge exchange are more important: particularly through consultancies, partnerships and joint research projects with existing companies and, above all, the movement of trained people.<sup>88</sup> This distortion has affected other areas of science and technology. The experience of VC-backed 'cleantech' companies in the US is instructive. Between 2006 and 2011, US\$25 billion of VC funding was ploughed into clean energy firms, more than half of which was lost. Unsurprisingly, the bursting of this bubble led to a sharp reduction in available funding.<sup>89</sup>

The overemphasis on VC supported, IP-based spin-outs has also led to an undervaluing of other business models for new, R&D intensive companies. Research by David Connell has highlighted the importance of 'soft startups' in high-tech regions such as the Cambridge cluster.<sup>90</sup> A soft startup is one with a business model built on providing R&D-based services on a contract basis to paying customers. This contrasts with a hard startup, where companies are set up to develop and commercialise a new product based on scientific research, leading to protectable IP. Hard startups rely on venture capital for support for a long and uncertain period, without significant revenues, while soft companies can fund their development from customer contracts, in the process developing their technology and gaining insight into market demand. As soft companies mature they often are able to transition to a 'harder' business model, developing their own products based on proprietary technologies.

Cambridge Antibody Technology is best described as a soft startup. It had only very modest startup funding in 1990, and by 1993 was operating profitably on the basis of R&D contracts. Prior to its pre-IPO funding round in 1996, two-thirds of the £12.25 million of funding the company raised came from customer contracts. Following an IPO in 1997, the company had the resources to invest more in its own, proprietary programmes, but even at the point of its acquisition by AstraZeneca in 2006, roughly half of its £294 million revenue came from external contracts.

Another analysis of the Cambridge biotech cluster showed that most companies were funded by revenues - including research grants and R&D contracts - with only 13 per cent supported purely by investment.<sup>91</sup>

Overall, venture capital as a funding route for risky, science-based enterprises has failed in the UK. With most funding for early-stage technology companies now coming from the state, venture capital is essentially a nationalised industry. The overemphasis on VC-funded hard startups has distorted public policy. Too much weight has been given to using public funds to subsidise VC investment, and to intervene in that market directly. Instead, a higher proportion of public support should be given to using R&D grants and contracts to drive innovation and support young, technology-intensive companies.<sup>92</sup>

The emerging lesson is that for many areas of new technology in the material and biological world, where expensive research needs to be sustained over many years to produce a return, the venture capital supported spin-out simply doesn't make economic sense.

### 3.3 Biomedical science and its discontents

Our argument in this paper is not with health research. Far from it: the research and innovation needed to maintain a high quality health and social care system remain a high priority. Nor are we suggesting that there is no longer value in discovery-led biomedical research. It is possible to support these priorities while also recognising the growing tensions in our research system, which are often most acute within biomedical research. Many of the sharpest analyses of these tensions come from leaders within the biomedical research community, concerned that the system they inhabit is increasingly unsustainable. Four issues stand out.

### **Problems of reproducibility**

Science advances more quickly when researchers can test and verify the results of others, and not waste effort on false leads. Over the past decade, concern has grown about the scale of results that cannot be reproduced. This problem is widespread, but is particularly visible in biomedical science.<sup>93</sup>

A recent report from the Academy of Medical Sciences (AMS) summarises the issues: "The emphasis on novelty means that direct replication is surprisingly rare in biomedical science, even in areas where it is not prohibitively expensive or time-consuming. This means that, rather than science being self-correcting, whole lines of research can develop, based on shaky foundations."<sup>94</sup> Some irreproducibility is inevitable, given the natural variability in biological systems. But several studies have found levels that are higher than should be expected.<sup>95</sup> Fifty-two per cent of 1,576 scientists responding to a recent *Nature* survey agreed there is now a 'significant crisis'<sup>96</sup> of reproducibility, and 32 per cent a 'slight crisis'. Deliberate misconduct or fabrication of results is far less common than questionable or sloppy research techniques.<sup>97</sup> The AMS identifies six practices that contribute to irreproducibility:

- Data dredging (or p-hacking), which involves repeatedly searching a dataset or trying alternative analyses until a 'significant' result is found.
- Omitting null results, when scientists or journals decide not to publish studies unless results are statistically significant.
- Underpowered studies, which are too small to reliably indicate whether or not an effect exists.
- Technical errors, which may exist within a study, such as misidentified reagents or computational errors.
- Underspecified methods, which even in a robust study, may not be shared in enough detail to allow other scientists to replicate it.
- Weak experimental design, with methodological flaws that make reliable or valid results unlikely.

One recent analysis suggests that a combination of irreproducible findings and wider inefficiencies in research regulation and management, mean that up to 85 per cent of biomedical research efforts are wasted – equating to around US\$200 billion of annual investment worldwide (see Figure 3.3).<sup>98</sup>

The Biomedical Bubble: Why UK research and innovation needs a greater diversity of priorities, politics, places and people

### Figure 3.3.

Are research desisions based on questions relevant to users of research?	Appropriate research design, methods, and analysis?	Efficient research regulation and management?	Fully accessible research information?	Unbiased and usable research reports?			
<ul> <li>Low-priority questions addressed.</li> <li>Important outcomes not addressed.</li> <li>More than 50 per cent of studies designed without any reference to systematic reviews of existing evidence.</li> </ul>	<ul> <li>Adequate steps to reduce bias not taken in more than 50 per cent of studies.</li> <li>Inadequate statistical power.</li> <li>Inadequate replication of initial findings.</li> </ul>	<ul> <li>Complicit with other sources of waste and inefficiency.</li> <li>Disproportionate to the risks of research.</li> <li>Regulatory and management processes are burdonsome and inconsistent.</li> </ul>	<ul> <li>More that 50 per cent of studies never fully reported.</li> <li>Biased under-reporting of studies with disappointing results.</li> <li>Biased reporting of data within studies.</li> </ul>	<ul> <li>More that 30 per cent of trial interventions not suffieciently described.</li> <li>More that 50 per cent of planned study outcomes not reported.</li> <li>Most new research not interpreted in the context of systematic assessment of other relevant evidence.</li> </ul>			
Research waste							

Source: Macleod, M.R., et al. (2014) Biomedical research: increasing value, reducing waste. 'The Lancet' Vol.83, 101-105, January 2014.

If this estimate is correct, this problem could be a significant contributor to falling R&D productivity in the pharmaceutical industry. As we have seen, a high proportion of failures at the most expensive stage of clinical trials - phase III - arise from lack of efficacy. A proportion of these fail because the scientific hypothesis on which they are based is not correct. It is hard to quantify this proportion, however. Some of these failures will be due to poor quality, irreproducible research - though one should never underestimate the sheer difficulty of research in biology.

### Problems of incentive and reward structures

In the past five years, there have been a series of high-profile efforts from within the scientific community to address reproducibility, including Science Exchange, Registered Reports and the Reproducibility Project.<sup>99</sup> Various guidelines have also been produced to improve research practices.<sup>100</sup> Such initiatives are welcome, but there is only so much progress that can be made without addressing more systemic causes of poor practices: in particular, the reward and incentive structures at play within research. As summarised by one recent review: "A burgeoning number of scientific leaders believe the current system of faculty incentives and rewards is misaligned with the needs of society and disconnected from the evidence about the causes of the reproducibility crisis...".<sup>101</sup>

For researchers in biomedicine and other fields, maintaining funding relies on being able to demonstrate a regular flow of successful results, even though the significance and impacts of research can take years to become apparent. In the absence of better information, funders, institutions and policymakers often reach for available but inadequate metrics – the impact factor of a journal in which research is published, or an applicant's track record of earlier funding – as proxies for research quality and future potential. There is concern that this encourages scientists to aim for "short-term success instead of cautious, deliberative, robust research that will take substantially longer to produce less exciting (but more valid) findings."<sup>102</sup>

*The Metric Tide*, a 2015 independent review of the role of metrics in the assessment of research (which we co-authored), highlighted the risks of inappropriate weight being given to such proxy indicators, and the negative effects these can have on research cultures and diversity.<sup>103</sup> Other initiatives, including the San Francisco Declaration on Research Assessment and the Leiden Manifesto, have made similar arguments.<sup>104</sup>

*The Metric Tide* identified these challenges across the UK research system, but suggested they are particularly acute in biomedical science, where the value of research often appears to be judged less by its quality or clinical relevance, than by a tightly-sealed and metric-reliant circle of scientists, who edit and referee for leading journals, judge grant applications, and sit on assessment panels. This concern was reinforced by a correlation analysis that we undertook of the results of the 2014 Research Excellence Framework against a basket of bibliometric indicators. Across the REF Panels for clinical medicine and biological sciences, we found a strikingly high correlation between the scores awarded to papers and the impact factor of the journals they are published in.<sup>105</sup> Typically, only 10 per cent – 20 per cent of the papers published in a journal are responsible for its impact factor, so this hints at deeper flaws in the way research quality is being understood, measured and rewarded. This account of the UK system is echoed and reinforced in other international studies.<sup>106</sup>

A related problem is that researchers tend to over-prioritise publications and grant income as measures of success, at the expense of broader contributions to the health innovation system. A survey of biomedical researchers conducted by Bain for the Wellcome Trust found UK academics were about half as likely to patent as their counterparts in a top US cluster, with nearly a third of UK respondents saying that their decision was based on the need for publications 'to drive grants or my career'.<sup>107</sup>

### Problems of career pathways

In 2014, four giants of the US biomedical establishment, including a Nobel laureate and a former president of the National Academy of Sciences, joined forces to offer some uncomfortable truths to their community. In a high profile article, they opened on a celebratory note: "By many measures, the biological and medical sciences are in a golden age", before pinpointing 'a central flaw': "the long-held assumption that the enterprise will constantly expand...[which] has created a hypercompetitive atmosphere in which scientific productivity is reduced and promising careers are threatened." This imbalance between uneven funding and the size of the biomedical workforce has, the authors argue, created a situation where "even the most successful scientists and most promising trainees are increasingly pessimistic about the future of their chosen career."<sup>108</sup>

Similar issues are highlighted by Paula Stephan, who argues from an economist's perspective that the biomedical system has become grossly inefficient.<sup>109</sup> Researchers spend ever more time applying for, reviewing and administering grant proposals (up to 42 per cent of an average week, according to one survey). The system *"has particularly failed young investigators', with an 'over-supply"* of highly trained PhDs in larger quantities than can ever be absorbed into permanent positions. US universities now behave like 'high-end shopping malls', building state-of-the-art facilities and leasing them to faculty through indirect costs on grants and the buyout of salary. But the financial risks are also offloaded, particularly to those on soft money, further limiting their appetite for novel research.

A more recent study, by the US National Academies of Sciences, Engineering and Medicine (NASEM), suggests that the situation is worsening, with a growing gulf between the aspirations of biomedical researchers, and the career prospects that are open to them.<sup>110</sup> The NASEM study notes that: "There have been warning signs for years that the enterprise may be calcifying...Multiple national reports have been penned...But many of the recommendations have gone unaddressed." It presents new data showing that only 18 per cent of those trained to PhD level in the biomedical sciences in the US is employed in a tenured or tenure-track position six to ten years after their PhD. The average age at which researchers receive their first significant grant from the US National Institutes of Health has risen from 39 in 1990 to 44 in 2016. As a result, NASEM argues, the research career path is "increasingly unattractive, in terms of pay, duration, culture, risk-taking, and future job prospects...[in] an environment in which scientific misconduct appears to be increasing."

A steady flow of PhD trained scientists into industry or other sectors is of course one feature of a healthy research and innovation system. The question is whether the system is now out of kilter: whether training 82 biomedical researchers to PhD level for every 18 who stay in academia is an efficient use of financial and human capital? NASEM insists that it isn't, and recommends various measures to repair and strengthen the research career pipeline.

In the US, stop-start flows of investment, and a reliance on grant funding, have made these problems particularly acute. But similar patterns can be seen in the UK and elsewhere in Europe. A recent qualitative study of PhD and postdoctoral biomedical researchers in Austria found that *"a sense of crisis currently pervades the academic life sciences"*, caused by unsustainable growth, hyper-competition and an excessive reliance on narrow performance and publication metrics.<sup>112</sup> In the UK, reports by the Nuffield Council on Bioethics, Campaign for Science and Engineering and Science is Vital have all drawn attention to similar pressures on early career researchers.<sup>113</sup>

#### Problems of financial sustainability

In addition to the competing demands it places on individuals, the size and scale of the biomedical research enterprise is also straining the finances of some UK institutions. Large research-intensive universities like UCL, Cambridge, Oxford and Imperial have significant concentrations of biomedical research funding. Typical research council grants are awarded on the basis of 80 per cent of their full economic cost (FEC), with the institution making up the rest. But significant slices of biomedical funding are exempt from FEC – including from the National Institute of Health Research (NIHR), and biomedical charities such as Wellcome Trust and Cancer Research UK. The resulting shortfalls are covered in part through the quality-related (QR) block funding that universities receive. But for a number of universities, the QR is by no means sufficient – so biomedical research effectively becomes a loss leader.

David Price, Vice-Provost for Research at UCL, explains how research in its Faculty of Medical Sciences now operates at a significant loss – of up to £70 million each year – compared to other parts of the university. This is in part because of the volumes of NHS/NIHR funding that come through its links to several London hospitals, and around £90 million of grants each year from the Wellcome Trust. Price admits *"a big value for us institutionally of biomedical research is it pushes us higher up the university league tables, which in turn helps us to recruit students, especially from overseas."* But without an increase in QR contributions from government and charities, he worries that *"the current biomedical funding model is broken – it's simply unsustainable."* 

# 3.4 A bubble at bursting point?

So whether we look at the R&D pipeline of big pharma, the market for biotech startups, or the sustainability of the underpinning research enterprise, the biomedical model is in trouble. The tensions we have described are not unique to biomedical research. But across the UK research and innovation system, even with all the extra investment of recent years, they are most visible and acute in the biomedical arena.

In some respects, biomedical research is a victim of its own success. But it needs to own up to these problems and stop believing - and propagating - its own hype to policymakers and the public. Fortunately, many of the fiercest and most eloquent critics of the biomedical bubble come from within that community's own ranks.

From a UK perspective, adding yet more investment in the context of the 2.4 per cent R&D intensity target, without a reappraisal of research priorities, cultures and incentives, risks inflating the biomedical bubble to bursting point. Just as in 2014, Bruce Alberts and colleagues called on US policymakers "to confront the dangers at hand and rethink some fundamental features of the US biomedical research ecosystem",<sup>114</sup> so their UK counterparts must now do the same.

# 4

# **Places**: how biomedical science exacerbates regional inequality

Gross regional inequalities across the UK have become a political sore point, and biomedical research has played a part in exacerbating them. Inequality has many dimensions: economic performance is unevenly spread, and most core cities are underperforming; de-industrialised regions face seemingly intractable economic problems; and some of the poorest parts of the country lie in its coastal and rural peripheries. Profound inequalities in health outcomes - in mortality rates and incidence of cancer and cardiovascular disease - mirror these wider economic inequalities.

Investments that might lead to improvements in productivity are also regionally unbalanced: with the lion's share going to places that are already prosperous. This is true for research and development in general, but biomedical science is particularly concentrated. Well over half of all government and charity investment in health-related research takes place in London, the south-east and east of England. Health research spending is being concentrated in areas that are already the most prosperous, and any resulting gains in productivity will exacerbate economic inequalities.

The UK has the most regionally unequal economy in Europe.<sup>115</sup> It includes the region with the highest GDP per capita in the EU - inner West London. Yet its four least productive regions - Cornwall and the Scillies, South Yorkshire, Tees Valley and Durham, and West Wales and the Valleys - produce less output than any other region in north-west Europe.<sup>116</sup> As Philip McCann observes, "much of the UK resembles East Germany and the Northern Mezzogiorno while the southern parts of England and Scotland more closely resemble the richest parts of Norway, Germany and Austria..."<sup>117</sup>

Economists agree that innovation and technological change are the fundamental drivers of productivity growth. There is less consensus on the extent to which the benefits of formal research and development are localised to particular regions, but policymakers stress the importance of high value tradable goods and knowledge-intensive services in driving productivity growth in lagging regions, and the need to support those sectors.<sup>118</sup> So it is not surprising to find a correlation between the total R&D intensity in a region and its GDP per capita, as figure 4.1 shows.

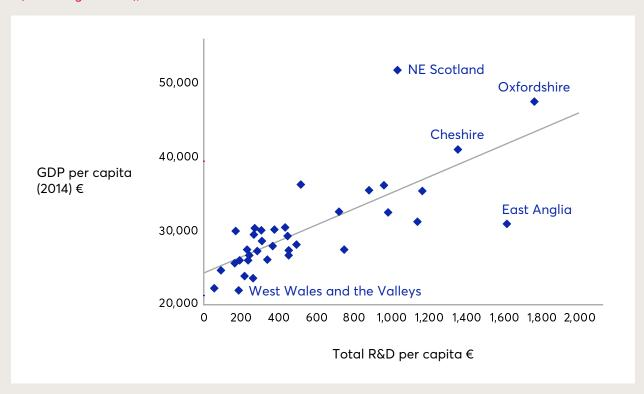


Figure 4.1. GDP per capita against total R&D (public and private) per capita by NUTS 2 regions (excluding London), 2014.

Source: Eurostat Gross domestic product (GDP) at current market prices by NUTS 2 regions [nama\_10r\_2gdp] and Intramural R&D expenditure (GERD) by sectors of performance and NUTS 2 regions [rd\_e\_gerdreg], all sectors.

This correlation is imperfect: clearly many other factors can drive or hinder economic growth. For example, the outlying position of north-east Scotland undoubtedly reflects the importance of the offshore oil and gas industry. Nor is the direction of causality obvious. Nonetheless, it seems clear that further concentrating R&D in areas of the country which are already the most prosperous can only exacerbate these inequalities.

In this context, the importance of publicly-funded health-related research - and particularly biomedical research - is that it is even more geographically concentrated than other sectors, and given its overall volume and weight, this unbalances the entire system.

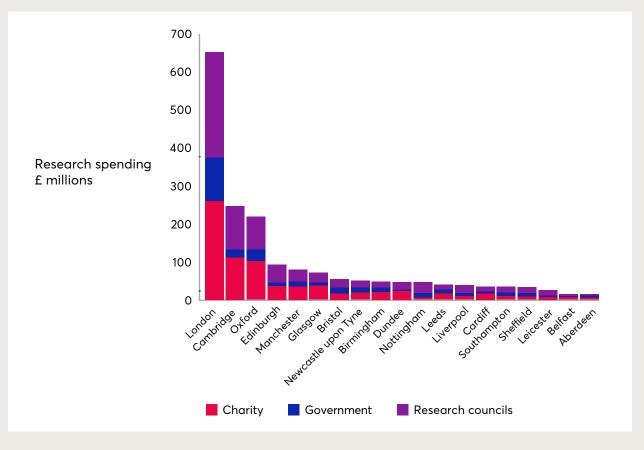
Of course, economic growth is not the only purpose of health-related R&D spending - we also expect it to have a direct impact on health outcomes. We have discussed already the mismatch between areas where research is focused and where the health burdens are the greatest. If we seek a closer alignment between research efforts and the causes of ill-health, the combination of geographical inequality in health outcomes and gross regional imbalances in R&D may form another barrier. Currently, we are concentrating the research we do in the parts of the country that are the healthiest, rather than the sickest. It isn't difficult to imagine that this might skew research priorities.

# 4.1 The gilding of the golden triangle

R&D in the UK is strongly concentrated in London and in the prosperous south and east of the country. These disparities in R&D intensity are strongly correlated with the inequalities in productivity and prosperity that make the UK the most regionally unbalanced economy in Europe. Three sub-regions of the UK - from a total of 40 - account for 41 per cent of its publicly-funded research.<sup>119</sup> These three sub-regions - Oxford and its environs, Cambridge and its sub-region, and inner West London - constitute the so-called 'golden triangle'.

Nowhere is this concentration more pronounced than in biomedical research. More than half - 54.9 per cent - of government and charity supported biomedical research takes place within the golden triangle.<sup>120</sup> Inequalities in public R&D spending drive regional economic inequality, and across public R&D, biomedical research is the most unbalanced of all.

Figure 4.2. Geographical distribution of health-related research supported by government and charities. These 19 cities receive more than 90 per cent of total funding; 55 per cent goes to London, Oxford and Cambridge.



Source: UKCRC 'UK Health Research Analysis 2014'.

This arises in part from the natural tendency for a concentration of research capacity to attract more research funding. Until recently, the research councils and Innovate UK have adopted a 'place-blind' approach to funding decisions as a matter of policy. But place-blind is not the same as place-neutral. A policy which makes 'excellence' its sole criterion for funding will naturally lead to concentration, through what Robert Merton described 50 years ago as the 'Matthew effect', a winner-takes-all dynamic within the science system.<sup>121</sup> Institutions with a strong research base will have better facilities and be more attractive to the best researchers, which in turn helps them to raise even more funding and make their facilities even more attractive.

This tendency has been accentuated by deliberate policy decisions. In 2000, the government decided to build a new synchrotron X-ray source, the Diamond Light Source, at the Harwell campus in Oxfordshire, replacing an older facility at Daresbury in the north-west.<sup>122</sup> This move was influenced by the Wellcome Trust, which contributed around £100 million of funding to the new facility, reflecting the growing importance of X-ray crystallography for structural biology. Another new facility, the Rosalind Franklin Institute, was announced last year for the same Oxfordshire location, with an initial investment of £100 million. This will develop new technologies for application in the life sciences.<sup>123</sup>

Most significantly, in 2016, the Francis Crick Institute opened near St. Pancras in London. Built with an initial £650 million investment from the MRC, Wellcome Trust, Cancer Research UK and three London universities (Imperial, King's College and UCL), this new national hub for biomedical research has 1,500 staff, of which 1,250 are scientists, and an annual revenue budget of around £160 million, making it the largest biomedical laboratory in Europe.<sup>124</sup> While there are some obvious advantages to this approach, the Crick will also undoubtedly lead to a further concentration of biomedical research in the golden triangle. Asked about these dynamics by the *Financial Times*, Sir Paul Nurse, chief executive of the Crick, has said: "We see ourselves with a role to support other places throughout the UK. It would be very difficult to do that if we were placed somewhere else, because it would automatically become local if it was in Birmingham or Edinburgh or Manchester, say. In London it can serve the national agenda much more straightforwardly."<sup>125</sup> This is one view - and an influential one, given Sir Paul Nurse's role not only at the Crick but as the original advocate and architect of UKRI through his 2015 review of the research system<sup>126</sup> - but it is not without critics or countervailing evidence, and sits in some tension with the Government's aspirations for industrial strategy and place.

# 4.2 The benefits of clustering

Concentration has its benefits, and the powerful clustering effect of the golden triangle has strengthened the science base in this area, and supported a wider innovation ecosystem, especially in and around Cambridge. The Cambridge biotech cluster is one of the most important in Europe, so it is worth looking in more detail at what has made it successful.<sup>127</sup>

The underpinnings are scientific: large, world-leading research institutions which generate innovations, intellectual property and (possibly even more importantly) attract outstanding global talent. In addition to the University of Cambridge, these include free-standing laboratories such as the LMB, with its string of Nobel prizes, the Wellcome Sanger Institute, which played such an important role in the Human Genome Project, and the Babraham Institute, founded as an agricultural research institute for animal health, but now focused on biomedical science.

A soft infrastructure of seasoned managers and venture capitalists has grown up around these research institutions, which tilt the odds in favour of new biotech startups. This is backed up by a physical infrastructure of innovation centres and science parks, and a network of support services, including contract R&D firms. Would-be company founders are encouraged by highly visible success stories and role models, and success breeds success, with major facilities such as AstraZeneca's R&D site relocating from Cheshire in 2016 to join the Cambridge cluster.<sup>128</sup>

How big can a cluster be? One widely used criterion is that talented workers should be able to change jobs without their children having to change schools, which links the maximum size of a cluster to a travel-to-work area. Anecdotal stories from Cambridge stress the need for even higher densities, to enable informal meetings and serendipitous encounters. Significantly, the Babraham Institute, based in the countryside some five miles from the city centre, stresses the number of its researchers who cycle to work, notwithstanding the brutal incline of the intervening Gog Magog Hills. Even in the more sprawling urban geography of the United States, the heart of successful clusters can be small. The highly successful Boston biotech cluster is focused on a small slice of the city, within a mile or so of Kendall Square.

On the other hand, the UK Bioindustry Association talks about the whole of the UK as a cluster, to be benchmarked against successful US clusters around Boston or the Bay Area in California. There is an acceptance, though, that *"realistically, the centre of gravity for this will be in the south east"*.<sup>129</sup> In 2014, as then Mayor of London, Boris Johnson launched the MedCity initiative to promote London as the centre of a life-sciences super-cluster, incorporating Oxford and Cambridge.<sup>130</sup> So to some extent, we can see the concentration of biomedical research in this region as a matter of policy, driven by the winner-takes-all dynamic of international competition.

But this concentration comes at a cost. There are opportunity costs: of growth foregone in the many parts of the country caught in a low innovation, low skills, low productivity trap. But there are also costs in the places where research is concentrated: of an overheating economy, with strained infrastructure and costs of living and housing that ironically threaten the very foundations of success, making it difficult for talented young researchers or entrepreneurs to settle there.

# 4.3 How many clusters can we have?

The growth of the Cambridge cluster was organic and mainly unplanned, for all that it was underpinned by large volumes of public spending in its research institutions. The MedCity concept of a super-cluster centred on London, but incorporating Oxford and the Cambridge cluster, is a more deliberate initiative, supported by new public investments such as the Crick Institute. This is regional industrial strategy at work.

Can we develop similar industrial strategies for the poorer parts of the country, as well as those regions that are already prosperous? Scale does matter, and so does the international context. Smaller clusters can be difficult to start, at risk of being subscale by international standards, and vulnerable when established. There are smaller clusters based around biomedical science, biotech and pharmaceuticals, for example around Dundee University, and in Cheshire, based on that region's historical strengths in fine chemicals. AstraZeneca's R&D move from Macclesfield to Cambridge illustrates well the risks that a golden triangle biomedical supercluster poses to these smaller clusters.

On the other hand, the need for innovation for health and social care beyond biomedicine, in the physical, digital, environmental and social domains, suggests that we could build clusters around new healthcare industries. These might well be located in less prosperous parts of the country.

The Government's ongoing programme of regional 'science and innovation audits' provide the basis for identifying places where there is an existing science, innovation and business base that such clusters could be built on. In the first wave of audits,<sup>131</sup> Manchester and Cheshire East identified health innovation as being one of two core strengths (the other being materials), and highlighted clinical trials and health informatics as two areas of opportunity. In the second wave,<sup>132</sup> Leeds picked out medical devices and diagnostics as strengths, based on an existing cluster of medical instrument manufacture and a growing digital health sector. Liverpool focused on the diagnosis, therapeutics and prevention of infectious diseases; an interesting choice because the main markets for such products are likely to lie outside the UK.

Opportunities in Manchester are hugely strengthened by the devolution of a £6 billion health and social care budget to the city's combined authority.<sup>133</sup> If the city is serious about using this budget to drive the innovation needed for a newly coherent health and social care system, and if appropriate infrastructure for innovation and skills can be built up, that could provide a strong draw for new businesses.

# 4.4 Where the ill people are

Perhaps the most telling indicator of the failure of a purely biomedical approach to health is the persistence of wide inequalities in health across our cities and regions. People living in the most deprived areas in England have on average the lowest life expectancy and conversely, life expectancy is higher on average for those living in areas with lower deprivation.<sup>134</sup> The differences are stark: men living in the most deprived tenth of areas can expect to live nine fewer years compared with the least deprived tenth, and women can expect to live seven fewer years.

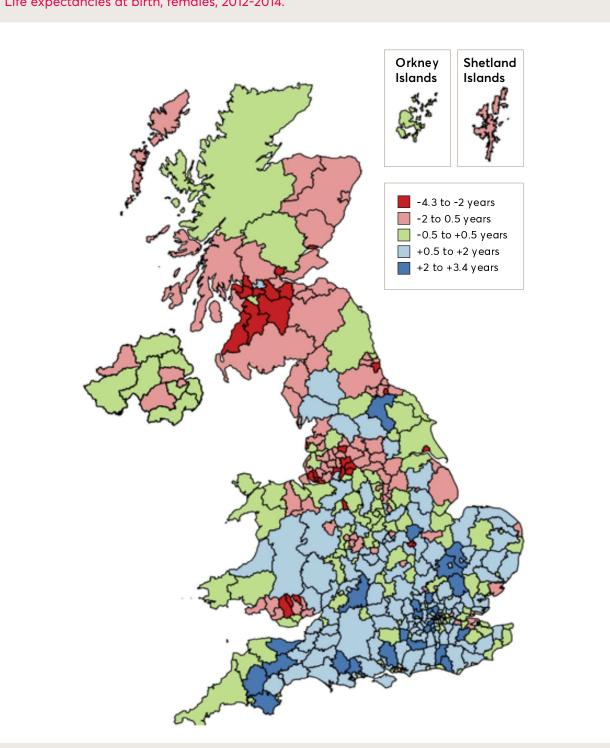


Figure 4.3. Regional variations in life expectancy across the UK, by local authority district. Life expectancies at birth, females, 2012-2014.

#### Source: ONS.<sup>135</sup>

Although deprived areas can be found in all regions of England, there is a higher concentration of deprived authorities in the north. In addition, life expectancy in local authorities within the same deprivation group is generally lower among authorities in the north than those in the south. So there is a persistent north-south divide in life expectancy and healthy life expectancy. Those in southern regions can on average expect to live longer and with fewer years in poor health than their fellow citizens further north.

The cost of this health inequality was stressed in Sir Michael Marmot's 2010 report on health inequalities in England.<sup>136</sup> Alongside the issues of equity and social justice raised, the economic benefits in reducing health inequalities would be substantial. Each year in England, the economic costs of health inequalities are estimated as productivity losses of £31-33 billion, reduced tax revenue and higher welfare payments of £20-32 billion, and increased treatment costs well in excess of £5 billion.

How important is the mismatch between where health-related research is done and where the burdens of ill-health are greatest? There are two issues to consider here: how fast does innovation diffuse from where it is developed, and how are priorities for research set?

If biomedical innovation was the main driver of health outcomes, and if the products of that biomedical innovation rapidly diffused across the country, then there would be a strong argument that the location of biomedical research would not matter from the perspective of health outcomes (the economic arguments would retain their force, however).

The second condition probably does hold: the use of new drugs and medical procedures can in principle be rapidly and relatively uniformly adopted across the country, supported by the guidelines and standardised clinical pathways produced by the National Institute for Health and Care Excellence (NICE).

However, the very existence of such deep-rooted regional health inequalities reinforces the conclusion that biomedical research, as driven by its current agendas, is far from the only ingredient in determining health outcomes. Research suggests that as little as 10 per cent of population health outcomes are determined by access to medical care: political, social, economic, environmental and cultural factors may be much more significant.<sup>137</sup> This suggests that the public health issues that these factors underlie need to receive far more attention than they do at present.<sup>138</sup>

This leaves the question of how the agendas of current biomedical research are set, and who determines those priorities? We argue in the next chapter that a wider range of perspectives need to be taken into account when research agendas for health are set. People in different parts of the country - patients, clinicians and health professionals, as well as the broader public - have widely differing health experiences, and these needs to be reflected in the breadth of perspectives that inform the formation of research agendas. The concentration of biomedical research in a few cities, where health problems are not always typical of the rest of the country, makes this more difficult than it could be.

# 4.5 The revolt against the elites

There is a further point to be made about the UK's regional inequalities in R&D spending. In recent years, we've heard a great deal about the political significance of revolts against elites, and heightened scepticism towards the notion of expertise. There is a widespread recognition that science needs to renew and retain its social license to operate, and this has prompted a new appreciation for the importance of public engagement with science and scientists, as we'll discuss in the next chapter.

The regional polarisation of research puts science in greater danger of being seen as captured and led by remote elites. If science is something that happens somewhere else, done by people they never meet, why should people in Redruth, Neath, Dudley or Hull think that it has anything to do with them? It would be particularly ironic if it is those areas of science that are most likely to attract public support - healthcare and medical-related research - that contribute to this alienation, through their extreme geographical concentration.



# **People**: who sets the agendas for biomedical research?

"In the future, the most valuable science institutions will be closely linked to the people and places whose urgent problems need to be solved; they will cultivate strong lines of accountability to those for whom solutions are important; they will incentivize scientists to care about the problems more than the production of knowledge."

Daniel Sarewitz<sup>139</sup>

### 5.1 Gene editing, Asilomar and epistemic bubbles

In December 2015, the US National Academies of Sciences and Medicine teamed up with the UK's Royal Society and the Chinese Academy of Sciences to host an historic meeting. Almost 500 scientists, ethicists, lawyers, and civil society groups from over 20 countries gathered in Washington DC for the International Summit on Human Gene Editing.<sup>140</sup> Over three days, they debated the scientific, ethical and governance dilemmas raised by human gene-editing research, and concluded with a statement calling for the creation of an ongoing international forum. This forum, they argued, "should be inclusive among nations and engage a wide range of perspectives and expertise – including from biomedical scientists, social scientists, ethicists, healthcare providers, patients and their families, people with disabilities, policymakers, regulators, research funders, faith leaders, public interest advocates, industry representatives, and members of the general public."<sup>141</sup>

Many of those who participated in the Washington DC summit saw it as a model of responsible self-governance by the scientific community, involving a diverse group of stakeholders. Parallels were drawn with earlier such efforts: particularly the influential 1975 Asilomar conference, which addressed the risks and regulation of recombinant DNA. In his opening remarks, David Baltimore, Nobel laureate and former president of Caltech, reflected how at Asilomar, 40 years earlier, "we believed that it was prudent to consider the implications of a particular remarkable achievement in science. Then as now, we recognized that we had a responsibility to include a broad community in our discussion."<sup>142</sup>

As Sheila Jasanoff and colleagues have pointed out, such an account mischaracterises the history and limitations of the Asilomar model. Rather than providing us with a template to apply to the choices and dilemmas raised by the biomedical sciences today, Asilomar shows how "under the guise of responsible self-regulation, science steps in to shape the forms of governance that societies are allowed to consider. As a first step, questions are narrowed to the risks

that scientists know best, thereby demanding that wider publics defer to scientists' understandings of what is at stake...When larger questions arise, as they often do, dissent is dismissed as evidence that publics just do not get the science."<sup>143</sup>

Among the attendees, nearly all of them biologists, at the original Asilomar meeting, there was a huge amount of expertise. What was missing was a plurality of perspectives. As Senator Ted Kennedy observed later, the scientists at Asilomar *"were making public policy.* And they were making it in private." As Jasanoff and colleagues describe, we can locate in the framing of Asilomar the source of subsequent battles over biotechnology: *"In retrospect, one can see the long, at times tragic, controversy over GM crops...as a reopening by global citizens of all the dimensions of genetic engineering that Asilomar had excluded."* 

Forty years later, the gene editing summit assembled a far broader range of participants. But even here, "the questions asked, the forms of expertise called upon, and the definitions of stakes for science and human life were all shaped by those communities most aggressively advancing the research."<sup>145</sup> And the debate quickly split into two streams which rarely crossed: the scientists present explored technical issues and attempted to quantify risks; while other participants grappled with broader social, political and ethical questions.

Expertise is vital as an input to decision-making. But we also have ample evidence from psychology and behavioural science of the fallibility of experts, and their susceptibility to confirmation biases, hubris and groupthink.<sup>146</sup> And as the Asilomar example illustrates, despite a professional commitment to organised scepticism, debate among scientists can be as susceptible to epistemic bubbles and echo chambers as that of any other community.

These are two distinct phenomena: an epistemic bubble develops when you don't hear views and voices from other sides; an echo chamber occurs when you don't trust those views.<sup>147</sup> Neither is of course uniquely found within biomedicine. But given the resources and relative power that biomedical scientists enjoy within the UK system, there is a risk that this community more than others ends up shaping key questions, dominating funding agendas, and closing down alternatives, sometimes without even realising it. So the debate about research priorities across health and social care ends up being derailed by a push for particular biomedical solutions. And what is at stake in such choices gets framed in narrow, technical terms.

## 5.2 Experiments in engagement

Pricking our epistemic bubbles and escaping our echo chambers requires more creative and determined efforts to engage with different groups and perspectives, to listen properly to what they are saying, and to feed their insights and concerns into decisions at a point when they can meaningfully influence outcomes. New institutions may also be required. For gene editing, Sheila Jasanoff and Ben Hurlbut propose a 'global observatory', able to gather information and promote exchange across disciplinary and cultural divides, and in doing so, broaden the way that problems are being framed.<sup>148</sup> Writing from a UK perspective, Simon Burrall advocates something similar: an international consortium able to facilitate dialogue between scientists, civil society, community groups and policymakers.<sup>149</sup> One could make similar arguments with respect to innovations in artificial intelligence, machine learning and driverless cars<sup>150</sup> (just as we and others did a decade or more ago over advances in nanotechnology).<sup>151</sup> The familiarity of these arguments makes them no less important – particularly at a time when, thanks to the creation of UKRI, so much is up for grabs in the direction and governance of our research system. Public engagement is now such an established feature of the landscape that it's easy to forget how far we have travelled. From the paternalistic talk of 'public understanding' of science in the 1980s, through three decades of often heated debate over GM foods, climate change, bees and badgers, we have reached a point where the volume and intensity of conversations between researchers and different publics – at schools, science festivals and in pubs; on blogs and Twitter; on TV, radio and YouTube – is a standout strength of UK research.<sup>152</sup>

The UK has also become a testbed for creative approaches to public engagement with science and technology. Health research has been at the forefront of this: since 1996, INVOLVE (part of the NIHR), has supported public involvement in NHS, public health and social care research, and is one of the largest publicly-funded programmes of this kind in the world. As Professor Dame Sally Davies, Chief Medical Officer, puts it in the foreword to one INVOLVE report: "No matter how complicated the research, or how brilliant the researcher, patients and the public always offer unique, invaluable insights. Their advice when designing, implementing and evaluating research invariably makes studies more effective, more credible and often more cost efficient as well."<sup>153</sup> There is a wealth of guidance and case studies on the INVOLVE website that can help researchers to put engagement into practice.<sup>154</sup>

Across the broader research landscape, one of the quietly radical measures in Gordon Brown's 2004 ten-year framework for science and innovation was the establishment of the Sciencewise programme, to support dialogue on policy issues involving science and technology.<sup>155</sup> Since then, Sciencewise has facilitated a vast array of experiments in public dialogue and engagement, across issues such as bovine TB; flood risk; bioenergy; fracking; space weather; and patient data.<sup>156</sup>

One positive example of engagement was in the lead up to the 2015 Parliamentary vote in favour of mitochondrial transfer. This was underpinned by a process involving more than 3,000 people in a series of deliberative workshops, focus groups, open meetings and opinion polls, to better understand the issues at stake, and identify what information people needed to reach informed views. Another is synthetic biology, where Patrick Middleton, then head of engagement at the Biotechnology and Biological Sciences Research Council (and now at UKRI), says that Sciencewise's contribution proved particularly useful: "What we learnt from the dialogue fed directly into our synthetic biology roadmap, and led us to overhaul the way we assess and evaluate the social and ethical dimensions of new grants."<sup>157</sup>

Yet despite these and other success stories, there is also a sense that public engagement has dropped down the agenda of research policymakers and funders in recent years – and was perhaps regarded by some as an indulgence in the period of austerity following the financial crisis. An overarching government 'vision for science and society' was last published in 2008, and while INVOLVE, Sciencewise and the other key players - including Wellcome Trust, British Science Association, Nesta and the National Coordinating Centre for Public Engagement - have continued to support many valuable activities, an injection of fresh energy and high-level commitment is overdue. So UKRI's recent pledge to "develop a new public engagement vision and strategy by March 2019" is welcome.<sup>158</sup>

## 5.3 Diversity dividends and collective intelligence

In many respects, the biomedical research community has a positive story to tell when it comes to diversity. A 2017 analysis by Elsevier of gender in global research, which looked across 12 countries and 27 disciplines, showed clearly that the highest representation of women is found among researchers in health and life sciences.<sup>159</sup> Funders like Wellcome Trust are now placing ever-greater emphasis on diversity and inclusion in their policies,<sup>160</sup> and working with others through initiatives like the EDIS Network (Equality, Diversity and Inclusion in Science and Health Research) to enable as many people as possible to contribute to the scientific enterprise.<sup>161</sup>

But there is still a lot more to be done. A review by a University of Sheffield team of the evidence for the benefits of a more diverse and inclusive biomedical and health research community highlights a number of gaps. The literature is dominated by US-based work, and by questions of gender, with some work on race/ethnicity, and comparatively little on other axes of difference. The common level of analysis is that of individuals, with far less work on dynamics of exclusion and inclusion at an organisational or systemic level, or on how multiple disadvantages can reinforce one another.<sup>162</sup>

In addition to the force of the moral and political case for diversity and inclusion, there is a solid evidence base to show it enables better science. Decades of research underscore the extent to which socially diverse groups are more creative and innovative than homogenous groups,<sup>163</sup> and as a recent editorial in *Nature* summarised: *"A more representative workforce is more likely to pursue questions and problems that go beyond the narrow slice of humanity that much of science (biomedical science in particular) is currently set up to serve."*<sup>164</sup>

For all of these reasons, it is encouraging to see the emphasis that UKRI is placing on diversity and inclusion, both in its strategic prospectus, and with a clear statement of ambition on its website: to *"embed equality, diversity and inclusion at all levels and in all that we do, both as an organisation and as a funder."*<sup>165</sup> An external advisory group, chaired by Jennifer Rubin, executive chair of the Economic and Social Research Council, will help to embed this agenda and develop an action plan by spring 2019.<sup>166</sup>

Despite these efforts, UKRI has already attracted some criticism for a perceived lack of diversity in its own governance structures. Of the 15 members on its main board, only one - Sir Ian Diamond - lives and works outside the south-east and golden triangle of London, Oxford and Cambridge.<sup>167</sup> Others have queried the high proportion of biomedical and life scientists on UKRI's main board,<sup>168</sup> and the low number of of black and minority ethnic appointments to the other research councils.<sup>169</sup>

Diversity in science, technology and society can take many forms.<sup>170</sup> If UKRI is to take seriously its commitments to equality, diversity and inclusion then it will need to reflect on the contours of the biomedical bubble, its effects on resource allocations, and on the models and assumptions that shape priorities. Science studies scholars such as Sheila Jasanoff have coined the term "sociotechnical imaginaries" to describe these "collectively held, institutionally stabilized, and publicly performed visions of desirable futures...attainable through, and supportive of, advances in science and technology."<sup>171</sup>

The challenge posed for policymakers by the biomedical bubble is how to ensure a more plural and inclusive range of inputs to decision-making, so that the sociotechnical imaginaries at play are more reflective of all that the UK's research base, regions and citizens have to offer. This brings us back to questions of balance in all its forms, and the contribution of different disciplines, sectors, geographic regions and funding modes to a vibrant and sustainable innovation system.

Above all, a commitment by UKRI to "embed equality, diversity and inclusion at all levels and in all that we do" will require it to look beyond individual protected characteristics fundamental and crucial as these are - to also consider the systemic aspects of equality and diversity in the way our R&D system is designed and operates.

Part of this is about the relationship between research and innovation performance and aspects of structural diversity - by disciplines, regions, institutions and support mechanisms - which remain poorly understood (*"criminally understudied and undervalued"*, according to one recent study).<sup>172</sup>

It also requires a willingness to look afresh at how concepts such as 'excellence', which run through UK funding policies like letters through a stick of rock, create their own hierarchies and forms of exclusion. As we described earlier, 'excellence' has been used as the justification for an ever-greater concentration of research spending in the biomedical sciences and in the golden triangle. But whose 'excellence' and what does it even mean? As one recent commentary asks: "Is there a single standard for identifying this apparently ubiquitous quality?" or is excellence both unreliable as a measure of actual quality and "dangerous rhetoric that undermines the very foundations of good scholarship?"<sup>173</sup> Similar questions apply to the language of 'future leaders' and 'rising stars', which is prominent in the fellowship schemes now available to early career researchers, but can be exclusionary and off-putting to many in the way it frames individual career pathways and criteria for success.

In the context of the 2.4 per cent of GDP target for R&D investment, there has to be a further broadening out of perspectives and an opening up of the ways that the UK designs, implements and evaluates its policies for research, innovation, health and social care.<sup>174</sup> Ensuring diversity and inclusion will be crucial, as will new forms of public engagement and dialogue. For UKRI, particular opportunities lie in harnessing what Geoff Mulgan calls 'collective intelligence' - a mixture of human, machine/AI and group capabilities - to support prioritisation and decision-making.<sup>175</sup>



# Beyond the bubble: the opportunity of UKRI

"This is a significant moment – we are an organisation with over 7,000 staff across the world – from Swindon to Antarctica and from Beijing to the Boulby Mine. Our work will span all research disciplines at scales ranging from the galactic to subatomic and we will partner with UK and international businesses in every sector."

#### Sir Mark Walport, Chief Executive, UKRI<sup>176</sup>

On the evening of 14 May 2018, a crowd of around 300 researchers, university and business leaders thronged the entrance hall of the British Library in London for the official launch of UK Research and Innovation (UKRI). Representing the biggest shake-up of the UK funding system for decades, UKRI brings the seven research councils, Innovate UK and a new body, Research England, under one roof for the first time. By 2020, UKRI will have a turnover of almost £8 billion a year. In return, it promises a step-change in research and innovation performance.<sup>177</sup> Speakers at the launch all underlined the significance of UKRI's 'once-in-a-generation' opportunity.

The other star of the show was a 55-page strategic prospectus, which sets out UKRI's initial priorities. Alongside the new governance arrangements for research, UKRI's birth has seen a growing portion of R&D funding being channelled through cross-cutting, challenge-directed schemes.<sup>178</sup> In its prospectus, UKRI commits to taking a fresh look at funding balance and priorities: a task handed originally handed to Sir Paul Nurse in his 2015 review of the research councils, but sidestepped at the time in favour of a focus on the case for structural reform.<sup>179</sup>

The work that is now ongoing to flesh out UKRI's strategy, sharpened by the government's target for public and private R&D investment to reach 2.4 per cent of GDP by 2027, offers a moment of rare opportunity to think more openly and deliberately about the principles that underlie prioritisation and balance across our research and innovation system. There are also approaches from other national systems that UKRI can draw on: the 2017 Naylor review of the Canadian science system is one useful example.<sup>180</sup> In this final chapter, we draw together our conclusions and offer some recommendations for how to make the most of the UKRI moment.

#### **Recommendation 1**

In the context of the government's 2.4 per cent of GDP R&D intensity target, UKRI should lead a debate about the nation's research and innovation goals, missions and priorities - for health, defence, energy decarbonisation, economic productivity and so on - and the optimal balance of funding to deliver these.

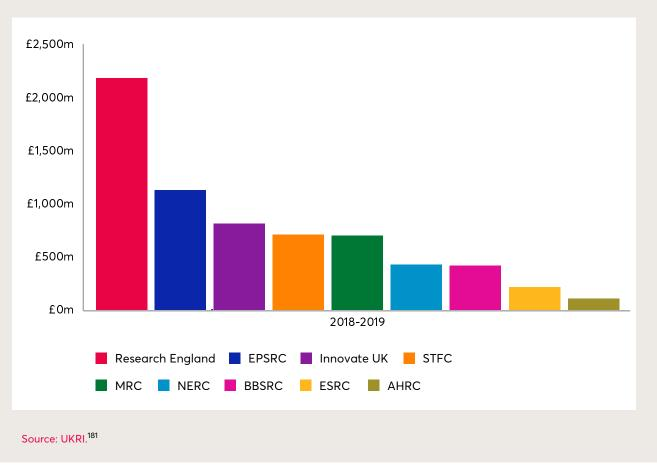


Figure 6.1: Breakdown of 2018/19 funding allocations between UKRI councils. This includes funds for cross-council programmes that individual councils manage on behalf of UKRI, but not centrally-held UKRI funds.

# 6.1 The return of industrial strategy

Industrial strategy is now firmly back in vogue. The weakness of the UK economy since the financial crisis - in particular, the pronounced slow-down in productivity growth that has had such a depressing effect on growth and living standards - has removed the inhibitions preventing governments since the 1980s from thinking they should intervene directly in the economy. In November 2017, the government released an Industrial Strategy white paper which enshrines the need to create 'the world's most innovative economy' as the first of its five foundations of productivity.<sup>182</sup>

The independent Industrial Strategy Commission (of which one of us was a member) called for an industrial strategy with health and social care at its centre, and stressed the importance of using the state's purchasing power to create new markets and drive demand for innovation.<sup>183</sup>

The government's white paper identifies four 'grand challenges', one of which is an 'ageing society'. These challenges will inform priorities for the £4.7 billion Industrial Strategy Challenge Fund (ISCF), which represents a substantial increase to the government's R&D spend. The white paper also recognises the large regional imbalances in R&D spending.

One of the key instruments of industrial strategy to date has been the development of 'sector deals', described as "partnerships between the government and industry on sector-specific issues". Four sector deals were announced in the white paper; one of which was for life sciences. This reflects the privileged place of biomedical science, which for some years has had its own mini-department within government, the Office for Life Sciences, set up in 2009 to coordinate activities in support of this sector.

Sir John Bell, Regius Professor of Medicine at Oxford and former President of the Academy of Medical Sciences, was commissioned by government to develop proposals for a life sciences industrial strategy, which he published in August 2017.<sup>184</sup> The government responded four months later with its life sciences sector deal.<sup>185</sup>

This document proposes a number of measures that in themselves are valuable. However, we argue that thinking of the 'life sciences' as an industrial sector is a wrongheaded approach, which reflects a lack of clarity of purpose. It cannot be the basis for a coherent industrial strategy, because the life sciences are not an industrial sector.

Rather we need to start by being clear about what the strategy is trying to do:

- Is it a sector strategy for the pharmaceutical/biotechnology industry?
- Is it a strategy for research to underpin the health and social care system of the UK?
- Or is it a science push strategy, underpinned by an implicitly linear model of innovation?

This approach is not a helpful basis for organising academic research, either. The implicit definition of life sciences that underpins it is both too wide, and not wide enough.

On the one hand, biology has wider applications than medicine, important though that is. The life sciences are important to underpin our understandings of animal health, agriculture, fisheries and industrial biotechnology. They are vital for understanding our environment and ecosystems, and how these are changing. And we shouldn't neglect the importance of genuinely blue skies research in this area: big questions about what life is, how it works and how it arose are some of the greatest challenges in science today, and well worth studying in the absence of any direct applications.

On the other hand, the science and technology that is needed to underpin innovation in healthcare goes well beyond life sciences. It should include include physical sciences and engineering, especially in digital technology. And the social and behavioural sciences are also crucially important in understanding the organisational changes needed if new technologies are to be effective, and the wider societal and economic determinants of health and wellness.<sup>186</sup>

In summary, there's more to biology than the biomedical life sciences - and the sciences that underpin health go well beyond the biomedical life sciences. Healthcare innovation in future will come as much from the physical, the digital, the social and the environmental as from the biomedical. So it simply doesn't make sense to base an industrial strategy around an incoherent 'life sciences sector'.

This doesn't mean that health and social care, and the industries that support them, should not be at the centre of industrial strategy. They should be - but with a clearer recognition of the different objects and purposes that need to be distinguished. The idea of a 'life sciences industrial strategy' reflects at least four quite different goals:

- To promote the productivity and international competitiveness of the UK's pharmaceutical and medical technology industries.
- To foster the innovation needed to make the UK's health and social care system more humane, effective and affordable, in the context of changing demography.
- To support the productivity of the UK's wider economy through ensuring a healthy workforce, and reducing the costs of avoidable ill-health.
- To support an outstanding and internationally competitive research base in relevant areas of science and social science.

These goals sometimes reinforce each other; at other times they are in tension. The essence of a strategic approach is to make these choices explicit and deliberate between them in an intelligent and accountable way.

#### **Recommendation 2**

In its strategic prospectus, UKRI commits to reviewing the balance of funding across the UK R&I system. This review must be open, inclusive and evidence-informed, addressing multiple dimensions of balance: between individual disciplines and councils, and new cross-disciplinary schemes; between quality-related (QR), responsive mode and directed funding for industrial strategy, global challenges and other strategic priorities; between the south-east of England and the rest of the UK.

# 6.2 An industrial strategy for the pharmaceutical, biotech and medtech sectors

The industrial strategy is rightly focused on the UK's overall poor productivity performance, and on regional disparities in productivity. There are flourishing sectors in pharmaceuticals, biotechnology and medical technology, which contribute strongly to the UK's GDP and to its balance of trade. The overall scale of the pharmaceutical and medtech industries, together with the research services industry that supports them, has been estimated as follows (including direct and indirect contributions).<sup>187</sup>

	GVA/£bns	Employment/000's	Tax/£bns
Pharmaceutical industry	15.7	312	4.1
Life sciences research	3.2	26	1.1
Medical technology	11.5	144	3.3
Whole UK economy <sup>188</sup>	1,639	30,755	647

#### Table 6.1.

The pharmaceutical industry is a significant part of the economy - representing about 1 per cent of the economy in terms of gross value added (GVA) and employment. And its productivity is very high. According to Eurostat, direct GVA per employee was  $\leq$ 190.7k in the pharmaceutical sector, compared to  $\leq$ 70.6k for the manufacturing industry as a whole, and exceeding the value of  $\leq$ 144.5k for motor vehicles, trailers and semi-trailers - another high productivity sector.<sup>189</sup>

So pharmaceuticals contributes above average productivity to the UK economy on a material scale. We should be concerned about the long-term sustainability of the industry in the light of falling R&D productivity and the resulting challenges to its business model. A recent sector-level analysis of the UK's productivity puzzle identifies the pharmaceutical sector as having suffered one of the largest collapses in labour productivity growth in the last decade.<sup>190</sup>

Industrial strategy should support the pharmaceutical industry to respond to these challenges. It should not be forgotten that this is a manufacturing industry, based as much on the chemical engineering of formulating medicines, as on the discovery of those medicines in the first place. The life sciences industrial strategy is right to highlight this through its commitment of: *"£162 million to develop the manufacturing infrastructure for innovative medicines and enable small and medium-sized businesses to produce advanced therapies."* 

The pharmaceutical sector is important to the UK economy because of its productivity and contribution to international trade. But it does not primarily respond to the UK's needs and priorities for healthcare. The NHS is rigorous about testing the cost-effectiveness of new drugs through NICE, and we have frequently seen assumptions of cost-effectiveness being questioned, especially for the kinds of new cancer drugs that dominate the industry's product pipeline. The most important market, by far, for the UK pharmaceutical industry is the US, not least because the peculiarities of its healthcare system sustain extremely high drug prices. So a UK industrial strategy based on pharmaceuticals and biotechnology is, in effect, a bet on the impossibility of reforming the US health system.

#### **Recommendation 3**

The purposes of the government's Life Sciences Strategy should be more clearly articulated and separated into two distinct strands: a strategy for the UK's pharmaceutical and biotech industries; and a wider strategy for its health and social care systems. As part of this, UKRI should make targeted interventions to support the pharmaceutical and biotech sectors as they tackle a deepening crisis of R&D productivity, and to accelerate the development of an internationally competitive medtech sector.

# 6.3 The innovation we need for health and social care

The biomedical bubble focuses attention on one dimension of healthcare related research: in pharmaceuticals and biotechnology. But the health and social care sector forms a significant part of the wider economy and is, by common consensus, in great need of innovation, yet structurally not very innovation-friendly.

It is important to appreciate the scale of health and social care - it represents about 10 per cent of the UK economy by GVA and by employment, with total spending in 2015 of £195 billion (£185 billion on health and £10 billion on social care).<sup>192</sup> The proportional significance of the sector is likely to increase as the population ages. So an industrial policy for health and social care needs to be driven by the need to make healthcare affordable, as well as effective.

New drugs are important: for example, if the long, enormously expensive, and so-far entirely unsuccessful worldwide effort to find an effective, disease-modifying treatment for Alzheimer's disease were to succeed, that would be transformational.<sup>193</sup> And given the diminishing returns from the process of discovering new drugs, finding new uses for old drugs may grow in importance. Precision medicine: using better genomic and other diagnostic data at the level of individual patients to establish at the outset which treatments are most likely to work, will reduce unnecessary and ineffective interventions.

But increasingly, the innovation that matters will not be biomedical - it will be about the digital, the physical, the social and the social, the environmental and the behavioural. New devices and systems will exploit the potential of ubiquitous sensing and digital technologies, and new ways of organising health and social care will need to be devised to benefit from them.

Key to this strand of industrial strategy must be using the purchasing power of the NHS to create and nurture markets that drive the development of these new products, systems and services. This means clarity about the impact it is looking for, the evidence it needs, who entrepreneurs should talk to, and how its decision making works. It also means engaging with innovators from an earlier stage to shape ideas into useful products and services. This in turn will give opportunities for our companies to refine new products and services with export potential. NHS England spends about £9 billion a year on procurement, excluding medicines: more or less equally divided between everyday goods and services, medical consumables and high-cost medical devices. The cost of medicines adds another £15.5 billion.<sup>194</sup>

The Small Business Research Initiative (SBRI) is one way in which government procurement can be used to drive innovation. SBRI Healthcare is part of the SBRI led by NHS England, in collaboration with the Academic Health Sciences Networks, which provides fully funded R&D contracts to innovative small companies to address healthcare problems, with positive outcomes for the NHS and its patients, the businesses involved, and the wider economy.<sup>195</sup> Yet the scale of this programme - around £13 million per year - is derisory, compared to the overall NHS procurement budget, or the scale of publicly-funded biomedical research.

The most ambitious proposal in Sir John Bell's recent report was for a Health Advanced Research Programme (HARP) - modelled on the US Defence Advanced Research Projects Agency (DARPA) - "to undertake large research infrastructure projects and high risk 'moonshot programmes', that will help create entirely new industries in healthcare."<sup>196</sup> This appeals to the widespread outbreak of DARPA-envy amongst UK policymakers - and of course, in DARPA's long track record, there is much to be envious of. But as Stian Westlake has pointed out, this success needs to be understood in the context of DARPA's own scale as a US\$3 billion a year operation, and more importantly, of the far larger US defence-related innovation ecosystem that DARPA fits into.<sup>197</sup>

There are important lessons to be learnt from DARPA, which any HARP-like programme should heed. DARPA is driven by a very clear strategic priority: to make sure that the US military is always in a position of overwhelming technological superiority. DARPA's success in part arises because it is closely connected to the people who own the problems that its programmes are trying to solve. For DARPA, that means generals in the US military. And the problems that DARPA tries to address are concrete, rather than vague aspirations. Can you build a legged robot that can carry loads for an infantry squadron? Can you create a handheld version of a cabinet sized GPS unit? It is easy to see how projects like these arose from the soldiers that DARPA is intended to serve.

For a health equivalent of DARPA, the owners of the problems are the NHS, and the local authorities responsible for social care. Primary input into problem selection needs to come from clinicians, patient groups, and carers. Businesses are important, both as potential providers of solutions, and as beneficiaries of any new opportunities that innovations should give rise to, but they don't own the problems, and neither do academic researchers.

New devices by themselves are not enough; the systems and organisations where they will be used need to change to make the most of them - so the challenge is often one of coinnovation of technologies and systems. At a minimum, technological innovations need to be developed in the clinical context in which they are going to be used, and there needs to be a commitment from participating health and social care organisations to reform working practices to make the most of these. And companies that might develop new technologies need a stronger commitment at the outset that the NHS will support a market for successful innovations. The NHS Testbeds programme is one attempt to bring these ingredients together.<sup>198</sup>

Public health should be another priority of this strategy, as avoidable poor health across labour markets is a substantial drag on productivity, alongside its other human and social costs. The total costs of working-age ill health are estimated to exceed £100 billion per year; the value of lost work and other costs to employers is estimated to be £40 billion per year; and the cost to taxpayers – in benefit costs, additional health care and foregone taxes – is estimated at over £60 billion.<sup>199</sup>

It is striking that since 2011, the rate of improvement in mortality rates in the UK has markedly slowed.<sup>200</sup> The reasons for this are unclear, but seem likely to be related to public health issues rather than a slow-down in the outcomes of biomedical research. As we have discussed already, significant health inequalities persist across the UK, many of which again seem likely to reflect public health factors.<sup>201</sup>

The social determinants of health include the strength of family and community ties, the economic situation of individuals and communities, the quality of housing, education and skills, and the availability of rewarding work. Transport systems can promote health by encouraging exercise, but can also contribute to polluted environments and accidents. Poor diet remains one of the biggest risk factors.<sup>202</sup>

We discussed in chapter two the case of cardiovascular diseases - coronary heart disease, strokes and other diseases of the circulatory system - which still account for more than a quarter of all deaths in the UK. The dramatic fall in death rates for cardiovascular disease, 73 per cent down between 1974 and 2013, in part resulted from biomedical science. There were new interventions and treatments: aspirin, statins and stents, for example. But analysis of the decline in coronary heart disease mortality between 1981 and 2000 shows that more

than half of the fall came not from improvements in medicine, but in public health: largely people smoking less, and taking more exercise.<sup>203</sup> Public health improvements need to be underpinned by evidence, but to be effective they need policy changes, underpinned by social and behavioural science.

The focus now for further improvements in cardiovascular disease is falling on air quality.<sup>204</sup> It is estimated that globally the ultra-fine particles referred to as PM2.5 caused 4.2 million deaths and 103.1 million lost years of healthy life in 2015, representing 7.6 per cent of total global mortality, so the fifth largest risk factor.<sup>205</sup>

Very substantial contributions to PM2.5 pollution come from diesel engines, and there are now calls for diesel engines to be suppressed in major cities like London.<sup>206</sup> Yet the fraction of new cars with diesel engines has dramatically increased in the last 15 years, in part driven by tax incentives. The toxic properties of combustion-derived nanoparticles, and the particular importance of diesel exhaust in this context, are not a recent discovery: they were well understood more than a decade ago.<sup>207</sup> It is tempting to think that, if toxicology and environmental health had the same academic esteem as the more fashionable branches of biomedical science, this knowledge might have been acted upon sooner.

## **Recommendation 4**

The research system needs to scale up investment in integrated strategies for innovation in health, public health and social care. In the past decade, government has demonstrated its commitment to cutting-edge biomedical science through the establishment of the Francis Crick Institute. A similar commitment is now needed to a National Institute for People Powered Health,<sup>208</sup> able to harness patient and community participation to improve the effectiveness of the health and social care system including effective preventative approaches that address the social, behavioural and wider determinants of health. This could be delivered at a fraction of the cost of the Crick Institute but bring just as much benefit to the UK population, particularly if it was located outside the south-east of England.

# 6.4 Pushing for 2.4 per cent R&D intensity - what kind of research and where?

As mentioned earlier, the government has set an ambitious target for the UK economy to attain an R&D intensity of 2.4 per cent by 2027: that is to say, total expenditure on R&D, including business, government and charitable investment, should rise to 2.4 per cent of GDP, from its current level of about 1.7 per cent. Such a target is widely supported, including by all the main political parties, in recognition of the persistently low R&D intensity of the UK economy, and the likelihood that this is connected with its weak productivity performance.

A target expressed as a fraction of GDP has the disadvantage of depending on the future performance of the economy. To translate the target into cash terms, below we have modelled two scenarios. The first of these assumes the rates of growth predicted to 2022 by the Office of Budgetary Responsibility (OBR) in its latest forecasts. These are not particularly optimistic, predicting annual growth in the range 1.3 – 1.8 per cent. After 2022, we assume a constant growth rate of 1.6 per cent, the OBR's final forecast value.

In the second, we have assumed no growth in GDP at all. One hopes that this is a lower bound. In both cases, we assume that the overall balance between public and private sector funding for R&D remains the same.

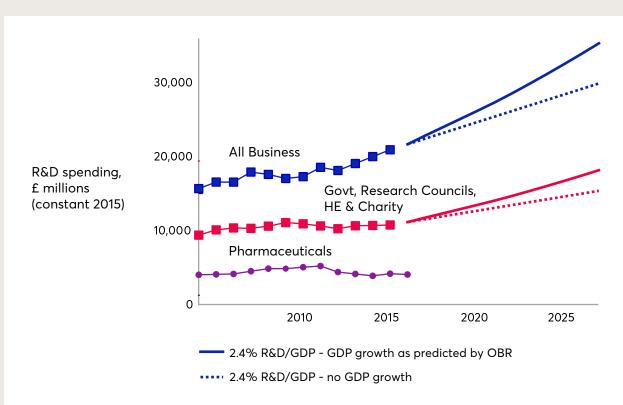


Figure 6.2: Growth in R&D spending needed to reach the 2.4 per cent R&D intensity target by 2027.

Source: Data points show actual expenditure by sector, up to 2015, adjusted for inflation (source: ONS),<sup>209</sup> together with expenditure in the pharmaceutical sector (source: ONS BERD, November 2017 release).<sup>210</sup> The lines are projections of the growth that would be required to meet a target of 2.4 per cent of GDP by 2027. Solid lines assume that GDP grows according to the latest predictions of the Office of Budgetary Responsibility up to 2022, and then at 1.6 per cent per annum thereafter. Dotted lines assume no growth in GDP at all. In both cases, it is assumed that the balance between government and business R&D remains the same.

Assuming the modest growth scenario, this means that total R&D spending needs to increase by £22 billion, or 41 per cent, between 2015 and 2027, from a total of £32 billion to £54 billion. To put this into perspective, over the previous 11 years, between 2004 and 2015, spending increased by £6.6 billion, or 26 per cent.

Some of this spending is directly controlled by government. The plot splits the spending by where the research is carried out: in 2015, research in government and research council laboratories and in universities amounted to one-third of the total, so £10.7 billion. This would need to increase by a further £7.4 billion.

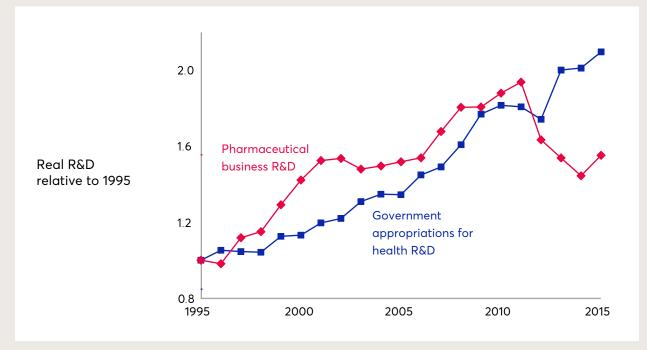
As the plot shows, government spending on R&D has been essentially flat since 2004. In the autumn 2017 budget, it announced R&D increases amounting to £2.3 billion by 2021-2022. This is significant, but not yet enough – it needs to be more like £3.5 billion to meet the trajectory towards the target. So the pressure is on for a clear roadmap to increased investment.

At the UKRI launch, Sam Gyimah MP, minister for universities and science, rehearsed the line that he is clearly honing for the next spending review, preparations for which will begin soon: "We commit: 2 per cent of GDP on defence to guarantee our national security; 0.7 per cent of GDP to aid to honour our global responsibilities; 2.4 per cent of GDP to R&D to underwrite our economic future."<sup>211</sup> In another recent speech, Rebecca Endean, director of strategy at UKRI, acknowledged that the next spending review would be "more uncertain and more complicated" than any she had worked on over her Whitehall career, but underlined that meeting the 2.4 per cent GDP target would inevitably require more public, as well as private sector, spending.<sup>212</sup>

However, most of the investment required lies beyond the control of the government. Private sector R&D needs to rise by about £14 billion per annum by 2027, from £21 billion to £35 billion. What role might the pharmaceutical and biotechnology industries play in this? As we have seen, the trend in pharmaceutical business R&D is not a rising one - there has been a fall of about £1 billion since 2011. And recent public warnings from the leaders of the pharmaceutical majors about the effects of Brexit do little to inspire confidence that it will rise again soon.<sup>213</sup>

We need to revisit the assumptions underpinning our innovation policy. This has been best characterised as a supply-side policy, which assumes that, given a strong publicly funded research base, and an adequate supply of skilled people, business R&D will follow. These assumptions are implicit in the estimates we discussed earlier about the rates of return on earlier biomedical research, which assume that publicly funded research 'crowds in' additional private sector R&D, which then yields a substantial economic rate of return. There is good evidence that in general these assumptions hold, but in the specific case of pharmaceuticals, the relationship appears to have broken down.

The positive relationship between public sector R&D spending in health-related research and pharmaceutical business R&D decoupled in 2011, as our next plot shows. Since then, the return on pharmaceutical R&D has been steadily worsening, which itself is probably sufficient explanation of the breaking of the link with public sector R&D. Figure 6.3: Growth in business R&D in the pharmaceutical sector compared to government budgets or appropriations for R&D in support of health (both inflation corrected and expressed as a ratio to their 1995 value).



Source: Pharmaceutical R&D from ONS November 2017 BERD release, GBOARD from OECD Main Science and Technology Indicators.<sup>214</sup>

This strongly suggests that generic support for biomedical sciences is no longer enough to yield a healthy pharmaceutical and biotech sector; there now needs to be much more focus on supporting the industry directly in its efforts to tackle falling R&D productivity. Is it realistic to hope for anything more than arresting the decline? Perhaps not, unless there is a radical change in the pharmaceutical business model.

Industrial strategy is important for giving purpose and direction to the translational end of the government-supported research enterprise, but of course not all research is translational. Biology is a fast-moving subject that is constantly throwing up surprises. So it remains vital to retain a substantial base of undirected research, whose direction is driven by the creativity of outstanding individual researchers and groups.

A strategic approach would make explicit the fraction of resources to be devoted to undirected research. Research policy then needs to concentrate on making sure that these resources support high risk, genuinely innovative science. The need for a diversity of approaches to be supported is backed up by the record of exciting and genuinely unexpected results we've seen from the life sciences. We are also seeing in some important areas of biomedical science that current approaches don't seem to be delivering (perhaps the amyloid hypothesis for Alzheimer's disease is an example of this).<sup>215</sup>

Until recently, the EPSRC set a target of 40 per cent of its budget for targeted priorities and industrial strategy, and 60 per cent for bottom-up, responsive funding. What will UKRI's equivalent be? Will it even set such a figure, and will it debate it openly with the research and innovation community, and other stakeholders? Any moves in this direction will necessitate looking afresh at the dominance of the biomedical bubble, which will not be easy.

#### **Recommendation 5**

In developing a roadmap towards the 2.4 per cent GDP target, UKRI needs to benchmark interventions against the scale of its strategic aspirations, and the need to increase R&D spending across public and private sectors by tens of billions of pounds. The 2019 Spending Review needs to commit to significant stepped increases in R&D investment, and UKRI should produce an annual 'state of UK research and innovation' report on progress towards the 2.4 per cent target, and measures of outcome, performance and effectiveness.

# 6.5 Getting serious about place and regional balance

Health and social care can become powerful drivers of innovation but this requires the new thinking that the establishment of UKRI should facilitate. We have already discussed the need for more demand-led innovation in healthcare, and the need for any new instruments such as a DARPA-inspired Health Advanced Research Programme to set priorities in dialogue with a diversity of voices involved in, and affected by, health and social care.

Do we need new institutions to drive research in this area, as well as novel funding mechanisms? There have been several major biomedical research initiatives in recent years, most notably the Francis Crick Institute, but also Catapult Centres in areas such as cell and gene therapy.<sup>216</sup> Given the change in focus that is required, we believe there may be a case for further new R&D institutions.

In designing these, there needs to be clarity on their purpose and mission, and where they sit on the spectrum from basic research to translation, and on the nature of their links to clinical medicine and to other practitioners in the health and social care sector. It is also important to be clear about how their success will be judged. Will it be by measures of international scientific reputation, such as high-impact journal papers? Will it be by the assistance given to technology-intensive companies, such as the pharmaceutical majors? Or will it be by the assistance given to smaller firms in the medical technology sector, promoting the diffusion of existing technologies from other sectors? Will it be by the production of de-risked and investable propositions for spinning out and receiving venture capital funding? Or will it be by the degree to which new technologies and new systems are introduced into clinical practise?

As we have seen, geography matters. A successful research institution can serve as an anchor for a wider innovation ecosystem, helping a cluster to flourish and prosper. But the concentration of research institutions in areas that already have economies with high R&D intensities can lock-in and accentuate regional economic disparities. No new research institution should be established without assessing the regional impact it will have.

Looking at recent institutional initiatives with these criteria in mind, the Francis Crick Institute is unashamedly devoted to big biomedical science, with a single-minded focus on global scientific excellence. Located in the heart of London, it is a key part of the ambition to create an international super-cluster in biomedical science, bringing together Oxford, Cambridge and London. In its scale, the Crick bears the hallmarks of 'mega-projects' in other areas – and brings some of the same risks.<sup>217</sup> At the translational end of the spectrum, there is the network of Catapult Centres established by the coalition government. Three of these have been established in healthrelated technologies. The Cell and Gene Therapy Catapult was established in October 2012 in London. The Precision Medicine Catapult was established in 2015, with its hub in Cambridge, and the Medicines Discovery Catapult was established in Alderley Park, Cheshire (the former R&D site of AstraZeneca before its move to Cambridge).

All of the Catapult Centres were reviewed in 2017.<sup>218</sup> The outcomes of this review were mixed: the Cell and Gene Therapy Catapult was judged to have had a positive economic impact, but overall the network was judged to have disappointed in terms of economic benefits. Before the review reported, the Precision Medicine Catapult closed in circumstances that were never fully explained.<sup>219</sup> The Medicines Discovery Catapult is currently developing a strategy focused on improving drug R&D efficiency by supporting SMEs.

#### **Recommendation 6**

UKRI is a funder for all the nations and regions of the UK, and its governance structures need to reflect this. A high level UKRI advisory group should be created with representatives of the devolved administrations, city-region mayors and other regional authorities. In the context of the 2.4 per cent GDP target, greater priority for new facilities and large strategic investments should given to regions outside the south-east of England.

### 6.6 Engagement and experimentation

If UKRI is to fulfil its wider ambitions, it will need to be open, creative and experimental in its approach to decision-making, with a strong commitment to meaningful public engagement. Many within the research councils with long memories understand why public engagement matters, but this agenda has suffered from weak leadership in recent years, so UKRI's commitent to *"develop a new public engagement vision and strategy by March 2019"* presents an exciting opportunity to re-energise engagement of all kinds in discussions about our national research and innovation priorities.<sup>220</sup> Doing public engagement well will be crucial to UKRI's capacity to tap into the 'collective intelligence' that is distributed through the research and innovation system, and the wider society that surrounds it, and from which it derives its license to operate.<sup>221</sup>

We have both at various times been involved in running and evaluating public engagement processes. We have seen at first hand their potential to open up productive and surprising conversations about the politics and purposes of science and technology. We have also seen poorly designed approaches to engagement, with no traction on decisions, being used to close down debate in contentious areas.

Throughout the UKRI prospectus, there is an assured confidence whenever business and economic impacts are being discussed. The 2.4 per cent GDP target and the industrial strategy provide ambitious goals for these strands of UKRI's mission. On the social and cultural side, UKRI feels less sure of its footing. It lists a number of laudable goals – "supporting society to become enriched, healthier, more resilient and sustainable" – but there is no clear sense of how more investment in R&D will help to achieve these.

Our hope is that UKRI will commit to a more ambitious approach to dialogue and engagement, linked to the commitment in its prospectus to "promote and safeguard the public value of research and innovation." Having been positioned at the forefront of this agenda internationally in the early 2000s, the UK should also now learn from recent experiments elsewhere. The Netherlands is one instructive example: it recently assembled its 'Dutch national research agenda' from the bottom-up, by asking citizens what they wanted to know about the world, and the challenges they wanted to see addressed. This process generated 11,700 questions across the entire research base, later narrowed to 140 'cluster questions'. In this way, the national research agenda has become "a route map in which the cluster questions bridge the gap between research supply and research demand"<sup>222</sup> UKRI should now do likewise.

The development of artificial intelligence (AI) will be a particularly important site for discussions about who benefits from science and technology, and who should be involved in decisions about its governance and direction. So there needs to be careful thought about the framing and terms under which public engagement takes place through the new Ada Lovelace Institute<sup>223</sup> and the Centre for Data Ethics and Innovation.<sup>224</sup> The envisaged approach to AI should form part of UKRI's new strategy, together with a renewal of the Sciencewise programme and an expansion of its remit to embrace private sector R&D, linked to the themes of the industrial strategy.

#### **Recommendation 7**

As UKRI reviews balance and priorities across the research and innovation system, it must ensure diverse public and stakeholder engagement. Its forthcoming vision for public engagement must be backed up by significant resource and meaningful mechanisms to influence high-level strategy and priorities.

Once priorities are defined and agreed, greater flexibility and experimentation is also needed in the mechanisms through which UKRI funds research. The use of novel approaches, such as random allocation of grants among applicants (at least, to all those who meet a basic quality threshold) can help to overcome 'Matthew effects' and other forms of systemic or implicit bias within funding systems. This in turn could help UKRI to move beyond the biomedical bubble, and develop an improved disciplinary and regional balance of research, as discussed above. A growing number of studies indicates that such approaches can reduce waste and frustration within the research system, and yield results that are just as positive as more conventional distribution mechanisms.<sup>225</sup>

#### **Recommendation 8**

To better support interdisciplinary health research, UKRI needs to be more experimental in the modes of funding it deploys - for example, through greater use of sandpits, lotterybased mechanisms, and co-design of research with patients, carers and clinicians. There should be a particular focus on supporting early career researchers through diverse, crossdisciplinary career pathways.

## 6.7 Measuring success through meta-research

For a country that channels £6.5 billion a year in public funding through UKRI, and soon far more in light of the R&D target of 2.4 per cent of GDP – we spend an infinitesimally small sum on analysing how effectively our research system is working, testing different approaches and learning from innovations elsewhere.

This is not to say that no effort has been made. The individual research councils have all grappled with these issues, and some have built serious in-house capacity. Ian Viney at the Medical Research Council, Alex Hulkes at the Economic and Social Research Council and Steven Hill's team at Research England are three impressive examples. Outside of government, Nesta has transformed our ability to measure and make sense of the UK's innovation landscape. And the Research Excellence Framework is, of course, a large and resource-intensive process of evaluation, although it has many other purposes and mostly operates at a micro scale, with limited application to more systemic questions.

Currently, meta-research is under-funded and poorly joined up – in the words of one overview, *"a hot but fragmented scientific discipline."*<sup>226</sup> More effort is required to develop theoretical frameworks, standardise methods, strengthen networks, and test the transferability of evidence and approaches from one area to others.

We have never come close to a UK equivalent of the 'Science of Science and Innovation Policy' programme in the US, set up after a famous 2005 speech by the late John Marburger, president George W Bush's science adviser. Marburger admitted with refreshing candour "how primitive the framework is that we use to evaluate policies and assess strength in science and technology", and argued that "the nascent field of the social science of science policy needs to grow up, and quickly". The resulting programme, launched by the National Science Foundation in 2006, has since funded well over 100 projects to inform and strengthen US science policy decision-making.<sup>227</sup>

The big promise of UKRI has always been the greater strategic coherence it will bring to policies and priorities across our funding system. This will require more analytical firepower and brains within UKRI itself - via its new Data Hub - but also more distributed, independent and sustainable capacity across the research system.

Worldwide, the field of research on research, or 'meta-research', is advancing rapidly. There is now expanding potential to combine metrics, analytics and machine learning with a mix of qualitative methods, expert judgement and horizon scanning to provide real-time intelligence on how research systems and institutions are performing and on the changing dynamics of disciplines, impacts, diversity and concentration within them.

Over the next decade, UKRI and other UK funders, policymakers and universities will be desperate for more capacity in meta-research in order to surf the next wave of explosive growth in the global scientific enterprise. We need to deal with a greater emphasis on interdisciplinary, mission-oriented and challenge-directed research, a premium on smart collaboration after Brexit, and persistent problems with reproducibility, incentives and career pathways.

The What Works network recently celebrated its fifth birthday. During its five years, it has expanded to include seven independent centres, two affiliate members and several others on the road to centre status. Across diverse areas, these all contribute to better decisionmaking by collating existing evidence on effective policies and practices, producing high-quality synthesis reports and reviews, sharing findings in an accessible way, and encouraging practitioners and policymakers to make better use of evidence.

Meta-research is a field crying out for an initiative of this kind. More research, as well as synthesis of existing evidence on a What Works basis, is required. In a positive sign, the Wellcome Trust recently issued a call for 'research on research' projects, which was heavily oversubscribed, indicating the level of untapped capacity that exists within the UK system.<sup>228</sup> If UKRI did the same, perhaps through the Strategic Priorities Fund, it could be game-changing for UK capacity and leadership in meta-research. And it would provide UKRI with a rich seam of real-time, collective intelligence on how the research and innovation system is performing.

#### **Recommendation 9**

UKRI should join forces with others to commission a What Works Centre for Meta-Research. This could support small-scale experiments across the research and innovation system and undertake longer-term independent evaluation of policies, funding schemes and wider progress towards long-term goals.

# Endnotes

- May, T. (2018) 'PM speech on science and modern industrial strategy'. London: Prime Minister's Office. Available from: <u>https://www.gov.uk/government/speeches/</u> pm-speech-on-science-and-modern-industrial-strategy-21-may-2018 [Accessed 25 May 2018]
- Gisler, M., Sornette, D. and Woodard, R. (2011) Innovation as a social bubble: The example of the Human Genome Project. 'Research Policy.' 40(10), 1412–1425. Available from: <u>http://doi.org/10.1016/j.respol.2011.05.019</u> [Accessed 10 June 2018]
- UK Clinical Research Collaboration (2015) 'UK Health Research Analysis 2014'. London: Medical Research Council. Available from: http://www.ukcrc.org/wp-content/ uploads/2015/08/HRCS-Report-2014-Final-Proof-2-Executive-Summary.pdf [Accessed 20 June 2018]
- UK Research and Innovation (2018) 'Strategic Prospectus: Building the UKRI Strategy' London: UKRI. Available from: https://www.ukri.org/about-us/strategic-prospectus/ [Accessed 12 June 2018]
- 5. White House Press Release, 26 June 2000. Available from: https://www.genome.gov/10001356/june-2000-whitehouse-event/ [Accessed 16 May 2018]
- National Institutes of Health National Human Genome Research Institute (2016) 'The Cost of Sequencing a Human Genome'. Available from: <u>https://www.genome.</u> gov/sequencingcosts/ [Accessed 16 May 2018]
- Academy of Medical Sciences (2013) 'Realising the potential of stratified medicine.' London: Academy of Medical Sciences. Available from: https://acmedsci.ac.uk/ file-download/34525-51e915f9f09fb.pdf [Accessed 8 June 2018]
- Walsh. F. (2013) The man who gives away £600m a year. 'BBC News.' 13 March 2013. Available from: <u>https://www.</u> bbc.co.uk/news/health-21771504 [Accessed 20 June 2018]
- Hopkin, M. (2006) RNAi scoops medical Nobel. 'Nature.' 2 October 2006. doi:10.1038/news061002-2. Available from: <u>https://www.nature.com/news/2006/061002/full/</u> news061002-2.html [Accessed 20 June 2018]
- This discovery built on earlier work in the UK from outside biomedical science: a similar mechanism had been discovered in plants by Andrew Hamilton and David Baulcombe at the John Innes Laboratory in Norwich.
- Ribosomes are the molecular scale factories present in every living cell - which synthesise protein molecules according to the blueprints encoded on the genome.
- 12. Every eukaryotic cell in humans, all animals, plants and fungi, and in single-celled organisms more complex than bacteria - shares common mechanisms for controlling its cycle of growth and division - the cell cycle. A breakdown in the control of the cell cycle is usually a feature of cancer.

- 13. Cryo-TEM involves fixing molecular structures in place by ultra-fast freezing.
- Freudenheim, M. (1994) New Drug Era Begins as Tagamet Patent Ends. 'New York Times'. 17 May 1994. Available from: http://www.nytimes.com/1994/05/17/business/ company-news-new-drug-era-begins-as-tagamet-patentends.html [Accessed 20 June 2018]
- Quirke, V. (2006) Putting Theory into Practice: James Black, Receptor Theory and the Development of the Beta-Blockers at ICI, 1958–1978. 'Medical History.' v.50(1); 1 January 2006. Available from: <u>https://www.ncbi.nlm.nih.gov/pmc/articles/PMC1369014/</u> [Accessed 20 June 2018]
- Kay, J. (2010) 'Obliquity: why our goals are best achieved indirectly.' London: Profile Books.
- Joint Research Centre (2016) 'The 2016 EU Industrial R&D Investment Scoreboard.' Brussels: JRC. Available from: <u>http://iri.jrc.ec.europa.eu/scoreboard16.html</u> [Accessed 12 June 2018]
- British Heart Foundation (2017) 'Cardiovascular disease statistics 2017'. London: BHF. Available from: <u>https://</u> www.bhf.org.uk/research/heart-statistics/heart-statisticspublications/cardiovascular-disease-statistics-2017 [Accessed 20 June 2018]
- Cancer Research UK (2017) 'Cancer mortality for all cancers combined.' London: CRUK. Available from: <u>http://</u> www.cancerresearchuk.org/health-professional/cancerstatistics/mortality/all-cancers-combined#heading-One [Accessed 20 June 2018]
- Licenciatura, M., Coleman, M. P. and Rachet, B. (2015) 40-year trends in an index of survival for all cancers combined and survival adjusted for age and sex for each cancer in England and Wales, 1971-2011: a populationbased study. 'The Lancet.' 385(9974), 1206–1218. Available from: http://www.sciencedirect.com/science/article/pii/ S0140673614613969 [Accessed 21 June 2018]
- Health Economics Research Group, Office of Health Economics, RAND Europe (2008) 'Medical Research: What's it worth? Estimating the economic benefits from medical research in the UK.' London: UK Evaluation Forum. Available from: https://www.mrc.ac.uk/publications/ browse/medical-research-whats-it-worth/ See also: https://wellcome.ac.uk/sites/default/files/wtp056595\_0. pdf and https://www.nihr.ac.uk/news-and-events/news/ documents/Whats%20it%20worth%20Policy%20 Briefing\_Jan%202018.pdf [Accessed 21 June 2018]
- Sussex, J., et al. (2016) Quantifying the economic impact of government and charity funding of medical research on private research and development funding in the United Kingdom. 'BMC Medicine.' 14:32. Available from: <u>https://</u> bmcmedicine.biomedcentral.com/articles/10.1186/s12916-016-0564-z [Accessed 22 June 2018]

- 23. The precise figure for the rate of return on the public sector investment is sensitive both to the figures assumed for the private rate of return on R&D and on the wider rate of return on private R&D generated through spillovers.
- 24. For a critical review, see Hughes, A. and Martin, B. (2012) 'Enhancing Impact: the Value of Public Sector R&D'. Cambridge: UK Innovation Research Centre. Available from: https://www.cbr.cam.ac.uk/fileadmin/user\_upload/ centre-for-business-research/downloads/special-reports/ specialreport-enhancingimpact.pdf [Accessed 8 June 2017]
- Charities Aid Foundation (2017) 'UK giving 2017: an overview of charitable giving in the UK.' London: CAF, April 2017. Available from: https://www.cafonline.org/docs/ default-source/about-us-publications/caf-uk-giving-web. pdf [Accessed 21 June 2018]
- Charities Aid Foundation (2011) UK Giving 2011 Summary of Findings. London: CAF/NCVO, December 2011. See also: https://www.bbc.co.uk/news/uk-15988209 [Accessed 21 June 2018]
- 27. Alzheimer's Society (2017) 'The New Deal on Dementia: Alzheimer's Society strategy 2017-2022.' London: Alzheimer's Society. Available from: https://www. alzheimers.org.uk/download/downloads/id/3384/ alzheimers\_society\_2017-2022\_the\_new\_deal\_on\_ dementia.pdf [Accessed 21June 2018]
- Wellcome Trust (2018) 'Public views on science and health'. Available from: https://wellcome.ac.uk/what-we-do/ourwork/public-views-medical-research [Accessed 21 June 2018]
- Wellcome Trust/MORI (2016) 'Wellcome Trust Monitor Report. Wave 3.' London: Wellcome Trust, April 2016. Available from: https://wellcome.ac.uk/sites/default/files/ monitor-wave3-full-wellcome-apr16.pdf [Accesed 21 June 2018]
- Khan, I. (2018) 'Wellcome's approach to engaging the public is going to change' [online] London: Wellcome Trust, 17 January 2018. Available from: <u>https://wellcome.ac.uk/news/wellcomes-approach-engaging-public-goingchange</u> [Accessed 25 June 2018]
- 31. Campaign for Social Science (2016) 'The Health of People: How the Social Sciences Can Improve Population Health.' London: Academy of Social Sciences.
- OECD (2018) 'Research and Development Statistics: Government budget appropriations or outlays for RD.' OECD Science, Technology and R&D Statistics [online database] Available from: http://dx.doi.org/10.1787/data-00194-en [Accessed on 02 March 2018]
- 33. Department of Health (2006) 'Best Research for Best Health: A new national health research strategy'. London: Department of Health. Available from: <u>https://www.gov.uk/</u> 45. government/uploads/system/uploads/attachment\_data/ file/568772/dh\_4127152\_v2.pdf [Accessed 21 June 2018]
- National Institute for Health Research (2016) 'NIHR Annual Report, 2015/16'. London: NIHR. Available from: <u>https://</u> www.nihr.ac.uk/about-us/documents/NIHR-Annual-Report-2015-16.pdf [Accessed 21 June 2018]

- 35. ONS (2018) 'UK government expenditure on science, engineering and technology.' [Online dataset] Available from: https://www.ons.gov. uk/economy/governmentpublicsectorandtaxes/ researchanddevelopmentexpenditure/datasets/ scienceengineeringandtechnologystatisticsreferencetables [Accessed 21 June 2018]
- UK Clinical Research Collaboration (2015) 'UK Health Research Analysis 2014'. London: UKCRC. Available from: <u>https://hrcsonline.net/reports/analysis-reports/uk-health-research-analysis-2014/</u> [Accessed 21 June 2018]
- Wellcome Trust (2017) 'Annual Report and Financial Statements 2017.' London: Wellcome Trust. Available from: <u>https://wellcome.ac.uk/sites/default/files/wellcome-</u> trust-annual-report-and-financial-statements-2017.pdf [Accessed 21 June 2018]
- Smith, J. (2017) 'Introducing our new science strategy'. London: Wellcome Trust. Available from: <u>https://wellcome.ac.uk/news/introducing-our-new-science-strategy</u> [Accessed 21 June 2018]
- 39. These categories do include some non-biomedical subjects; in aetiology, 12 per cent of research is sub-categorised as 'factors relating to physical environment', 4 per cent as 'psychological, social and economic factors' and 6 per cent as 'surveillance and distribution', while in the underpinning category, 5 per cent is in the sub-category 'psychological and socioeconomic processes.' Data from UKCRC (2015) 'UK Health Research Analysis 2014'. London: UKCRC. Available from: https://hrcsonline.net/reports/analysis-reports/uk-health-research-analysis-2014/ [Accessed 21 June 2018]
- 40. Sarewitz, D. and Pielke, R.A., Jr. (2007) The neglected heart of science policy: reconciling supply of and demand for science. 'Environmental Science & Policy.' 10(1), pp.5–16.
- Chalmers, I. and Glasziou, P. (2009) Avoidable waste in the production and reporting of research evidence. 'The Lancet.' 374(9683), pp.86–89.
- Rafols, I. and Yegros, A. (2017) 'Is Research Responding to Health Needs?' Preprint available at SSRN: <u>https://</u> <u>ssrn.com/abstract=3106713 or http://dx.doi.org/10.2139/</u> <u>ssrn.3106713</u> [Accessed 21 June 2018]
- WHO (2017) 'Global Burden of Disease Project Estimates for 2000-2012 – DALY by country 2012 (all ages).' [Online dataset] Available from: http://www.who.int/healthinfo/ global\_burden\_disease/estimates/en/ [Accessed 21 June 2018]
- 44. WHO (2017) 'Disease burden and mortality estimates.' [online dataset] Available from: http://www.who.int/ healthinfo/global\_burden\_disease/estimates/en/index2. html [Accessed 21 June 2018]
- 45. Review on Antimicrobial Resistance (2016) 'Tackling drug-resistant infections globally: Final report and recommendations of the Review on Antimicrobial Resistance, chaired by Jim O'Neill.' London: AMR Review. Available from: <u>https://amr-review.org/sites/default/</u> <u>files/160525\_Final%20paper\_with%20cover.pdf</u> [Accessed 21 June 2018]

- Semenza, J. C. and Menne, B. (2009) Climate change and infectious diseases in Europe. 'The Lancet Infectious Diseases.' 9(6), 365–375. <u>http://doi.org/10.1016/S1473-</u> 3099(09)70104-5
- 47. Goldacre, B. (2012) 'Bad Pharma.' London: HarperCollins.
- Nesta (2015) 'The NHS in 2030: a people-powered and 48. knowledge-powered health system.' London: Nesta. Available from: https://www.nesta.org.uk/report/the-nhsin-2030-a-people-powered-and-knowledge-poweredhealth-system/ [Accessed 21 June 2018]; Academy of Medical Sciences (2017) 'Improving the Health of the Public 57. by 2040.' London: AMS. Available from: https://acmedsci. ac.uk/policy/policy-projects/health-of-the-public-in-2040 [Accessed 21 June 2018]; Campaign for Social Science (2017) 'The Health of People.' London: Academy of Social Sciences. Available from: https://campaignforsocialscience. org.uk/healthofpeople/ [Accessed 21 June 2018]; House of Lords Select Committee on the Long-Term Sustainability of the NHS (2017) 'The Long-Term Sustainability of the NHS and Adult Social Care.' London: House of Lords, 5 April 2017. Available from: https://www.parliament.uk/nhssustainability [Accessed 21 June 2018]
- See e.g. IPPR (2016) 'Boosting Britain's low-wage sectors: A strategy for productivity, innovation and growth.' London: IPPR. Available from: https://www.ippr.org/publications/ boosting-britains-low-wage-sectors-a-strategy-forproductivity-innovation-and-growth [Accessed 16 May 2018]
- 50. NIESR (2017) 'The UK's Productivity Puzzle: Labour, Investment and Finance'. London: NIESR. Available from: https://www.niesr.ac.uk/sites/default/files/publications/ NIESR%20GE%20Briefing%20No.%207%20-%20 %27The%20UK%27s%20Productivity%20Puzzle-%20 Labour%2C%20Investment%20and%20Finance%27.pdf [Accessed 21 June 2018]
- Lewis, J. (2018) 'Bitesize: The past decade's productivity growth in historical context.' on Bank Underground blog, 25 April 2018 [Online] Available from: <u>https://</u> bankunderground.co.uk/2018/04/25/bitesize-the-pastdecades-productivity-growth-in-historical-context/ [Accessed 22 June 2018]
- 52. Office for National Statistics (2018) 'Regional and sub-regional productivity in the UK: February 2018.' London: ONS. Available from: <u>https://</u> www.ons.gov.uk/employmentandlabourmarket/ peopleinwork/labourproductivity/articles/ regionalandsubregionalproductivityintheuk/february2018 [Accessed 22 June 2018]
- Riley, R., Rincon-Aznar, A., and Samek, L. (2018) 'Below the Aggregate: A Sectoral Account of the UK Productivity Puzzle.' ESCoE Discussion Paper 2018-6, May 2018. Available from: <u>https://www.escoe.ac.uk/wp-content/</u> uploads/2018/05/ESCoE-DP-2018-06.pdf [Accessed 22 June 2018]
- Jones, R.A.L. (2016) 'Innovation, research and the UK's productivity crisis.' SPERI Paper No. 28. Sheffield: SPERI. Available from: http://speri.dept.shef.ac.uk/wp-content/ uploads/2016/04/SPERI-Paper-28-Innovation-researchand-the-UK-productivity-crisis.pdf [Accessed 12 June 2018]

- 55. Davies, N., Campbell, L. and McNulty, C. (2018) 'How to fix the funding of health and social care'. London: Institute for Government, June 2018.
- 56. Office for National Statistics (2015) 'Public service productivity estimates, healthcare: 2015'. London: ONS. Available from: https://www.ons. gov.uk/economy/economicoutputandproductivity/ publicservicesproductivity/articles/ publicservicesproductivityestimateshealthcare/ healthcare2015 [Accessed 21 June 2018]
- Maguire, D., Dunn, P. and McKenna, H. (2016) 'How hospital activity in the NHS in England has changed over time'. London: The King's Fund, 20 November 2016. Available from: https://www.kingsfund.org.uk/publications/hospitalactivity-funding-changes#why-has-demand-risen [Accessed 21 June 2018]
- Perez, C. (2003) 'Technological Revolutions and Financial Capital: The Dynamics of Bubbles and Golden Ages'. Cheltenham: Edward Elgar.
- Hain, P. (2012) Time to Prick the Westminster Bubble.
   'British Journalism Review.' 23 (2), pp.74-77; Pariser, E. (2011)
   'The Filter Bubble: What the Internet is Hiding from You'. London: Penguin.
- Carbon Tracker Initiative (2011) 'Unburnable Carbon: Are the World's Financial Markets Carrying a Carbon Bubble?' London: Carbon Tracker Initiative. Available from: <u>https://</u> www.carbontracker.org/reports/carbon-bubble/ [Accessed 15 June 2018]
- Gisler, M., Sornette, D. and Woodard, R. (2011) Innovation as a social bubble: The example of the Human Genome Project. 'Research Policy.' 40(10), 1412–1425. Available from: <u>http://doi.org/10.1016/j.respol.2011.05.019</u> [Accessed 10 June 2018]
- 62. Davenport, T. H. and Beck, J. C. (2002) 'The Attention Economy: Understanding the New Currency of Business'. Boston: Harvard Business Review Press.
- Scannell, J. W., Blanckley, A., Boldon, H. and Warrington, B. (2012) Diagnosing the decline in pharmaceutical R&D efficiency. 'Nature Reviews Drug Discovery.' 11 pp1–10.
- 64. Additional data: Scannell, J.W. pers comm.
- Deloitte (2017) 'A new future for R&D? Measuring the return from pharmaceutical innovation 2017.' Available from: https://www2.deloitte.com/uk/en/pages/lifesciences-and-healthcare/articles/measuring-return-frompharmaceutical-innovation.html [Accessed 21 June 2018]
- Scannell, J. W., Hinds, S. and Evans, R. (2015) Financial Returns on R&D: Looking Back at History, Looking Forward to Adaptive Licensing, 'Reviews on Recent Clinical Trials.' 10 pp 28-43.
- Scannell, J.W. and Bosley, J. (2016) When Quality Beats Quantity: Decision Theory, Drug Discovery, and the Reproducibility Crisis. 'PLoS ONE.' 11(2): e0147215.
- Horrobin, D. F. (2003) Modern biomedical research: an internally self-consistent universe with little contact with medical reality? 'Nature Reviews Drug Discovery.' 2(2), 151– 154; Joyner, M., Paneth, N. and Ioannidis, J.P.A. (2016) What Happens When Underperforming Big Ideas in Research Become Entrenched? 'JAMA.' 316 (13), pp. 1355-1356.

- This phrase was coined by Jack Scannell and colleagues, in: Scannell, J. W., Blanckley, A., Boldon, H. and Warrington, B. (2012) Diagnosing the decline in pharmaceutical R&D efficiency. 'Nature Reviews Drug Discovery.' 11 pp1–10.
- Morgan, P., et al. (2018) Impact of a five-dimensional framework on R&D productivity at AstraZeneca. 'Nature Reviews Drug Discovery.' 17, pp.167–181.
- Page, B. (2017) 'A crisis of trust?' London: Ipsos MORI [Online] Available from: <u>https://www.ipsos.com/ipsos-mori/</u> en-uk/crisis-trust [Accessed 21 June 2018]
- 72. YouGov (2013) 'British attitudes to the pharmaceutical industry'. London: YouGov, 13 August 2013 [Online] Available from: https://yougov.co.uk/news/2013/08/30/ report-british-attitudes-pharmaceutical-industry/?nh=findsolutions,sectors,reputation [Accessed 21 June 2018]
- Academy of Medical Sciences (2016) 'Medical Information Survey.' London: AMS, April 2016. Available from: <u>https://</u> acmedsci.ac.uk/file-download/59091244 [Accessed 21 June 2018]
- 74. Urquahart, L. (2018) Market watch: Top drugs and companies by sales in 2017. 'Nature reviews; Drug Discovery.' 17 p.232.
- Nightingale, P. and Martin, P. (2004) The myth of the biotech revolution. 'Trends in Biotechnology' 22(11), pp. 564–569. http://doi.org/10.1016/j.tibtech.2004.09.010; Hopkins, M. M., Martin, P. A., Nightingale, P., Kraft, A. and Mahdi, S. (2007) The myth of the biotech revolution: An assessment of technological, clinical and organisational change. 'Research Policy.' 36(4), 566–589. http://doi. org/10.1016/j.respol.2007.02.013.
- Owen, G. and Hopkins, M.M. (2016) 'Science, the State & The City: Britain's struggle to succeed in biotechnology.' Oxford: Oxford University Press.
- Gisler, M., Sornette, D. and Woodard, R. (2011) Innovation as a social bubble: The example of the Human Genome Project. 'Research Policy.' 40(10), 1412–1425. <u>http://doi.</u> org/10.1016/j.respol.2011.05.019.
- Smith, G., et al. (2009) Wasting cash—the decline of the British biotech sector. 'Nature Biotechnology.' 27(6), pp. 531–537. Available from: <u>https://www.nature.com/articles/</u> <u>nbt0609-531</u> [Accessed 22 June 2018]
- 79. Immunocore (2015) 'Immunocore secures \$320 million (£205 million) in Europe's Largest Private Life Sciences Financing.' [Online press release] Available from: http:// www.immunocore.com/news/2015/07/immunocoresecures-320-million-205-million-in-europes-largestprivate-life-sciences-financing [Accessed 21 June 2018]
- British Private Equity and Venture Capital Association (2018) Archive Investment Activity Reports [Online] Available from: https://www.bvca.co.uk/Research/Industry-Activity/Archive-Investment-Activity-Reports [Accessed 27 June 2018]

- HM Revenue & Customs (2017) 'R&D Tax Credits Statistics September 2017.' London: HMRC, 14 September 2017. Available from: https://www.gov.uk/government/uploads/ system/uploads/attachment\_data/file/644599/2017\_RD\_ publication\_commentary\_final.pdf [Accessed 21 June 2018]
- HM Revenue & Customs (2017) 'Patent Box September 2017. Statistics on uptake of the Patent Box'. London: HMRC. Available from: https://www.gov.uk/government/ uploads/system/uploads/attachment\_data/file/657848/ Patent\_Box\_Statistics\_2014-15.pdf [Accessed 21 June 2018]
- HM Revenue & Customs (2017) 'Venture Capital Trusts Statistics, Table 8.6.' London: HMRC, 19 October 2017. Available from: https://www.gov.uk/government/uploads/ system/uploads/attachment\_data/file/652730/171017\_ Venture\_Capital\_Trusts\_Statistics\_Table\_8\_6\_ Commentary.pdf [Accessed 21 June 2018]
- 84. HM Revenue & Customs (2017) 'Enterprise Investment Scheme Seed Enterprise Investment Scheme and Social Investment Tax Relief October 2017'. London: HMRC, 31 October 2017. Available from: https://www.gov.uk/ government/uploads/system/uploads/attachment\_data/ file/655419/October\_2017\_Commentary\_EIS\_SEIS\_SITR\_ National\_Statistics.pdf [Accessed 21 June 2018]
- Ipsos MORI (2016) 'The use and impact of venture capital schemes. HMRC Research Report 355.' London: Ipsos MORI/HMRC, February 2016. Available from: https://www. gov.uk/government/uploads/system/uploads/attachment\_ data/file/497288/Venture\_Capital\_Schemes\_report\_v11\_ PUBLICATION.pdf [Accessed 21 June 2018]
- British Venture Capital Association (annual) 'BVCA Investment Activity reports' [Online] Available from: https://www.bvca.co.uk/Research/Industry-Activity/ Archive-Investment-Activity-Reports [Accessed 21 June 2018]
- Nightingale, P. and Coad, A. (2014) The Myth of the Science Park Economy. 'Demos Quarterly.' 24 April 2014. Available from: <u>https://quarterly.demos.co.uk/article/</u> issue-2/innovation-and-growth/ [Accessed 21 June 2018]
- 88. See e.g. Hughes, A. and Kitson, M. (2012) Pathways to impact and the strategic role of universities: new evidence on the breadth and depth of university knowledge exchange in the UK and the factors constraining its development. 'Cambridge Journal of Economics.' 36 (3) pp. 723–750; Veugelers, R. (2016) The embodiment of knowledge: universities as engines of growth. 'Oxford Review of Economic Policy.' 32 (4), pp.615-631. Available from: https://doi.org/10.1093/oxrep/grw026 [Accessed 21 June 2018]
- Gaddy, B., Sivaram, V. and O'Sullivan, F. (2016) 'Venture Capital and Cleantech: The Wrong Model for Clean Energy Innovation..' Cambridge, MA: MIT Energy Initiative. Working Paper, July 2016. Available from: <u>http://energy.mit.</u> edu/wp-content/uploads/2016/07/MITEI-WP-2016-06.pdf [Accessed 27 June 2018]

- 90. Connell, D. and Probert, J. (2010) 'Exploding the myths of UK Innovation Policy: How 'soft companies' and R&D contracts for customers drive the growth of the high tech economy'. Cambridge: UK Innovation Research Centre, January 2010. Available from: https://www.cbr. cam.ac.uk/fileadmin/user\_upload/centre-for-businessresearch/downloads/special-reports/specialreportexplodingthemyths.pdf [Accessed 27 June 2018]
- Bains, W., Wooder, S. and Guzman, D. R. M. (2014) Funding biotech start-ups in a post-VC world. 'Journal of Commercial Biotechnology.' 20 (1), pp. 1–19. Available from: http://doi.org/10.5912/jcb628 [Accessed 21 June 2018]
- Connell, D. (2014) 'Creating Markets for Things that Don't Exist.' Cambridge: Centre for Business Research, November 2014. Available from: <u>https://insight.jbs.cam.</u> ac.uk/assets/Main-report-Creating-markets-for-thingsthat-dont-exist.pdf [Accessed 27 June 2018]
- 93. Ioannidis J.P.A. (2005) Why most published research findings are false. 'PLoS Med.' 2 (8)e124; Harris, R. (2017) 'Rigor Mortis: How sloppy science creates worthless cures, crushes hope, and wastes billions.' New York: Basic Books; Scannell J. W., Bosley J. (2016) When Quality Beats Quantity: Decision Theory, Drug Discovery and the Reproducibility Crisis. 'PLoS ONE.' 11(2): e0147215.
- 94. Academy of Medical Sciences (2015) 'Reproducibility and reliability of biomedical research: improving research practice'. London: AMS, Symposium Report, October 2015.
- Prinz, F., et al. (2011). Believe it or not: how much can we rely on published data on potential drug targets? 'Nature Reviews Drug Discovery.' 10 (712); Begley, C.G. and Ellis, L.M. (2012) Drug development: raise standards for preclinical cancer research. 'Nature.' 483, pp.531–533.
- Baker, M. (2016) 1500 scientists lift the lid on reproducibility. 'Nature.' 533 (7604), pp.452-454, 25 May 2016.
- Fanelli, D. (2009) How many scientists fabricate and falsify research? A systematic review and meta-analysis of survey data. 'PLOS ONE.' 4(5). doi: 10.1371/journal.pone.0005738.
- Macleod, M. R., et al. (2014) Biomedical research: increasing value, reducing waste. 'The Lancet.' Vol. 383, 101-105, January 2014.
- 99. For more on these initiatives, see: http://validation. scienceexchange.com/#/; https://cos.io/rr/; https:// elifesciences.org/collections/9b1e83d1/reproducibilityproject-cancer-biology [Accessed 10 June 2018]
- 100. For example, by the UK's Academy of Medical Sciences in this project: https://acmedsci.ac.uk/policy/policy-projects/ reproducibility-and-reliability-of-biomedical-research [Accessed 21 June 2018]; see also Munafo, M. R., et al. (2017) A manifesto for reproducible science. 'Nat. Hum Behav.' 1 (00210)
- 101. Moher D., et al. (2018) Assessing scientists for hiring, promotion, and tenure. 'PLoS Biol.' 16 (3) e2004089.

- Macleod, M. R., et al. (2014) Biomedical research: increasing value, reducing waste. 'The Lancet.' Vol. 383, pp. 101-105, January 2014.
- 103. Wilsdon, J., Jones, R., et al. (2015) 'The Metric Tide.' London: HEFCE/Sage Publications.
- 104. For more on these initiatives, see: <a href="https://sfdora.org/">https://sfdora.org/;</a> <a href="http://www.leidenmanifesto.org/">http://sfdora.org/;</a>
- 105. HEFCE (2015) The Metric Tide: Correlation analysis of REF2014 scores and metrics (Supplementary Report II to the Independent Review of the Role of Metrics in Research Assessment and Management). HEFCE. DOI: 10.13140/ RG.2.1.3362.4162.
- Moher D., et al. (2018) Assessing scientists for hiring, promotion, and tenure. 'PLoS Biol.' 16 (3): e2004089.
- 107. Wellcome Trust (2015) 'The UK's innovation ecosystem: summary of a Bain & Co. review commissioned by the Wellcome Trust'. London: Wellcome Trust. Available from: https://wellcome.ac.uk/sites/default/files/wtp057817\_1.pdf [Accessed 27 June 2018]
- Alberts, B., et al. (2014) Rescuing US biomedical research from its systemic flaws. 'PNAS.' 111 (16), pp. 5773-5777, April 22, 2014.
- Stephan, P. (2012) 'How economics shapes science.' Cambridge, MA: Harvard University Press.
- NASEM (2018) 'The Next Generation of Biomedical and Behavioral Sciences Researchers: Breaking Through.
   Committee on the Next Generation Initiative.' Washington DC: US National Academies Press, 12 April 2018.
- 111. Ibid., p.2.
- 112. Fochler, M., Felt, U. and Muller, R. (2016) Unsustainable Growth, Hyper-Competition, and Worth in Life Science Research: Narrowing Evaluative Repertoires in Doctoral and Postdoctoral Scientists' Work and Lives. 'Minerva.' Vol. 54 (2), pp.175–200.
- 113. Nuffield Council on Bioethics (2014) 'The Culture of Scientific Research in the UK'. London: Nuffield Council. Available from; http://nuffieldbioethics.org/project/ research-culture [Accessed 12 June 2018]; Campaign for Science and Engineering (2014) 'Improving Diversity in STEM'. London: CaSE, May 2014; Science is Vital (2011) 'Careering Out of Control: A Crisis in the UK Science Profession?' London: Science is Vital, 5 October 2011. Available from: http://scienceisvital.org.uk/wp-content/ uploads/2013/01/ScienceCareers-report-WEB.pdf [Accessed 27 June 2018]
- 114. Alberts, B., et al. (2014) Rescuing US biomedical research from its systemic flaws. 'PNAS.' Vo.I 111 (16), pp. 5773-5777, April 22, 2014.
- 115. Eurostat (2017) 'GDP at regional level' [Online] Eurostat. Available from: http://ec.europa.eu/eurostat/statisticsexplained/index.php/GDP\_at\_regional\_level#Regional\_ GDP\_per\_capita [Accessed 27th June 2018]

- 116. The comparison is of GDP per capita by purchasing power standard in 2014, with NUTS 2 regions in France, Germany (including the former GDR), Ireland, Belgium, Netherlands, Luxembourg, Denmark, Sweden and Norway. Data: Eurostat: Gross domestic product (GDP) at current market prices by NUTS 2 regions [nama\_10r\_2gdp]
- McCann, P. (2016) 'The UK Regional-National Economic Problem: geography, globalisation and governance.' London: Routledge.
- See e.g. OECD (2018) 'Productivity and Jobs in a Globalised World: (How) Can All Regions Benefit?' Paris: OECD. Available from: <u>http://dx.doi.</u> org/10.1787/9789264293137-en [Accessed 27th June 2018]
- 119. Eurostat Intramural R&D expenditure (GERD) by sectors of performance and NUTS 2 regions [Online data set] Luxembourg. Available at: http://appsso.eurostat. ec.europa.eu/nui/show.do?dataset=rd\_e\_gerdreg&lang=en [Accessed 30th March 2018]
- 120. Flanagan, K. and Wilsdon, J. (2017) Powerhouse of science? Prospects and pitfalls of place-based science and innovation policies in northern England. In Berry, C. and Giovannini, A. (eds.) 'Developing England's North'. London: Palgrave.
- 121. The term 'Matthew effect' was coined by sociologist Robert K. Merton in 1968 and refers to the parable of the talents in the Gospel of Matthew (25:29): 'For unto every one that hath shall be given, and he shall have abundance: but from him that hath not shall be taken even that which he hath.' See Merton, R. K. (1968) The Matthew Effect in Science. 'Science.' 159 (3810), pp. 56-63, 5 January 1968.
- 122. BBC News (2014) 'Science facility goes south.' 14 March 2000 [Online] Available from: <u>http://news.bbc.co.uk/1/hi/</u> sci/tech/676925.stm [Accessed 27 June 2018]
- 123. EPSRC (2017) 'Business Secretary Greg Clark announces £100 million investment for new research institute.' 23 February 2017 [Online] Available from: https://epsrc.ukri. org/newsevents/news/rosalindrranklininstitute/ [Accessed 27 June 2018]
- 124. Callaway, E. (2017) Sir Paul's Cathedral. 'Nature.' Vol 522: 506-508; Rickett, O. (2014) Inner City Life: Is the Francis Crick Institute in the right place, at the right time? 'Long and Short.' London: Nesta. 28 November 2014. Available from: https://thelongandshort.org/spaces/the-franciscrick-institute [Accessed: 27th June 2018]
- Cookson, C. (2013) Building on London's scientific tradition. 'Financial Times'. 4 December 2013. Available from: <u>https://www.ft.com/content/9b1b2222-55bb-11e3-96f5-</u>00144feabdc0 [Accessed 27 June 2018]
- 126. Nurse, P. (2015) 'Ensuring a successful UK research endeavour: review of the UK research councils.' London: BEIS, 19 November 2015. Available from: https://www.gov. uk/government/publications/nurse-review-of-researchcouncils-recommendations [Accessed 27 June 2018]

- Chiaroni, D. and Chiesa, V. (2006) Forms of creation of industrial clusters in biotechnology. 'Technovation.' 26(9), 1064–1076. Available from: <u>http://doi.org/10.1016/j.</u> technovation.2005.09.015 [Accessed: 27th June 2018]
- 128. Jump, P. (2016) AstraZeneca cuts UK headcount and moves to Cambridge. 'Times Higher Education.' 19 March 2013. London: Times Higher. Available from: <u>https://www.</u> timeshighereducation.com/news/astrazeneca-cuts-ukheadcount-and-moves-to-cambridge/2002642.article
- 129. 'UK Bioindustry Association (2015) 'A Vision for the UK life sciences sector in 2025.' [online] London: UK Bioindustry Association. Available from: https://www.bioindustry. org/uploads/assets/uploaded/0522e013-8c0d-4654b913e5e7fcc830a6.pdf [Accessed 27 June 2018]
- 130. For more on this initiative, see: <u>http://www.medcityhq.com</u> [Accessed 21 June 2018]
- 131. BEIS (2016) 'Science and innovation audits: Wave one summary reports'. London: BEIS, November 2016. Available from: <u>https://www.gov.uk/government/publications/</u> science-and-innovation-audits-first-wave-reports [Accessed 12 June 2018]
- 132. BEIS (2017) 'Science and innovation audits: Wave two summary reports'. London: BEIS, September 2017. Available from: <u>https://www.gov.uk/government/</u> publications/science-and-innovation-audits-secondreports-published [Accessed 12 June 2018]
- 133. Greater Manchester Combined Authority (2015) 'Taking Charge of our Health and Social Care in Greater Manchester'. Manchester: GMCA, March 2015. Available from: http://www.gmhsc.org.uk/assets/GM-Strategic-Plan-Final.pdf [Accessed 12 June 2018]
- 134. Public Health England (2017) 'Health profile for England'. London: PHE, 13 July 2017. Available from: https://www.gov. uk/government/publications/health-profile-for-england [Accessed 28 June 2018]
- Office for National Statistics (2014) 'Life Expectancy at Birth and at Age 65 by Local Areas in the United Kingdom: 2006-08 to 2010-12'. London: ONS.
- 136. Marmot, M. (2010) 'Fair Society, Healthy Lives: The Marmot Strategic Review of Health Inequalities in England post-2010. London: Marmot Review, February 2010. Available from: http://www.instituteofhealthequity.org/resourcesreports/fair-society-healthy-lives-the-marmot-review [Accessed 28 June 2018]
- 137. Health Affairs/Robert Wood Johnson Foundation (2014)
  'Health Policy Brief: The Relative Contribution of Multiple Determinants to Health Outcomes.' 21 August 2014.
  [Online] Available from: https://www.rwjf.org/content/dam/ farm/reports/issue\_briefs/2014/rwjf415185 [Accessed by 27 June 2018]
- 138. Health Foundation (2018) 'What makes us healthy? An introduction to the social determinants of health'. London: Health Foundation, March 2018. Available from: <u>https://</u> www.health.org.uk/sites/health/files/What-makes-ushealthy-quick-guide.pdf [Accessed 28 June 2018]

- 139. Sarewitz, D. (2016) Saving Science. 'The New Atlantis.' Spring/Summer 2016.
- 140. For more background on the 2015 International Summit on Human Gene Editing, see: http://nationalacademies. org/gene-editing/Gene-Edit-Summit/ [Online] [Accessed 21 June 2018]
- 141. NASEM (2015) 'On Human Gene Editing: International Summit Statement.' Press release, 3 December 2015. [Online] Available from: http://www8.nationalacademies. org/onpinews/newsitem.aspx?RecordID=12032015a [Accessed 21 June 2018] NASEM/Chinese Academy of Sciences/Royal Society (2015).
- 142. NASEM/Chinese Academy of Sciences/Royal Society (2015) 'International Summit on Human Gene Editing: Commissioned Papers.' 1-3 December 2015 [Online] Available from: <u>http://nationalacademies.org/cs/groups/</u> pgasite/documents/webpage/pga\_170455.pdf [Accessed 21 June 2018]
- 143. Jasanoff, S., Hurlbut, J. B. and Saha, K. (2015) CRISPR Democracy: Gene Editing and the Need for Inclusive Deliberation. 'Issues in Science and Technology.' 32 (1), October 2015.
- 144. Ibid.
- 145. Jasanoff, S. and Hurlbut, J. B. (2018) A global observatory for gene editing. 'Nature.' 555: 435-439, 22 March 2018.
- 146. Burgman, M. A. (2016) 'Trusting Judgements: How to Get the Best out of Experts'. Cambridge: Cambridge University Press.
- 147. Nguyen, C. T. (2018) Escape the echo chamber. 'Aeon.' 9 April 2018 [Online] Available from: https://aeon.co/essays/ why-its-as-hard-to-escape-an-echo-chamber-as-it-is-toflee-a-cult [Accessed 21 June 2018]
- Jasanoff, S. and Hurlbut, J. B. (2018) A global observatory for gene editing. 'Nature.' Vol 555: 435-439, 22 March 2018.
- 149. Burrall, S. (2018) Don't wait for an outcry about gene editing. 'Nature.' Vol. 555: 438-438, 22 March 2018.
- Stilgoe, J. (2018) Machine learning, social learning and the governance of self-driving cars. 'Social Studies of Science' 48(1), 25-56.
- 151. Wilsdon, J. and Willis, R. (2004) 'See-through Science: why public engagement needs to move upstream.' London: Demos; Jones, R.A.L. (2007) What have we learned from public engagement? 'Nature Nanotechnology.' 2, pp.262– 263, 1 May 2007.
- Bussu, S. (2015) 'Public Dialogue in Science and Technology: An International Overview.' London: Sciencewise ERC, March 2015.
- Staley, K. (2009) 'Exploring Impact: public involvement in NHS, public health and social care research.' Southampton: INVOLVE.
- 154. See: http://www.invo.org.uk/resource-centre/ [Accessed 21 June 2018]
- 155. HM Treasury/DTI/DfES (2004) 'Science and innovation investment framework 2004-2014'. London: HM Treasury, July 2004. Available from: <u>http://news.bbc.co.uk/nol/</u> shared/bsp/hi/pdfs/science\_innovation\_120704.pdf [Accessed 21 June 2018]

- 156. Wilsdon, J. (2015) Let's keep talking: why public dialogue on science and technology matters more than ever. 'The Guardian.' 27 March 2015. Available from: <u>https://www.</u> theguardian.com/science/political-science/2015/mar/27/ lets-keep-talking-why-public-dialogue-on-science-andtechnology-matters-more-than-ever [Accessed 29 June 2018]
- 157. Ibid.
- 158. UK Research and Innovation (2018) 'Strategic Prospectus: Building the UKRI Strategy' London: UKRI. Available from: <u>https://www.ukri.org/about-us/strategic-prospectus/</u> [Accessed 12 June 2018]
- 159. Elsevier (2017) 'Gender in the global research landscape' [Online] Available from: <u>https://www.elsevier.com/</u> <u>research-intelligence/resource-library/gender-report</u> [Accessed 21 June 2018]
- 160. See: https://wellcome.ac.uk/what-we-do/our-work/ diversity-and-inclusion [Accessed 21 June 2018]
- 161. Couch, L., Salway, S. and Wilsdon, J. (2017) How can UK science raise the bar for diversity and inclusion? 'The Guardian.' 5 September 2017. Available from: <u>https://www. theguardian.com/science/political-science/2017/sep/05/ how-can-uk-science-raise-the-bar-for-diversity-andinclusion [Accessed 22 June 2018]</u>
- 162. Chambers, D., et al. (2017) 'Review of diversity and inclusion literature and an evaluation of methodologies and metrics relating to health research.' Wellcome Trust/ University of Sheffield Working paper, May 2017. Available from: https://wellcome.ac.uk/sites/default/files/review-ofdiversity-and-inclusion-literature.pdf [Accessed 22 June 2018]
- Phillips, K. W. (2014) How Diversity Works. 'Scientific American.' October 2014, pp.43-47; Hong, L. and Page, S. E. (2004) Groups of diverse problem solvers can outperform groups of high-ability problem solvers. 'PNAS.' 101 (46), pp. 16388-16389.
- 164. Nature editorial (2018) Science benefits from diversity. 'Nature.' Vol. 558, p.5, 7 June 2018.
- 165. UKRI (2018) 'Equality, diversity and inclusion.' London: UKRI [Online] Available from: https://www.ukri.org/ about-us/policies-and-standards/equality-diversity-andinclusion/ [Accessed 22 June 2018]
- 166. UKRI (2018) 'UK Research and Innovation looks for experts on Equality, Diversity and inclusion' [Online] Available from: https://www.ukri.org/news/uk-research-andinnovation-looks-for-experts-on-equality-diversity-andinclusion/ [Accessed 22 June 2018]
- 167. For a full list of UKRI Board members, see: <u>https://www.ukri.org/about-us/governance-and-structure/uk-research-and-innovation-board/board-members/</u> [Accessed 22 June 2018]
- 168. Stokstad, E. (2018) A research behemoth is born in Britain. 'Science.' 359 (6382) pp. 1319.
- Pells, R. (2018) UKRI criticised for appointing all-white research council boards. 'Times Higher Education.' 5 April 2018.

- Stirling, A. (2007) A general framework for analysing diversity in science, technology and society. 'J. R. Soc. Interface.' 4, pp.707-719.
- Jasanoff, S. and Kim, S. (2015) 'Dreamscapes of Modernity: Sociotechnical Imaginaries and the Fabrication of Power.' Chicago: Chicago University Press.
- 172. Digital Science and SPRU (2015) 'The value of structural diversity: Assessing diversity for a sustainable research base'. London: Digital Science/SPRU, December 2015.
- 173. Moore. S., et al. (2017) Excellence R Us: university research and the fetishisation of excellence. 'Palgrave Communications.' 3:16105. Available from: <u>https://www.nature.com/articles/palcomms2016105</u> [Accessed 27 June 2018]
- Stirling, A. (2007) 'Opening Up' and 'Closing Down': Power, Participation, and Pluralism in the Social Appraisal of Technology. 'Science, Technology and Human Values.' 33 (2), pp. 262-294.
- 175. Mulgan, G. (2018) 'Big mind: how collective intelligence can change our world.' Oxford: Princeton University Press.
- 176. Sir Mark Walport, speech at the London launch of UKRI, 14 May 2018.
- 177. Stokstad, E. (2018) A research behemoth is born in Britain. 'Science.' 359 (6382) pp. 1319.
- 178. Notably the £1.5bn Global Challenges Research Fund (GCRF); the £4.7bn Industrial Strategy Challenges Fund (ISCF); and the Strategic Priorities Fund - full details of which are still to surface.
- 179. BEIS (2014) 'Terms of reference for the Nurse Review. London: BEIS, 18 December 2014.' Available from: https:// www.gov.uk/government/publications/nurse-review-ofresearch-councils-terms-of-reference [Accessed 21 June 2018]
- 180. Canada's Fundamental Science Review (2017) 'Investing in Canada's Future: Strengthening the Foundations of Canadian Research.' Ottawa: Canada's Fundamental Science Review, April 2017. Available from: <u>http://www. sciencereview.ca/eic/site/059.nsf/eng/home</u> [Accessed 28 June 2018]
- 181. UKRI (2018) 'Strategic Prospectus: Building the UKRI Strategy.' London: UKRI. Available from: https://www.ukri. org/about-us/strategic-prospectus/how-we-will-deliverand-measure-success/ [Accessed 28 June 2018]
- 182. BEIS (2017) 'Industrial Strategy: building a Britain fit for the future'. London: BEIS, November 2017. Available from: https://www.gov.uk/government/publications/industrialstrategy-building-a-britain-fit-for-the-future [Accessed 12 June 2018]

- 183. Industrial Strategy Commission (2017) 'The Final Report of the Industrial Strategy Commission'. Universities of Manchester and Sheffield: Industrial Strategy Commission, November 2017. Available from: <u>http://</u> industrialstrategycommission.org.uk/2017/11/01/the-finalreport-of-the-industrial-strategy-commission/ [Accessed 27 June 2018]
- 184. Bell, J. (2017) 'Life Sciences: industrial strategy'. London: Office for Life Sciences, 30 August 2017. Available from: https://www.gov.uk/government/publications/life-sciencesindustrial-strategy [Accessed 27 June 2018]
- 185. BEIS/Office for Life Sciences (2017) 'Industrial Strategy: Life Sciences Sector Deal'. London: BEIS, 6 December 2017. Available from: <u>https://www.gov.uk/government/</u> publications/life-sciences-sector-deal [Accessed 26 June 2018]
- 186. Campaign for Social Science (2016) 'The Health of People: How the Social Sciences Can Improve Population Health.' London: Academy of Social Sciences.
- 187. PWC/ABPI (2017) 'The Economic Contribution of the UK Life Sciences Industry'. London: Association of the British Pharmaceutical Industry (ABPI), March 2017. Available from: https://www.abpi.org.uk/media/1371/the\_economic\_ contribution\_of\_the\_uk\_life\_sciences\_industry.pdf [Accessed 21 June 2018]
- 188. ONS (2017) 'UK National Accounts, The Blue Book.' (2014 figures). London; ONS. Available from: <u>https://www.ons.</u> gov.uk/economy/grossdomesticproductgdp/compendium/ unitedkingdomnationalaccountsthebluebook/2017 [Accessed 28 June 2018]
- 189. Eurostat (2018) 'Annual detailed enterprise statistics for industry, sbs\_na\_ind\_r2. Updated 2 February 2018.' [Online database] Available from: http://ec.europa.eu/eurostat/ web/products-datasets/-/sbs\_na\_ind\_r2 [Accessed 28 June 2018]
- 190. Riley, R., Rincon-Aznar, A. and Samek, L. (2018) 'Below the Aggregate: A Sectoral Account of the UK Productivity Puzzle'. ESCoE Discussion Paper (2018-6), May 2018. Available from: https://www.escoe.ac.uk/wp-content/ uploads/2018/05/ESCoE-DP-2018-06.pdf [Accessed 21 June 2018]
- 191. BEIS/Office for Life Sciences (2017) 'Industrial Strategy: Life Sciences Sector Deal'. London: BEIS, 6 December 2017. Available from: <u>https://www.gov.uk/government/ publications/life-sciences-sector-deal</u> [Accessed 26 June 2018]

- 192. ONS (2017) 'UK Health Accounts: 2015.' London: ONS. Available from: <u>https://www.ons.gov.uk/</u> peoplepopulationandcommunity/healthandsocialcare/ healthcaresystem/bulletins/ukhealthaccounts/2015; ONS (2016) 'Labour Market Statistics: February 2016'. Available from: <u>https://www.ons.gov.uk/releases/</u> labourmarketstatisticsfebruary2016 [Accessed 28 June 2018]
- 193. The failure rate for Alzheimer's drugs has been quoted at 99.6 per cent, but this is too optimistic. Of 1,120 unique pipeline drugs developed between 1995 and 2014, only four have made it to market, and these could only provide relief from the symptoms rather fundamentally modifying the progress of the disease. See: Cummings, J. L., Morstorf, T. and Zhong, K. (2014) Alzheimer's disease drugdevelopment pipeline: few candidates, frequent failures. 'Alzheimer's Research & Therapy.' 6(4), 37. Available from: http://doi.org/10.1186/alzrt269 [Accessed 28 June 2018]
- 194. Carter, P. (2016) 'Operational productivity and performance in English NHS acute hospitals: unwarranted variations'. London: Department of Health, February 2016. Available from: <u>https://www.gov.uk/government/</u> uploads/system/uploads/attachment\_data/file/499229/ Operational\_productivity\_A.pdf [Accessed 28 June 2018]
- 195. SBRI Healthcare (2017) '2016/17 SBRI Healthcare Annual Review'. London: SBRI Healthcare. Available from: https:// sbrihealthcare.co.uk/wp-content/uploads/2017/09/SBRI-H-Annual-Review-16-17-FINAL.pdf [Accessed 28 June 2018]
- 196. Bell, J. (2017) 'Life Sciences: industrial strategy'. London: Office for Life Sciences, 30 August 2017. Available from: <u>https://www.gov.uk/government/publications/life-sciences-</u> industrial-strategy [Accessed 27 June 2018]
- 197. Westlake, S. (2016) 'The Quantity Theory of Innovation Policy (or: why you probably don't need a DARPA).' Nesta Blog, 7 April 2016. Available from: <u>https://www.nesta.org.</u> uk/blog/quantity-theory-innovation-policy-or-why-youprobably-dont-need-darpa [Accessed 12 June 2018]
- 198. For more on this programme: https://www.england.nhs.uk/ ourwork/innovation/test-beds/ [Accessed 28 June 2018]
- 199. Black, C. and Frost, D. (2011) 'Health at work an independent review of sickness absence in Great Britain'. London: The Stationery Office/DWP, November 2011. Available from: <u>https://www.gov.uk/government/</u> publications/review-of-the-sickness-absence-system-ingreat-britain [Accessed 28 June 2018]
- 200. ONS (2017) 'Quarterly mortality report, England: July to September 2017'. London: ONS. Available from: https:// www.ons.gov.uk/peoplepopulationandcommunity/ birthsdeathsandmarriages/deaths/articles/ quarterlymortalityreports/quarter3julytoseptember2017; The King's Fund (2017) 'Why have improvements in mortality slowed down?' London: The King's Fund, 29 November 2017. [Online] Available from: https://www. kingsfund.org.uk/blog/2017/11/improvements-mortalityslowed-down [Accessed 28 June 2018]

- 201. UCL Institute of Health Equity (2017) 'Marmot Indicators 2017 - Institute of Health Equity Briefing'. London: UCL Institute of Health Equity. Available from: http://www. instituteofhealthequity.org/resources-reports/marmotindicators-2017-institute-of-health-equity-briefing [Accessed 28 June 2018]
- 202. The Health Foundation (2018) 'What makes us healthy? An introduction to the social determinants of health.' London: Health Foundation. Available from: <u>https://www.health.org.uk/sites/health/files/What-makes-us-healthy-quick-guide.pdf</u> [Accessed 28 June 2018]
- Unal, B., Critchley, J. A. and Capewell, S. (2004) Explaining the decline in coronary heart disease mortality in England and Wales between 1981 and 2000. 'Circulation.' 109(9), pp.1101–1107.
- 204. See e.g. Royal College of Physicians (2016) 'Every breath we take: the lifelong impact of air pollution.' London: RCP, Feb 2016. Available from: <u>https://www.rcplondon.ac.uk/</u> projects/outputs/every-breath-we-take-lifelong-impactair-pollution [Accessed 12 June 2018]
- 205. Cohen, A. J., et al. (2017) Estimates and 25-year trends of the global burden of disease attributable to ambient air pollution: an analysis of data from the Global Burden of Diseases Study 2015. 'The Lancet.' 389(10082), pp. 1907–1918. Available from: <u>https://www.thelancet.com/</u> journals/lancet/article/PIIS0140-6736(17)30505-6/fulltext [Accessed 12 June 2018]
- 206. London Assembly (2015) 'Driving away from diesel: Reducing air pollution from diesel vehicles'. London: London Assembly Environment Committee, 14 July 2015. Available from: <u>https://www.london.gov.uk/sites/default/</u> files/Driving%20Away%20from%20Diesel%20final%20 report.pdf [Accessed 12 June 2018]
- 207. See e.g. Donaldson, K., et al. (2005) Combustion-derived nanoparticles: A review of their toxicology following inhalation exposure. 'Particle and Fibre Toxicology.' 2(1), pp. 10–14.
- 208. As originally recommended by Nesta in 2015 see Bland, J., et al. (2015) 'The NHS in 2030: A Vision of a People-Powered, Knowledge-Powered Health System'. London: Nesta, July 2015.
- 209. ONS (2017) 'UK gross domestic expenditure on research and development: 2015'. London: ONS, 16 March 2017 release [Online] Available from: https://www.ons. gov.uk/economy/governmentpublicsectorandtaxes/ researchanddevelopmentexpenditure/bulletins/ ukgrossdomesticexpenditureonresearchanddevelopment/ 2016 [Accessed 28 June 2018]
- 210. ONS (2017) 'Business enterprise research and development, UK: 2016' London: ONS, 21 November 2017 release. Available from: https://www.ons.gov. uk/economy/governmentpublicsectorandtaxes/ researchanddevelopmentexpenditure/bulletins/ businessenterpriseresearchanddevelopment/2016 [Accessed 28 June 2018]

- 211. Gyimah, S. (2018) Speech at the UKRI launch, 14 May 2018.
- 212. Gallardo, C. (2018) 'Spending review most uncertain ever, says UKRI deputy'. London: Research Professional, 28 June 2018.
- 213. Neville, S. (2018) Pharma chiefs warn Brexit threatens life sciences dominance. 'Financial Times.' 19 June 2018. Available from: https://www.ft.com/content/82169092-7161-11e8-b6ad-3823e4384287 [Accessed 2 July 2018]
- 214. ONS (2017) 'Business enterprise research and development, UK: 2016.' London: ONS, 21 November 2017 release. Available from: https://www.ons.gov. uk/economy/governmentpublicsectorandtaxes/ researchanddevelopmentexpenditure/bulletins/ businessenterpriseresearchanddevelopment/2016; OECD(2018) 'Main Science and Technology Indicators: Last update: MSTI 2017/2, March 2018'. [Online database] Available from: http://www.oecd.org/sti/msti.htm [Accessed 28 June 2018]
- 215. Murphy, M. P. (2018) Amyloid-Beta Solubility in the Treatment of Alzheimer's Disease. 'New England Journal of Medicine.' 378 (4), pp.391-392. Available from: <u>https://www.</u> ncbi.nlm.nih.gov/pubmed/29365295 [Accessed 2 July 2018]
- 216. See: https://ct.catapult.org.uk/ [Accessed 2 July 2018]
- Flyvbjerg, B. (2014). What You Should Know about Megaprojects and Why: An Overview. 'Project Management Journal.' 45 (2), April-May 2014.
- 218. Ernst & Young (2017) 'UK SBS PS17086 Catapult Network Review'. London: Ernst &Young, 17 November 2017. Available from: https://www.gov.uk/government/uploads/ system/uploads/attachment\_data/file/662509/Catapult\_ Review\_-\_Publishable\_Version\_of\_EY\_Report\_1\_.pdf [Accessed 2 July 2018]
- Innovate UK (2017) 'Additional responsibilities for Medicines Discovery Catapult.' [Online press release] 26 June 2017. <u>https://www.gov.uk/government/news/additional-</u> responsibilities-for-medicines-discovery-catapult

- 220. UK Research and Innovation (2018) 'Strategic Prospectus: Building the UKRI Strategy.' London: UKRI. Available from: <u>https://www.ukri.org/about-us/strategic-prospectus/</u> [Accessed 12 June 2018]
- 221. Mulgan, G. (2018) 'Big mind: how collective intelligence can change our world.' Oxford: Princeton University Press.
- 222. Knowledge Coalition (2016) Dutch National Research Agenda [Online] Available from: <u>https://</u> wetenschapsagenda.nl/national-science-agenda/?lang=en [Accessed 2 July 2018]
- 223. Nuffield Foundation (2018) 'Nuffield Foundation announces new £5m Ada Lovelace Institute.' London: Nuffield Foundation, 28 March 2018. Available from: http:// www.nuffieldfoundation.org/news/nuffield-foundationannounces-new-%C2%A35-million-ada-lovelaceinstitute-examine-profound-ethical--0 [Accessed 2 July 2018]
- 224. DCMS (2018) 'Centre for Data Ethics and Innovation Consultation.' London: DCMS, 13 June 2018. Available from: https://www.gov.uk/government/consultations/ consultation-on-the-centre-for-data-ethics-andinnovation/centre-for-data-ethics-and-innovationconsultation [Accessed 2 July 2018].
- 225. See e.g. Bishop, D. (2018) Luck of the draw. 'Nature Index.' 7 May 2018. [Online] Available from: https://www. natureindex.com/news-blog/luck-of-the-draw [Accessed 2 July 2018]
- Ioannidis, J.P.A., et al. (2015) Meta-research: Evaluation and Improvement of Research Methods and Practices. 'PLoS Biol.' 13(10): e1002264. doi: 10.1371/journal. pbio.1002264.
- 227. See: https://www.nsf.gov/funding/pgm\_summ.jsp?pims\_ id=501084 [Accessed 2 July 2018]
- 228. See: https://wellcome.ac.uk/funding/research-researchawards. Around 140 applications were submitted, of which no more than five are expected to be funded. [Accessed 2 July 2018]



58 Victoria Embankment London EC4Y 0DS

+44 (0)20 7438 2500 information@nesta.org.uk

@nesta\_ukwww.facebook.com/nesta.ukwww.nesta.org.uk

Nesta is a registered charity in England and Wales with company number 7706036 and charity number 1144091. Registered as a charity in Scotland number SCO42833. Registered office: 58 Victoria Embankment, London, EC4Y 0DS.

