



Article

On the Alloying and Properties of Tetragonal Nb₅Si₃ in Nb-Silicide Based Alloys

Panos Tsakiropoulos

Department of Materials Science and Engineering, University of Sheffield, Sheffield S1 3JD, UK; p.tsakiropoulos@sheffield.ac.uk

Received: 1 December 2017; Accepted: 22 December 2017; Published: 4 January 2018

Abstract: The alloying of Nb₅Si₃ modifies its properties. Actual compositions of (Nb,TM)₅X₃ silicides in developmental alloys, where X = Al + B + Ge + Si + Sn and TM is a transition and/or refractory metal, were used to calculate the composition weighted differences in electronegativity ($\Delta \chi$) and an average valence electron concentration (VEC) and the solubility range of X to study the alloying and properties of the silicide. The calculations gave 4.11 < VEC < 4.45, $0.103 < \Delta \chi < 0.415$ and 33.6 < X < 41.6 at.%. In the silicide in Nb-24Ti-18Si-5Al-5Cr alloys with single addition of 5 at.% B, Ge, Hf, Mo, Sn and Ta, the solubility range of X decreased compared with the unalloyed Nb₅Si₃ or exceeded 40.5 at.% when B was with Hf or Mo or Sn and the $\Delta\chi$ decreased with increasing X. The Ge concentration increased with increasing Ti and the Hf concentration increased and decreased with increasing Ti or Nb respectively. The B and Sn concentrations respectively decreased and increased with increasing Ti and also depended on other additions in the silicide. The concentration of Sn was related to VEC and the concentrations of B and Ge were related to $\Delta \chi$. The alloying of Nb₅Si₃ was demonstrated in $\Delta \chi$ versus VEC maps. Effects of alloying on the coefficient of thermal expansion (CTE) anisotropy, Young's modulus, hardness and creep data were discussed. Compared with the hardness of binary Nb₅Si₃ (1360 HV), the hardness increased in silicides with Ge and dropped below 1360 HV when Al, B and Sn were present without Ge. The Al effect on hardness depended on other elements substituting Si. Sn reduced the hardness. Ti or Hf reduced the hardness more than Cr in Nb₅Si₃ without Ge. The (Nb,Hf)₅(Si,Al)₃ had the lowest hardness. VEC differentiated the effects of additions on the hardness of Nb₅Si₃ alloyed with Ge. Deterioration of the creep of alloyed Nb₅Si₃ was accompanied by decrease of VEC and increase or decrease of $\Delta \chi$ depending on alloying addition(s).

Keywords: silicides; intermetallics; alloying; hardness; creep

1. Introduction

Performance and environmental targets for future aero-engines could be met with changes in the propulsive and thermal efficiency of the engines and new materials that have capabilities beyond those of Ni-based superalloys. Industry has set the following property goals for new ultra-high temperature alloys with capabilities beyond those of Ni-based superalloys: the room temperature fracture toughness must be above $20 \text{ MPa}(m)^{1/2}$, there must be less than 1% creep in 125 h at 1473 K and $\sigma > 170 \text{ MPa}$ (alloy density $\rho = 7 \text{ g/cm}^3$) and the oxidation life at 1588 K must be equal to that of second generation single crystal Ni-based superalloys at 1423 K, with a short term oxidation goal to have sufficient oxidation resistance in the uncoated condition to survive under typical engine conditions, which requires a loss of material less than 200 µm thickness in 10 h at 1643 K and a long term oxidation goal that requires a loss of material less than 25 µm thickness in 100 h at 1588 K [1].

Refractory metal intermetallic composites (RMICs) have the potential to offer a balance of properties required in critical applications in future aero-engines. RMICs can be in situ composites. Composite microstructures can be formed in situ with TM_5Si_3 (TM = transition and refractory metal)

Materials 2018, 11, 69 2 of 19

silicides. Interest in the TM_5Si_3 silicides for structural materials is justified because of their high temperature strength and creep properties, their high melting points, which are in excess of 2273 K and their solubility ranges [2], which make alloying with different elements possible. The 5-3 silicides of the transition metals of groups IV to VI have the $D8_8$ (hP16, Mn_5Si_3 prototype), $D8_1$ (tI32, Cr_5B_3 prototype), or $D8_m$ (tI32, W_5Si_3 prototype) structure types. These three structures have different numbers of non-equivalent sites (three for $D8_8$ and four for $D8_1$ and $D8_m$). The 5-3 silicides of the group IV elements (Ti, Zr, Hf) have the $D8_8$ structure. Those of the group V elements Nb and Ta have the $D8_m$ structure at high temperature and the $D8_1$ structure at low temperature. Vanadium and the group VI elements Cr, Mo and W have the $D8_m$ structure.

The motivation for pursuing in situ compositing is the poor toughness of the 5-3 silicide(s) at room temperature and the fact that with 5-3 silicides there are broad alloying opportunities that can lead to suppression of other silicide(s) and the formation of eutectics between 5-3 silicides and refractory metal solid solution(s) [3–6]. The properties of 5-3 silicides depend on alloying. For example, the coefficient of thermal expansion (CTE) of 5-3 silicides, including Nb₅Si₃, can be anisotropic and the CTE anisotropy is changed by alloying. Control of the CTE anisotropy of TM_5Si_3 silicides via alloying is important because CTE anisotropy is expected to have a negative effect on the processing of the alloys and a negative effect on the life of components, owing to the residual micro-stresses at grain boundaries at temperatures below the ductile to brittle transition temperature [7].

Table 1. Experimental and calculated data for the CTE anisotropy $[(CTE)_c/(CTE)_a]$ of binary and alloyed TM_5Si_3 silicides.

Silicide	Experimental	Calculated	Reference
	4.39 -		[8]
	3.51	-	[7]
Ti_5Si_3	3	-	[9]
	2.7	-	[10,11]
	1.68	-	[12]
W_5Si_3	3.3	-	[13]
Mo ₅ Si ₃	2.21	-	[14]
	2	-	[15]
	3.18	-	[10]
Zr_5Si_3	2.79	-	[10]
	1.91	-	[12]
Ta ₅ Si ₃	1.45	-	[7]
V_5Si_3	1.3	-	[16]
	1.43	-	[8]
	1.25	-	[15]
αNb_5Si_3	1.19	-	[17]
	-	1.12	[18]
	-	1.28	[19]
βNb ₅ Si ₃	-	2.07	[18]
	-	1.52	[19]
α(Nb ₅₀ Ti _{12.5})Si _{37.5}	-	1.25	[19]
β(Nb ₅₀ Ti _{12.5})Si _{37.5}	-	1.64	[19]
$(Ti,Zr)_5Si_3$	1.22	-	[15]
$(Mo,Nb)_5Si_3$	1.25	-	[15]

The ratio (CTE_c)/(CTE_a) of the coefficients of thermal expansion along the c and a axes of different 5-3 silicides is used to show their CTE anisotropy. This ratio is given in the Table 1 for different 5-3 silicides. The different experimental data for the CTE anisotropy of Ti_5Si_3 , Mo_5Si_3 , Zr_5Si_3 and αNb_5Si_3 could be attributed to the difficulties in making arc melted alloys with homogeneous microstructures [20]. Alloying the Ti_5Si_3 with Nb or Ta or Ge did not change the CTE anisotropy but additions of B, Cr, Hf, V and Zr changed it to about 2 [9,10]. Alloying with B had a strong effect on

Materials 2018, 11, 69 3 of 19

the CTE anisotropy of W_5Si_3 (T2 phase) which was reduced to about 1.1 [13]. The data in Table 1 shows that the alloying of Nb_5Si_3 with Ti also changed its CTE anisotropy and that these changes are not as dramatic as those for alloyed Ti_5Si_3 . Contamination of the 5-3 silicides by interstitials also can change their CTE anisotropy. For example, in the case of Ti_5Si_3 contamination by C or N changed the anisotropy ratio to about 2 but contamination by O had no effect on the CTE anisotropy [9].

Nb-silicide based alloys, which are also known as Nb-silicide in situ composites, are RMICs that can surpass the fracture toughness and creep property goals and their oxidation can be close to the oxidation goal [1,3,21]. Reductions in rotor weight of more than 20% could be realized through the substitution of Nb-silicide based aerofoils for Ni-base superalloys aerofoils in present and advanced turbine designs [1,21]. The most important phases in the microstructure of Nb-silicide based alloys are the bcc Nb solid solution(s), Nb_{ss} and the Nb₅Si₃ silicide. The latter can be present as the tetragonal high temperature βNb_5Si_3 , or the tetragonal low temperature αNb_5Si_3 [2], or as the hexagonal γNb_5Si_3 silicide. The γNb_5Si_3 is not desirable owing to its creep properties [1]. The Nb_{ss} can be rich in Ti [4] or free of Si [22]. Other phases also can be stable in Nb-silicide based alloys, for example the C14-NbCr₂ Laves and A15-Nb₃X (X = Al, Ge, Si, Sn) phases and the tetragonal Nb₃Si [1,3,21]. The Laves phase can be stable in Cr rich alloys and is considered to improve oxidation resistance. The A15 Nb₃X phase(s) also can be stable in the microstructure depending on concentration(s) of element(s) X and can form during oxidation. The tetragonal Nb₃Si can be stable or transform to the low temperature αNb_5Si_3 via the eutectoid reaction Nb₃Si \rightarrow Nb + αNb_5Si_3 [2,4,5,23–30].

The Nb_{ss} is the key phase for meeting the fracture toughness property goal but has a negative effect on creep and oxidation when present at a high volume fraction. The toughness of the Nb-0.8Si and (Nb,Ti,Cr,Hf,Si,Ge) solid solutions was reported as 17.7 MPa(m)^{1/2} and \geq 28.7 MPa(m)^{1/2} respectively [31,32], more than five and nine times the toughness of unalloyed Nb₅Si₃, which is about 3 MPa(m)^{1/2} [21]. The Nb₅Si₃ is the key phase for meeting the creep goal but high volume fractions of the silicide decrease the toughness of the in situ composites. The creep exponent of Nb (\approx 6) [21] is six times that of Nb₅Si₃ (\approx 1) [33]. The low fracture toughness of tetragonal Nb₅Si₃ is similar to that of Mo₅Si₃ (2–2.5 MPa(m)^{1/2}, [34]) and Ti₅Si₃ (2.1 MPa(m)^{1/2} [35] and 2.6 MPa(m)^{1/2} [36]). Alloying improved the toughness of Nb₅Si₃, which was reported to be 7 MPa(m)^{1/2} and 13 MPa(m)^{1/2} respectively for the (Nb,Ti,Hf,Cr,Fe)₅(Si,Ge,Al,Sn)₃ and (Nb,Ti,Hf,Cr)₅(Si,Ge)₃ silicides [32]. The compressive fracture strength of Nb₅Si₃ was reported to be 670 MPa at 1773 K [31]. The compressive creep rate of arc melted α Nb₅Si₃ at 1473 K and 69 MPa was 2.23 × 10⁻⁹ s⁻¹ [33] compared with 4 × 10⁻⁸ s⁻¹ of arc melted tetragonal D8_m (tI32, W₅Si₃-type) Mo₅Si₃ [37] and 2 × 10⁻⁵ s⁻¹ of hexagonal D8₈ (hP16, Mn₅Si₃-type) Ti₅Si₃ [38].

Table 1 gives available data for the CTE anisotropy of binary (unalloyed) and ternary 5-3 silicides. Data for creep and toughness of binary 5-3 silicides was given above. Developmental Nb-silicide based alloys can have as many as twelve alloying additions, some of which substitute Nb and others Si in Nb₅Si₃. For example, refractory metals provide solid solution strengthening to the Nb_{ss} and improve its high temperature strength and simple metal and metalloid element additions improve oxidation. The following composition (at.%) [40.7Nb-12.8Ti-4.7Mo-1.3W-1.5Hf-2.7Cr]-(20.8Si-5.9Ge-4.6Al-5Sn) is an example of a real tetragonal Nb₅Si₃ silicide in a developmental Nb-silicide based alloy, where in parentheses are the elements that substitute Si and in square brackets the elements that substitute Nb. There are four sub-lattices in α Nb₅Si₃ (tI32 (D8₁), Cr₅B₃-type) and it is not known which lattice positions are occupied by the different elements.

Data about the alloying and properties of Nb_5Si_3 is missing in the literature, yet it is crucial for the design of new Nb-silicide based alloys. The motivation for the research presented in this paper was to study the alloying behaviour and properties of Nb_5Si_3 . The alloying and properties of C14-Nb Cr_2 and A15-Nb $_3X$ phases that are stable in Nb-silicide based alloys will be the subject of another paper.

Recently, it was shown that the alloying of the Nb_{ss} in Nb-silicide based alloys depends on composition weighted differences in electronegativity ($\Delta \chi$) and an average valence electron concentration (VEC) [22]. Phase stability can be considered in terms of e/a (an averaged valence

Materials 2018, 11, 69 4 of 19

of alloying elements in an alloy) and VEC (number of valence electrons per atom filled into the valence band). The former is the parameter in the Hume-Rothery rules and the latter is key to determining the Fermi level in the valence band. The choice between e/a and VEC depends on the stability mechanism involved [39]. According to Mizutani et al. [39,40], the e/a is difficult to use as a universal parameter in alloy design because its value cannot be uniquely assigned to a transition metal as it depends on the surrounding environment (the alloying elements in synergy). Instead, VEC is a more important parameter in transition metal alloys.

In this work, the silicide parameters VEC and $\Delta\chi$ were used to study the alloying and properties of tetragonal Nb₅Si₃. One objective was to find out if there are relationships between solvent and solute additions and between the latter and the silicide parameters VEC and $\Delta\chi$. Another objective was to find out whether changes in properties of tetragonal Nb₅Si₃ are related to changes of the silicide parameters VEC and $\Delta\chi$.

The structure of the paper is as follows. The effects of alloying on the solubility range of X in $(Nb,TM)_5X_3$ where X=Al+B+Ge+Si+Sn and TM is a transition and/or refractory metal are discussed first, followed by relationships between solutes and their concentrations in Nb_5Si_3 and the silicide parameters VEC and $\Delta\chi$ and how alloying influences the hardness of tetragonal Nb_5Si_3 . The latter is discussed further with the help of the silicide parameter VEC using silicides alloyed with Ge as an example. Finally, the alloying and creep of Nb_5Si_3 is discussed with the help of $\Delta\chi$ versus VEC maps.

2. Methodology, Results and Discussion

Available experimental data for tetragonal Nb₅Si₃ silicides in developmental Nb-silicide based alloys was used to seek out relationships between the silicide parameters $\Delta \chi$ and VEC, the hardness of tetragonal Nb₅Si₃ and changes of the creep of Nb₅Si₃ with alloying. For these tasks, it is necessary to know the actual compositions of the Nb₅Si₃ silicides in studied alloys [4-6,30,41-48] in order to calculate the silicide parameters VEC and $\Delta \chi$. All the tetragonal Nb₅Si₃ silicides studied in this paper were in developmental Nb-silicide based alloys that had been prepared using the same method of arc melting with non-consumable tungsten electrode in an inert atmosphere with water cooled copper crucibles. The phases (Nbss, Nb5Si3 and others, see introduction) in the cast and heat treated microstructures were identified using XRD (Hiltonbrooks Ltd., Crewe, UK) and JCPDS data (International centre for diffraction data) and quantitative microanalysis [4–6,30,41–48]. For the latter, electron probe micro-analysis (EPMA) was used in a JEOL 8600 EPMA (JEOL Ltd., Tokyo, Japan) equipped with energy-dispersive and wavelength-dispersive spectrometers. Standards of high purity elements of Nb, Si and other alloying additions (Al, B, Cr, Ge, Hf, Mo, Si, Sn, Ta, Ti), which had been polished to a finish of 1µm, were used. The operational software was the Oxford Link INCA software (Oxford Instruments plc, Abingdon, UK) that includes the XPP corrections method (matrix correction algorithm to convert k-ratios to element concentrations), which is based on the Rhi-Rho-Z approach. At least 10 analyses for each phase or area of the ingot were performed. The hardness of Nb₅Si₃ in the alloys was measured using a Mitutoyo micro-hardness testing machine (Mitutoyo America, Aurora, IL, USA). The load used was 0.1 kg and was applied for 20 s. At least 10 measurements were taken for each phase. The hardness measurements were taken from silicides in bulk microstructures free of contamination by interstitials and with similar grain sizes. The data for the compressive creep of Nb₅Si₃ was from the references [33,49], where the experimental details for the creep experiments were given. No new experimental data were created during the course of this study.

The parameter VEC was calculated using [VEC]_{intermetallic} = $\sum_i {}^n C_i (VEC)_i$, where C_i and $(VEC)_i$ respectively are the concentration (at.%) and VEC of element i in the silicide. For the Nb₅Si₃ silicide [$\Delta \chi$]_{silicide} = $\sum_i {}^m c_i (\chi_{< \text{Nb}>i}) - \sum_i {}^z < \kappa_i (\chi_{< \text{Si}>i})$, where c_i and $\chi_{< \text{Nb}>i}$ respectively are the concentration (at.%) and Pauling electronegativity of Nb and element i substituting Nb in the silicide and κ_i and $\chi_{< \text{Si}>i}$ respectively are the concentration (at.%) and Pauling electronegativity of Si and element i substituting Si in the silicide. Data for electronegativity and VEC was from the same sources as in [22].

Materials 2018, 11, 69 5 of 19

The unalloyed (binary) tetragonal αNb_5Si_3 and the B containing tetragonal Nb_5Si_3 are also known as the T1 and T2 silicides respectively and both have the Cr_5B_3 as their prototype. In Nb-silicide based alloys, the Nb in Nb_5Si_3 can be substituted by other transition and/or refractory metals, e.g., Cr, Hf, Mo, Ta, Ti, W and the Si by other simple metals and metalloids, e.g., Al, B, Ge and Sn [4–6,30,41–48]. The solubilities of most of these elements depend on other alloying additions, in particular Ti. An objective of this work was to find out if solvent and solute concentrations in the Nb_5Si_3 are related and whether the concentrations of solute additions in the silicide depend on the parameters VEC and $\Delta\chi$. The alloying of Nb_5Si_3 can stabilise the high temperature tetragonal βNb_5Si_3 and/or the low temperature tetragonal αNb_5Si_3 and/or the hexagonal γNb_5Si_3 in the microstructure of Nb-silicide based alloys and can change the mechanical properties and oxidation of these silicides. Another objective of this work was to find out how properties of tetragonal Nb_5Si_3 are associated with changes of the parameters VEC and $\Delta\chi$.

In Ti containing Nb-silicide based alloys, Ti rich Nb₅Si₃ can form in the cast microstructure owing to the partitioning behaviour of Ti [4,22]. The Ti rich Nb₅Si₃ tends to persist in the microstructure after heat treatment. In the SEM and EPMA the Ti rich Nb₅Si₃ is recognised by its different contrast in the microstructure under back scatter electron imaging conditions [4].

First it will be shown that the available microanalysis data can be used to find out how the solubilities of elements that substitute Nb and Si in Nb₅Si₃ are related. The actual chemical composition data for Nb₅Si₃ in Nb-silicide based alloys [4,5,23–30,41–48] showed that the solubilities of the elements that substitute Nb in tetragonal Nb₅Si₃ are Cr \leq 2.9 at.%, Hf \leq 10.6 at.%, Mo \leq 1.9 at.%, Ta \leq 6.3 at.%, Ti \leq 32.8 at.% and W \leq 1.9 at.% and that the solubility range of Ti in Nb₅Si₃ depends on the concentration of Ti in the alloy. For KZ5 type alloys [4], i.e., for alloys where other transition metals and simple metals and metalloid elements are added to the nominal composition Nb-24Ti-18Si-5Al-5Cr (at.%), which is the composition of the alloy KZ5, the Ti solubility range is 17.1 < Ti < 24.2 at.% and 22.2 < Ti < 32.8 at.% for normal and Ti rich Nb₅Si₃ respectively.

The actual chemical composition data for Nb_5Si_3 in Nb-silicide based alloys [4,5,23-30,41-48] showed that the solubilities of the elements that substitute Si in Nb_5Si_3 in Nb-silicide based alloys are $Al \le 5.2$ at.%, $B \le 10.4$ at.%, $Ge \le 8.4$ at.% and $Sn \le 3.8$ at.% with 33.6 < X < 41.6 at.% (X = Al + B + Ge + Si + Sn), compared with 37.5 < Si < 40.5 at.% for unalloyed (binary) Nb_5Si_3 [2]. The value of X does not differ significantly between the normal silicide and Ti rich Nb_5Si_3 and is 33.9 < X < 40.9 at.% and 33.6 < X < 41.6 at.% respectively. However, the range of X values would suggest that the solubility range of tetragonal Nb_5Si_3 opens up, or closes down and/or shifts upon alloying, primarily towards the Nb side. These changes are accompanied by changes in the values of the parameters VEC and $\Delta \chi$.

The values of the parameters VEC and $\Delta\chi$ of the Nb₅Si₃ silicide that were calculated as described above are in the ranges 4.11 < VEC < 4.45 and 0.103 < $\Delta\chi$ < 0.415 respectively. The silicide parameter VEC falls outside the range of VEC values of the Nb_{ss} [22]. The range of the values of the silicide parameter $\Delta\chi$ is wider that those of the Nb_{ss} [22] and there is a gap in silicide $\Delta\chi$ values in the range 0.13 < $\Delta\chi$ < 0.15, which falls within the 0.13 < $\Delta\chi$ < 0.18 gap for the $\Delta\chi$ of the Nb_{ss} [22]. However, in the case of the tetragonal Nb₅Si₃ silicide, the aforementioned gap is observed only for B containing Nb₅Si₃ (i.e., for alloyed T2).

Table 2 shows the solubility range of Si for binary Nb₅Si₃ [2] and the solubility range of X in (Nb,TM)₅X₃ silicides in KZ5 type alloys, where X = Al + B + Ge + Si + Sn and transition and refractory metals are represented by TM. Data for chemical compositions of alloys in Table 2 can be found in the references [4,6,41,50,51]. For each alloy in Table 2, the corresponding values of the parameters VEC and $\Delta\chi$ of Nb₅Si₃ were calculated as described above and are given for the cast and heat treated conditions. In the binary (unalloyed) Nb₅Si₃, the Si concentration varies from 37.5 at.%, for which $\Delta\chi$ = 0.288 and VEC = 4.63, to 40.5 at.% ($\Delta\chi$ = 0.183, VEC = 4.6). In the alloy KZ5 [4] the (Nb,Ti,Cr)₅(Si,Al)₃ has Al + Si in the range 35.3 < X < 36.4 at.% (X = Al + Si) and the values of the parameters change from $\Delta\chi$ = 0.363, VEC = 4.41 (cast) to $\Delta\chi$ = 0.322 and VEC = 4.42 (heat treated). With the addition of 6Ta in the alloy KZ6 [6], the (Nb,Ti,Cr,Ta)₅(Si,Al)₃ has Al + Si in the range 36.7 < X < 38.7 at.% and the values of the

Materials 2018, 11, 69 6 of 19

parameters change from $\Delta\chi=0.309$, VEC = 4.38 (cast) to $\Delta\chi=0.236$ and VEC = 4.41 (heat treated). With the addition of 5B the (Nb,Ti,Cr)₅(Si,Al,B)₃ has X = Al + B + Si in the range 36.7 < X < 39 at.% and the values of the parameters change from $\Delta\chi=0.303$, VEC = 4.27 (cast) to $\Delta\chi=0.224$ and VEC = 4.31 (heat treated).

Table 2. Solubility range of X (=Al + B + Ge + Si + Sn) in unalloyed and alloyed tetragonal Nb₅Si₃ in Nb-38Si binary and KZ5 type alloys * (see text and corresponding $\Delta \chi$ and VEC values of the silicide).

A 11 oz. *	Calabilia Danca (Via Nib Ci (at 9/)	Δχ		VEC	
Alloy *	Solubility Range of X in Nb ₅ Si ₃ (at.%)	AC ⁺	HT ⁺	AC	HT
Nb-38Si	37.5–40.5	0.288	0.183	4.63	4.6
KZ5	35.3–36.4	0.363	0.322	4.41	4.42
KZ5 + 6Ta (=KZ6)	36.7–38.7	0.309	0.236	4.38	4.41
KZ5 + 5B (=TT4)	36.7–39.0	0.303	0.224	4.27	4.31
KZ5 + 6Ta + 5B (=TT5)	35.3–39.4	0.351	0.199	4.28	4.31
KZ5 + 5Hf (=JN1)	33.9–35.6	0.339	0.32	4.40	4.27
KZ5 + 5Ge (=ZF6)	33.6–34.3	0.415	0.39	4.38	4.42
KZ5 + 5Hf + 5Ge (=ZF9)	34.7–35.8	0.362	0.328	4.38	4.35
KZ5 + 5Hf + 5B (=TT7)	34.6–40.9	0.351	0.128	4.23	4.17
KZ5 + 5Sn (=ZX8)	34.7–36.9	0.38	0.302	4.37	4.45
KZ5 + 5Sn + 5Hf (=EZ8)	36.7–38.1	0.299	0.231	4.4	4.23
KZ5 + 5Sn + 5B (=TT6)	38.3–41.6	0.245	0.111	4.25	4.17
KZ5 + 5Sn + 5Ge (=OHS1)	35.5–38.8	0.351	0.23	4.39	4.31
KZ5 + 5Mo (=JG2)	34.1–36.2	0.410	0.330	4.40	4.33
KZ5 + 5Mo + 5B (=TT8)	37.3–41.4	0.289	0.103	4.36	4.11

AC+ = as cast, HT = heat treated. * Nominal alloy compositions (at.%): KZ5 = Nb-24Ti-18Si-5Al-Cr.

The data in Table 2 shows that individually the transition metals Hf, Mo and Ta and the elements B, Ge and Sn (when added to the alloy KZ5) shift the solubility range X of the (Nb,TM) $_5$ X $_3$ silicide towards Nb, with Hf and Ge having the strongest effect. Boron in synergy with Hf or Mo or Sn opens up the solubility range beyond 40.5 at.%. It should be noted that for each alloy a shift towards higher X concentrations is accompanied by a decrease in the value of $\Delta\chi$. However, the change of the parameter VEC (meaning increase or decrease) depends on the alloying addition(s), for example when 5 at.% Hf is added to the alloy KZ5 the parameter VEC decreases but when 6 at.% Ta is added the parameter VEC increases.

The availability of data about the actual chemical composition of alloyed Nb $_5$ Si $_3$ makes it possible to study the alloying of tetragonal Nb $_5$ Si $_3$. The Si concentration in the silicide decreases with increasing Ti concentration in the silicide and the Cr and Al concentrations increase with increasing Ti concentration. Figure 1a shows that the Hf concentration in Nb $_5$ Si $_3$ decreases linearly with increasing Nb concentration in the silicide. The linear fit of the data is better in the Hf versus Nb plot (R 2 = 0.9235) compared with the Ti versus Nb plot (not shown, R 2 = 0.8095) that indicates that the Hf concentration in the Nb $_5$ Si $_3$ increases with its Ti concentration. This would suggest that the Hf concentration of Ge in Nb $_5$ Si $_3$ depends on both Nb and Ti in the Nb $_5$ Si $_3$. Figure 1b shows that the concentration of Ge in Nb $_5$ Si $_3$ increases with that of Ti. Note that in Figure 1b the data for Ge and Sn containing Nb $_5$ Si $_3$ (darker diamonds) falls on the same line as that for Nb $_5$ Si $_3$ in Ge containing alloys with no B and Sn. The dependence of the concentration of Sn and B on that of Ti in Nb $_5$ Si $_3$ is shown in Figure 1c,d respectively. The different sets of data in each part are not for normal Nb $_5$ Si $_3$ and Ti rich Nb $_5$ Si $_3$ but for different solutes in the silicide as indicated in the figure caption. The Figure 1c,d would suggest that the solubilities of B and Sn in Nb $_5$ Si $_3$ depend strongly on the other elements that are present in the alloy. In all parts of Figure 1 the linear fit of data, shown by the R 2 values, is very good.

ZF9 = Nb-24Ti-18Si-5Al-Cr-5Hf-5Ge; KZ6 = Nb-24Ti-18Si-5Al-Cr-6Ta. TT8 = Nb-24Ti-18Si-5Al-Cr-5Mo-5B;

JN1 = Nb-24Ti-18Si-5Al-Cr-5Hf. TT6 = Nb-24Ti-18Si-5Al-Cr-5Sp. ZF6 = Nb-24Ti-18Si-5Al-Cr-5Ge.

TT7 = Nb-24Ti-18Si-5Al-Cr-5Hf-5B; TT4 = Nb-24Ti-18Si-5Al-Cr-5B. TT5 = Nb-24Ti-18Si-5Al-Cr-6Ta-5B; JG2 = Nb-24Ti-18Si-5Al-Cr-5Mo. OHS1= Nb-24Ti-18Si-5Al-Cr-5Ge-5Sn; ZX8 = Nb-24Ti-18Si-5Al-Cr-5Sn.

EZ8 = Nb-24Ti-18Si-5Al-Cr-5Hf-5Sn.

Materials 2018, 11, 69 7 of 19

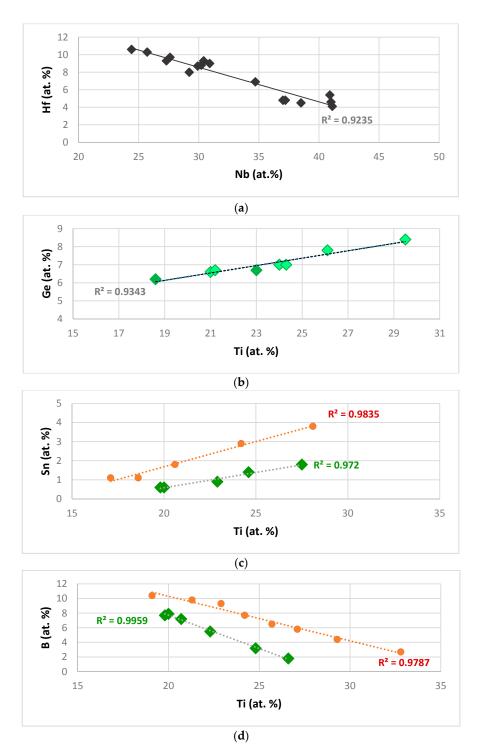


Figure 1. Relationships between alloying elements in Nb₅Si₃. (a) Shows the relationship between Hf (at.%) and Nb (at.%) in Nb₅Si₃. (b–d) show the relationships respectively between Ge, Sn and B (at.%) and Ti (at.%) in Nb₅Si₃. In (b) the dark green diamonds are for alloys with Ge and Sn. In (c) and (d) the green diamonds are for alloys with B and with no Mo, respectively.

What can be learned about the alloying of Nb_5Si_3 from the silicide parameters VEC and $\Delta\chi$? The silicide parameter VEC can separate the alloying behaviour of Hf in the normal and Ti rich Nb_5Si_3 . The value of the silicide parameter VEC decreases with increasing Hf concentration in Nb_5Si_3 but there is no strong relationship (the R^2 value is low). However, the silicide parameter VEC can better describe the alloying behaviour of Sn in Nb_5Si_3 (Figure 2a), which is shown to depend strongly on the elements

Materials 2018, 11, 69 8 of 19

that are present in the alloy (as was the case in Figure 1c), with B having a strong effect on the change of VEC with Sn concentration in the silicide, compared with that of Ge.

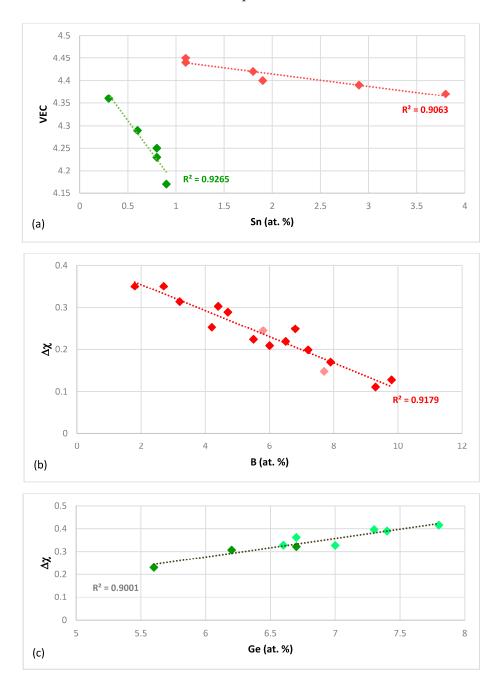


Figure 2. Relationships between the silicide parameters VEC and $\Delta\chi$ and solute additions that substitute Si in Nb₅Si₃. (a) Shows the relationship between VEC and Sn (at.%) in Nb₅Si₃. The red diamonds are for alloys that contain Ge and the green diamonds for alloys that contain B—(b,c) show the relationships between $\Delta\chi$ and B (at.%) (b) or Ge (at.%) (c) in Nb₅Si₃. In (b) the light red diamonds are for alloys with B and Sn and in (c) the dark green diamonds are for alloys with Ge and Sn.

The silicide parameter $\Delta\chi$ also can separate the alloying behaviour of Hf in the normal Nb₅Si₃ and Ti rich Nb₅Si₃ but the data falls in two distinct parts with no strong relationship (the R² value is low). When the data for Sn is considered, the silicide parameter $\Delta\chi$ can separate the data into two groups for B and Sn and Ge and Sn containing alloys but there is no good linear fit of the data compared with the silicide parameter VEC (Figure 2a). The silicide parameter $\Delta\chi$ also can describe the alloying

Materials 2018, 11, 69 9 of 19

behaviour of B in Nb $_5$ Si $_3$ (Figure 2b) well but cannot separate the effect of transition metal addition in the alloy, which was demonstrated in Figure 1d. The parameter $\Delta\chi$ decreases with increasing B concentration in Nb $_5$ Si $_3$ (Figure 2b). The alloying of Nb $_5$ Si $_3$ with Ge also can be described well by $\Delta\chi$, which increases with Ge concentration in the alloy (Figure 2c). Note that the trends in Figure 2b,c regarding the changes of the silicide parameter $\Delta\chi$ with B and Ge concentration in Nb $_5$ Si $_3$ are the same with the trends in the change of the concentrations of these elements with Ti in Nb $_5$ Si $_3$, shown in Figure 1c,d respectively. This is not the case for the silicide parameter VEC and the concentration of Sn in Nb $_5$ Si $_3$ (Figures 1c and 2a).

Links between alloying and properties will now be considered. The effects of alloying on the hardness of tetragonal Nb₅Si₃ are shown in Figure 3, which shows the data for the average Vickers hardness (HV) of tetragonal Nb₅Si₃ silicide, where Nb and Si are substituted by different elements. The data in Figure 3 shows that Ge increases significantly the hardness of Nb₅Si₃ compared with Sn, which hardly changes the hardness (see Figure 3a). The effect of Al on the hardness of Nb₅Si₃ depends on the other element that substitute Si in the silicide. Aluminium has a strong negative and positive effect when it is in synergy with Sn or Ge respectively (see Figure 3a). Comparison of the data for Nb₅(Si,Ge,Al)₃ with that for (Nb,Ti)₅(Si,Ge,Al)₃ in Figure 3a suggests that the substitution of Nb by Ti decreases the hardness of the 5-3 silicide. This cannot be confirmed for the ternary silicide, because, to the author's knowledge, there is no experimental data available for the hardness of (Nb,Ti)₅Si₃.

The effect of alloying with Ti on the Young's modulus is shown in Table 3, where data for unalloyed αNb_5Si_3 , βNb_5Si_3 and alloyed $\alpha (Nb,Ti)_5Si_3$ and $\beta (Nb,Ti)_5Si_3$ with 12.5 at.% Ti is given together with the Young's moduli of other TM tetragonal 5-3 silicides. In [19,42] it was shown that (i) the βNb_5Si_3 has lower Young's modulus E, shear modulus G and G/B ratio (B is the bulk modulus) compared with the αNb_5Si_3 and; (ii) that substitution of Nb by Ti increases and decreases the E, G and G/B respectively for the αNb_5Si_3 and βNb_5Si_3 .

5-3 Silicide	E (GPa)	Reference
W ₅ Si ₃	312	[52]
Mo ₅ Si ₃	323	[52]
αTa_5Si_3	327.5	[52]
βTa_5Si_3	288.6	[52]
	291	[42]
αNb_5Si_3	314.3	[53]
0 0	325	[54]
ONT C'	268.9	[42]
βNb_5Si_3	276.9	[53]
Alloved Nb ₅ Si ₃	-	_

313.8

238.5

 $\alpha(Nb_{50}Ti_{12.5})Si_{37.5}$ $\beta(Nb_{50}Ti_{12.5})Si_{37.5}$ [19]

[19]

Table 3. Calculated elastic moduli of TM₅Si₃ silicides and Nb₅Si₃ alloyed with Ti.

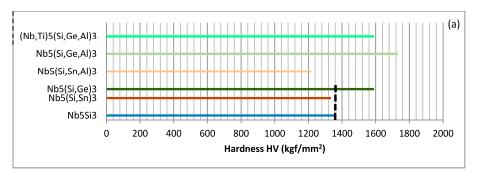


Figure 3. Cont.

Materials 2018, 11, 69 10 of 19

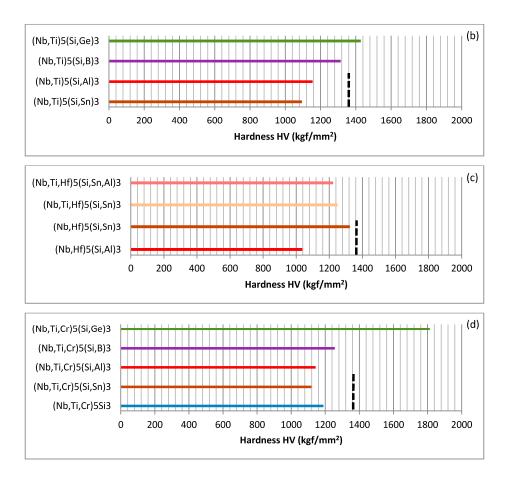


Figure 3. Bar charts showing the average Vickers hardness (HV) of tetragonal Nb₅Si₃. The vertical dashed lines indicate the hardness of binary (unalloyed) Nb₅Si₃. In the parts (**a**), (**b**), (**c**) and (**d**) the data is from [44,45,50], [29,46], [45,51], [46,47], respectively.

Table 4. Vickers hardness HV (kgf/mm²) of unalloyed Nb₅Si₃ and alloyed (Nb,Ti)₅Si₃ (Ti = 12.5 at.%) and unalloyed Ti₅Si₃. The HV *, HV⁺ and HV^C were calculated in GPa using HV* = $(1 - 2\nu)E/[6(1 + \nu)]$, HV⁺ = $2[(G/B)^2 G]^{0.585} - 3$ and HV^C = 0.151 G [55] and the data for B, E, G and ν from [19,42] and were converted to Vickers hardness *.

5-3 Silicide	HV *	HV ⁺	HV^C	$HV_{measured}$
αNb_5Si_3	2018	1558	1800	-
$\alpha(Nb,Ti)_5Si_3$	2460	1964	1983	-
βNb_5Si_3	1708	1286	1640	1360
$\beta(Nb,Ti)_5Si_3$	1386	1023	1435	-
Ti ₅ Si ₃	1590	1368	1365	1154
				1154

^{*} To convert HV to GPa multiply by 0.009807.

The effect of Ti on the hardness of (Nb,Ti) $_5$ Si $_3$ can be deduced using data for E, G, the G/B ratio and Poisson's ratio ν for unalloyed and Ti alloyed tetragonal Nb $_5$ Si $_3$ silicides from [19,42] (see Table 4). The calculations showed that the hardness of β Nb $_5$ Si $_3$ is lower than that of α Nb $_5$ Si $_3$ and alloying with Ti respectively decreases and increases the hardness of these silicides. The hardness of β Nb $_5$ Si $_3$ (HV = 1286) that was calculated using data for the calculated G/B ratio is closer to the experimental value for unalloyed Nb $_5$ Si $_3$ (HV = 1360). Table 4 also gives data for the calculated hardness of the unalloyed hexagonal Ti $_5$ Si $_3$, which is higher than the measured hardness of unalloyed Ti $_5$ Si $_3$ (1154 \pm 55 HV [56]). The calculations indicate that alloying Nb $_5$ Si $_3$ with Ti decreases the hardness of β (Nb,Ti) $_5$ Si $_3$ only.

Materials 2018, 11, 69 11 of 19

The hardness values of Nb_5Si_3 where Nb is substituted by Ti only and Si by Al or B or Ge or Sn are compared in Figure 3b. The data provides further support that Ti has a negative effect on the hardness and also shows that the synergy of Si, Sn and Ti has the strongest negative effect while that of Ge, Si and Ti has the weakest negative effect, compared with the data in Figure 3a, with the hardness gradually increasing as the Si is substituted by Sn, Al, B and Ge. The hardness of $(Nb,Ti)_5(Si,Ge)_3$ is slightly higher than that of the binary (unalloyed) Nb_5Si_3 .

When Hf substitutes Nb and Al or Sn substitutes Si, the synergy of Al and Hf and Hf and Sn respectively has a stronger negative and positive effect on the hardness compared with that of Al and Ti and Sn and Ti (Figure 3b,c). When both Ti and Hf substitute Nb and Sn substitutes Si the hardness decreases slightly, compared with $(Nb,Hf)_5(Si,Sn)_3$ and there is a further small decrease in hardness when both Al and Sn substitute Si (Figure 3c). Notice that all the 5-3 silicides in Figure 3c have lower hardness than that of the binary (unalloyed) Nb_5Si_3 .

The effect of the substitution of Nb by Cr and Ti on the hardness of Nb₅Si₃ is shown in Figure 3d. When only Nb is substituted in Nb₅Si₃ the hardness decreased (compared with the unalloyed Nb₅Si₃) and there is further decrease when Si is substituted by Al and Sn and the effect of Al or Sn is essentially the same (compared with (Nb,Ti,Cr)₅Si₃). The hardness increases as Si is substituted by Al and B and increases significantly when Si is substituted by Ge (compared with (Nb,Ti,Cr)₅(Si,Sn)₃). In Figure 3d, only the (Nb,Ti,Cr)₅(Si,Ge)₃ has hardness higher than that of the unalloyed Nb₅Si₃ and its hardness is the highest of all the 5-3 silicides shown in Figure 3.

In this paper, the data for Nb₅Si₃ alloyed with Ge was chosen in order to demonstrate how alloying changes the hardness of Nb₅Si₃ and how the change of hardness can be understood using the silicide parameter VEC. The data in Figure 4 falls in three groups represented by the red, green and black areas that are labelled A, B and C. The data for the silicides Nb₅(SiGe)₃, (Nb,Cr)₅(Si,Ge)₃ and Nb₅(Si,Ge,Al)₃ is in area A. When Nb is substituted only by Ti and Si only by Ge the data shifts towards lower VEC and hardness values to area B, which contains the data for (Nb,Ti)₅(Si,Ge)₃. The individual addition of Al or Cr to the silicide shifts the data upwards (higher hardness but lower VEC) to the rectangular C1 in area C (black ellipse), which has the data for (Nb,Ti,Cr)₅(Si,Ge)₃ and (Nb,Ti)₅(Si,Ge,Al)₃. The substitution of Si by Al shifts VEC and hardness to lower values compared with Cr. The simultaneous presence of Al and Cr in the silicide shifts the data towards lower VEC to the triangle C2 in area C. Thus, the map of silicide hardness versus silicide parameter VEC clearly differentiates the role played by Ti in the hardness of Nb₅Si₃ alloyed with Ge and with no B, Sn, Mo, Ta, or W additions. When no Ti is present in the silicide the hardness exceeds 1500 HV and the silicide parameter VEC is higher than 4.6. The addition of Ti causes VEC to decrease to values below 4.48 and this is accompanied by a shift of the hardness to lower values. There is a gap in VEC values between 4.6 and 4.48 for Nb₅Si₃ alloyed with Ge.

The effects of alloying on properties of Nb_5Si_3 also can be demonstrated using maps of the silicide parameters VEC and $\Delta\chi$ and the available data for the creep of unalloyed and alloyed Nb_5Si_3 . Silicide maps are shown in the Figures 5–11. Note that the data in the Figures 7–11 is for different alloys. Figure 5 is the map for all the tetragonal Nb_5Si_3 silicides in the studied developmental alloys. When Si is substituted by Ge or Sn, the values of the silicide parameters VEC and $\Delta\chi$ increase but the opposite is the case when B substitutes Si (see Figures 5 and 6 and compare the positions of T1 and T2—the composition of the silicide shown by T2 in Figure 5 is 62.5Nb-12.5Si-25B) or Ti substitutes Nb (see Π in Figure 5, which corresponds to the silicide 53Nb-10Ti-37Si [49]) and the concentration of Ti in the silicide is increased (see Π' in Figure 5 that corresponds to the silicide 46.8Nb-17.4Ti-35.8Si). When both Nb and Si are substituted the values of the silicide parameter VEC decrease further (all data shifts to the left of Π) and Ge and B have the strongest effect on the silicide parameter $\Delta\chi$ with the former increasing and the latter decreasing $\Delta\chi$ (compared with T1) while the effect of Sn depends on alloying additions. When Si is substituted only by Al the silicide parameter VEC decreases further and there is a slight reduction of the value of the silicide parameter $\Delta\chi$. When Al is substituting Si, the shift

Materials 2018, 11, 69 12 of 19

towards lower VEC values is increased only for the silicides where Al is simultaneously present with B or Ge but this is not the case when Al and Sn are simultaneously present in the silicide.

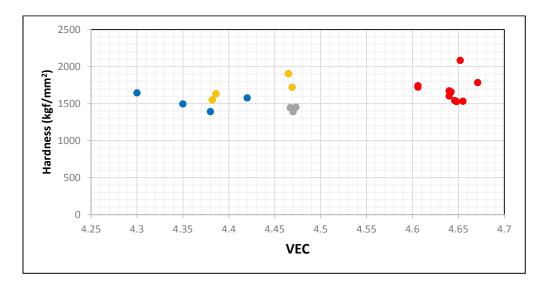


Figure 4. Vickers hardness of tetragonal Nb₅Si₃ versus silicide parameter VEC in alloyed Nb₅Si₃ with Ge but with no B, Sn, Mo, Ta or W. The data is represented by filled circles. The data shown in red colour is for Nb₅(Si,Ge)₃, (Nb,Cr)₅(Si,Ge)₃, Nb₅(Si,Ge,Al)₃, the data shown in green colour is for (Nb,Ti)₅(Si,Ge)₃, the data shown in purple colour is for Nb₅Si₃ alloyed with Ge and with Ti + Cr (i.e., (Nb,Ti,Cr)₅(Si,Ge)₃) or with Ti + Al and the data shown in blue colour is for Nb₅Si₃ alloyed with Ge and with Ti + Al + Cr or with Ti + Hf + Al + Cr. For areas A, B, C, the rectangle C1 and the triangle C2 see text.

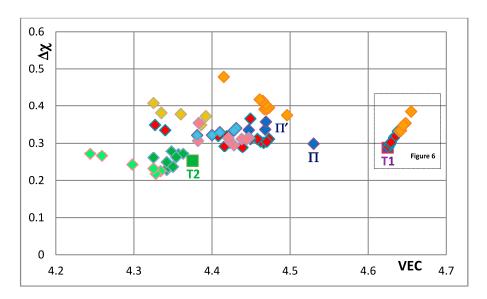


Figure 5. $\Delta \chi$ versus VEC map of all studied Nb₅Si₃ that shows the effect of the substitution of Nb by Ti and Cr and Si by Al, B, Sn or Ge on the position of the silicide in the map. The unalloyed Nb₅Si₃ (T1) and the Nb₅(Si,B)₃ (T2) silicides are shown respectively by the purple and green squares. The symbol Π is for the (Nb,Ti)₅Si₃. Silicides where Si is substituted by B, Ge and Sn are shown by dark green, dark gold and dark red diamonds, respectively. Silicides where Si is substituted by Al and B or Ge or Sn are shown by lighter green, lighter gold and lighter red diamonds, respectively. Silicides that do not contain B or Ge or Sn are shown by dark blue diamonds. Silicides where Si is substituted by Al but not B, Ge or Sn are shown by lighter blue diamonds. For inset see Figure 6. For the data represented by Π and Π' see text.

Materials 2018, 11, 69 13 of 19

Figures 7–11 show how the position of Nb_5Si_3 changes with alloying additions in the VEC versus $\Delta\chi$ silicide maps. Note differences in the VEC and $\Delta\chi$ axes compared with Figures 5 and 6 and differences in the VEC axes between Figures 7–11. The data used in these maps is for normal and Ti rich Nb_5Si_3 in cast and heat treated alloys. In Figures 7–11 the unalloyed Nb_5Si_3 is shown as T1. The alloying additions in Nb_5Si_3 are Cr, Hf, Mo, Ta, which substitute Nb and Al, B, Ge and Sn, which substitute Si. Substituting Nb with Ti and Cr and Si with Al shifts the silicide in area B, meaning that the normal Nb_5Si_3 and Ti rich Nb_5Si_3 in the cast and heat treated alloy "moves" in this area as the concentrations of Al, Cr and Ti in the Nb_5Si_3 change. Area B is included in Figures 7–11 to show how alloying changes the position of the Nb_5Si_3 in the maps.

Figure 7 shows changes caused by the substitution of Si with B, Ge and Sn. In this figure, the Nb in the silicide is substituted by Ti and Cr. The Nb₅Si₃ "shifts" from area B to areas C, D and E in Figure 7, when Ge or Sn or B is present in the alloy. Note that the Nb₅Si₃ alloyed with B occupies the distinctly different area E. In Figure 8 the effect of substituting Nb with Hf (and Ti and Cr) and Si with B, Ge and Sn in Nb₅Si₃ is shown. The silicide shifts from area B to areas C to F. The substitution of Nb by Cr, Hf and Ti shifts the silicide from area B to area F. When Si in the silicide is substituted by Ge, area C (silicide with Ge and Hf) is entirely within the area F. This however is not the case when Si in the silicide is substituted by Sn in area D, which is for silicides with Hf and Sn. Area D spreads into area E (silicides with B and Hf). Note that with the addition of Hf area E expands towards higher $\Delta \chi$ and lower VEC values. The compositions of the alloyed silicides indicated as T2 alloyed1 and T2 alloyed2 respectively were 38.5Nb-16Ti-6Hf-1Cr-37Si-1Al-0.5B and 41.5Nb-13Ti-3Hf-4Cr-12.5Si-25.5B-0.5Al [49].

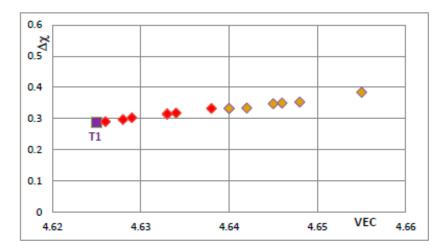


Figure 6. $\Delta \chi$ versus VEC map of Nb₅Si₃ that shows the effect of the substitution of Si by Sn or Ge on the position of the silicide in the map. The Nb₅Si₃ (T1), Nb₅(Si,Sn)₃ and Nb₅(Si,Ge)₃ are shown respectively by purple square and by red and gold diamonds.

In Figure 9 the effect of substituting Nb with other transition metals such as Hf and Mo and Ta and Si only with Al is considered in order to show and compare the effects of Mo and Ta in comparison with the effect of Hf. The Nb₅Si₃ alloyed with Ta occupies its own area (H), which is separate from area B. The silicide alloyed with Mo falls almost entirely in area F, which is the same as area F in Figure 8. In Figure 10 the substitutions Si with B and Sn and Nb with Hf or Mo or Ta are considered to show the effect of the simultaneous presence of B with each of the other elements. The addition of B causes a significant change in area F (compare Figures 8–10), area H expands (compare Figures 9 and 10) and area G shifts to lower VEC and $\Delta\chi$ values (compare Figures 9 and 10). In Figure 10 the silicides that contain B occupy the area of the map defined by $\Delta\chi$ and VEC with values less than about 0.35 and 4.362 respectively. The higher value of $\Delta\chi$ should also be noted in Figure 8. The simultaneous presence of B and Sn has the strongest effect (compare positions of areas B and J in the map). Figure 11 shows that when Ge and Sn are simultaneously present in the alloy area B shifts to area I, which in the map

Materials 2018, 11, 69 14 of 19

occupies a position similar to but larger than area D in the Figure 8, that parts of areas B and I overlap and that $\Delta \chi$ is below 0.35.

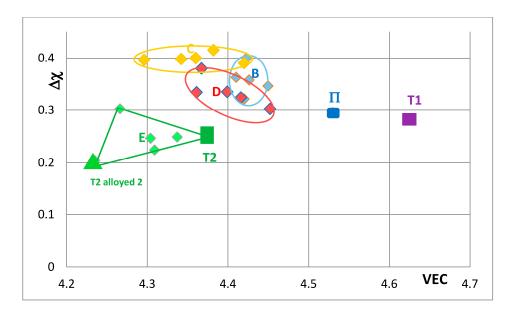


Figure 7. $\Delta\chi$ versus VEC map of unalloyed and alloyed Nb₅Si₃, where T1 = Nb₅Si₃, Π = (Nb,Ti)₅Si₃, T2 = Nb₅(Si,B)₃, T2 alloyed2 = (Nb,Ti,Cr,Hf)₅(Si,Al,B)₃, area B = (Nb,Ti,Cr)₅(Si,Al)₃, area C = (Nb,Ti,Cr)₅(Si,Al,Ge)₃, area D = (Nb,Ti,Cr)₅(Si,Al,Sn)₃ and area E = (Nb,Ti,Cr)₅(Si,Al,B)₃. The data is from KZ5 type alloys with nominal compositions Nb-24Ti-18Si-5Al-5Cr + 5X, where X = B, Ge, Sn. Average positions in areas B to E are indicated by data point closest to letter (see text). For the compositions of Π , T2 and T2 alloyed2 see text.

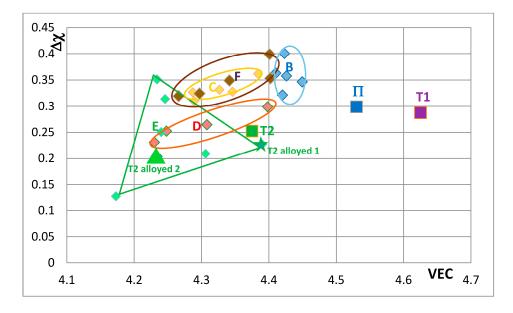


Figure 8. Δχ versus VEC map of unalloyed and alloyed Nb₅Si₃ that shows the effect of the substitution of Nb by Hf (and Ti and Cr), where T1 = Nb₅Si₃, Π = (Nb,Ti)₅Si₃, T2 = Nb₅(Si,B)₃, area B = (Nb,Ti,Cr)₅(Si,Al)₃, area C = (Nb,Ti,Cr,Hf)₅(Si,Al,Ge)₃, area D = (Nb,Ti,Cr,Hf)₅(Si,Al,Sn)₃, area E = (Nb,Ti,Cr,Hf)₅(Si,Al,B)₃ and area F = (Nb,Ti,Cr,Hf)₅(Si,Al)₃. The data is from KZ5 type alloys with nominal compositions Nb-24Ti-18Si-5Al-5Cr + 5Hf + 5X, where X = B, Ge, Sn. Average positions in areas B to F are indicated by data point closest to letter (see text). For compositions of Π , T2 and T2 alloyed1 andT2 alloyed2 see text.

Materials 2018, 11, 69 15 of 19

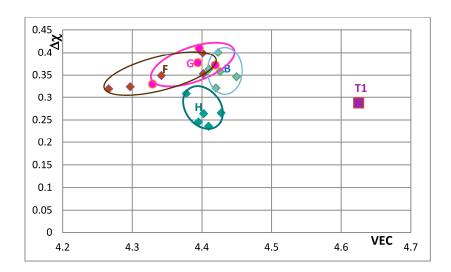


Figure 9. $\Delta\chi$ versus VEC map of unalloyed and alloyed Nb₅Si₃ that shows the effect of the substitution of Nb by a transition metal or refractory metal addition, where T1 = Nb₅Si₃, area B = (Nb,Ti,Cr)₅(Si,Al)₃, area F = (Nb,Ti,Cr,Hf)₅(Si,Al)₃, area G = (Nb,Ti,Cr,Mo)₅(Si,Al)₃ and area H = (Nb,Ti,Cr,Ta)₅(Si,Al)₃. The data is from KZ5 type alloys with nominal compositions Nb-24Ti-18Si-5Al-5Cr + 5X, where X = Hf, Mo, Ta. Average positions in areas B and F to H are indicated by data point closest to letter (see text).

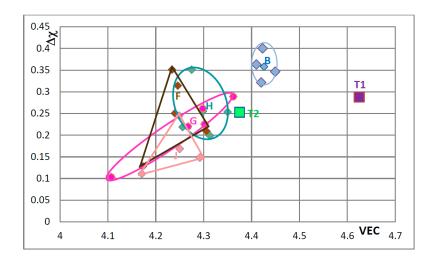


Figure 10. $\Delta\chi$ versus VEC map of unalloyed and alloyed Nb₅Si₃ that shows the effect of the substitution of Nb by a transition metal or refractory metal addition, where T1 = Nb₅Si₃, T2 = Nb₅(Si,B)₃, area B = (Nb,Ti,Cr)₅(Si,Al)₃, area F = (Nb,Ti,Cr,Hf)₅(Si,Al,B)₃, area G = (Nb,Ti,Cr,Mo)₅(Si,Al,B)₃, area H = (Nb,Ti,Cr,Ta)₅(Si,Al,B)₃ and area J = (Nb,Ti,Cr)₅(Si,Al,B,Sn)₃. The data is from KZ5 type alloys with nominal compositions Nb-24Ti-18Si-5Al-5Cr + 5X, where X = Hf, Mo, Ta, Sn. Average positions in areas B and F to J are indicated by data point closest to letter (see text).

In Figures 7–11 the "average" positions of the Nb_5Si_3 in the areas B to I are indicated by the data point that is closest to the letter of the area. One could use an arrow to link the T1 with the average in each area to show "the direction of change" in the map with specific alloying addition(s). To avoid crowding the maps with extra lines, the "direction of change" is demonstrated only in Figure 11, where T1 is connected with the average positions in areas B and I. It is noted that the average $\Delta\chi$ value of the Nb_5Si_3 changed very little compared with that of the unalloyed silicide (T1) when Ge and Sn were simultaneously present in the silicide.

The shift of the position of the Nb $_5$ Si $_3$ in the VEC versus $\Delta\chi$ maps in Figures 5–11—when Nb and Si of the silicide were substituted by alloying additions in Nb-silicide based alloys and the change

Materials 2018, 11, 69 16 of 19

of the composition of the silicide as the alloy microstructure evolved following exposure to high temperature—should be accompanied with changes of the properties of the 5-3 silicide. These changes affect creep and oxidation of the alloys. This will be discussed in a separate paper.

Creep data for unalloyed and alloyed tetragonal Nb_5Si_3 is shown in the Norton $\dot{\epsilon} \propto \sigma^n$ plots for 1473 K in Figure 12. The data sets (a) and (b) are for unalloyed αNb_5Si_3 prepared using (a) powder metallurgy processing (PM) and heat treatment (HT) with powders from crashed arc melted material and (b) arc melting + HT. The data shows that the creep rate increases as Nb is substituted by Cr, Hf and Ti and Si by Al and B. The positions of the unalloyed and alloyed silicides in Figure 12 are indicated in the VEC versus $\Delta\chi$ maps, for example see Figure 8. Increase in creep rate of Nb_5Si_3 results from alloying with Ti (compare T1 and Π) and with Cr, Hf and Ti and Al and B (compare T1 with T2 alloyed1 and T2 alloyed2) and these increases in creep rate are associated with decrease in the VEC and increase and decrease in the $\Delta\chi$ values (Figure 8).

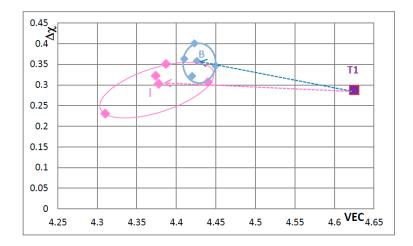


Figure 11. $\Delta\chi$ versus VEC map of unalloyed and alloyed Nb₅Si₃ to show the "direction of change" of the position of the silicide in the map with alloying. T1 is Nb₅Si₃ and the areas B and I have data for (Nb,Ti,Cr)₅(Si,Al)₃ and (Nb,Ti,Cr)₅(Si,Al,Ge,Sn)₃, respectively. The data is from KZ5 type alloys with nominal compositions Nb-24Ti-18Si-5Al-5Cr + X, where X = 5Ge + 5Sn. Average positions in areas B and F to H are indicated by data point closest to letter (see text). For arrows see text.

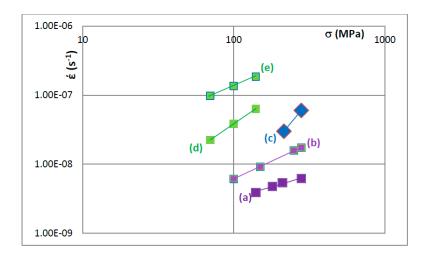


Figure 12. Norton plot for 1473 K to show creep rate $\dot{\epsilon}$ (s⁻¹) versus stress σ (MPa) for tetragonal (a) $\alpha \text{Nb}_5 \text{Si}_3$ [34]; (b) $\alpha \text{Nb}_5 \text{Si}_3$ [50] and (c-e) alloyed Nb₅Si₃. (c) is for $\Pi = (\text{Nb}, \text{Ti})_5 \text{Si}_3$ (see text) (d) is for T2 alloyed1 = (Nb, Ti, Cr, Hf)₅(Si, Al, B)₃ (see text) and (e) is for T2 alloyed2 = (Nb, Ti, Cr, Hf)₅(Si, Al, B)₃ (see text) [50]. The alloyed T2 is indicated in the maps in Figures 7 and 8. The $\Pi = (\text{Nb}, \text{Ti})_5 \text{Si}_3$ is indicated in the maps in Figures 5, 7 and 8. The unalloyed Nb₅Si₃ in (a,b) corresponds to T1 in Figures 5–11.

Materials 2018, 11, 69 17 of 19

3. Conclusions

This paper studied alloying behaviour and properties of Nb_5Si_3 . The study used data for the silicide parameters VEC and $\Delta\chi$ and for the silicide solubility range, which was studied using the concentration X = Al + B + Ge + Si + Sn in $(Nb,TM)_5X_3$. Actual chemical compositions of tetragonal Nb_5Si_3 in developmental Nb-silicide based alloys, where in the silicide the Nb is substituted by Cr, Hf, Mo, Ta and Ti and the Si by Al, B, Ge and Sn individually or simultaneously, were used to calculate VEC, $\Delta\chi$ and X. Relationships between solvent and solute additions in Nb_5Si_3 and its parameters VEC and $\Delta\chi$ were found. Changes in the hardness and creep of tetragonal Nb_5Si_3 were related to the parameters VEC and $\Delta\chi$. The conclusions of the research are as follows:

The concentration X was in the range 33.6 < X < 41.6 at.% and depended on the alloying addition(s). In Nb-24Ti-18Si-5Al-5Cr + 5Z alloys the single addition of element Z, where Z = Hf, Mo and Ta, or B, Ge and Sn, shifted the solubility range of X towards Nb (decreased X compared with the binary Nb₅Si₃) and Hf and Ge had the strongest effect. When B was in synergy with Hf or Mo or Sn the solubility exceeded 40.5 at.%. A shift towards higher X values was accompanied by a decrease of the values of the $\Delta \chi$ parameter of the Nb₅Si₃.

The Ge concentration in Nb_5Si_3 increased with its Ti concentration. The Hf concentration in Nb_5Si_3 increased and decreased with its Ti or Nb concentration respectively and its dependence on the latter was stronger. The B and Sn concentrations in the Nb_5Si_3 respectively decreased and increased with its Ti concentration and also depended on the concentrations of other alloying elements in the silicide.

The values of the parameters VEC and $\Delta\chi$ were in the ranges 4.11 < VEC < 4.45 and 0.103 < $\Delta\chi$ < 0.415. The parameter VEC described the alloying behaviour of Sn and the parameter $\Delta\chi$ described the alloying behaviour of B and Ge in Nb₅Si₃. The alloying behaviour of Nb₅Si₃ also was demonstrated in $\Delta\chi$ versus VEC maps.

Depending on alloying addition(s) the hardness of Nb_5Si_3 increased or decreased. Compared with the binary Nb_5Si_3 , the hardness was increased when Ge was present in the silicide and decreased when Al, B and Sn were present in the silicide without Ge. The effect of Al depended on other elements substituting Si in the silicide. Sn reduced the hardness. The addition of Ti or Hf had a stronger negative effect on the hardness of Nb_5Si_3 than that of Cr in silicides without Ge.

Deterioration of the creep of alloyed Nb $_5$ Si $_3$ was linked with changes in the position of the Nb $_5$ Si $_3$ in $\Delta\chi$ versus VEC maps.

Acknowledgments: The author gratefully acknowledges the support of the University of Sheffield, EU (FP6—ULTMAT project), EPSRC (GR/R09367, GR/S81759, EP/H500405/1, EP/L026678/1) and Rolls Royce plc and discussions with all the members (current and past) of the research group.

Conflicts of Interest: The author declares no conflict of interest.

References

- 1. Bewlay, B.P.; Jackson, M.R.; Gigliotti, M.F.X. *Intermetallic Compounds: Principles and Practice*; Fleischer, R.L., Westbrook, J.H., Eds.; John Wiley: New York, NY, USA, 2001; Volume 3, p. 541.
- 2. Okamoto, H. *Phase Diagrams for Binary Alloys: Desk Handbook*; ASM International: Metals Park, OH, USA, 2000.
- 3. Tsakiropoulos, P. Beyond Nickel Based Superalloys. In *Encyclopedia of Aerospace Engineering*; Blockley, R., Shyy, W., Eds.; John Wiley & Sons, Ltd.: Hoboken, NJ, USA, 2010.
- 4. Zelenitsas, K.; Tsakiropoulos, P. Study of the role of Al and Cr additions in the microstructure of Nb-Ti-Si in situ composites. *Intermetallics* **2005**, *13*, 1079–1095. [CrossRef]
- 5. Geng, J.; Shao, G.; Tsakiropoulos, P. Study of three-phase equilibrium in the Nb-rich corner of Nb-Si-Cr system. *Intermetallics* **2006**, *14*, 832–837. [CrossRef]
- 6. Zelenitsas, K.; Tsakiropoulos, P. Study of the role of Ta and Cr additions in the microstructure of Nb-Ti-Si-Al in situ composites. *Intermetallics* **2006**, *14*, 639–659. [CrossRef]

Materials 2018, 11, 69 18 of 19

7. Shah, D.M. Superalloys 1992; Antolovich, S.D., Stusrud, R.W., MacKay, R.A., Anton, D.L., Khan, T., Kissinger, R.D., Klarstrom, D.L., Eds.; TMS: Warrendale, PA, USA, 1992; pp. 409–422.

- 8. Zhang, L.; Wu, J. Thermal expansion and elastic moduli of the silicide based intermetallic alloys Ti₅Si₃(X) and Nb₅Si₃. *Scr. Mater.* **1998**, *38*, 307–313. [CrossRef]
- 9. Williams, J.J.; Kramer, M.J.; Akinc, M. Thermal expansion of Ti₅Si₃ with Ge, B, C, N or O additions. *J. Mater. Res.* **2000**, *15*, 1780–1785. [CrossRef]
- 10. Schneibel, J.H.; Rawn, C.J. Thermal expansion anisotropy of ternary titanium silicides based on Ti₅Si₃. *Acta Mater.* **2004**, *52*, 3843–3848. [CrossRef]
- 11. Rodriges, G.; Nunes, C.A.; Suzuki, P.A.; Coelho, G.C. Thermal expansion of the Ti₅Si₃ and Ti₆Si₂B phases investigated by high temperature X-ray diffraction. *Intermetallics* **2006**, *14*, 236–240. [CrossRef]
- 12. Ikarashi, Y.; Ishizaki, K.; Nagai, T.; Hashizuka, Y.; Kondo, Y. Reduction of thermal expansion anisotropy for intermetallic silicides of 16H crystal structure. *Intermetallics* **1996**, *4*, S141–S145. [CrossRef]
- 13. Rodriges, G.; Chad, V.M.; Nunes, C.A.; Suzuki, P.A.; Coelho, I.C. Thermal expansion of the W5Si3 and T2 phases in the W-Si-B system investigated by high-temperature X-ray diffraction. *Intermetallics* **2007**, 15, 241–244. [CrossRef]
- 14. Chu, F.; Thoma, D.J.; McClellan, K.; Peralta, P.; He, Y. Synthesis and properties of Mo₅Si₃ single crystals. *Intermetallics* **1999**, *7*, 611–620. [CrossRef]
- 15. Schneibel, J.H.; Rawn, C.J.; Watkins, T.R.; Payzant, E.A. Thermal expansion anisotropy of ternary molybdenum silicides based on Mo₅Si₃. *Phys. Rev. B* **2002**, *65*, 134112-1–134112-5. [CrossRef]
- 16. Rodrigues, G.; Nunes, C.A.; Suzuki, P.A.; Coelho, G.C. Thermal expansion of the V5Si3 and T2 phases in the V-Si-B system investigated by high-temperature X-ray diffraction. *Intermetallics* **2009**, *17*, 792–795. [CrossRef]
- 17. Rodriges, G.; Nunes, C.A.; Suzuki, P.A.; Coelho, G.C. Lattice parameters and thermal expansion of the T2 phase of the Nb-Si-B system investigated by high-temperature X-ray diffraction. *Intermetallics* **2004**, 12, 181–188. [CrossRef]
- 18. Xu, W.; Han, J.; Wang, C.; Zhou, Y.; Wang, Y.; Kang, Y.; Wen, B.; Liu, X.; Liu, Z.K. Temperature-dependent mechanical properties of alpha/beta Nb₅Si₃ phases from first-principles calculations. *Intermetallics* **2014**, 46, 72–79. [CrossRef]
- 19. Papadimitriou, I.; Utton, C.; Tsakiropoulos, P. The impact of Ti and temperature on the stability of Nb₅Si₃ phases: A first-principles study. *Sci. Technol. Adv. Mater.* **2017**, *18*, 467–479. [CrossRef] [PubMed]
- 20. Tsakiropoulos, P. On the macrosegregation of silicon in niobium silicide based alloys. *Intermetallics* **2014**, *55*, 95–101. [CrossRef]
- 21. Bewlay, B.P.; Jackson, M.R. *Comprehensive Composite Materials*; Kelly, A., Zweben, C., Eds.; Elsevier: Amsterdam, The Netherlands, 2003; Chapter 3.22; pp. 579–615.
- 22. Tsakiropoulos, P. On the Nb-silicide based alloys: Part I—The bcc Nb solid solution. *J. Alloys Compd.* **2017**, 708, 961–971. [CrossRef]
- 23. Geng, J.; Tsakiropoulos, P.; Shao, G. Oxidation of Nb-Si-Cr-Al in situ composites with Mo, Ti and Hf additions. *Mater. Sci. Eng. A* **2006**, 441, 26–38. [CrossRef]
- 24. Geng, J.; Tsakiropoulos, P. A study of the microstructure and oxidation of Nb-Si-Cr-Al-Mo in situ composites alloyed with Ti, Hf and Sn. *Intermetallics* **2007**, *15*, 382–395. [CrossRef]
- 25. Tewari, R.; Song, H.; Dey, G.K.; Chatterjee, A.; Vasudevan, V.K. Microstructural evolution in niobium—Based alloys. *Metall. Mater. Trans. A* **2008**, *39*, 1506–1518. [CrossRef]
- 26. Grammenos, I.; Tsakiropoulos, P. Study of the role of Mo and Ta additions in the microstructure of Nb-18Si-5Hf silicide based alloys. *Intermetallics* **2010**, *18*, 1524–1530. [CrossRef]
- 27. Thandorn, T.; Tsakiropoulos, P. Study of the role of B addition on the microstructure of the Nb-24Ti-18Si-8B alloy. *Intermetallics* **2010**, *18*, 1033–1038. [CrossRef]
- 28. Vellios, N.; Tsakiropoulos, P. Study of the role of Fe and Sn additions in the microstructure of Nb-24Ti-18Si-5Cr silicide based alloys. *Intermetallics* **2010**, *18*, 1729–1736. [CrossRef]
- 29. Li, Z.; Tsakiropoulos, P. Study of the effect of Ti and Ge in the microstructure of Nb-24Ti-18Si-5Ge in situ composite. *Intermetallics* **2011**, *19*, 1291–1297. [CrossRef]
- 30. Grammenos, I.; Tsakiropoulos, P. Study of the role of Hf, Mo and W additions in the microstructure of Nb-20Si silicide based alloys. *Intermetallics* **2011**, *19*, 1612–1621. [CrossRef]
- 31. Nekkanti, R.M.; Dimiduk, D.M. *Intermetallic Matrix Composites*; Anton, D.L., McMeeking, R., Miracle, D., Martin, P., Eds.; Elsevier: Amsterdam, The Netherlands, 1990; Volume 194, pp. 175–192.

Materials 2018, 11, 69 19 of 19

32. Chan, K.S.; Davidson, D.L. Improving the fracture toughness of constituent phases and Nb-based in situ composites by a computational alloy design approach. *Metall. Mater. Trans. A* **2003**, *34*, 1833–1849. [CrossRef]

- 33. Subramanian, P.R.; Parthasarathy, T.A.; Mendiratta, M.G.; Dimiduk, D.M. Compressive creep behaviour of Nb₅Si₃. *Scr. Metall. Mater.* **1995**, *32*, 1227–1232. [CrossRef]
- 34. Chu, F.; Thoma, D.J.; McClellan, K.J.; Peralta, P. Mo₅Si₃ single crystals: Physical properties and mechanical behaviour. *Mater. Sci. Eng. A* **1999**, *261*, 44–52. [CrossRef]
- 35. Rosenkranz, R.; Frommeyer, G.; Smarsly, W. Microstructure and properties of high melting point intermetallic Ti₅Si₃ and TiSi₂ compounds. *Mater. Sci. Eng. A* **1992**, *152*, 288–292. [CrossRef]
- 36. Min, K.S.; Ardell, A.J.; Eck, S.J.; Chen, F.C. A small specimen investigation of the fracture toughness of Ti₅Si₃. *J. Mater. Sci.* **1995**, *30*, 5479–5483. [CrossRef]
- 37. Anton, D.L.; Shah, D.M. High temperature properties of refractory intermetallics. *Mater Res. Soc. Symp. Proc.* **1991**, 213, 733–738. [CrossRef]
- 38. Sadananda, K.; Feng, C.R.; Mitra, R.; Deevi, S.C. Creep and fatigue properties of high temperature silicides and their composites. *Mater. Sci. Eng.* **1999**, *A261*, 223–238. [CrossRef]
- 39. Mizutani, U. Hume-Rothery Rules for Structurally Complex Alloy Phases; CRS Press: Boca Raton, FL, USA, 2011.
- Mizutani, U.; Asahi, R.; Sato, H.; Noritake, T.; Takeuchi, T. Failure of the Hume-Rothery stabilization mechanism in the Ag₅Li₈ gamma-brass studied by first-principles FLAPW electronic structure calculations. *J. Phys. Condens. Matter* 2008, 20, 275228. [CrossRef] [PubMed]
- 41. Geng, J.; Tsakiropoulos, P.; Shao, G. The effects of Ti and Mo additions on the microstructure of Nb-silicide based in situ composites. *Intermetallics* **2006**, *14*, 227–235. [CrossRef]
- 42. Papadimitriou, I.; Utton, C.; Scott, A.; Tsakiropoulos, P. Ab initio study of the intermetallics in Nb-Si binary system. *Intermetallics* **2014**, *54*, 125–132. [CrossRef]
- 43. Geng, J.; Tsakiropoulos, P.; Shao, G. A thermo-gravimetric and microstructural study of the oxidation of Nb_{ss}/Nb₅Si₃ based in situ composites with Sn addition. *Intermetallics* **2007**, *15*, 270–281. [CrossRef]
- 44. Vellios, N.; Tsakiropoulos, P. The role of Sn and Ti additions in the microstructure of Nb-18Si base alloys. *Intermetallics* **2007**, *15*, 1518–1528. [CrossRef]
- 45. Li, Z.; Tsakiropoulos, P. Study of the effects of Ge addition on the microstructure of Nb-18Si in situ composites. *Intermetallics* **2010**, *18*, 1072–1078.
- 46. Li, Z.; Tsakiropoulos, P. The microstructures of Nb-18Si-5Ge-5Al and Nb-24Ti-18Si-5Ge-5Al in situ composites. *J. Alloys Compd.* **2013**, *550*, *553*–560. [CrossRef]
- 47. Grammenos, I.; Tsakiropoulos, P. Study of the role of Al, Cr and Ti additions in the microstructure of Nb-18Si-5Hf base alloys. *Intermetallics* **2010**, *18*, 242–253. [CrossRef]
- 48. Li, Z.; Tsakiropoulos, P. Study of the effect of Cr and Ti additions in the microstructure of Nb-18Si-5Ge based in situ composites. *Intermetallics* **2012**, *26*, 18–25. [CrossRef]
- 49. Bewlay, B.P.; Braint, C.L.; Sylven, E.T.; Jackson, M.R.; Xiao, G. Creep Studies of Monolithic Phases in Nb-Silicide Based In-Situ Composites. *Mater. Res. Soc. Symp. Proc.* **2001**, *646*. [CrossRef]
- 50. Zacharis, E.; Tsakiropoulos, P. University of Sheffield: Sheffield, UK, Unpublished Research. 2013.
- 51. Thandorn, T.; Tsakiropoulos, P. University of Sheffield: Sheffield, UK, Unpublished Research. 2009.
- 52. Tao, X.; Jund, P.; Colinet, C.; Tedenac, J. Phase stability and physical properties of Ta₅Si₃ compounds from first-principles calculations. *Phys. Rev. B* **2009**, *80*, 104103-1–104103-10. [CrossRef]
- 53. Chen, Y.; Hammerschmidt, T.; Pettifor, D.G.; Shang, J.; Zhang, Y. Influence of vibrational entropy on structural stability of Nb-Si and Mo-Si systems at elevated temperatures. *Acta Mater.* **2009**, *57*, 2657–2664. [CrossRef]
- 54. Shi, S.; Zhu, L.; Jia, L.; Zhang, H.; Sun, Z. Ab initio study of alloying effects on structure stability and mechanical properties of αNb₅Si₃. *Comput. Mater. Sci.* **2015**, *108*, 121–127. [CrossRef]
- 55. Chen, X.; Niu, H.; Li, D.; Li, Y. Modelling hardness of polycrystalline materials and bulk metallic glasses. *Intermetallics* **2011**, *19*, 1275–1281. [CrossRef]
- 56. Zhang, L.; Wu, J. Ti₅Si₃ and Ti₅Si₃ based alloys: Alloying behaviour, microstructure and mechanical property evaluation. *Acta Mater.* **1998**, *46*, 3535–3546. [CrossRef]



© 2018 by the author. Licensee MDPI, Basel, Switzerland. This article is an open access article distributed under the terms and conditions of the Creative Commons Attribution (CC BY) license (http://creativecommons.org/licenses/by/4.0/).