

This is a repository copy of Variable plasmid fitness effects and mobile genetic element dynamics across Pseudomonas species .

White Rose Research Online URL for this paper: http://eprints.whiterose.ac.uk/125202/

Version: Published Version

Article:

Kottara, A., Hall, J.P.J., Harrison, E. et al. (1 more author) (2018) Variable plasmid fitness effects and mobile genetic element dynamics across Pseudomonas species. Fems Microbiology Ecology, 94 (1). fix172. ISSN 0168-6496

https://doi.org/10.1093/femsec/fix172

Reuse

This article is distributed under the terms of the Creative Commons Attribution (CC BY) licence. This licence allows you to distribute, remix, tweak, and build upon the work, even commercially, as long as you credit the authors for the original work. More information and the full terms of the licence here: https://creativecommons.org/licenses/

Takedown

If you consider content in White Rose Research Online to be in breach of UK law, please notify us by emailing eprints@whiterose.ac.uk including the URL of the record and the reason for the withdrawal request.





doi: 10.1093/femsec/fix172

Advance Access Publication Date: 4 December 2017 Research Article

RESEARCH ARTICLE

Variable plasmid fitness effects and mobile genetic element dynamics across Pseudomonas species

Anastasia Kottara, James P. J. Hall, Ellie Harrison and Michael A. Brockhurst*,†

Department of Animal and Plant Sciences, University of Sheffield, Western Bank, Sheffield, S10 2TN, UK

*Corresponding author: Department of Animal and Plant Sciences, University of Sheffield, Western Bank, Sheffield S10 2TN, UK. Tel: +44 (0)1142220051; E-mail: m.brockhurst@sheffield.ac.uk

One sentence summary: Bacteria share genes via mobile genetic elements but the dynamics of these vary extensively between species. Editor: Kornelia Smalla

†Michael A. Brockhurst, http://orcid.org/0000-0003-0362-820X

ABSTRACT

Mobile genetic elements (MGE) such as plasmids and transposons mobilise genes within and between species, playing a crucial role in bacterial evolution via horizontal gene transfer (HGT). Currently, we lack data on variation in MGE dynamics across bacterial host species. We tracked the dynamics of a large conjugative plasmid, pQBR103, and its Tn5042 mercury resistance transposon, in five diverse *Pseudomonas* species in environments with and without mercury selection. Plasmid fitness effects and stability varied extensively between host species and environments, as did the propensity for chromosomal capture of the Tn5042 mercury resistance transposon associated with loss of the plasmid. Whereas *Pseudomonas fluorescens* and *Pseudomonas savastanoi* stably maintained the plasmid in both environments, the plasmid was highly unstable in *Pseudomonas aeruginosa* and *Pseudomonas putida*, where plasmid-free genotypes with Tn5042 captured to the chromosome invaded to higher frequency under mercury selection. These data confirm that plasmid stability is dependent upon the specific genetic interaction of the plasmid and host chromosome rather than being a property of plasmids alone, and moreover imply that MGE dynamics in diverse natural communities are likely to be complex and driven by a subset of species capable of stably maintaining plasmids that would then act as hubs of HGT.

Keywords: horizontal gene transfer; mobile genetic elements; conjugative plasmids; bacteria-plasmid coevolution; experimental evolution

INTRODUCTION

Bacterial evolutionary innovation and adaptation is often dependent upon the acquisition of novel accessory genes carried on mobile genetic elements (MGE) (Frost et al. 2005). This fundamental evolutionary process is termed horizontal gene transfer (HGT) (Thomas and Nielsen 2005). Conjugative plasmids are important vectors of HGT as they can be both inherited vertically during cell division and transmitted horizontally by conjugation within and between bacterial species (Norman, Hansen and Sørensen 2009). In addition to genes for their own

replication, propagation and stability, many plasmids also encode a complement of accessory genes: bacterial genes that do not benefit the plasmid directly but can be beneficial for the bacterial host under specific environmental conditions, e.g. traits such as antibiotic and metal resistance (Eberhard 1990). Understanding the maintenance and spread of accessory genes is a pressing concern for microbiologists, particularly because of the grave threat that plasmid-borne antibiotic resistance poses in opportunistic infection (zur Wiesch et al. 2011; Holmes et al. 2016).

Received: 11 August 2017; Accepted: 30 November 2017

© FEMS 2017. This is an Open Access article distributed under the terms of the Creative Commons Attribution License (http://creativecommons.org/licenses/by/4.0/), which permits unrestricted reuse, distribution, and reproduction in any medium, provided the original work is properly cited.

The fate of a plasmid within a host is determined by several key factors: the cost of plasmid carriage, the conjugation rate and segregation rate of the plasmid, and the strength of positive selection on plasmid-borne accessory genes that will vary according to the environment (Simonsen 1991; Bergstrom, Lipsitch and Levin 2000; Slater et al. 2008). In environments where the benefits of accessory genes outweigh the costs of carrying the plasmid (i.e. where the plasmid-bacteria interaction is mutualistic) plasmids may be maintained at high frequency through positive selection (San Millan et al. 2014; Harrison et al. 2015). However, over longer evolutionary timescales, it is likely that positive selection will favour the integration of the beneficial accessory genes into the host chromosome (Bergstrom, Lipsitch and Levin 2000), a process facilitated by accessory genes often being located on transposons or other integrative elements (Osborn and Böltner 2002). In contrast, in environments where the cost to the host of carrying the plasmid outweighs the benefit of the plasmid-borne accessory genes (i.e. when the bacteriaplasmid interaction is parasitic), plasmids will be lost due to purifying selection unless the rate of loss is counteracted by a sufficiently high rate of conjugation such that they are maintained by infectious transmission (Bergstrom, Lipsitch and Levin 2000; Hall et al. 2016). These key parameters affecting plasmid population dynamics are likely to vary, leading to differences in the dynamics of plasmids and their constituent MGEs among host species.

Variation in plasmid population dynamics between host species has typically been considered in terms of plasmid host range, i.e. the subset of host species wherein the plasmid can be stably maintained (Bahl, Hansen and Sørensen 2009). However, the ability to infect and replicate may not reflect the longterm stability of a plasmid in a host population, because of high rates of segregation and/or plasmid costs (Turner, Cooper and Lenski 1998). Previous studies have demonstrated variation in long-term plasmid population dynamics in different hosts (De Gelder et al. 2007; Sota et al. 2010; Porse et al. 2016) but have tended to focus on one selective environment and do not assess the role of chromosomal capture of accessory genes.

Here, we quantify for a range of bacterial host species the fitness effects of plasmid acquisition, and variation in the plasmid population dynamics, under both negative selection (plasmid is parasitic) and positive selection (plasmid is mutualistic). Our experimental system consisted of a conjugative plasmid, pQBR103, conferring mercury resistance via a mer operon encoded on a Tn5042 transposon, and five Pseudomonas species representing Pseudomonas fluorescens, Pseudomonas putida, Pseudomonas savastanoi, Pseudomonas aeruginosa and Pseudomonas stutzeri. Populations were propagated with and without mercury and the dynamics of the mercury resistance phenotype, the pQBR103 plasmid and the Tn5042 transposon were tracked over time. We report that the fitness effects of plasmid carriage and MGE dynamics varied extensively between the different Pseudomonas species, indicating that plasmid-host dynamics are governed by species-specific interactions between plasmids and the host chromosome.

MATERIALS AND METHODS

Bacterial strains and culture conditions

We utilised five phylogenetically diverse Pseudomonas species (Fig. S1, Supporting Information) isolated from a range of environments: P. fluorescens SBW25 was isolated from the leaf surface of the sugar beet plant (Rainey, Bailey and Thompson 1994); P. putida KT2440 is a derivative of the toluene degrading and soil isolate P. putida mt-2 (Nakazawa and Yokota 1973); P. savastanoi pv. phaseolicola 1448A is a plant-associated isolate and pathogen of the common bean (Arnold et al. 2011); P. stutzeri JM300 (DSM10701) is a denitrifying soil isolate (Busquets et al. 2012); P. aeruginosa PAO1 is a derivative of the original Australian PAO that was isolated from a wound in Alfred hospital in Melbourne (Holloway 1955). Furthermore, P. savastanoi pv. phaseolicola carries two native plasmids (131 and 51 kb) (Joardar et al. 2005), while the other aforementioned Pseudomonas species are plasmid-free isolates. The plasmid used in this study, pQBR103, was isolated from the natural bacterial community colonising the rhizosphere and phyllosphere of sugar beets (Lilley et al. 1996; Tett et al. 2007). Pseudomonas species were labelled by directed insertion of a gentamicin resistance (GmR) marker using the mini-Tn7 transposon system (Lambertsen, Sternberg and Molin 2004). Plasmid-carrying GmR strains were obtained by incubating streptomycin resistant (SmR) P. fluorescens SBW25 stocks that were carrying pQBR103 plasmid, with the plasmidfree GmR strains for 48 h and spreading on KB agar plates containing 10 μ g mL⁻¹ gentamicin and 20 μ M of mercury (II) chloride to select for transconjugant colonies (Simonsen et al. 1990). All experiments were conducted in 6 mL King's B growth medium in 30 mL universal vials (microcosms) at 28°C in shaking conditions (180 rpm).

Competitive fitness assay

Six individual colonies of each Pseudomonas species containing the ancestral plasmid were grown overnight in microcosms and later each was competed against the relevant isogenic plasmidfree strain across a range of mercury (II) chloride concentrations from 0 to 60 μ M. Relative fitness was measured by mixing differentially labelled test (plasmid-bearer, labelled gentamicin) and reference (plasmid-free, wild-type) in ~1:1 ratio, diluted 100-fold in KB microcosms containing the relevant mercury concentration and incubated at 28°C for 48 h. Samples were plated on KB agar plates at the beginning and end of the competition and replica plated onto KB agar plates supplemented with selective concentration of gentamicin to estimate the density of plasmid bearers. The relative fitness was calculated as the selection rate (r) (Lenski et al. 1991) and normalised for the marker effects by subtracting the selection rate of gentamicin labelled, plasmidfree strains over the plasmid-free, wild-type strains.

Evolution experiment

Prior to the evolution experiment 12 individual colonies of each Pseudomonas species carrying the ancestral plasmid were reconditioned from frozen stocks overnight in KB 6 mL microcosms at 28°C with shaking (180 rpm/min), after which time 1% of each population was transferred to grow for 24 h in fresh KB microcosms containing 50 μ M of mercury (II) chloride at the same temperature and shaking conditions. This step was necessary to ensure high starting frequencies of plasmid carriage across all the tested bacterial strains due to the high segregation rate of the plasmid in some host strains (e.g. P. putida KT2440, data not shown).

For the evolution experiment, six clonal populations of each bacterial strain were grown in absence of mercury and six populations were grown in the presence of mercury selection (50 μ M of mercury (II) chloride) in KB microcosms at 28°C with shaking (180 rpm/min). Every 48 h 1% of each population was transferred into a fresh microcosm for 60 transfers [~400

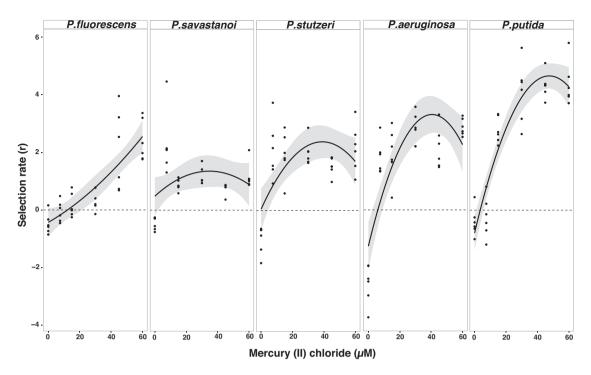


Figure 1. Fitness of Pseudomonas species carrying the plasmid measured as selection rate in a mercury regime ranging from 0-60 µM mercury (II) chloride. Solid circle (*): each clonal population carrying the plasmid and competing with the isogenic wild-type strain; solid line (-): curve fitting mercury as a quadratic term for each species; dashed line (-): selection rate 0 indicates no difference between test and reference strains; shaded area: confidence interval of fitting curve.

generations]. The density of each bacterial population was monitored every four transfers by plating a sample onto KB agar plates incubated at 28°C for 48 h. Each plate was then replica plated onto KB agar plates supplemented with 100 μM of mercury (II) chloride to assess the frequency of mercury resistance. Subsequently, 24 bacterial colonies were randomly selected from each mercury replica plate. The prevalence of the mercury resistance transposon, Tn5042, and the plasmid, pQBR103, was estimated at transfers 2, 4 and 8 and then at every 12 transfers by PCR screening of the 24 bacterial colonies randomly selected from each clonal population. The PCR screening was designed as previously described (Harrison et al. 2015) with two sets of primers, one targeted to mer operon on Tn5042 transposon [forward primer-TGCAAGACACCCCCTATTGGAC, primer-TTCGGCGACCAGCTTGATGAAC] and other to origin of replication of the plasmid (oriV) [forward primer-TGCCTAATCGTGTGTAATGTC, reverse primer-ACTCTGGCCTGCAAGTTTC]. Detection limits were estimated by Poisson calculations.

Statistical analyses

Statistical analyses were performed using RStudio version 3.2.3 (R Core Team 2013). We used a linear model to analyse the variation in the plasmid cost between the Pseudomonas species and mercury selection environments where mercury was fitted as a quadratic term for each species $[r \sim \text{species background} \times \text{mer-}]$ cury × mercury²]. Mercury was fitted as a quadratic term as 4/5 species showed non-linear fitness responses to the increase of mercury. We further used model comparisons to test the linearity of genotype by environment interactions. To analyse the end-point frequency of mercury resistance and plasmid prevalence of the evolution experiment, we fitted a linear model to the different Pseudomonas species across the mercury selection

environments (0 μ M and 50 μ M mercury (II) chloride). Plasmid population dynamics in the P. stutzeri parallel evolving populations were further investigated by comparing plasmid prevalence across mercury conditions using a one way-ANOVA. Plasmid prevalence was estimated as the area under the curve using the function auc of the package 'flux' (Jurasinski, Koebsch and Hagemann 2012).

RESULTS

Plasmid fitness costs varied between Pseudomonas species

We first quantified the fitness effect of plasmid carriage on bacterial hosts using competition experiments across a wide range of mercury environments, ranging from no mercury where the plasmid confers no benefit (0 μ M mercury (II) chloride) to high levels of mercury contamination where the plasmid and its mercury transposon are essential (60 μ M mercury (II) chloride). Although, in general, the plasmid was costly to host species in the absence of mercury, the magnitude of the cost and the form of the fitness response with increasing mercury concentration varied between species (effect of species background x mercury x mercury² interaction, ANOVA $F_{4,159} = 9.616$, P = 5.451e - 07; Fig. 1). For instance, in the absence of mercury the plasmid was highly costly in P. aeruginosa, whereas it imposed a far lower fitness cost in P. fluorescens and P. savastanoi. Moreover, whereas P. fluorescens showed a positive and linear fitness response with increasing mercury concentration (effect of mercury (P. fluorescens fitness data), ANOVA $F_{1,32} = 72.829$, P = 9.425e-10), the fitness of the other plasmid bearing Pseudomonas species increased rapidly at low concentrations of mercury (>/ = 7.5 μ M mercury (II) chloride) (species background by mercury² interaction, ANOVA F_{4,159} = 10.34, P = 1.809e-07). Model comparison revealed that the

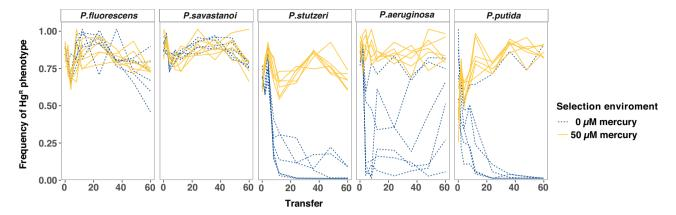


Figure 2. Frequency of mercury resistance in the parallel evolving clonal populations in absence (blue dashed lines) and presence (50 µM) of mercury (yellow lines) throughout the selection experiment. Each line represents a clonal population evolving during the evolution experiment.

fitness response to mercury concentration was non-linear in 4/5 of the species (ANOVA F = 19.058, P < 2.2e-16). Furthermore, minimum inhibitory concentration assays showed that species varied both in their inherent susceptibility to mercury (Fig. S2, Supporting Information) and in the level of mercury resistance conferred by pQBR103 (Fig. S3, Supporting Information). These data demonstrate extensive variation in the fitness effect of plasmid acquisition across the Pseudomonas phylogeny, suggesting that even in relatively closely related bacteria (Fig. S1, Supporting Information), plasmids and their accessory genes can have markedly different fitness effects.

Variable dynamics of mercury resistance over time

To examine the consequences of these fitness effects on longterm population dynamics, we tracked mercury resistance in populations evolved for ~400 generations either with or without mercury selection. Mercury resistance was assessed by replica plating populations every four transfers onto mercury selective media. At the end of the experiment, we found that the level of mercury resistance varied between Pseudomonas host species and with mercury environment (species by mercury interaction, ANOVA $F_{4.50} = 8.808$, P = 1.83e - 05). As expected, mercury selection promoted the maintenance of mercury resistance in all host species. Without mercury selection, the maintenance of mercury resistance was highly dependent on host species (Fig. 2). In the absence of mercury, resistance was maintained throughout the experiment at high frequency in P. fluorescens and P. savastanoi, but lost rapidly from P. putida and P. stutzeri. Specifically, mercury resistance was not detected in 5/6 and 4/6 replicates of P. putida and P. stutzeri, respectively, at the end of the experiment (>95% probability of detecting HgR if present at frequencies of ≥9.1%). In P. aeruginosa, resistance dynamics varied across replicate populations, with final frequencies ranging from 4% to 80% of the population evolving in mercury-free environment (>95% probability of detecting HgR if present at frequencies of \geq 3.2%).

Variation in plasmid and transposon dynamics over time

Plasmid-borne accessory genes can transfer to the chromosome, allowing loss of a redundant plasmid but the retention of the resistance gene(s) (Bergstrom, Lipsitch and Levin 2000; Hall et al. 2016). Therefore, we used PCR to test whether mercury resistant clones isolated during the experiment still carried the plasmid, or whether it had been lost following acquisition of chromosomal mercury resistance. Plasmid maintenance varied between the different Pseudomonas host species (effect of species background, ANOVA $F_{4,50} = 158.33$, P < 2e-16; Fig. 3). The plasmid was maintained in P. fluorescens and P. savastanoi in both mercury environments: although pQBR103-free mercury resistant clones arose in several populations, they did not invade over the course of the experiment. Pseudomonas stutzeri maintained the plasmid at intermediate levels, but only under mercury selection, and even then the plasmid was lost in 3/6 populations due to invasion of plasmid-free mercury resistant clones (plasmid prevalence by mercury environment in P. stutzeri, ANOVA $F_{1,10} = 12.86$, P = 0.004). In contrast, we observed rapid, complete loss of the plasmid in P. putida and P. aeruginosa regardless of mercury selection (>95% probability of detecting pQBR103 if present at frequencies ≥2.1%), and where mercury resistance was observed in these hosts this resulted from chromosomal capture of the resistance genes (Fig. 3). These findings indicate clear variation in plasmid stability between hosts dependent upon the environment, and moreover, variation between host species in the propensity to replace plasmid-borne resistance with chromosomal resistance via capture of Tn5042.

DISCUSSION

It is clear that the relationship between a plasmid and its host is highly context dependent (De Gelder et al. 2007; Humphrey et al. 2012). Here, the same plasmid can levy different costs on different hosts: we found that the cost of plasmid carriage was 2.5-fold higher in P. aeruginosa compared with other Pseudomonas species. The environment can convert the relationship from parasitism to mutualism by selection for plasmid-borne genes: in our case application of 7.5 μ M mercury was sufficient for pQBR103 to go from a significant parasite (inhibiting the growth of P. aeruginosa by 13% compared with plasmid-free) to a clear mutualist (enhancing the relative fitness of its host by 71%), similar to previous work (Gullberg et al. 2014; Hall et al. 2015). Furthermore, the effect of environmental selection varies between hosts, implying that the addition of mercury to the environment does not benefit plasmid bearers of all species equally. This is clearest in the case of P. fluorescens, which, compared with the other species, required higher levels of mercury selection for the plasmid to be beneficial. A potential limitation of our fitness measurements is that the rapid segregational loss of the plasmid observed in some of the host species, most notably P. putida, may have led to

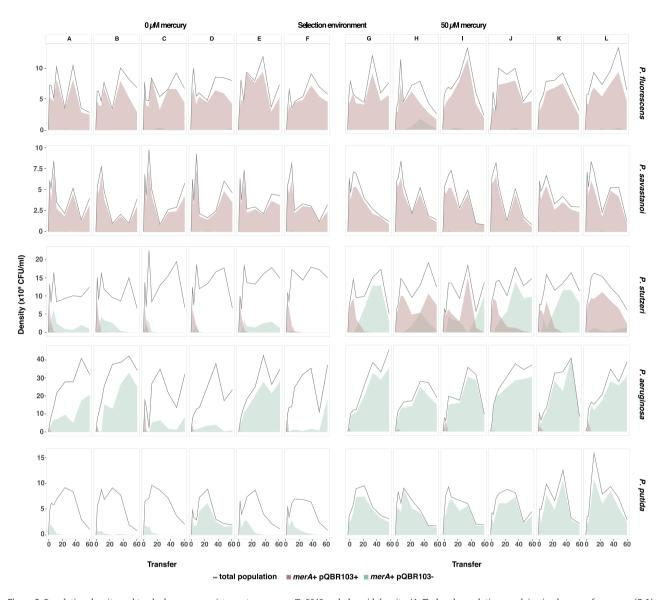


Figure 3. Population density and tracked mercury resistance transposon, Tn5042 and plasmid density. (A-F) clonal populations evolving in absence of mercury; (G-L) clonal population evolving in presence of 50 µM mercury. Population density (grey line); tracked mercury transposon in presence of the plasmid (brown density plot area); tracked mercury transposon when the plasmid was not detected (green density plot area).

the underestimation of plasmid costs in these hosts. Nevertheless, the fact that the emergence and success of such segregants varies between species is consistent with our main finding. Previously, we showed that different mercury resistance plasmids imposed varying costs, which varied for each plasmid depending on the selective environment, despite the fact that the plasmids shared the same resistance genes (Hall et al. 2015). Together, the data paint an increasingly complex picture whereby plasmids, hosts and the environment interact to determine whether plasmid-bearers suffer from the burden of carriage or profit from the accessory genes that plasmids often provide. This is consistent with a recent meta-analysis of variation in plasmid costs, which showed that the variation in costs for a given plasmid across different host genotypes can be as large as the variation for different plasmids in a given host (Vogwill and MacLean 2015).

Consistent with the short-term measurements of fitness, we observed divergent long-term dynamics between the

different species. Pseudomonas fluorescens and P. savastanoi maintained the plasmid, while P. aeruginosa and P. putida lost the plasmid, regardless of mercury selection. Pseudomonas stutzeri plasmid maintenance required mercury selection. The extinction of pQBR103 in P. aeruginosa populations can be readily explained by the high cost the plasmid levies on this host (in the absence of mercury, average plasmid prevalence was decreased 42% within the first two transfers and 96% from transfer 2 to 4), but measurements of fitness can only partly explain the long-term dynamics. For example, long-term plasmid population dynamics in P. fluorescens and P. putida were widely divergent despite the fact that costs-of-carriage were similar. Rates of segregation and/or conjugation, which are known to vary between species (Hall et al. 2016), may help explain longer term maintenance. Alternatively, species may vary in their ability to accommodate an incoming plasmid through compensatory mutation. Plasmid cost is likely to come primarily from specific interactions between plasmid and host (Baltrus 2013; San Millan et al. 2014): for some hosts,

modulating such interactions may be readily achieved through mutation, for others it may be easier to simply lose the plasmid. The cost of pQBR103 carriage by P. fluorescens, for example, has been shown to be associated with rapid compensatory evolution, facilitated by mutations targeting the gacS/A system (Harrison et al. 2015). Though the gacS/A system is a conserved global regulatory system, it responds to different signals and controls different processes in each species, and may be tightly associated with niche occupation (Lapouge et al. 2008). In other hosts, mutations to gacA/S might not alleviate plasmid costs, may impose excessively negative pleiotropic effects or might not occur readily enough, all of which would limit plasmid survival (Harrison et al. 2016).

Theory predicts that under selection, beneficial plasmid accessory genes are captured by the chromosome, and the plasmid is lost (Bergstrom, Lipsitch and Levin 2000). In all of the species, we tested we detected mutants that had lost the plasmid but maintained mercury resistance, presumably through chromosomal acquisition of the mercuric reductase MerA. Acquisition of MerA most likely occurred by the transposition of the Tn5042 mercury resistance transposon from the plasmid onto the chromosome: Tn5042 is wide spread in the environment and across pQBR plasmids (Mindlin et al. 2005; Hall et al. 2015) and is known to mobilise to the chromosome (at least in P. fluorescens; Harrison et al. 2015). Studies have extensively reported that resistance genes are frequently located on transposons, increasing the propagation and persistence of the resistance genes in the environment (Frost et al. 2005; Partridge et al. 2009). Interestingly, we found that genotypes carrying chromosomal mercury resistance did not only invade lineages treated with mercury, but also formed a substantial fraction of the P. aeruginosa and P. putida populations evolved without mercury. These data suggest that the spread of resistance could be a species-specific characteristic and that for some species even transient plasmid carriage is sufficient for successful mobilisation of resistance genes to the chromosome and subsequent spread. Species that are poor plasmid hosts need not be excluded from the mobile gene pool, provided they can transfer plasmid-borne accessory genes to their chromosome rapidly enough.

Our work has shown that long-term plasmid-host dynamics vary with environmental selection and host genotype. Laboratory experiments such as these are revealing a complex and contingent partnership but are necessarily simple, stripping away many of the details of the natural environment. Natural environments are likely to be spatially structured and heterogeneous, which could act to both promote and impede HGT between species; spatially structured environments can potentially impede encounters between cells, reducing opportunities for HGT, whereas, in such environments, biofilm growth predominates and environmental heterogeneity can promote species coexistence, which could increase opportunities for interspecific HGT (Heuer and Smalla 2012). In the wild, plasmids and their hosts do not exist in a dyadic relationship-microbial communities contain many species (Lozupone and Knight 2007) and many different mobile elements (Norman, Hansen and Sørensen 2009) and a small subset of hosts able to maintain plasmids could act as hubs of exchange, spreading genes throughout the community (Hall et al. 2016). In this study, we found that two out of five of the Pseudomonads tested maintained the plasmid, indicating that hubs may be fairly common in this genus, although further work is required to identify the genetic basis of plasmid maintenance across the species tested. In addition, our data suggest that selection for plasmid-borne genes may not be a widespread mechanism for maintenance, since plasmid fate was only enhanced by mercury treatment for one of the species we tested (P. stutzeri). If maintenance and spread of plasmids is governed more by species presence than by selection for plasmid-borne genes, this has important implications for the control of resistance elements: without an understanding of the species involved, attempts to limit the spread of resistance by limiting antibiotic use (for example) may prove to be unsuccessful.

SUPPLEMENTARY DATA

Supplementary data are available at FEMSEC online.

ACKNOWLEDGEMENTS

We would like to thank Prof Margaret CM Smith for her constructive comments and Prof Robert Jackson for providing the strain Pseudomonas savastanoi pv. phaseolicola 1448A.

FUNDING

This work was supported by funding from the European Research Council under the European Union's Seventh Framework Programme awarded to MAB [grant number FP7/2007-2013/ERC grant StG-2012-311490-COEVOCON and a Philip Leverhulme Prize from Leverhulme Trust awarded to MAB [grant number PLP-2014-242].

Conflict of interest. None declared.

REFERENCES

- Arnold DL, Lovell HC, Jackson RW et al. Pseudomonas syringae pv. phaseolicola: from 'has bean' to supermodel. Mol Plant Pathol 2011;12:617-27.
- Bahl MI, Hansen LH, Sørensen SJ. Persistence mechanisms of conjugative plasmids. In: Gogarten MB, Gogarten JP, Olendzenski LC (eds). Horizontal Gene Transfer: Genomes in Flux. New York: Humana Press, 2009, 73-102.
- Baltrus DA. Exploring the costs of horizontal gene transfer. Trends Ecol Evol 2013;28:489-95.
- Bergstrom CT, Lipsitch M, Levin BR. Natural selection, infectious transfer and the existence conditions for bacterial plasmids. Genetics 2000:155:1505-19.
- Bertels F, Silander OK, Pachkov M et al. Automated reconstruction of whole-genome phylogenies from short-sequence reads. Mol Biol Evol 2014;31:1077-88.
- Busquets A, Peña A, Gomila M et al. Genome sequence of Pseudomonas stutzeri strain JM300 (DSM 10701), a soil isolate and model organism for natural transformation. J Bacteriol 2012;**194**:5477-8.
- De Gelder L, Ponciano JM, Joyce P et al. Stability of a promiscuous plasmid in different hosts: no guarantee for a long-term relationship. Microbiology 2007;153:452-63.
- Eberhard WG. Evolution in bacterial plasmids and levels of selection. Q Rev Biol 1990;65:3-22.
- Frost LS, Leplae R, Summers AO et al. Mobile genetic elements: the agents of open source evolution. Nat Rev Microbiol 2005;3:722-32.
- Guindon S, Dufayard JF, Lefort V et al. New algorithms and methods to estimate maximum-likelihood phylogenies: assessing the performance of PhyML 3.0. Syst Biol 2010;59:307-21.
- Gullberg E, Albrecht LM, Karlsson C et al. Selection of a multidrug resistance plasmid by sublethal levels of antibiotics and heavy metals. MBio 2014;5:e01918-14.

- Hall JP, Harrison E, Lilley AK et al. Environmentally co-occurring mercury resistance plasmids are genetically and phenotypically diverse and confer variable context-dependent fitness effects. Environ Microbiol 2015;17:5008-22.
- Hall JP, Wood AJ, Harrison E et al. Source-sink plasmid transfer dynamics maintain gene mobility in soil bacterial communities. P Natl Acad Sci USA 2016; 201600974.
- Harrison E, Guymer D, Spiers AJ et al. Parallel compensatory evolution stabilizes plasmids across the parasitism-mutualism continuum. Curr Biol 2015;25:2034-39.
- Harrison E, Dytham C, Hall JP et al. Rapid compensatory evolution promotes the survival of conjugative plasmids. Mob Genet Elements 2016;6:2034-39.
- Heuer H, Smalla K. Plasmids foster diversification and adaptation of bacterial populations in soil. FEMS Microbiol Rev 2012;36:1083-104.
- Holloway BW. Genetic recombination in Pseudomonas aeruginosa. Microbiology 1955;13:572-81.
- Holmes AH, Moore LS, Sundsfjord A et al. Understanding the mechanisms and drivers of antimicrobial resistance. Lancet 2016;387:176-87.
- Humphrey B, Thomson NR, Thomas CM et al. Fitness of Escherichia coli strains carrying expressed and partially silent IncN and IncP1 plasmids. BMC Microbiol 2012;12:53.
- Joardar V, Lindeberg M, Jackson RW et al. Whole-genome sequence analysis of Pseudomonas syringae pv. phaseolicola 1448A reveals divergence among pathovars in genes involved in virulence and transposition. J Bacteriol 2005;187:6488-98.
- Jurasinski G, Koebsch F, Hagemann U. Flux rate calculation from dynamic closed chamber measurements. R Package 2012; version 0.2-1.
- Lambertsen L, Sternberg C, Molin S. Mini-Tn7 transposons for site-specific tagging of bacteria with fluorescent proteins. Environ Microbiol 2004;6:726-32.
- Langmead B, Salzberg SL. Fast gapped-read alignment with Bowtie 2. Nat Methods 2012;9:357-9.
- Lapouge K, Schubert M, Allain FHT et al. Gac/Rsm signal transduction pathway of γ -proteobacteria: from RNA recognition to regulation of social behaviour. Mol Microbiol 2008;67:241-
- Lenski RE, Rose MR, Simpson SC et al. Long-term experimental evolution in Escherichia coli. I. Adaptation and divergence during 2,000 generations. Am Nat 1991;138:1315-41.
- Lilley AK, Bailey MJ, Day MJ et al. Diversity of mercury resistance plasmids obtained by exogenous isolation from the bacteria of sugar beet in three successive years. FEMS Microbiol Ecol 1996;20:211-27.
- Lozupone CA, Knight R. Global patterns in bacterial diversity. P Natl Acad Sci USA 2007;104:11436-40.
- Mindlin S, Minakhin L, Petrova M et al. Present-day mercury resistance transposons are common in bacteria preserved in permafrost grounds since the Upper Pleistocene. Res Microbiol 2005;156:994-1004.

- Nakazawa T, Yokota T. Benzoate metabolism in Pseudomonas putida (arvilla) mt-2: demonstration of two benzoate pathways. J Bacteriol 1973;115:262-7.
- Norman A, Hansen LH, Sørensen SJ. Conjugative plasmids: vessels of the communal gene pool. Phil Trans R Soc B 2009;364:2275-89.
- Osborn AM, Böltner D. When phage, plasmids, and transposons collide: genomic islands, and conjugative-and mobilizabletransposons as a mosaic continuum. Plasmid 2002;48: 202 - 12
- Partridge SR, Tsafnat G, Coiera E et al. Gene cassettes and cassette arrays in mobile resistance integrons. FEMS Microbiol Rev 2009;33:757-84.
- Porse A, Schønning K, Munck C et al. Survival and evolution of a large multidrug resistance plasmid in new clinical bacterial hosts. Mol Biol Evol 2016;33:2860-73.
- Rainey PB, Bailey MJ, Thompson IP. Phenotypic and genotypic diversity of fluorescent pseudomonads isolated from fieldgrown sugar beet. Microbiology 1994;140:2315-31.
- R Core Team. R: A Language and Environment for Statistical Computing, Vienna, Austria: R Foundation for Statistical Computing 2013. http://www.R-project.org.
- San Millan A, Peña-Miller R, Toll-Riera M et al. Positive selection and compensatory adaptation interact to stabilize nontransmissible plasmids. Nat Commun 2014;5.
- Simonsen L, Gordon DM, Stewart FM et al. Estimating the rate of plasmid transfer: an end-point method. Microbiology 1990;136:2319-25.
- Simonsen L. The existence conditions for bacterial plasmids: theory and reality. Microb Ecol 1991;22:187-205.
- Slater FR, Bailey MJ, Tett AJ et al. Progress towards understanding the fate of plasmids in bacterial communities. FEMS Microbiol Ecol 2008;66:3-13.
- Sota M, Yano H, Hughes JM et al. Shifts in the host range of a promiscuous plasmid through parallel evolution of its replication initiation protein. ISME J 2010;4:1568-80.
- Tett A, Spiers AJ, Crossman LC et al. Sequence-based analysis of pQBR103; a representative of a unique, transfer-proficient mega plasmid resident in the microbial community of sugar beet. ISME J 2007;1:331-40.
- Thomas CM, Nielsen KM. Mechanisms of, and barriers to, horizontal gene transfer between bacteria. Nat Rev Microbiol 2005;3:711-21.
- Turner PE, Cooper VS, Lenski RE. Tradeoff between horizontal and vertical modes of transmission in bacterial plasmids. Evolution 1998;52:315-29.
- Vogwill T, MacLean RC. The genetic basis of the fitness costs of antimicrobial resistance: a meta-analysis approach. Evol Appl 2015:8:284-95.
- zur Wiesch PA, Kouyos R, Engelstädter J et al. Population biological principles of drug-resistance evolution in infectious diseases. Lancet Infect Dis 2011;11:236-47.