

This is a repository copy of Impact of recurrent Clostridium difficile infection: hospitalization and patient quality of life.

White Rose Research Online URL for this paper: http://eprints.whiterose.ac.uk/119327/

Version: Accepted Version

Article:

Wilcox, MH orcid.org/0000-0002-4565-2868, Ahir, H, Coia, JE et al. (6 more authors) (2017) Impact of recurrent Clostridium difficile infection: hospitalization and patient quality of life. Journal of Antimicrobial Chemotherapy, 72 (9). pp. 2647-2656. ISSN 0305-7453

https://doi.org/10.1093/jac/dkx174

© The Author 2017. Published by Oxford University Press on behalf of the British Society for Antimicrobial Chemotherapy. This is a pre-copyedited, author-produced PDF of an article accepted for publication in Journal of Antimicrobial Chemotherapy following peer review. The version of record, Mark H. Wilcox, et al.; Impact of recurrent Clostridium difficile infection: hospitalization and patient quality of life. Journal of Antimicrobial Chemotherapy, Volume 72, Issue 9, Pages 2647–2656,, available online at: https://doi.org/10.1093/jac/dkx174.

Reuse

Items deposited in White Rose Research Online are protected by copyright, with all rights reserved unless indicated otherwise. They may be downloaded and/or printed for private study, or other acts as permitted by national copyright laws. The publisher or other rights holders may allow further reproduction and re-use of the full text version. This is indicated by the licence information on the White Rose Research Online record for the item.

Takedown

If you consider content in White Rose Research Online to be in breach of UK law, please notify us by emailing eprints@whiterose.ac.uk including the URL of the record and the reason for the withdrawal request.



1	Impact of recurrent Clostridium difficile infection: Hospitalisation and patient quality of life
2	
3 4	Mark H. Wilcox ^{*1} , Harblas Ahir ² , John E. Coia ³ , Andrew Dodgson ⁴ , Susan Hopkins ⁵ , Martin J. Llewelyn ⁶ , Chris Settle ⁷ , Susan Mclain-Smith ⁸ , Stephen W. Marcella ⁹
5	
6	¹ Leeds Teaching Hospitals NHS Trust, & University of Leeds, Leeds, UK
7	² Merck Sharp & Dohme Limited, Hoddesdon, UK
8	³ NHS Greater Glasgow and Clyde, Glasgow, UK
9	⁴ Central Manchester University Hospitals NHS Foundation Trust, Manchester, UK
10	⁵ Royal Free London NHS Foundation Trust, London, UK
11	⁶ Brighton and Sussex University Hospitals NHS Trust, and University of Sussex, Brighton, UK
12	⁷ City Hospitals Sunderland NHS Foundation Trust, Sunderland, UK
13	⁸ pH Associates, Marlow, UK
14	⁹ Merck & Co., Inc., Kenilworth, NJ, USA
15	
16	
17	Corresponding author:
18	Professor Mark H. Wilcox
19	Telephone: 0113 392 6818
20	Email: mark.wilcox@nhs.net
21	
22	Running title: Impact of recurrent Clostridium difficile infection
23	
24	

25 Abstract

26

27 Objectives

Data quantifying outcomes of recurrent *Clostridium difficile* infection (rCDI) are lacking. We sought
 to determine the UK hospital resource use and health-related quality of life (HrQoL) associated with
 rCDI hospitalisations.

31 Patients and methods

A non-interventional study in 6 UK acute hospitals collected retrospective clinical and resource use data from medical records of 64 adults hospitalised for rCDI and 64 matched inpatient controls with a first episode only (f)CDI. Patients were observed from the index event (date rCDI/fCDI confirmed) for 28-days (or death, if sooner); UK-specific reference costs were applied. HrQoL was assessed prospectively in a separate cohort of 30 patients hospitalised with CDI, who completed the EQ-5D-3L questionnaire during their illness.

38 Results

The median total management cost (post-index) was £7,539 and £6,294 for rCDI and fCDI, 39 40 respectively (cost difference, p=0.075); median length of stay (LOS) was 21 days and 15.5 days, 41 respectively (p=0.269). The median cost difference between matched rCDI and fCDI cases was £689 42 (IQR=£-1,873-£3,954). Subgroup analysis demonstrated the highest median costs (£8,542/patient) in 43 severe rCDI cases. CDI management costs were driven primarily by hospital LOS, which accounted 44 for >85% of costs in both groups. Mean EQ-5D index values were 46% lower in CDI patients 45 compared with UK population values (0.42 and 0.78, respectively); EQ-VAS scores were 38% lower 46 (47.82 and 77.3, respectively).

47 Conclusions

48 CDI has considerable impact on patients and healthcare resources. This multicentre study provides a
 49 contemporaneous estimate of the real-world UK costs associated with rCDI management, which are
 50 substantial and comparable to fCDI costs.

51

52 Introduction

53 *Clostridium difficile* infection (CDI) is a major public health challenge worldwide, and is associated 54 with significant morbidity, mortality and healthcare resource utilisation.^{1–5} In the UK, although CDI 55 reports decreased by 61% between 2007/08 and 2010/11 following the introduction of national 56 surveillance, there was a 6% increase in CDI cases in England (from 24.8-26.3/100,000 population) 57 between 2013/14 and 2014/15.^{6–8}

A recent study undertaken in 2012-13 across 482 hospitals in 20 European countries reported a CDI incidence of 7 cases/10,000 patient-bed days, a 70% increase on rates recorded in 2008. Furthermore, when diarrhoeal samples were re-tested by an optimised method for diagnosing CDI, about a quarter of cases had been missed locally; consequently, the true rate of CDI in Europe is probably much higher.⁹ In the US, *C. difficile* was recently reported to be the most common cause of healthcare associated infection, with approximately half-a-million CDI cases and 29,000 deaths in 2011.¹⁰

65 It is estimated that recurrent CDI (rCDI) following initial resolution occurs in 20-30% of patients.¹¹⁻¹³ 66 However, data on the burden and outcomes associated with rCDI are scarce. Surveillance systems 67 may fail to capture many rCDI cases given that re-testing of patients with symptoms suggestive of 68 rCDI may not occur. Notably, mandatory surveillance data in England largely exclude rCDI cases, as 69 the collected figures exclude repeat laboratory-positive results within 28-days from the same 70 patient.⁸ There is a lack of contemporaneous information quantifying the economic burden of CDI in 71 the UK, and particularly the resource use associated with recurrent episodes. Such costs have 72 growing relevance as new therapeutic options become available that reduce rCDI rates compared with conventional treatments.^{14,15} 73

In addition to the economic burden, it is important to consider the impact of new CDI therapeutics
on health-related quality of life (HRQoL); this may be impaired in CDI patients due to decreased

functional capacity and anxiety about physical symptoms or complications.^{16,17} Despite the high
 incidence of CDI, its impact on HRQoL has not been widely studied and therefore conventional
 economic analyses may underestimate the true burden.

This industry-initiated study aimed to quantify the cost of hospital resource use (HRU) for patients with rCDI and describe the impact of CDI on HRQoL. The study was initiated by Merck Sharp and Dohme Limited (MSD) prior to the Phase 3 study for bezlotoxumab, which has subsequently been approved for prevention of CDI recurrence and was designed to provide "real-world" data that can be used to help determine the cost-effectiveness of new CDI management options.

84

85 Methods

A mixed-methodology non-interventional study was conducted between September-2013 and 86 87 September-2014 in six geographically-dispersed UK National Health Service hospitals. Potential 88 hospital sites likely to provide sufficient study participants and representation across NHS England 89 regions and Scotland were identified by the lead investigator, study sponsor, and by review of Health 90 Protection Agency (now PHE) mandatory surveillance data. Potential hospitals were approached and 91 subsequently recruited to the study on the basis of their ability/capacity to deliver the study data 92 collection requirements (including database systems that would allow identification of eligible 93 patients; availability of local clinical staff to seek informed consent and collect the required data; and 94 confirmed participant availability). Financial support for individual centres was provided in line with 95 the National Institute for Health Research (NIHR) costing template, as is standard for studies 96 implemented in the UK. Ethics committee (London-Brent, reference 13/LO/1046) and relevant local 97 approvals were obtained. The study was undertaken in two parts:

98 Part 1: Matched retrospective cohort study

99 Design

A matched retrospective cohort study covering an observation period of 01-March-2012 to 02-June-2014 gathered clinical and HRU data from the medical records of patients hospitalised for rCDI and matched patients from the same centres, with a first episode of CDI but no recurrence (fCDI). The design and flow is summarised in **Figure 1**.

104 Patients

105 rCDI cases were adult (≥18 years) inpatients with a positive CD toxin test after 01-May-2012 (the 106 index result) and any previous positive CD toxin test in the ≤12-weeks before this result. Potential 107 patients were identified from microbiology records and eligibility confirmed by cross-referencing 108 with hospital administration systems and full CDI testing records. Patients were included in the final 109 dataset only where a matched (fCDI) control was identified (see below). May-2012 was chosen as 110 the start of the observation period because the UK Department of Health issued revised guidance on 111 C. difficile diagnosis and reporting in March-2012; hence, it was considered that there would be greater uniformity between centres in CDI testing after this date.¹⁸ It was expected (although not 112 113 confirmed) that included CDI cases would have been diagnosed according to this guidance; although 114 all patients identified as eligible by the participating centres were included.

115 Matched fCDI controls were patients with a first CDI episode (community or healthcare-facility 116 acquired) but no subsequent positive CD toxin test within the 12-weeks following last CDI treatment, 117 who matched a rCDI case according to date of first positive CD toxin test (±12-weeks), age group 118 (<75/≥75 years) and gender.</p>

Patients were excluded if they transferred hospital trusts or died before the end of CDI treatment. All eligible paired patients were included. Patient consent was not required since this part of the study involved only routinely-collected clinical data gathered in pseudo-anonymised form by members of the direct care team.

123 Data collection

124 Pseudo-anonymised data were collected retrospectively by local clinical staff from eligible patients' 125 hospital medical records using a standard data collection form. The dataset comprised baseline 126 demographics; co-morbidities; CDI strain and illness severity at first episode (both groups) and 127 recurrence (rCDI only); and HRU (hospital admission and discharge dates, length of stay [LOS] per 128 ward/side room, outpatient appointments, Emergency Department [ED] attendances, prescribing, 129 diagnostic tests, supplementary nutrition). HRU data were collected for the 'post-index' period, 130 defined as the period between the index event (date rCDI or fCDI first confirmed by positive CD toxin 131 test) and 28-days post-index or death, whichever was shorter. A 28-day observation period was 132 chosen to reduce the risk of the results being skewed by non-CDI-related resource. Due to the acute 133 nature of the disease, HRU occurring after 28-days was considered much less likely to be attributable 134 to CDI. For rCDI, data were also collected for the 'between-episode' period (from 72-hours after end 135 of treatment for the first CDI episode until the index event).

Resource costs were calculated using UK-specific reference costs (Supplementary appendix 1) and a
 Market Forces Factor Index applied to the costs for each Trust.^{19–30}

138 Outcomes

The primary outcome was the difference in total hospital management costs between patients with rCDI and fCDI. Secondary outcomes included the difference in the number of days hospitalised during the post-index period and total management costs for the between-episode period (rCDI only).

143 Statistical analysis

We aimed to include 75 rCDI and 75 fCDI patients in the study. As there are no UK estimates of rCDI costs, the sample size was based on US data, which showed an average LOS for rCDI of 9-days and a cost range of \$3,500-\$5,000/recurrence (1999 Dollars).³¹ Assuming similar UK costs and using the mid-point of this estimate converted to UK pounds (£2,800), a sample of 75 patients provided a 95% CI of £2,623-£2,977 (±£177 [6%]); this was considered to be interpretable to clinicians and payers given the magnitude of the cost difference between established and more expensive new therapeutics. Six study centres were used, with the expectation of achieving the recommended sample size based on expected numbers of eligible paired patients.

Analysis was conducted using Microsoft Excel on the available data, with no imputation of missing values apart from a set of pre-specified assumptions (Supplementary Appendix 1). The number of patients available for each analysis is stated where data were missing. Descriptive endpoints are presented using the mean (standard deviation, SD), median (IQR) or percentages, as appropriate. The difference between rCDI and fCDI patients in the median total cost of treating CDI and the median LOS during the post-index period was compared using the Wilcoxon rank-sum test.

HRU endpoints are presented overall and stratified by CDI severity (a planned subgroup analysis).
Severe CDI was defined by the presence of any of the following criteria: white cell count >15x10⁹/L,
acutely rising blood creatinine (e.g. >50% increase above baseline), temperature >38.5°C or evidence
of severe colitis (abdominal signs, radiology).³² When none of these was present, CDI was classified
as mild/moderate.

163 Part 2: Prospective patient self-assessment of QoL

164 Design

As HRQoL is not routinely measured and documented in medical records, it was assessed prospectively in a separate cohort of adult patients from the same centres, who were hospitalised with CDI. Eligible patients completed the EQ-5D-3L questionnaire^{33,34} during their illness, within fivedays of symptom onset. Questionnaires were completed between 10-September-2013 and 07-August-2014.

Demographic and disease history data including gender, age and CDI severity were recorded fromthe patients' medical records.

172 Patients

173 Patients were included if they had a positive CDI test, were hospital inpatients and aged ≥18 years at 174 the date of the positive CDI test and consented to complete the questionnaire. Owing to the lack of 175 data on HRQoL in CDI patients in general, part 2 was not restricted to rCDI and all patients with CDI 176 (both first and recurrent episodes) were eligible for inclusion. Potentially eligible patients were 177 identified from microbiology records and, if considered by clinical staff to be competent to consent, 178 they were approached by a member of their care team with study information and asked if they 179 wished to participate. Only consenting patients were included. Consecutive eligible patients were 180 invited until the recruitment target was met (30 patients, maximum 10 patients/centre). A sample 181 size of 30 patients was recommended, based on the Central Limit Theorem, assuming the results 182 would be normally distributed.

183 Outcomes

184 The main outcomes were the mean (SD) EQ-5D index and visual analogue scale (VAS) scores.

185 Statistical analysis

186 The EQ-5D descriptive system was scored according to the published instructions.³⁵ EQ-5D index and

187 VAS scores in patients with CDI were compared with published norms for the UK general population

using Welch's t-test.³⁶ The EQ-5D population norm for patients aged 65-74 years was used for

189 comparison, since the median age of patients in our study (70-years) was within this range.

190 Results

191 *Part 1: Matched retrospective cohort study*

192 Demographics and CDI characterisation

193 Sixty-four rCDI patients and 64 matched fCDI controls were included (range 8-14 pairs/centre). The

194 pre-planned sample size of 75 matched pairs was not achieved owing to challenges with matching

patients (as described in Figure 1). Patients' demographic and clinical characteristics are summarisedin **Table 1**.

197 Thirty-three percent (21/64) of rCDI patients had severe CDI at the recurrent episode; 52% (33/64) 198 had severe infection at their first episode, compared with 41% (26/64) of the matched fCDI controls. 199 There was considerable heterogeneity in C. difficile strains identified, with 27 different ribotypes 200 identified overall. Nine percent (6/64) of rCDIs, 11% (7/64) of the first episodes (in rCDI cases) and 201 8% (5/64) of fCDIs were attributable to the hypervirulent ribotypes 078 and 027, with other strains 202 (most commonly 002, 014, 015) accounting for the majority of CDI cases. Thirteen rCDI patients 203 (20%) had a different CDI strain compared with the isolate recovered from their first CDI episode (i.e. 204 re-infection).

Six percent (4/64) of rCDI cases (all with mild/moderate CDI) and 14% (9/64) of matched fCDI controls (5 severe, 4 mild/moderate CDI) died within the 28-day post-index period. The median duration of the post-index period in deceased patients was 13-days (IQR=7.3-18.8) for rCDI and 12days (IQR=9.0-16.0) for fCDI.

209 *Resource utilisation and costs*

The total costs of treating rCDI and fCDI patients during the 28-day post-index period are shown in **Table 2**. The median cost per patient was £7,539 (IQR=£5,617-£9,730) for rCDI and £6,294 (IQR=£2,700-£9,216) for fCDI (cost difference, p=0.075). There were some outliers in the fCDI group, with three patients having total costs >£20,000.

Because more fCDI than rCDI patients (9 versus 4, respectively) died during the post-index period, a post-hoc sensitivity analysis was conducted on data from the subgroup of 52 matched pairs where both patients survived to the end of the observation period (i.e. excluding both patients from pairs in which one died). In this group, median costs were similar to those for the overall sample: £7,888 (IQR=£6,047-£9,866) and £6,719 (IQR=£3,329-£9,216) for rCDI and fCDI, respectively (**Table 2**). The differences in costs between matched rCDI and fCDI patients (cost for rCDI case minus cost for fCDI control) ranged from -£38,163 (fCDI>rCDI) to £11,841 (rCDI>fCDI), with a median difference of £689 (IQR=-£1,873-£3,954) (rCDI>fCDI) (**Figure 2**).

Table 3 shows the breakdown of total costs. The cost of hospital admissions and ED visits accounted
for the majority (>85%) of costs for both groups. The median cost for CDI-specific medicines was
higher in rCDI patients (£376 per patient [IQR=£31-£1,521]) compared with fCDI (£46 [IQR=£2-£286])
(Table 3).

When stratified by severity, the median cost of CDI treatment per patient with severe infection was £5,631 (IQR=£2,910-£9,453) for fCDIs and £8,542 (IQR=£7,463-£10,532) for rCDIs (cost difference, p=0.039). When deceased patients were excluded, median costs were £6,961 (IQR=£4,464-£10,138)

and £9,030 (IQR=£7,463-£10,288) for severe fCDIs and rCDIs, respectively (Table 2).

The cumulative total number of bed days (median) in rCDI patients during the post-index period was
1,171 (21) days compared with 1,027 (15.5) days for fCDI (difference, p=0.269). The highest median
number of bed days (25.5) was observed in patients with a severe rCDI.

The median cost for the between-episode period (rCDI only) was £2,973 (IQR=£778-£4,610) (Table
234 2).

235 Part 2: Prospective patient self-assessment of QOL

236 *Demographics*

Thirty patients completed the EQ-5D-3L questionnaire during a CDI hospitalisation, of whom 63% (19/30) were male. The median age was 70.2 years (IQR=52-77). CDI was severe in 27% of patients (8/30) and mild/moderate in 73% (22/30).

240 <u>EQ-5D scores</u>

EQ-5D index and VAS scores for patients hospitalised with CDI compared with age-matched population norms are shown in **Figure 3**. The mean EQ-5D index score in CDI patients (0.42 [SD±0.29]) was 46% lower than the value for patients of similar age (65-74 years) in the UK general population (0.78) (difference, p<0.001); similar reduced scores were observed for the VAS (mean 47.82 [SD±21.93] for CDI, 38% lower than the general population score of 77.3, p<0.001). EQ-5D dimension scores are shown in **Table 4**.

247 Discussion

This non-interventional study used a matched retrospective cohort design to estimate the current costs associated with treatment of rCDI in hospitalised patients in the UK. It provides contemporaneous cost-burden data to aid decision-making by payers and clinicians on the targeting of resources for CDI treatment. The study also demonstrates the adverse impact of CDI on HrQoL, which has to-date been a largely neglected area of research. Taken together, the findings highlight the considerable burden that CDI places on patients and healthcare resources and the substantial financial costs associated with both fCDI and rCDI.

In this study, there was considerable heterogeneity of strains causing CDI with 27 different strains identified overall. This pattern is consistent with the epidemiology of CDI in the UK, where no particular ribotypes are dominant and suggests an endemic (non-outbreak) population.¹² It is therefore more representative to the wider UK patient population than data derived during a CDI epidemic.

260 We found the total cost of treating CDI and hospital LOS to be higher for patients with rCDI 261 compared with fCDI, although these differences were not statistically significant. This may be due to 262 lack of power as a consequence of not meeting the planned sample size, but may also reflect the 263 wide variation in costs between individual patients; this is typical in analyses of healthcare costs and has been observed in previous studies.^{1,37} It is also acknowledged that the differences between rCDI 264 265 and fCDI costs may in part be due to the higher number of deaths in the fCDI group. When deceased 266 patients were excluded, the difference between the groups was smaller than for the whole study 267 sample but the cost remained higher for rCDI than fCDI. Recent systematic reviews have 268 demonstrated incremental costs of \$2,871-\$4,846/case for primary CDI in US-based² studies and 269 £4,577-£8,843 in European studies.¹ Although the median total cost for fCDI in the present study 270 (£6,294) is consistent with these previous estimates, direct comparison is problematic due to 271 methodological differences and variability in costs between different studies, partly due to 272 differences in healthcare systems. Few studies have estimated the costs associated with rCDI specifically. One US study found that the cost of treating rCDI was \$4,948 per-episode, ^{31,38} which is 273 274 broadly similar to the £7,539 observed in our study. However, our costs are lower than a recent 275 single centre US study reported by Dubberke et al. (attributable costs \$11,631 over 180-days)³⁷ and 276 those reported in a recent abstract (£20,249) presenting the results of a costing analysis in a single UK centre.³⁹ This may reflect the use of different reference costs or the fact that we used a fixed 28-277 278 day observation period. The results of the present study provide an updated estimate of the UK 279 costs associated with treating rCDI, which is important given the lack of contemporaneous data. 280 Recently, new CDI medicines (fidaxomicin and bezlotoxumab) have been developed that have been shown to reduce CDI recurrence rates compared with conventional treatments.^{14,15} Our results will 281 282 help clinical decision makers to evaluate the cost-effectiveness of investing in these new medicines 283 and the potential impact on local service provision. The resource utilisation between CDI episodes in 284 rCDI patients (median £2,973) may represent previously un-recognised costs associated with treatment of patients with CDI once specific CDI treatment has ceased. 285

286 Consistent with previous studies, the costs of treating CDI in this study were driven largely by the 287 costs associated with the duration of hospital admissions, which accounted for >85% of total costs in 288 both groups.^{40,1} However, the costs of CDI medicines were considerably higher in rCDI patients, 289 reflecting the use of fidaxomicin in recurrent but not fCDI. The median LOS in rCDI cases was 21 290 days, which is similar to the 20.5 days reported previously in the UK.⁴⁰ This similarity is perhaps 291 surprising given that the previous UK study was reported in 1996, and significant efforts have been 292 made to shorten hospital admissions in the intervening period.⁴¹

The results presented here on the cost of treating CDI according to disease severity are important as PHE recommends different treatment strategies for patients with severe and mild/moderate disease.⁴² The highest median total cost was observed in severe rCDI cases (£8,542) and the lowest in patients with severe fCDI (£5,631), although as before, this may be explained partly by the higher number of deaths among fCDI patients with severe disease. 298 HRQoL in hospitalised CDI patients is dramatically reduced compared with people of similar age in 299 the general population, although from our descriptive study it is unclear whether this is directly 300 attributable to CDI or more generally to the effects of the hospitalisation and associated co-301 morbidities. Published EQ-5D norms for the general hospital population are not available and 302 comparison with previous studies of hospitalised patients is problematic since most were conducted 303 in patients with specific health conditions or those undergoing surgery, often in single centres or 304 countries outside the UK. In one recent single centre study of patients (of similar age and gender 305 distribution) on adult medical wards in a single UK hospital, the mean EQ VAS at the time of admission was 55.9, 14% higher than the CDI patients in our cohort.⁴³ This would seem to suggest 306 307 that the reduced HRQoL is at least partly attributable to CDI, but warrants further research. In our 308 study the usual activities, mobility and self-care EQ-5D dimensions were most affected, which is unsurprising for a group of hospitalised patients. However, the anxiety and depression and pain 309 310 dimensions were also impaired (63% reported moderate-extreme anxiety/depression; 67% reported 311 moderate-extreme pain). Recent research has demonstrated that anxiety is common in patients 312 hospitalised with CDI, with a number of CDI-specific concerns identified, including worry about future complications, physical concerns about ongoing symptoms and social concerns including 313 interference with daily activities and finances.¹⁶ A limitation of the HRQoL data is that we did not 314 315 collect information about co-morbidities or whether the patients had a first or recurrent CDI 316 episode; further research is needed to fully understand the impact of each on HRQoL, as well as 317 changes in HRQoL over time.

318 Strengths and limitations

The primary strength of this study is the matched design for estimation of costs, and the inclusion of descriptive QoL data; the latter is important to enable healthcare providers to determine the overall burden of CDI and has not been widely studied. The study was designed to minimise the impact of bias and confounding factors, however, there are limitations. The quality of the retrospectively323 sourced data relies upon the accuracy and completeness of patients' medical records and there 324 were instances (including medication details) where data were missing or incomplete. This is an 325 inherent limitation of retrospective observational research, however, the impact of missing data in 326 this study should be low because the primary endpoint is driven primarily by LOS, which was well-327 recorded. Furthermore, cases and controls would be affected equally. Despite age-matching, there 328 were more deaths among fCDI patients, particularly in those with severe CDI; this suggests that 329 either the rCDI patients in this study are a population of patients with less severe disease or that for 330 the healthcare-facility-acquired fCDI cases, the primary reason for hospitalization (not CDI) may be 331 the main determinant of mortality. Although there were some differences in patient characteristics 332 (particularly co-morbidities) between the two cohorts, we did not adjust for these factors in the 333 analysis as they were not considered to be of sufficient magnitude to have introduced major bias 334 into the results. Furthermore, it is not uncommon in CDI cohorts to observe modest imbalances in 335 co-morbidities. We also used clear eligibility criteria and matched patients on the key characteristics 336 related to the disease. The total costs associated with treating CDI may be underestimated because 337 the post-index period was fixed at 28-days; also, the observation period started when CDI was 338 confirmed and patients may have received CDI treatment before this. Only patients with a CDI that 339 was confirmed by testing were included and consequently, the patient population may not be 340 representative of all CDI cases. Testing practices and treatment protocols may have varied between 341 the participating hospitals. These differences were not explored in the analysis owing to the small 342 number of patients per centre and expected variability between individual patients. Despite all 343 available eligible patients being included, the planned sample size of 75 matched pairs was not met 344 due to challenges of matching patients. This may have affected the reliability of the cost estimates 345 and limited the study's ability to identify true differences between the groups. Furthermore, the 346 formal sample size calculation applied only to the overall sample, not to subgroups.

347 Conclusions

348 This multicentre study demonstrates that CDI has a considerable impact on both patients and 349 healthcare resources. The data provide an updated estimate of the "real-world" costs associated 350 with rCDI management in the UK. These costs are largely driven by the duration of hospital 351 admissions and are comparable to fCDI costs. The study also indicates increased costs associated 352 with the treatment of patients with severe rCDI; this is important in light of PHE guidance, which 353 recommends different treatment strategies for patients with severe and mild/moderate disease. 354 Overall, the study provides contemporaneous data on the burden of CDI to patients and the 355 healthcare system, which can be used to help clinical decision makers evaluate the cost-356 effectiveness of new CDI therapeutics, particularly those associated with reduced risk of recurrence.

357 Funding

The study was sponsored and funded by Merck Sharp & Dohme Corp., a subsidiary of Merck & Co., Inc., Kenilworth, NJ USA (known as MSD outside the United States and Canada). Financial support for individual participating centres was provided in line with the National Institute for Health Research (NIHR) costing template, as is standard for studies implemented in the UK.

362 Acknowledgements

The authors wish to thank: Toong Chin from Central Manchester University Hospitals NHS Foundation Trust and Angela Dunne from Brighton and Sussex University Hospitals NHS Trust for their help with data collection; Laura Baldock from pH Associates, who provided medical writing assistance; and Cheryl Donnelly from Merck & Co., Inc., Kenilworth, NJ USA.

367 **Contributorship statement**

368 MHW was involved in the design of the study and the acquisition, analysis and interpretation of the 369 study data. HA was involved in the analysis and interpretation of the study data. JEC and CS were 370 involved in the acquisition and interpretation of the study data. AD, SH and ML were involved in the 371 acquisition, analysis and interpretation of the study data. SMS analysed the data. SWM was involved in the interpretation of the study data. All authors reviewed the draft manuscript and approved thefinal version for submission.

374 Transparency declarations

MHW has received: consulting fees from Actelion, Astellas, bioMerieux, MedImmune, MSD, Pfizer,
Qiagen, Sanofi-Pasteur, Seres, Summit, Synthetic Biologics and Valneva; lecture fees from Alere,
Astellas, MSD & Pfizer; and grant support from Actelion, Astellas, bioMerieux, Da Volterra, MSD,
Sanofi-Pasteur, Seres and Summit.

379 HA and SWM are employees for the sponsoring company (Merck Sharp & Dohme Corp., a subsidiary

of Merck & Co., Inc., Kenilworth, NJ USA (known as MSD outside the United States and Canada)) that

381 produces a product within the disease area. The funder (and these employees) initiated the study

382 and worked collaboratively with the primary investigator in some of the study design and data

analysis. SWM owns stock in Merck & Co., Inc., Kenilworth, NJ USA as part of his compensation.

384 JEC has participated in an advisory board for MSD (May 2016).

385 SMS is an employee of pH Associates, an independent research consultancy which was 386 commissioned by the sponsor to provide support with the design and conduct of the study, data 387 analysis and medical writing.

Medical writing services were provided by Laura Baldock from pH Associates, funded by Merck Sharp
& Dohme Corp., a subsidiary of Merck & Co., Inc., Kenilworth, NJ USA (known as MSD outside the
United States and Canada).

391 AD, CS, SH and ML have no conflicts of interest.

392 **REFERENCES**

- Wiegand PN, Nathwani D, Wilcox MH *et al*. Clinical and economic burden of Clostridium
 difficile infection in Europe: a systematic review of healthcare-facility-acquired infection. J
 Hosp Infect 2012; 81: 1–14.
- Ghantoji SS, Sail K, Lairson DR *et al*. Economic healthcare costs of Clostridium difficile infection:
 a systematic review. *J Hosp Infect* 2010; **74**: 309–318.
- Gabriel L, Beriot-Mathiot A. Hospitalization stay and costs attributable to Clostridium difficile
 infection: a critical review. *J Hosp Infect* 2014; **88**: 12–21.
- 40 4. Jones AM, Kuijper EJ, Wilcox MH. Clostridium difficile: a European perspective. *J Infect* 2013;
 401 66: 115–128.
- 402 5. Abou Chakra CN, Pepin J, Sirard S *et al*. Risk factors for recurrence, complications and mortality
 403 in Clostridium difficile infection: a systematic review. *PloS One* 2014; **9**: e98400.
- Wilcox MH, Shetty N, Fawley WN *et al*. Changing epidemiology of Clostridium difficile infection
 following the introduction of a national ribotyping-based surveillance scheme in England. *Clin Infect Dis Off Publ Infect Dis Soc Am* 2012; **55**: 1056–1063.
- 407 7. Health Protection Agency. *Annual results from the mandatory Clostridium difficile reporting*408 *scheme (FY 2007/08 to 2013/14).*409 http://webarchive.nationalarchives.gov.uk/20140714084352/http://www.hpa.org.uk/web/HP
 410 Aweb&HPAwebStandard/HPAweb_C/1195733750761.
- Public Health England. Annual Epidemiological Commentary: Mandatory MRSA, MSSA and E.
 coli bacteraemia and C. difficile infection data, 2014/15.
- 413https://www.gov.uk/government/uploads/system/uploads/attachment_data/file/442952/Ann414ual_Epidemiological_Commentary_FY_2014_2015.pdf.
- 9. Davies KA, Longshaw CM, Davis GL *et al*. Underdiagnosis of Clostridium difficile across Europe:
 the European, multicentre, prospective, biannual, point-prevalence study of Clostridium
 difficile infection in hospitalised patients with diarrhoea (EUCLID). *Lancet Infect Dis* 2014; 14:
 1208–1219.
- 419 10. Lessa FC, Winston LG, McDonald LC *et al*. Burden of Clostridium difficile infection in the United
 420 States. *N Engl J Med* 2015; **372**: 2369–2370.
- 421 11. Bauer MP, Notermans DW, van Benthem BHB *et al.* Clostridium difficile infection in Europe: a
 422 hospital-based survey. *Lancet Lond Engl* 2011; **377**: 63–73.
- Eyre DW, Walker AS, Wyllie D *et al*. Predictors of First Recurrence of Clostridium difficile
 Infection: Implications for Initial Management. *Clin Infect Dis Off Publ Infect Dis Soc Am* 2012;
 55: S77–S87.
- 426 13. Cornely OA, Miller MA, Louie TJ *et al*. Treatment of first recurrence of Clostridium difficile
 427 infection: fidaxomicin versus vancomycin. *Clin Infect Dis Off Publ Infect Dis Soc Am* 2012; 55
 428 Suppl 2: S154-161.
- 429 14. Louie TJ, Miller MA, Mullane KM *et al*. Fidaxomicin versus vancomycin for Clostridium difficile
 430 infection. *N Engl J Med* 2011; **364**: 422–431.

- 431 15. Wilcox MH, Gerding DN, Poxton IR *et al*. Bezlotoxumab for Prevention of Recurrent Clostridium
 432 difficile Infection. *N Engl J Med* 2017; **376**: 305–317.
- 433 16. Desai N, Vuong N, Bozorgui S *et al*. Development and validation of the PROMIS Network to
 434 evaluate patient-reported health status associated with clostridium difficile infection. In: *Ispor*435 *Scientific Presentations Database, 2015.* Reference PRM100. ISPOR 20th Annual International
 436 Meeting, Philadelphia, USA.
- 437 17. Garey KW, Aitken SL, Gschwind L *et al*. Development and Validation of a Clostridium difficile
 438 Health-related Quality-of-Life Questionnaire. *J Clin Gastroenterol* 2016; **50**: 631–637.
- 18. Department of Health. Updated guidance on the diagnosis and reporting of Clostridium
 difficile.
 https://www.gov.uk/government/uploads/system/uploads/attachment_data/file/215135/dh_
 133016.pdf.
- 443 19. Joint Formulary Committee. *British National Formulary*. 67th ed. London: BMJ Group and
 444 Pharmaceutical Press, 2014.
- 445 20. Fresenius Kabi. Fresenius Kabi UK Price List 2014.
- 446 21. NHS England. 2014/15 National tariff payment system. Annex 6A: Market forces factor
 447 payment values. https://www.gov.uk/government/publications/national-tariff-payment448 system-2014-to-2015.
- Llywodraeth Cymru (Welsh Government). *Together for health A delivery plan for the critically ill: A delivery plan up to 2016 for NHS.* http://www.wales.nhs.uk/documents/delivery-plan-forthe-critically-ill.pdf.
- 452 23. Department of Health. *Reference costs 2013-14.*453 https://www.gov.uk/government/uploads/system/uploads/attachment_data/file/380322/01_
 454 Final_2013-14_Reference_Costs_publication_v2.pdf.
- 455 24. University College London Hospitals NHS Foundation Trust. Provider to Provider Tariffs.
 456 http://www.uclh.nhs.uk/aboutus/wwd/pages/providertoprovidertariffs.aspx.
- 457 25. South Devon Healthcare NHS Foundation Trust. Private Patient and Overseas Visitor Price List458 2014.
- 459 26. West Suffolk NHS Foundation Trust. Private patient tariff.
 460 http://www.wsh.nhs.uk/AboutUs/FOI/FOIRequestsAndResponses/Attachments/2112.pdf.
- 461 27. Plymouth Hospitals NHS Trust. Private Healthcare Tariff 2014.
- 462 28. Homerton University Hospital NHS Foundation Trust. Private patient tariff 2014-15.
 463 http://www.homerton.nhs.uk/media/174141/1251-private-patient-tariff-for-2014-15.pdf.
- 464 29. National Institute for Health Research (NIHR) Clinical Research Network. Industry costing
 465 template v1.6.
- 466 30. NHS England. 2014/15 National tariff payment system.
 467 https://www.gov.uk/government/publications/national-tariff-payment-system-2014-to-2015.

- McFarland LV, Surawicz CM, Rubin M *et al*. Recurrent Clostridium difficile disease:
 epidemiology and clinical characteristics. *Infect Control Hosp Epidemiol* 1999; **20**: 43–50.
- 470 32. Department of Health and the Health Protection Agency. *Clostridium difficile infection: How to*471 *deal with the problem.*
- 472 https://www.gov.uk/government/uploads/system/uploads/attachment_data/file/340851/Clos
 473 tridium_difficile_infection_how_to_deal_with_the_problem.pdf.
- 474 33. EuroQol Group. EuroQol--a new facility for the measurement of health-related quality of life.
 475 *Health Policy Amst Neth* 1990; **16**: 199–208.
- 476 34. Brooks R. EuroQol: the current state of play. *Health Policy Amst Neth* 1996; **37**: 53–72.
- 477 35. EuroQol Group. *EQ-5D-3L User Guide*.
 478 http://www.euroqol.org/fileadmin/user_upload/Documenten/PDF/Folders_Flyers/EQ-5D479 3L_UserGuide_2015.pdf.
- 480
 36.
 Szende A, Janssen B, Cabases J. Self-Reported Population Health: An International Perspective

 481
 based on EQ-5D. http://download.springer.com/static/pdf/471/bok%253A978-94-007-7596

 482
 1.pdf?originUrl=http%3A%2F%2Flink.springer.com%2Fbook%2F10.1007%2F978-94-007-7596

 483
 1&token2=exp=1471951974~acl=%2Fstatic%2Fpdf%2F471%2Fbok%25253A978-94-007-7596

 484
 1.pdf%3ForiginUrl%3Dhttp%253A%252F%252Flink.springer.com%252Fbook%252F10.1007%25

 485
 2F978-94-007-7596
- 486 1*~hmac=a08b45cb50d19f005c21ce16001f1d498105789a9c03bf368a0a83e64f725ee9.
- 487 37. Dubberke ER, Schaefer E, Reske KA *et al*. Attributable inpatient costs of recurrent Clostridium
 488 difficile infections. *Infect Control Hosp Epidemiol* 2014; **35**: 1400–1407.
- 38. Dubberke ER, Olsen MA. Burden of Clostridium difficile on the healthcare system. *Clin Infect*490 *Dis Off Publ Infect Dis Soc Am* 2012; **55** Suppl 2: S88-92.
- 491 39. Nayar D. Real world evaluation of the introduction of fidaxomicin on the management of
 492 Clostridium difficile infection (CDI) in NHS secondary care Trusts in England.
- 493 https://www.epgonline.org/documents/anti-
- 494 infectives/DoF%20(DIF14106UK(1))%20Nov%202014%20-
- 495 %20LSE%20FIS%20presentation%20Nov%202014.pdf.
- 496 40. Wilcox MH, Cunniffe JG, Trundle C *et al*. Financial burden of hospital-acquired Clostridium
 497 difficile infection. *J Hosp Infect* 1996; **34**: 23–30.
- 498 41. Miani C, Ball S, Pitchforth E *et al. Organisational interventions to reduce length of stay in hospital: a rapid evidence assessment.*500 https://www.commun.
- 500 https://www.ncbi.nlm.nih.gov/pubmedhealth/PMH0081411/.
- 42. Public Health England. Updated guidance on the management and treatment of Clostridium
 big difficile infection.
- 503https://www.gov.uk/government/uploads/system/uploads/attachment_data/file/321891/Clos504tridium_difficile_management_and_treatment.pdf.
- 43. Cadman B, Wright D, Bale A *et al*. Pharmacist provided medicines reconciliation within 24
 hours of admission and on discharge: a randomised controlled pilot study. *BMJ Open* 2017; 7:
 e013647.

508 Figure 1: Summary of matched retrospective cohort design and flow of patients through the study

509

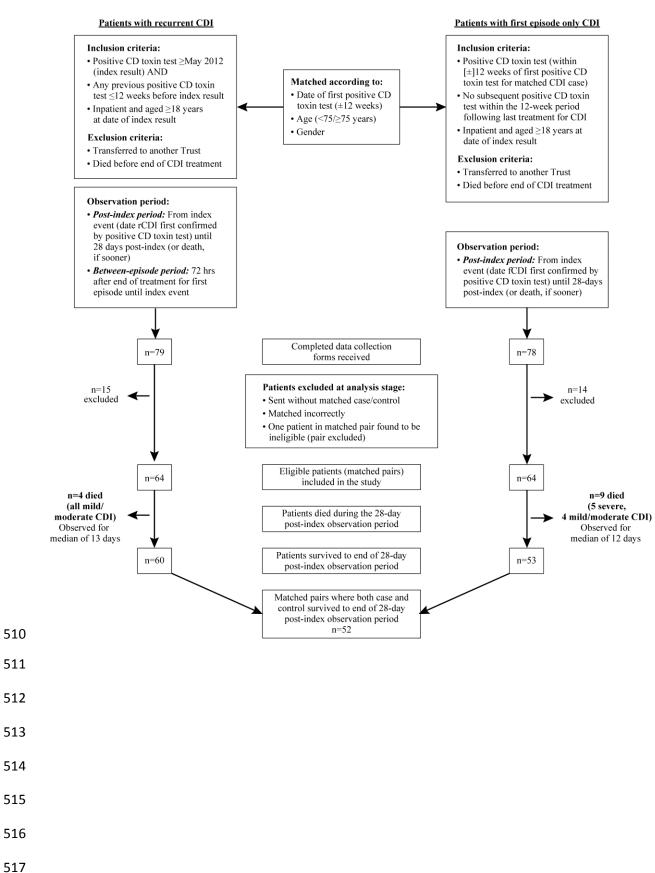
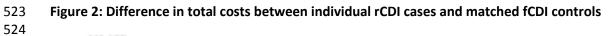


Table 1: Demographic characteristics of patients with rCDI and fCDI

	Patients wi	Patients with first			
Characteristic	C	DI	episode only CDI		
Ν	e	54	64		
Gender (n, %)					
Male	28 (28 (44%)			
Female	36 (36 (56%)			
Age (years)					
Median	7	7.0	76.5		
Interquartile range	68.5	-84.1	66.9-84.1		
Co-morbidities (n, %)					
Cardiac disease	18 (28%)	17 (27%)		
COPD	19 (30%)	9 (14%)		
Hypertension	24 (38%)	19 (30%)		
Inflammatory bowel disease	3 (5%)	3 (5%)		
Renal disease	5 (8%)	10 (16%)		
Alzheimer's/Dementia	9 (1	.4%)	3 (5%)		
Atrial fibrillation	6 (9%)	6 (9%)		
Osteoarthritis	7 (1	.1%)	6 (9%)		
Diabetes	14 (22%)	6 (9%)		
Diverticular disease	8 (1	9 (14%)			
Hypercholesterolemia	1 (4 (6%)			
Hypothyroidism	3 (2 (3%)			
Hyperparathyroidism	1 (1 (2%)			
Cancer	7 (1	15 (23%)			
Other	56 (52 (81%)			
	First episode Recurrent episode		First episode		
Setting where CDI acquired					
Community	12 (19%)	4 (6%)	12 (19%)		
Healthcare facility	52 (81%)	60 (94%)	52 (81%)		
Severity of CDI*					
Mild/moderate	31 (48%)	42 (67%)	38 (59%)		
Severe	33 (52%)	21 (33%)	26 (41%)		
Strain of CDI					
Hypervirulent ribotypes					
078	6 (9%)	5 (8%)	4 (6%)		
027	1 (2%)	1 (2%)	1 (2%)		
Other strains (not					
hypervirulent)	42 (66%)	43 (67%)	44 (69%)		
Unassigned/unable to grow	14 (22%)	15 (23%)	10 (16%)		
Not done or result unavailable	1 (2%) 0 (0%)		5 (8%)		
Abbreviations: CDI, Clostridium difficile infection; COPD, chronic obstructive pulmonary disease					

* Unavailable for 1 patient at recurrence; first episode was severe and therefore classified as severe for subsequent analyses



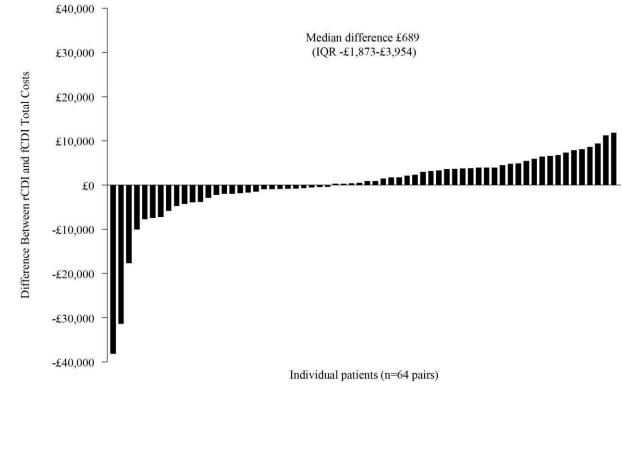


Table 2: Resource utilisation and costs, overall and by CDI severity

	Patients with recurrent CDI			Patients with first episode only CDI			
	Mild/Moderate	Severe	Overall	Mild/Moderate	Severe	Overall	
Total costs (post-index period)*				1			
	n=42	n=22	n=64	n=38	n=26	n=64	
All patients	£6,675	£8,542	£7,539	£6,518	£5,631	£6,294	
	(£4,419-£8,960)	(£7,463-£10,352)	(£5,617-£9,730)	(£2,652-£9,086)	(£2,910-£9,453)	(£2,700-£9,216)	
Excluding patients who died	n=35	n=17	n=52	n=33	n=19	n=52	
(both patients in matched	£6,907	£9,030	£7,888	£6,590	£6,961	£6,719	
pair excluded if one died)	(£5,088-£9,290)	(£7,463-£10,288)	(£6,047-£9,866)	(£2,392-£8,906)	(£4,464-£10,138)	(£3,329-£9,216)	
Total costs (between-episode period)*							
	n=40 [≠]	n=22	n=62 [≠]				
All patients	£2,683	£3,280	£2,973	Not applicable			
	(£737-£5,351)	(£1,028-£4,159)	(£778-£4,610)				
Hospital bed days (post-index observation	period)*						
	n=42	n=22	n=64	n=38	n=26	n=64	
All patients	15.5	25.5	21.0	20.0	14.5	15.5	
	(10-27)	(21-27)	(12-27)	(7-27)	(8-27)	(7-27)	
Excluding patients who died	n=35	n=17	n=52	n=33	n=19	n=52	
(both patients in matched	18.0	26.0	21.0	21.0	18.0	19.5	
pair excluded if one died)	(12-27)	(22-27)	(13-27)	(6-27)	(11-27)	(7-27)	

* Reported as median (IQR) per patient
 ^{*} Two patients excluded (insufficient information to determine inter-episode period)

Table 3: Breakdown of costs associated with treatment of rCDI and fCDI (post-index observation period)

	Patients with recurrent CDI (n=64)*			Patients with first episode only CDI (n=64)*		
Breakdown of costs	% of total costs	Median	IQR	% of total costs	Median	IQR
Hospital bed days	86.7%	£6,033	£4,002 - £7,767	88.6%	£4,521	£2,240 - £7,767
CDI-specific medicine [≠]	5.4%	£376	£31 - £1,521	0.9%	£46	£2 - £286
Other medicine	2.4%	£170	£57 - £350	2.3%	£119	£58 - £299
Lab costs [†]	4.6%	£319	£190 - £462	5.9%	£304	£142 - £404
Procedures[↑]	0.8%	£54	£0 - £204	2.2%	£111	£0 - £277
IV /nutritional support	0.1%	£6	£0 - £24	0.1%	£4	£0 - £28
Outpatient visits	0%	£0	£0-£0	0%	£0	£0 - £0
Abbreviations: CDI, Clostridium difficile infection; IV, intravenous; IQR, interquartile range						

* Unless otherwise specified

* 23 patients with rCDI were treated with fidaxomicin (median treatment duration 11 days); no patients with fCDI were treated with fidaxomicin

⁺ n=54 (one hospital excluded from analysis due to missing data)

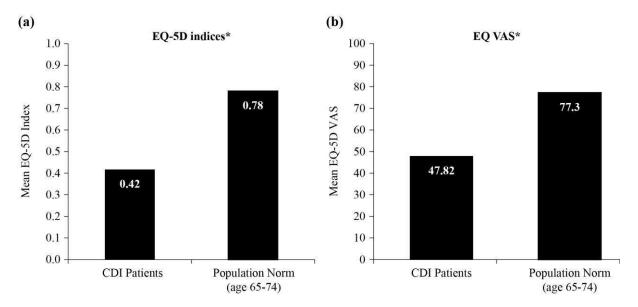


Figure 3: EQ-5D of patients hospitalised with CDI compared with UK general population norms for people aged 65-74

* EQ-5D index: maximum score 1 (indicating full health). Lower scores indicate poorer HRQoL; EQ VAS: score range 0-100 (0=Worst imaginable health state, 100=Best imaginable health state)

UK population norms (age 65-74) as published³⁶

EQ-5D Dii	mension	Patients with CDI n=30		
		n	%	
	No problems (1)	11	37%	
Mobility	Some problems (2)	11	37%	
	Confined to bed (3)	8	27%	
	No problems (1)	14	47%	
Self-care	Some problems (2)	9	30%	
	Unable (3)	7	23%	
	No problems (1)	6	20%	
Usual activities	Some problems (2)	7	23%	
	Unable (3)	17	57%	
	No (1)	10	33%	
Pain/discomfort	Some (2)	16	53%	
	Extreme (3)	4	13%	
	No (1)	11	37%	
Anxiety/depression	Some (2)	15	50%	
	Extreme (3)	4	13%	

Table 4: EQ-5D Dimension scores