

This is a repository copy of Water activity in liquid food systems: A molecular scale interpretation.

White Rose Research Online URL for this paper: <a href="https://eprints.whiterose.ac.uk/118408/">https://eprints.whiterose.ac.uk/118408/</a>

Version: Published Version

### Article:

Maneffa, Andrew J., Stenner, Richard, Matharu, Avtar S. orcid.org/0000-0002-9488-565X et al. (3 more authors) (2017) Water activity in liquid food systems: A molecular scale interpretation. Food Chemistry. pp. 1133-1138. ISSN 0308-8146

https://doi.org/10.1016/j.foodchem.2017.06.046

### Reuse

This article is distributed under the terms of the Creative Commons Attribution-NonCommercial-NoDerivs (CC BY-NC-ND) licence. This licence only allows you to download this work and share it with others as long as you credit the authors, but you can't change the article in any way or use it commercially. More information and the full terms of the licence here: https://creativecommons.org/licenses/

### Takedown

If you consider content in White Rose Research Online to be in breach of UK law, please notify us by emailing eprints@whiterose.ac.uk including the URL of the record and the reason for the withdrawal request.



ELSEVIER

Contents lists available at ScienceDirect

### **Food Chemistry**

journal homepage: www.elsevier.com/locate/foodchem



### Water activity in liquid food systems: A molecular scale interpretation



Andrew J. Maneffa <sup>a</sup>, Richard Stenner <sup>b,1</sup>, Avtar S. Matharu <sup>a</sup>, James H. Clark <sup>a</sup>, Nobuyuki Matubayasi <sup>c,d</sup>, Seishi Shimizu <sup>b,\*</sup>

- <sup>a</sup> Green Chemistry Centre of Excellence, Department of Chemistry, University of York, Heslington, York Y010 5DD, United Kingdom
- <sup>b</sup> York Structural Biology Laboratory, Department of Chemistry, University of York, Heslington, York Y010 5DD, United Kingdom
- <sup>c</sup> Division of Chemical Engineering, Graduate School of Engineering Science, Osaka University, Toyonaka, Osaka 560-8531, Japan
- <sup>d</sup> Elements Strategy Initiative for Catalysts and Batteries, Kyoto University, Katsura, Kyoto 615-8520, Japan

#### ARTICLE INFO

Article history: Received 6 April 2017 Received in revised form 31 May 2017 Accepted 7 June 2017 Available online 9 June 2017

Keywords: Water activity Water structure Statistical thermodynamics Kirkwood-Buff theory Sugar Polyol

#### ABSTRACT

Water activity has historically been and continues to be recognised as a key concept in the area of food science. Despite its ubiquitous utilisation, it still appears as though there is confusion concerning its molecular basis, even within simple, single component solutions. Here, by close examination of the well-known Norrish equation and subsequent application of a rigorous statistical theory, we are able to shed light on such an origin. Our findings highlight the importance of solute-solute interactions thus questioning traditional, empirically based "free water" and "water structure" hypotheses. Conversely, they support the theory of "solute hydration and clustering" which advocates the interplay of solute-solute and solute-water interactions but crucially, they do so in a manner which is free of any estimations and approximations.

© 2017 The Authors. Published by Elsevier Ltd. This is an open access article under the CC BY license (http://creativecommons.org/licenses/by/4.0/).

### 1. Introduction

Following its introduction over 60 years ago (Scott, 1953), the application of "water activity" has become omnipresent within food science and related disciplines. It serves as a useful indicator of the microbiological stability of foodstuffs and food-related systems, much better than mere water content (Scott, 1957). Water activity also plays an important role on the sensorial properties of foodstuffs such as aroma, taste and texture as well as on their chemical and biological reactivity (e.g., lipid oxidation and non-/ enzymatic activity) (Labuza & Rahman, 2007). Despite serious criticisms on the utility of water activity as a fundamental descriptor of water-related phenomena in food and related systems, it continues to be widely used to this day as a tool for product development and quality control across multiple areas of the food industry (Slade & Levine, 1991). However, what "water activity" really is on a microscopic scale is still a matter of controversy, which we focus on exclusively in this paper. There are the following three different views co-existing in the literature:

- Abbreviation: Kirkwood-Buff, KB.
- \* Corresponding author.
- E-mail address: seishi.shimizu@york.ac.uk (S. Shimizu).
- $^{\,\,1}$  Present address: School of Physics, University of Bristol, Bristol BS8 1TL, United Kingdom.

- 1. the fraction of "free or available water" due to the presence of the "bound water" around solutes (sugars or polyols);
- 2. the measure of "water structure" formation or the "ordering" of water in the presence of the solutes (sugars or polyols), and;
- the measure of "hydration water" which comes from the stoichiometric clustering/bindings models of water and solutes.

The "Free water" hypothesis (Scott, 1953) advocates the use of water activity "as a measure of the availability of water" in an aqueous medium (i.e., solution). The popular view, water activity as water "availability", may have been originated from this seminal paper, giving rise to the interpretation that water activity is a measure of water freedom (i.e., boundness). In any case, this view suggests that water activity of an aqueous solution is fundamentally reflected by only the nature of the water interactions occurring within it. Despite the best attempts to remedy such oversimplification (Altunakar & Labuza, 2008), the interpretation of water activity in terms of "free water" still persists (Carareto, Monteiro Filho, Pessôa Filho, & Meirelles, 2010; Frosch, Bilde, & Nielsen, 2010; Guine, Almeida, Correia, & Mendes, 2015).

The "Water structure" hypothesis advocates that the addition of certain species into solution either has: i. the effect of increasing or decreasing the activity of water on account of weakening, or; ii. strengthening the 'structure' or 'ordering' of the water network surrounding the added solute. This hypothesis appears to be an

extension of the classical view that solutes can either promote or interfere with the hydrogen bonding network of water in solution (i.e., act as "structure makers" or "structure breakers") (Frank & Evans, 1945; Frank & Franks, 1968). Such an interpretation suggests that water activity should therefore predominantly be a function of water-water interaction, with increased interaction (i.e., more order or structure) leading to a reduction in water activity (Caurie, 2005; Dutkiewicz & Jakubowska, 2002). Even though the contribution from solute-solute interaction is acknowledged to be present in water activity this contribution is considered to be small and negligible (Sato & Miyawaki, 2008; Sone, Omote, & Miyawaki, 2015).

The **Hydration number and stoichiometric clustering hypothesis** is based upon a stoichiometric binding reaction model of solute hydration. Scatchard related water activity to 'hydration number' i.e., number of 'bound' water molecules (Scatchard, 1921b). This relationship was employed later by Stokes and Robinson to understand the origin of water activity in aqueous nonelectrolyte solutions (Stokes & Robinson, 1966). Further extension of this approach to aqueous sucrose solutions accounts for both hydration and solute clustering modelled in terms of a series of stepwise stoichiometric reactions (Gharsallaoui, Rogé, Génotelle, & Mathlouthi, 2008; Starzak & Mathlouthi, 2006; VanHook, 1987). This approach has revealed competition between hydration and clustering, i.e., i. sucrose hydration lowers water activity, and; ii. sucrose clustering raises water activity by increasing the effective mole fraction of water.

Thus, we see that there have been three different hypotheses on the origin of the water activity. Are these hypotheses equivalent or contradictory? To the best of our knowledge this question has not been suitably answered. Instead of constructing another thermodynamic model of water activity, the aim of the current work is to establish what water activity really means on a molecular scale. To do so, we employ the first principles of statistical thermodynamics without any models or approximations (Shimizu, 2004; Shimizu & Matubayasi, 2014b) unlike the stoichiometric approach to clustering and association which depends on a number of model assumptions (such as the size of clusters and equilibrium constants) (Funke, Wetzel, & Heintz, 1989; Gharsallaoui et al., 2008; Guggenheim, 1952; Scatchard, 1921a; Schönert, 1986a, 1986b; Starzak & Mathlouthi, 2006; Starzak, Peacock, & Mathlouthi, 2000; Stokes & Robinson, 1966; VanHook, 1987), and cannot describe interactions within solutions and mixtures, which are weak, nonspecific and dynamic in nature, in a realistic manner (Shimizu, 2004, 2013; Shimizu & Matubayasi, 2014b; Shimizu, Stenner, & Matubayasi, 2017). The rigorous statistical thermodynamic approach, on the contrary, has revealed the molecular picture at odds with most of the previous hypotheses on the role of solutes on solution thermodynamics and solubility (Shimizu et al., 2017).

Indeed, Shimizu has demonstrated that the gradient of water activity with respect to solute mole fraction is determined by the compensation between solute-solute and solute-water interactions (Shimizu, 2013). This is contradictory to the free water and water structure hypotheses, but is consistent with the solute clustering models on the molecular origin of "water activity". However, this study focused on the *gradient* of water activity instead of the water activity itself. Hence, herein, the first full statistical thermodynamic clarification of how solute-water and solute-solute interactions contribute to the water activity itself is reported.

# 2. A statistical thermodynamic basis of water activity and the Norrish equation

To reveal the molecular basis of water activity, we combine insights from food chemistry with respect to statistical thermodynamics. In recent years, the application of an exact, model-free approach, i.e., the Kirkwood-Buff (KB) theory of solutions (Ben-Naim, 2006; Chitra & Smith, 2002; Kirkwood & Buff, 1951; Shimizu, 2004), has proven to be a powerful tool for improving the microscopic understanding of various liquid food systems including gelatin (Shimizu & Matubayasi, 2014a), tofu (Shimizu et al., 2017) and aqueous sucrose solutions (Shimizu, 2013). Here we clarify the molecular basis of water activity within this rigorous theoretical framework.

In food science, water activity of liquid food has been modelled successfully by the Norrish equation (Norrish, 1966)

$$a_{w} = x_{w}e^{Kx_{s}^{2}} \tag{1}$$

where K is referred to as the Norrish constant and the system consists of two components (water and solute). Eq. (1) is reported to fit the water activity in high to medium water content and has been used in the context of food science as a useful fitting equation (Baeza, Pérez, Sánchez, Zamora, & Chirife, 2010; Fysun et al., 2015). Note that Eq. (1) is identical to the one-parameter Margules equation where K is often represented as  $\alpha$ .

In statistical thermodynamics, Eq. (1) can be derived rigorously from first principles (see Appendix A). In the framework of the Kirkwood-Buff theory (Chitra & Smith, 2002; Kirkwood & Buff, 1951; Shimizu, 2004; Shimizu & Matubayasi, 2014b), the following three contributions to the Norrish constant can be identified

$$K = \frac{1}{2V_w^{\infty}} \left( G_{ww}^{\infty} + G_{ss}^{\infty} - 2G_{sw}^{\infty} \right) \tag{2}$$

where  $G_{ww}$ ,  $G_{ss}$  and  $G_{sw}$  respectively signify the water-water, solute-solute and solute-water KB integral (KBI),  $V_w$  is the partial molar volume of water, and the superscript  $\infty$  signifies at the infinite dilution of solute. KBI is defined as

$$G_{ij} = 4\pi \int dr \ r^2 [g_{ij}(r) - 1]$$
 (3)

where  $g_{ii}(r)$  refers to the radial distribution function between the species *i* and *j*. KBIs are the quantitative measure of affinity between species in solution. Note that Eq. (2) has been derived at the infinite dilution of solute. Here the difference between self-  $(G_{ww}^{\infty}$  and  $G_{ss}^{\infty})$ and mutual interaction  $(G_{sw}^{\infty})$  has been identified, for the first time, as the molecular-level interpretation of the Norrish constant. Note that  $G_{ww}^{\infty} + G_{ss}^{\infty} - 2G_{sw}^{\infty}$  has been shown previously to be the key for the gradient of water activity with respect to solute concentration (Shimizu, 2013). Previous works on the application of the Kirkwood-Buff theory to binary mixtures (Ben-Naim, 2006; Chitra & Smith, 2002; Shimizu, 2013) have employed the general and rigorous theoretical expressions applicable to all concentration ranges, while the present work, aiming at clarifying the meaning of the Norrish constant, focuses on the infinite dilution limit of the solute. The theoretical expressions used in the present paper can be derived directly from the previous, more general theory, as has been demonstrated in Appendices A and B.

The statistical thermodynamic derivation of the Norrish equation shows that, strictly speaking, it is accurate only at the infinite dilution of solutes. However, in practice, the Norrish equation can be used over much wider range of solute concentrations with relatively good accuracy. This means that the water-water, solutewater and solute-solute KBIs at infinite solute dilution are crucial factors that determine the water activity up to moderate solute concentrations (*ca.* 60 wt%, *ca.* 5–10 mol dm<sup>-3</sup> or a mole fraction of 0.1–0.2).

To quantify the relative contributions of water-water, solute-water and solute-solute KBIs to the Norrish constant, additional experimental data are indispensable. Volumetric data will indeed complement the Norrish constant and lead to the determination

of individual KBIs through the use of the following well-known relationships (Shimizu, 2004; Shimizu & Matubayasi, 2014b):

$$G_{\text{sw}}^{\infty} = -V_{\text{s}}^{\infty} + RT\kappa_{T}^{\infty} \tag{4}$$

$$G_{ww}^{\infty} = -V_{w}^{\infty} + RT\kappa_{T}^{\infty} \tag{5}$$

where  $V_s^{\infty}$ ,  $V_w^{\infty}$  and  $\kappa_T^{\infty}$  respectively signify the partial molar volume of solute, water (at infinite dilution of solutes) and isothermal compressibility of pure water. Hence the three KBIs can be determined via three experimental data (Eqs. (2), (4) and (5)).

# 3. Molecular basis of water activity: both solute-solute and solute-water interactions contribute to the Norrish constant

3.1. The Norrish constant as a competition between solute-water and solute-solute interactions

The combination of the Norrish equation with rigorous thermodynamic theory reveals an entirely different molecular-based make-up of the Norrish constant, thereby leading to a reconsideration of the molecular basis of water activity.

The Norrish constant is made up of water-water, solute-water and solute-solute interactions, expressed via the KBIs. In the following, their relative contributions to the Norrish constant are quantified. Figs. 1 and 2 highlight the contribution of each of the KBI terms for binary aqueous solutions of various sugars and polyols respectively, to the overall value of the Norrish constant (data is summarised in Table 1). In the case of the solutes studied in the present work, it can be seen that  $both \ G_{ss}^{\infty}$  and  $G_{sw}^{\infty}$  make significant contributions to the Norrish constant with  $G_{ss}^{\infty}$  the more dominant of the pair. As has been mentioned previously, this conclusion is markedly different to the "free water" and "water structure" hypotheses which were outlined in Section 1.

The following has emerged from our analyses:

- 1. Solute-solute interaction drives up the Norrish constant
- 2. Solute-water interaction drives down the Norrish constant
- 3. The Norrish constant, much smaller than 1 and 2, is the result of compensation between 1 and 2.

These insights have been obtained directly from experimental data and the principles of statistical thermodynamics without any model assumptions. Because of the fundamental nature of the above insights, we are now in the position to examine the accuracy and validity of the previous hypotheses on the molecular basis of water activity, summarised in Section 1.

With respect to the **"Free water" hypothesis**, if the "bound water" (i.e., water which is not "free") in solution can be interpreted as  $G_{sw}^{\infty}$  in the context of our theory, then  $G_{sw}^{\infty}$  is, in almost all cases, a less dominant contributor to the Norrish constant than  $G_{ss}^{\infty}$ . Similarly, if it is simply "free" or "bound" water which are the primary origins of water activity, we may also expect an interplay between  $G_{ww}^{\infty}$  and  $G_{sw}^{\infty}$  to have a substantial influence on K. This however, is not observed. Furthermore, the signs of K and  $G_{sw}^{\infty}$  are opposite.

In contrast to the "Water structure" hypothesis, it is the compensation between solute-solute and solute-water interaction rather than solely the properties of solvents which drives up the Norrish constant. In the context of the Kirkwood-Buff theory, if "water structure" or "ordering" is the origin of water activity then we should expect the water-water interaction term,  $G_{ww}^{\infty}$  to have a significant influence on K. In fact, what we actually observe is that  $G_{ww}^{\infty}$  is small relative to  $G_{sw}^{\infty}$  and especially  $G_{ss}^{\infty}$  and thus, has negligible effect on the Norrish constant. This conclusion is consistent with previous criticisms of 'water structure' by KB theory

(Shimizu et al., 2017). Note that our results also highlight that inter-solute interactions ( $G_{ss}^{\infty}$ ) are a key contributor to water activity in contrast to their supposedly negligible role as advocated in both "free water" and "water structure" hypotheses.

With respect to the "Hydration" and clustering hypothesis, our results have identified that the activity coefficient of water is a result of a compensation of two large contributions; i.  $G_{sw}^{\infty}$  which drives down the water activity, and; ii.  $G_{ss}^{\infty}$  which drives up the water activity. This is contradictory to the earlier theories that attempted to explain water activity solely from hydration (i.e., solute-water interaction) but is consistent with the later development of the models that incorporated the effect of solute (sucrose) clustering. Intuitively speaking, water activity is driven up by solute clustering as it increases the effective mole fraction of water (Gharsallaoui et al., 2008; Starzak & Mathlouthi, 2006; Starzak et al., 2000; VanHook, 1987). Previous models have reached such a conclusion through a series of equilibrium constant estimations that was crucial for modelling the water activity over a wide range of concentrations. Our interpretation, unlike previous models, is based only on the first principles of statistical thermodynamics, which supports the insights from the clustering models.

## 3.2. Why the Norrish equation describes water activity beyond infinite dilution

The Norrish equation (Eq. (1)), according to rigorous statistical thermodynamics, has been shown to be valid only at infinite solute dilution. In contrast to this theoretical foundation, the Norrish equation has been used to fit the water activity far beyond infinite dilution. It has been reported that the Norrish equation holds well until *ca*. 60% w/w% for various nonelectrolytes, including sucrose (Baeza et al., 2010). Why is the Norrish equation applicable beyond infinite dilution? This can be understood by a comparison between the "Norrish approximation" and the rigorous KB theory. To do so, we need to employ the general formalism of the KB theory for a binary solution mixture, applicable to the entire concentration range, which has been well-established (Ben-Naim, 2006; Chitra & Smith, 2002) and has been applied for the analysis of aqueous sucrose solutions (Shimizu, 2013). We have shown in Appendix B that the Norrish equation is accurate when

$$2K = \frac{1}{x_w} \frac{c_w(G_{ww} + G_{ss} - 2G_{sw})}{1 + x_s c_w(G_{ww} + G_{ss} - 2G_{sw})}$$
(6)

behaves virtually as a constant over a wide concentration range, where  $x_w$  is the mole fraction of water,  $x_s$  is for solute,  $c_w$  is the molarity of water, and the KBIs in the r.h.s. are in principle dependent on the concentration.

Based upon previous analysis of sucrose (Shimizu, 2013) using the fitting model of Starzak and Mathlouthi (2006), Fig. 3 shows the change of the r.h.s. of Eq. (6) against sucrose w/w%, which demonstrate its increase is very slow, thereby demonstrating the accuracy of the Norrish approximation based on its constancy. Note that the r.h.s. of Eq. (6) computed from the water activity model (-16.4) (Starzak and Mathlouthi, 2006), is closer to the value (-14.8) calculated from the two-parameter Margules (Miyawaki, Saito, Matsuo, & Nakamura, 1997) rather than the one from the Norrish constant from literature (2K = -12.9)(Taoukis & Richardson, 2007), which may come from the fact that the Norrish K represents an average of the r.h.s. of Eq. (6) over a wide sucrose concentration range. What is important here is that the weak sucrose concentration dependence of K comes from  $G_{ww} + G_{ss} - 2G_{sw}$ , whose sucrose concentration dependence has been shown to be considerably weaker than the much stronger concentration dependencies of  $G_{ss}$  and  $G_{sw}$  (Shimizu, 2013). This suggests that the presence of compensation between  $G_{ss}$  and  $G_{sw}$ 

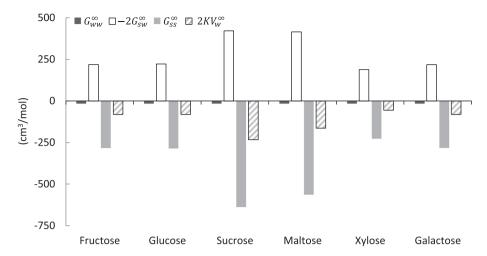
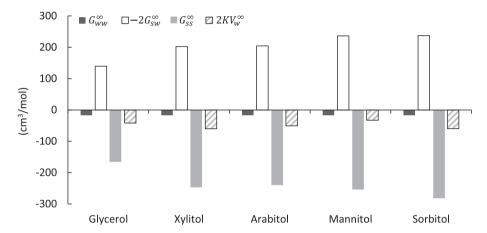


Fig. 1. Molecular origin of the Norrish constant K. Comparison between KBIs  $G_{ww}^{\infty}$ ,  $-2G_{sw}^{\infty}$  and  $G_{ss}^{\infty}$  and the corresponding  $2KV_{w}^{\infty} = G_{ww}^{\infty} + G_{ss}^{\infty} - 2G_{sw}^{\infty}$  for various binary aqueous sugar solutions.



**Fig. 2.** Molecular origin of the Norrish constant *K*. Comparison between KBIs  $G_{ww}^{\infty}$ ,  $-2G_{sw}^{\infty}$  and  $G_{ss}^{\infty}$  and the corresponding  $2KV_{w}^{\infty} = G_{ww}^{\infty} + G_{ss}^{\infty} - 2G_{sw}^{\infty}$  for various binary aqueous polyol solutions.

**Table 1**Values of the Norrish constant, K and individual Kirkwood-Buff integrals ( $G_{sw}^{\infty}$ ,  $G_{ww}^{\infty}$  and  $G_{ss}^{\infty}$ ) for each species used in this study (cm<sup>3</sup> mol<sup>-1</sup>).  $G_{sw}^{\infty}$  and  $G_{ww}^{\infty}$  were calculated according to Eqs. (4) and (5) respectively and using values of  $V_{w}^{\infty} = 18.1 \text{ cm}^{3} \text{ mol}^{-1}$  and  $\kappa_{T}^{\infty} = 4.53 \times 10^{-10} \text{ Pa}^{-1}$ . Note that all calculations are strictly only valid at 298 K.

K	$V_s^{\infty c}$	$G_{sw}^{\infty}$	$G_{ww}^{\infty}$	$G_{\mathrm{ss}}^{\infty}$
$-2.25^{a}$	110	-109	-16.9	-283
$-2.25^{a}$	112	-111	-16.9	-286
$-6.47^{a}$	212	-210	-16.9	-638
$-4.54^{a}$	209	-208	-16.9	-562
$-1.54^{a}$	95.4	-94.3	-16.9	-227
$-2.24^{a}$	110	-109	-16.9	-282
$-1.16^{a}$	71.0	-69.8	-16.9	-165
$-1.66^{a}$	102	-101	-16.9	-246
$-1.41^{b}$	103	-102	-16.9	-238
$-0.91^{a}$	119	-118	-16.9	-252
$-1.65^{a}$	120	-119	-16.9	-280
	-2.25 <sup>a</sup> -6.47 <sup>a</sup> -4.54 <sup>a</sup> -1.54 <sup>a</sup> -2.24 <sup>a</sup> -1.16 <sup>a</sup> -1.66 <sup>a</sup> -1.41 <sup>b</sup> -0.91 <sup>a</sup>	$\begin{array}{cccccccccccccccccccccccccccccccccccc$	$\begin{array}{cccccccccccccccccccccccccccccccccccc$	$\begin{array}{cccccccccccccccccccccccccccccccccccc$

<sup>&</sup>lt;sup>a</sup> Taken from Taoukis and Richardson (2007).

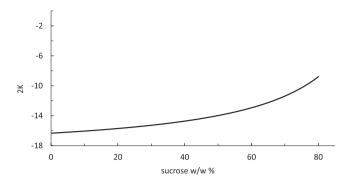
that is responsible for the near-constancy of *K*. Whether this mechanism holds true for other solutes will be investigated in our future publications.

The effective radii of sucrose and water can provide a rough justification of the KBIs and the Norrish constant. Assuming water and

sucrose as spheres, the sucrose-sucrose and water-water covolumes,  $-G_{ss}$  and  $-G_{ww}$ , correspond to the effective radii of 3.2 and 0.94 Å for water and sucrose, which are smaller than their commonly-quoted hard-sphere radii, because the peaks of the correlation functions contribute negatively to co-volumes (Shimizu,

<sup>&</sup>lt;sup>b</sup> Taken from Rahman (1995).

<sup>&</sup>lt;sup>c</sup> Taken from Cabani, Gianni, Mollica, and Lepori (1981).



**Fig. 3.** Accuracy of the Norrish equation beyond infinite sucrose dilution, demonstrated by the slow change of the r.h.s. of Eq. (6) with respect to sucrose concentration

2013). Using these effective radii,  $-G_{sw}$  can be estimated to be 174 cm<sup>3</sup> mol<sup>-1</sup>, which is only *ca.* 15% smaller than the value in Table 1. The reasonable success of this rough estimation suggests that there seems to be a simple volumetric mechanism at work, which may determine much of the KBIs and the Norrish constant and may be behind the slow change of 2K in Fig. 3. A more quantitative treatment is possible only by an explicit treatment of intermolecular interactions via molecular simulations.

### 4. Conclusion

Due to the lack of a theoretical foundation, the molecular origin of water activity in liquid food systems has long been obscure. There have been three hypotheses in the literature, yet even whether they are consistent or contradictory has remained unanswered.

To address this historical question, we have combined the wisdom of food science with the rigorous statistical thermodynamics. Based upon the Kirkwood-Buff theory of solutions, we have identified the origin of the Norrish constant, i.e., water-water, solutewater and solute-solute interactions, amongst which water-water is a minor contribution. The Norrish constant is a product of compensating contributions from the solute-solute and solute-water interactions. Solute-solute interaction drives up the Norrish constant while the solute-water interaction is in the opposite direction to the Norrish constant.

In contrast to the previous work, solute-solute interaction has quantitatively been identified as a crucial contributor to the water activity. This conclusion based on a rigorous theory is inconsistent with two traditional hypotheses of water activity origin; "free water" and "water structure", both of which are primarily built upon solely empirical data and argue that solute-solute interplay is effectively negligible. The compensation between solute-solute and water-solvent interactions clarified by our rigorous theory corroborates more recent solute hydration and clustering models from the first principles of statistical thermodynamics.

### Acknowledgements

This work was supported by the Biotechnology and Biological Sciences Research Council as an Industrial CASE Partnership with Nestle [BB/P504919/1] (A.S.M. for A.J.M), by the Gen Foundation (S.S.), by the Grants-in-Aid for Scientific Research (Nos. 15K13550 and JP26240045) from the Japan Society for the Promotion of Science (N.M), by the Elements Strategy Initiative for Catalysts and Batteries and the Post-K Supercomputing Project from the Ministry of Education, Culture, Sports, Science, and Technology (N.M.), and by the HPCI System Research Project (Project IDs: hp170097 and hp170221) (N.M.).

### Appendix A

We derive the statistical thermodynamic expression of the Norrish constant based on a well-known result from the KB theory (Ben-Naim, 2006; Shimizu, 2013), namely

$$\left(\frac{\partial \mu_{w}}{\partial x_{s}}\right)_{T,P} = -\frac{RT}{x_{w}} \frac{1}{1 + x_{s}c_{w}(G_{ww} + G_{ss} - 2G_{sw})} \tag{A1}$$

where  $c_w$  is the molar concentration of water. Note that  $G_{ww} + G_{ss} - 2G_{sw}$  plays a crucial role in Eq. (A1) (Shimizu, 2013). At  $x_s \to 0$ , the r.h.s. of Eq. (A1) can be expanded as:

$$\left(\frac{\partial \mu_{w}}{\partial x_{s}}\right)_{T,P} \approx -\frac{RT}{x_{w}} \left[1 - x_{s} \frac{G_{ww}^{\infty} + G_{ss}^{\infty} - 2G_{sw}^{\infty}}{V_{w}^{\infty}}\right] \tag{A2}$$

where  $V_w^{\infty}$  is the partial molar volume of pure water. It is useful to rewrite Eq. (A2) in terms of the activity coefficient of water, as

$$\left(\frac{\partial \ln \gamma_w}{\partial x_s}\right)_{TP} = \frac{1}{RT} \left(\frac{\partial \mu_w}{\partial x_s}\right)_{TP} + \frac{1}{x_w} \approx x_s \frac{G_{ww}^{\infty} + G_{ss}^{\infty} - 2G_{sw}^{\infty}}{V_w^{\infty}}$$
(A3)

Comparing Eq. (A3) with the Norrish equation,  $\ln \gamma_w = Kx_s^2$ , we obtain the following final form:

$$K = \frac{1}{2} \frac{G_{ww}^{\infty} + G_{ss}^{\infty} - 2G_{sw}^{\infty}}{V_{w}^{\infty}}$$

Note that the physical meaning of the infinite-dilution KB integral,  $G_{ss}^{\infty}$ , can be understood directly from its relationship to the second virial coefficient,  $B_2$ , via  $G_{ss}^{\infty} = -2B_2$  (Ben-Naim, 2006).

### Appendix B

The Norrish equation can fit water activity far beyond infinite solute dilution. To explain why this is possible, let us start by rewriting Eq. (A1) as

$$\left(\frac{\partial \ln \gamma_w}{\partial x_s}\right)_{T,P} = \frac{1}{x_w} \frac{x_s c_w (G_{ww} + G_{ss} - 2G_{sw})}{1 + x_s c_w (G_{ww} + G_{ss} - 2G_{sw})} \tag{B1}$$

The rigorous expression (Eq. (B1)) should be compared with the approximation used in deriving the Norrish equation. Hence the task is to show the accuracy of

$$\frac{1}{x_{w}} \frac{c_{w}(G_{ww} + G_{ss} - 2G_{sw})}{1 + x_{s}c_{w}(G_{ww} + G_{ss} - 2G_{sw})} \approx \frac{G_{ww}^{\infty} + G_{ss}^{\infty} - 2G_{sw}^{\infty}}{V_{w}^{\infty}}$$
(B2)

### References

Altunakar, B., & Labuza, T. P. (2008). Water activity prediction and moisture sorption isotherms. In *Water activity in foods: Fundamentals and applications* (pp. 109–154).

Baeza, R., Pérez, A., Sánchez, V., Zamora, M. C., & Chirife, J. (2010). Evaluation of Norrish's equation for correlating the water activity of highly concentrated solutions of sugars, polyols, and polyethylene glycols. Food and Bioprocess Technology, 3(1), 87–92.

Ben-Naim, A. (2006). Molecular theory of solutions. Oxford University Press.

Cabani, S., Gianni, P., Mollica, V., & Lepori, L. (1981). Group contributions to the thermodynamic properties of non-ionic organic solutes in dilute aqueous solution. *Journal of Solution Chemistry*, 10(8), 563–595.

Carareto, N. D. D., Monteiro Filho, E. S., Pessôa Filho, P. A., & Meirelles, A. J. A. (2010). Water activity of aqueous solutions of ethylene oxide-propylene oxide block copolymers and maltodextrins. *Brazilian Journal of Chemical Engineering*, 27, 173–181.

Caurie, M. (2005). Water activity of multicomponent mixture of solutes and nonsolutes. *International Journal of Food Science and Technology*, 40(3), 295–303.

Chitra, R., & Smith, P. E. (2002). Molecular association in solution: A Kirkwood-Buff analysis of sodium chloride, ammonium sulfate, guanidinium chloride, urea, and 2,2,2-trifluoroethanol in water. *Journal of Physical Chemistry B*, 106(6), 1491–1500.

Dutkiewicz, E., & Jakubowska, A. (2002). Water activity in aqueous solutions of homogeneous electrolytes: The effect of ions on the structure of water. ChemPhysChem, 3(2), 221–224.

- Frank, H. S., & Evans, M. W. (1945). Free volume and entropy in condensed systems III. Entropy in binary liquid mixtures; partial molal entropy in dilute solutions; structure and thermodynamics in aqueous electrolytes. *The Journal of Chemical Physics*, 13(11), 507–532.
- Frank, H. S., & Franks, F. (1968). Structural approach to solvent power of water for hydrocarbons; urea as a structure breaker. *Journal of Chemical Physics*, 48(10). 4746
- Frosch, M., Bilde, M., & Nielsen, O. F. (2010). From water clustering to osmotic coefficients. *Journal of Physical Chemistry A*, 114(44), 11933–11942.
- Funke, H., Wetzel, M., & Heintz, A. (1989). New applications of the ERAS model. Thermodynamics of amine + alkane and alcohol + amine mixtures. *Pure and Applied Chemistry*, *61*(8), 1429–1439.
- Fysun, O., Stoeckel, M., Thienel, K., Waschle, F., Palzer, S., & Hinrichs, J. (2015). Prediction of water activity in aqueous polyol solutions. *Chemie Ingenieur Technik*, 87(10), 1327–1333.
- Gharsallaoui, A., Rogé, B., Génotelle, J., & Mathlouthi, M. (2008). Relationships between hydration number, water activity and density of aqueous sugar solutions. *Food Chemistry*, 106(4), 1443–1453.
- Guggenheim, E. A. (1952). Mixtures; the theory of the equilibrium properties of some simple classes of mixtures, solutions and alloys. Oxford: Clarendon Press.
- Guine, R., Almeida, C., Correia, P., & Mendes, M. (2015). Modelling the influence of origin, packing and storage on water activity, colour and texture of almonds, hazelnuts and walnuts using artificial neural networks. *Food and Bioprocess Technology*, 8(5), 1113–1125.
- Kirkwood, J., & Buff, F. (1951). The statistical mechanical theory of solutions. I. Journal of Chemical Physics, 19(6), 774–777.
- Labuza, T., & Rahman, M. S. (2007). Water activity and food preservation. In Handbook of food preservation, pp. 447–476). CRC Press.
- Miyawaki, O., Saito, A., Matsuo, T., & Nakamura, K. (1997). Activity and activity coefficient of water in aqueous solutions and their relationships with solution structure parameters. *Bioscience, Biotechnology and Biochemistry*, 61(3), 466–469.
- Norrish, R. S. (1966). An equation for the activity coefficients and equilibrium relative humidities of water in confectionery syrups. *International Journal of Food Science & Technology*, 1(1), 25–39.
- Rahman, S. (1995). Water activity and sorption properties in foods. In *Food properties handbook* (pp. 1–83). Boca Racon, FL: CRC Press.
- Sato, Y., & Miyawaki, O. (2008). Analysis of intermolecular interaction among pectin molecules in aqueous sugar solutions. Food Science and Technology Research, 14 (3), 232–238.
- Scatchard, G. (1921a). The hydration of sucrose in water solution as calculated from vapor-pressure measurements. *Journal of the American Chemical Society*, 43(11), 2406–2418.
- Scatchard, G. (1921b). The speed of reaction in concentrated solutions and the mechanism of the inversion of sucrose. *Journal of the American Chemical Society*, 43(11), 2387–2406.

- Schönert, H. (1986a). The thermodynamic model of stepwise hydration of hydrophilic solutes in aqueous solutions: I. General considerations. *Zeitschrift fur Physikalische Chemie*, 150(2), 163–179.
- Schönert, H. (1986b). The thermodynamic model of stepwise hydration of hydrophilic solutes in aqueous solutions ii. Binary nonelectrolyte solutions. *Zeitschrift fur Physikalische Chemie*, 150(2), 181–199.
- Scott, W. J. (1953). Water relations of Staphylococcus-aureus at 30 degrees C. Australian Journal of Biological Sciences, 6(4), 549–564.
- Scott, W. J. (1957). Water relations of food spoilage microorganisms. *Advances in food research* (Vol. 7, pp. 83–127).
- Shimizu, S. (2004). Estimating hydration changes upon biomolecular reactions from osmotic stress, high pressure, and preferential hydration experiments. *Proceedings of the National Academy of Sciences of the United States of America*, 101(5), 1195–1199.
- Shimizu, S. (2013). Sucrose-water mixture: From thermodynamics to solution structure. *Chemical Physics Letters*, 582, 129–133.
- Shimizu, S., & Matubayasi, N. (2014a). Gelation: The role of sugars and polyols on gelatin and agarose. *Journal of Physical Chemistry B*, 118(46), 13210–13216.
- Shimizu, S., & Matubayasi, N. (2014b). Preferential solvation: Dividing surface vs excess numbers. *Journal of Physical Chemistry B*, 118(14), 3922–3930.
- Shimizu, S., Stenner, R., & Matubayasi, N. (2017). Gastrophysics: Statistical thermodynamics of biomolecular denaturation and gelation from the Kirkwood-Buff theory towards the understanding of tofu. *Food Hydrocolloids*, 62, 128–139.
- Slade, L., & Levine, H. (1991). Beyond water activity: Recent advances based on an alternative approach to the assessment of food quality and safety. *Critical Reviews in Food Science and Nutrition*, 30(2–3), 115–360.
- Sone, H., Omote, C., & Miyawaki, O. (2015). Effect of intermolecular interactions on water activity of multicomponent aqueous solutions. *Japan Journal of Food Engineering*, 16(1), 55–59.
- Starzak, M., & Mathlouthi, M. (2006). Temperature dependence of water activity in aqueous solutions of sucrose. *Food Chemistry*, *96*(3), 346–370.
- Starzak, M., Peacock, S. D., & Mathlouthi, M. (2000). Hydration number and water activity models for the sucrose-water system: A critical review. *Critical Reviews* in Food Science and Nutrition, 40(4), 327–367.
- Stokes, R. H., & Robinson, R. A. (1966). Interactions in aqueous nonelectrolyte solutions. I. Solute-solvent equilibria. *Journal of Physical Chemistry*, 70(7), 2126–2131
- Taoukis, P. S., & Richardson, M. (2007). Principles of intermediate-moisture foods and related technology. In Water activity in foods (pp. 273-312). Blackwell Publishing Ltd..
- VanHook, A. (1987). The thermodynamic activity of concentrated sugar solutions. *Zuckerind*, 112, 597–600.