

This is a repository copy of Agricultural Waste Biomass Energy Potential In Pakistan.

White Rose Research Online URL for this paper: http://eprints.whiterose.ac.uk/98565/

Version: Accepted Version

Proceedings Paper:

Saeed, MA, Irshad, A, Sattar, H et al. (3 more authors) (2015) Agricultural Waste Biomass Energy Potential In Pakistan. In: Proceedings of the International Conference held in Shanghai, P.R. China. International Bioenergy (Shanghai) Exhibition and Asian Bioenergy Conference, 21-23 Oct 2015, Shanghai, P.R. China. . ISBN 9788889407134

https://doi.org/10.5071/IBSCE2015-1CO.1.2

Reuse

Unless indicated otherwise, fulltext items are protected by copyright with all rights reserved. The copyright exception in section 29 of the Copyright, Designs and Patents Act 1988 allows the making of a single copy solely for the purpose of non-commercial research or private study within the limits of fair dealing. The publisher or other rights-holder may allow further reproduction and re-use of this version - refer to the White Rose Research Online record for this item. Where records identify the publisher as the copyright holder, users can verify any specific terms of use on the publisher's website.

Takedown

If you consider content in White Rose Research Online to be in breach of UK law, please notify us by emailing eprints@whiterose.ac.uk including the URL of the record and the reason for the withdrawal request.



eprints@whiterose.ac.uk https://eprints.whiterose.ac.uk/

AGRICULTURAL WASTE BIOMASS ENERGY POTENTIAL IN PAKISTAN

Saeed M.A^{a,b}, Irshad A^{a,b}, Sattar, H.^c, Andrews G.E^a, Phylaktou H.N^a & Gibbs B.M^a

^a Energy Research Institute, School of Chemical and Process Engineering, University of Leeds, LS2 9JT, Leeds, UK
 ^b Department of Chemical and Polymer Eng., Univ. of Eng. and Tech., Lahore (Faisalabad Campus), Pakistan

^c Institute of Chemical Engineering and Technology, University of the Punjab, Pakistan

ABSTRACT: Pakistan has a major electricity supply problem with urban areas having a very intermittent supply of electricity. The supply gap at periods of high demand is 6 GW. Pakistan has a large agricultural economic sector and produces a substantial amount of waste material that has little current economic use. This work shows that these agricultural wastes are a significant energy resource that could be used to generate electricity using relatively small biomass generator sets that could take all the waste biomass from the surrounding agricultural area. Pakistan currently imports most of the oil used for electricity generation. The cost of this result in high cost electricity and it is shown that bio-electricity could be generated competitively in Pakistan. It was estimated, based on 30% thermal efficiency of electricity requirements of Pakistan. For this to come from agricultural wastes in farmland, transport costs would have to be minimised. It is proposed that a series of about 10MWe plants should be established (which are commercially available) with all farms in about a 10km radius delivering their agricultural solid waste to the plant at the farmers cost with direct payment by the power generator.

Keywords: Agricultural residues, Renewable energies, biofuel

1 INTRODUCTION

The current total population of Pakistan is about 190 million, with an annual growth of 1.9%. It is much larger than any individual European country. Pakistan currently faces a crisis of electrical energy supply with demand outstripping supply and frequent power cuts. Pakistan has over 30% of its 55 million population with no access to electricity [3]. The summer monsoon season has the peak electricity demand [4], due to the extensive use of air conditioning.

People in urban areas are facing 6-12 hours loadshedding whereas in the rural areas, it is worse. According to official statistics there is no electricity shortage, as the total production potential of energy in Pakistan was 94.65 billion KWh in 2014 utilizing all the available sources, whereas the energy consumption was 70.1 billion KWh [5]. However, this electricity consumption is that paid for and is not the real used of electricity. In reality at times of peak demand there is insufficient supply of electricity.

The trend in supply and demand for electricity in Pakistan is shown in Fig. 1 for 2008 - 2015 [6]. Every year in Fig. 1 there was an electricity delivery shortfall and this has got worse in recent years. The production of electricity has increased since 2008 in every year but the demand is increasing faster [6]. The shortfall of electricity was 6 GW in 2012 and ranged from 4 to 6 GW between 2008 and 2015. The main reason for this shortfall in electricity is the line losses and electricity theft. Also 45% of the total electricity generated is wasted as revealed by the water and power ministry [6]. Fig. 2 is an example of the electricity theft in Pakistan, where there is no control of connections to the grid distribution of electricity. However, the new Government of Pakistan has taken actions against this and a task force is tackling this.

Pakistan has reduced its demand for imported oil for transportation by utilizing compressed natural gas as fuel for road transport vehicles [7]. Pakistan generation of electricity is currently dominated by hydro, oil and natural gas [8]. The electricity supply shortfall is worst in winter when hydro plants start losing capacity due to the freezing temperature of hydro reservoirs. This leads to a

demand for more electricity from gas plants to balance the gap between supply and demand. In summer the high consumption of electricity due to the use of air conditioners in the hot humid climate, compels the government to import large amounts of furnace oil for the diesel electric power generation. This cost is not affordable for the Government and the import cost of the furnace oil destabilizes the economy. Industrial investors are not willing to invest in factories in Pakistan as the electric power supply cannot be guaranteed. About 60 to 70% of the local textile industry has shifted to China, Bangladesh and India [9].

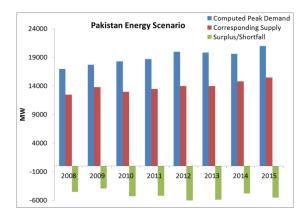


Figure 1: Pakistan yearly energy scenario [6, 10]



Figure 2: An example of distribution losses due to electricity theft in Pakistan

2 GHG EMISSIONS FROM ELECTRICITY GENERATION

2.1 Fossil fuels

The major source of greenhouse gases in Pakistan is from the combustion of fossil fuels in electricity generation power plants and road vehicles, 151.6 MMT in 2010 [11]. The major component of GHG's was carbon dioxide [12]. Fig. 3 shows the fuel sources of electric power in Pakistan in 2011. Expensive fuel oil accounts for 35% of electricity generation [10]. The other major fuels are gas, hydro and nuclear. There is currently no use of biomass to generate electricity and negligible use of coal. During 2011-2012, 19.2 million metric tons of petroleum products of worth US \$ 15.2 billion were imported, 40 % of which was used for the generation of electricity [13]. Little attention has been given to the renewable electricity options, including the use of biomass. As the limited fossil fuels reserves start to be depleted [14] and no new reserves of fossil fuels have been discovered, the Government of Pakistan is now showing an interest in the renewable energy options and especially bio based energy options.

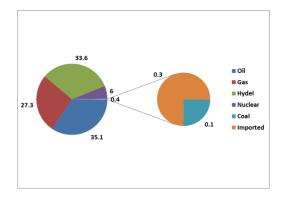


Figure 3: Fuel sources of electricity generation in Pakistan in 2011 [8].

2.2 Renewable Energy in Pakistan

The current status of fossil fuel in Pakistan is shown in Table I. More than half of the proven reserves have been consumed. The limited reserves of oil and natural gas force Pakistan to seriously consider renewable sources of energy. Farooq and Kumar [15] assessed the potential of renewable source of energy for Pakistan. They studied the current and the future potential of solar, wind, small hydro and biomass. The statistics of each

Table I: Fossil fuels reserves statistics in Pakistan

	Oil	Natural Gas	Coal		
	Million Tonnes of Oi Equivalent 'MTOE'				
Resource potential	3622	6849	78450		
Proven recoverable reserves	130	1067	845		
Cumulative production so far	88	568	89		
Remaining recoverable reserves	41	499	797		
Annual Production	3.3	29.3	1.6		
Reserve to Production ratio (# of years)	12	17	528		

renewable source was estimated and calculations for generation of electricity generation potential were carried out. The total technical potential of solar based electricity was estimated to be 358 TWh in 2010 with a projected potential of 708 TWh for 2050. Clearly Solar is a renewable energy source that should be developed in Pakistan, but there is currently no infrastructure to install solar panels and no government subsidy to do so. Wind energy potential is mainly in the southern coastal areas of Pakistan and Farooq and Kumar [15] estimated the potential wind electrical power generation to be 34 TWh per year. The total potential of small hydroelectricity was identified to be 3 GW.

Farooq and Kumar [15] estimated the total potential of bio based electricity generation to be 20.3 TWh for 2010 and the projected potential for 2050 was 55.6 TWh. They used an assumed thermal efficiency of the biomass electricity plants to be 30%, which is conservative but realistic for small scale plant. A 30% thermal efficiency of small scale biomass steam generation electricity generating plant has also been assumed in the present work. However, it is shown in the present work that Farooq and Kumar [15] underestimated the current potential of biomass electricity in Pakistan. Biomass energy was rated by Farooq and Kumar [15] at the top of the list of the various renewable energy technologies for the generation of electricity and we agree with this.

If all of these renewable fuels were utilized then the current reliance on fossil fuels could be minimized [15]. The Government of Pakistan has taken steps towards liquid biofuel utilization in transport fuels by approved a policy to have the minimum 5% by volume of biodiesel in diesel and targeted this to increase to 10% in 2025 [16]. This is essentially the European policy with the implementation date for 10% biofuels five years later than Europe. However, there is currently no policy on the encouragement of biomass for electric power generation.

Among the various renewable energy sources, bio based energy is attractive for Pakistan, as substantial agricultural biomass residues are generated each year and their disposal is already a problem [17, 18]. The size of these residues is estimated in the present work based on the published yields of food crops. Renewable biomass is a very important alternative source of energy contributing 10-14 % of the energy needs of world today [19]. Pakistan is a major agricultural country with multiple crops produced every year as a result of its favorable climate. More than 70% of the population of Pakistan live in rural areas and are farmers [20]. Urban areas of Pakistan generate ~20 MT/yr of solid wastes, ~82.12 MT/yr of crop residue and over 365 MT/yr of animal manure [21].

Agriculture is the mainstay of Pakistan's economy. It accounts for 24% of the GDP and employs 48.4% of the total labour force. Agriculture contributes to growth as a supplier of raw materials to industry as well as a market for industrial products and also contributes 60% to Pakistan's export earnings [22].

Pakistan is in a geographic location that has all the climates. The cool dry winter season is from December to February and from March to May, there is a warm spring, then from mid-May to November is summer and the monsoon season [23]. There are two principal crop seasons in Pakistan namely "Kharif", with sowing beginning in April and harvest between October and December and "Rabi" beginning in October-December and ending in April-May. Rice, sugar cane, cotton, maize

and millet are Kharif crops, while wheat, gram, tobacco, rapeseed, barley and mustard are Rabi crops.

2.3 Previous Estimates of Biomass Energy Potential in Pakistan

Amur and Bhattacharya [24] estimated biomass and their residues for various applications in Pakistan. The major application of biomass is in the household sector which is 86% of total biomass energy. The traditional cooking stoves employed in rural areas of Pakistan are currently the major end users of biomass energy and utilizes 80% of current bioenergy. About 64% of the population in Pakistan is utilizing biomass for cooking [3]. In proposing an increased use of agricultural waste biomass for electric power generation in this paper, we are referring to agricultural wastes that are not currently used for domestic cooking.

Mirza et al. [25] surveyed the potential of biomass to contribute to Pakistan's energy needs and concluded that biomass was a potential source of significant energy in Pakistan. They advocated that biomass based energy could be made more efficient using advanced cogeneration (power and heat) technology. However, as Pakistan has a negligible building heating requirement and a significant building cooling requirement, the advocacy of CHP is inappropriate as it needs a heating load greater than the electric power demand in order to achieve the best overall thermal efficiencies of around 80%.

Mirza et al. [25] advocated that municipal solid waste and animal dung could be utilized in electric power generation. The use of municipal waste for power generation is established technology, but needs capital investment to build the plants and reduce waste going to landfill. However, animal dung is a dispersed source of fuel and needs collecting by farmers. The transport cost to distance large power generation plants is not realistic and hence it has the same issues as the utilization of agricultural wastes that are discussed in this work. Plants that can burn agricultural waste biomass can also burn dried animal dung. It will be shown in this work that agricultural waste biomass and waste wood biomass in Pakistan are a much greater resource than those discussed by Mirza et al. [25].

Bhutto et al. [26] demonstrated biomass as a major renewable source of energy, with some issues in implementing, as it has a lower calorific value with slow burning compared to coal or hydrocarbon fuels. They presented biomass statistics and the scope of contribution to energy output. The possible transportation means for the biomass were elaborated. The potential energy conversion of these biomasses was estimated using assumed electric power conversion efficiencies, depending on the type of biomass and the route/technology used.

The existing and future projects of the generation of biogas from the animal dung were discussed by Bhutto et al. [26]. Although biogas can be generated by anaerobic digestion from animal waste, it is a very high capital cost intensive solution to the energy crisis. Current costs are approximately £5B per GW of generating capacity, roughly the same as offshore wind generation costs. Also the process costs more for small scale of the plant and for a 100 cow farm is about £100K for 10 kW electric, which is roughly 10 times the current cost of solar electric energy. Advocating expensive solutions to the Pakistan energy problem is not helpful. The direct burning of biomass to generate steam and then electricity in small scale powerplant, which is advocated in the present work is considered to be a lower cost option, that would nevertheless require Government funding to make the local generation of electricity strategy, that is advocated, work in a large number of areas.

Currently there is little industrial application of biomass. The purpose of this work is to demonstrate that the potential for biomass electricity in Pakistan is greater than has been estimated in previous publications. It is advocated that biomass generation of electricity should be adopted as a major part of the Government of Pakistan's renewable energy policy.

2.4 Advantages and Disadvantages of biofuel

Biofuel has following advantages such as;

- It is renewable
- Environmental friendly
- Biomass production and consumption follow the cyclic process so the net effect of carbon dioxide generation is negligible.
- Can be substituted with coal in existing power plants.
- Economically feasible.

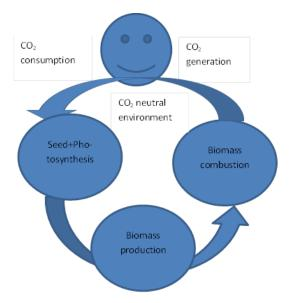


Figure 4: Carbon cycle for biomass

Fig. 4 shows the cyclic process of CO₂ absorption during the growth of plants and trees and the release of this CO₂ when it is burned. Biomass in the presence of sunlight absorbs carbon dioxide and water for their growth (photosynthesis process) and in the combustion phase, this stored sunlight energy and absorbed Carbon dioxide is a carbon neutral cycle and thus biomass combustion for energy generation is deemed to be carbon neutral and biomass is treated as a renewable fuel for GHG audit purposes. In practice energy is used by farmers in planting and harvesting crops and so the process is not strictly carbon neutral and auditing this upstream CO₂ leads to figures on the sustainability of biomass or the efficiency of the CO₂ reduction. The EU and USA have drawn up sustainability criteria for biomass and any biomass used for power generation has to meet the approved sustainability criteria. Similar procedures would have to be adopted in Pakistan to ensure that the production of biomass was sustainable.

The main drawback of biomasses is its handling as it is a low bulk density fuel with a high moisture content [27]. The long distant transport of these biofuels requires large volumes and hence high cost as the bulk density is low and hence for a given energy content occupies a larger volume than coal. The higher moisture content makes shipping and road transport expensive, as essentially water is being transported which leads to poor transport economics. Also the biomass materials are very reactive and need careful attention in handling, storing, conveying, milling and combustion. Fire and explosion hazards in biomass storage, transport and utilization is a significant hazard and there have been many fires and explosions on biomass plant [28-33].

2.5 Techniques to improve biofuels for its exploitation

2.5.1 Use of Raw Biomass

Raw biomass dried by solar energy is the most cost effective use of biomass. Raw biomass such as logs or bales of agricultural waste is normally burnt in stoker fired moving grate combustion systems with two stage combustion using under fired for the gasification first stage and overfired air for combustion of the hydrogen, CO and hydrocarbons from the gasification stage. This process is economically feasible, as it has the minimum biomass pretreatment costs, if the source of the biomass is close to that of the power plant, which is the scenario we are advocating for Pakistan. The key factor in the biomass fuel composition is the quality of the solar drying or the water content of the biomass and the ash content of the biomass, which will be discussed later. Wood is normally low in ash (<1%) and agricultural waste materials are normally high in ash (6% can be typical). Water and ash content of biomass on a mass basis directly reduces the fuel calorific value on an as received basis. Ash can be reduced by water washing the biomass and this would be advocated for all agricultural waste biomass [34].

Where the biomass power station is remote from the source of the biomass, as it is in most UK applications of biomass for electric power generation, then the issue of the transport costs of the biomass is critical in the costs. Transporting raw biomass with relatively high water content, high ash content (for agricultural biomass) and low bulk density would be prohibitively expensive. To overcome this problem biomass is washed to reduce ash, dried using external heat and densified by being formed into pellets [35].

2.5.2 Densification

There are two types of densification available: simple compression of dried biomass into briquettes, as available in China, and pulverisation of the biomass into a powder which is dried and then compressed into pellets [36, 37]. The compact shape of pellet or briquetted biomass enables more biomass to be stored in a fixed volume and hence increase the energy density of the transport costs. As pellets are pre-pulverised at source and only need to be broken up in the coal mills, they are the preference for large scale use in pulverized coal power stations as is currently done in the UK. However, for smaller power generation steam cycles using briquettes of dried compressed biomass is more practical.

2.5.3 Fouling issues of biofuels

Biomass based on wood is generally low in ash, but

Table 2: Water	and Ash Content of a Range of Biomass
[28, 31,	38]

Biomass	H ₂ O (%)	Ash (%)	CV (MJ/kg)
Rice Husk	7.7	17.9	15.2
Rice Husk <63µm	6.56	31.2	14
Bagasse	7.2	20.1	15.6
Bagasse (<63µm)	6.85	23.4	15.05
Wheat Straw	6.8	22.8	14.5
Wheat Straw <63µm	3.98	49.2	13.93
Lycopodium	1.6	4.1	29.6
Corn flour	11.6	3.8	16.4
Walnut Shells	4.95	6.3	18.75
Pistachio nut shells	2.7	8.3	17.8
Pine wood	4.27	4.4	19.2

biomass based on agricultural wastes, as advocated in this work have variable ash content. Ash is a problem in that it reduces the CV per kg of biomass. However, its main problem is the ash consists of various metals such as potassium, iron, magnesium, manganese, sodium etc. and this creates boiler fouling and corrosion problems.

Some typical biomass ash and water contents from the work of the authors are shown in Table 2. Some of the agricultural waste samples are very high in ash and this would have to be reduced by a pretreatment water washing process, which will increase the cost. Table 2 shows a feature of biomass ash that has not been reported before and this is that milling of the biomass into a finer powder <63 μ m, concentrates the ash in the finer fraction.

The alkaline earth metals are released from the soil into the biomass in the growing process and potassium is one of the key ingredients in agricultural waste ash. For the utilization of agricultural waste biomass for power generation, washing is applied to reduce these alkali metals. Washing by water or acid leaching techniques are the most effective in controlling the alkali metals release from biomass [34]. Simple water leaching can reduce alkali metals of up to 70-80% [34].

2.5.4 Torrefaction of Biomass

Torrefaction is a pretreatment process of biomass that is carried out by heating the biomasses in the absence of air or in an inert environment at a temperature in the region of 200-300°C for 20 minutes. The resultant process gives a very dry biomass and drives off some volatiles [39], that may be used for the heating requirements of the process. The main effect is to destroy the fibrous nature of woody biomass and makes the fibres brittle. The material is more easily pulverized in coal mills at power plants. A further benefit of torrefaction is to enhance the calorific value and to reduce the moisture contents. This extensive pretreatment of biomass can lead to better boiler performance and hence to a higher thermal efficiency of the power generation plant. However, initially it will be considered to be a process too expensive for biomass utilization in Pakistan. It may need to be considered if the combustion of raw biomass proves to be too problematic in poor thermal efficiency in the steam generator.

Name of the crop	Annual produc- tion 1000 MT*	Type of residue	Crop to residue ratio residue /kg crop	Total residue 1000 MT	Energy Potent- ial MTOE **
		Husks	0.2 ⁽³⁾	1232	0.529
Rice	6160 ¹	Stalks	$1.5^{(3)}$	9241	3.973
Rice	0100	Straw	$1.5^{(3)}$	9241 9241	3.973
		Boll		9241	5.915
Cotton lint		shell	$1.1^{(3)}$	7266	3.124
and cotton	6605 ¹	Husk	$1.1^{(3)}$	7266	3.124
seed		Stalks	3.8 ⁽³⁾	25100	10.791
		Pod	0.3(3)	7564	3.252
Wheat	$25,214^{1}$	Stalks	$1.5^{(3)}$	37820	16.260
			1.5	37820	10.200
		Bagass	0.33(3)	18252	7.847
Sugar cane	55,3091	e Top and leaves	0.05 ⁽³⁾	2766	1.189
		Cobs	0.3(3)	1281	0.551
Maize/Corn	4270.9^{1}		$2^{(3)}$		
		Stalks		8542	3.672
	20.41	Cobs	$0.33^{(3)}$	100	0.043
Millet	304 ¹	Husks	$0.3^{(3)}$	91	0.039
	51 0	Stalks	$2^{(3)}$	607	0.261
Barley	71.2 ¹	Stalks	1.3(3)	93	0.040
Dry chilly	203 ¹	Stalks	1.5(3)	304	0.131
Walnuts	10.4 ¹	Shells	0.5 ^(E)	5.2	0.002
Pistachio nuts	0.7^{1}	Shells	0.5 ^(E)	0.4	0.0002
Pine nuts	21 ²	Cone	50 ⁽⁴⁾	1050	0.451
Plile lluts	21	Shells	0.3 ^(E)	6.3	0.003
Peanuts	87.9 ¹	Shells	0.3 ^(E)	26.4	0.011
Coconut	10.1 ¹	Shells	0.5 ^(E)	5.1	0.002
Castor oil seed	41	Residue after oil extracti on	0.55 ^(E)	2.2	0.001
Peaches and nectarines	54.4 ¹	Pit	0.5 ^(E)	27.2	0.012
Papayas	7.8 ¹	Seeds	0.2 ^(E)	1.6	0.001
Plums and sloes	54.5 ¹	Pit	0.3 ^(E)	16.4	0.007
Rape seed	195 ¹	Residue after oil extracti on	0.5 ^(E)	97.4	0.042
Sun flower seed	404 ¹	Residue after oil extracti on	0.5 ^(E)	202.2	0.087
Total					59.42
Biomass energ	gy conversion	n efficiencie	es ⁽⁵⁾		20%
Transmission					20%
Total energy a	wailable				9.51
Energy consu	mption per ye	ear (6)			6.37
Total energy			lection of r	esidues -	

Table 3: Summary of Agricultural Waste Resources inPakistan (Updated from [26, 40])

Total energy available from a year collection of residues = 1.5 years

(1) [41], (2) [42], (3) [40], (4) [43], (5) [44] (6) [45], (E) Estimated this work

* Annual production data for the year 2012- except for pine nut shells where 1994 data is used

** 1 MTOE = 11.6 TWh [46]

3. BIOMASS ENERGY RESEOURCES IN PAKISTAN

3.1 Distribution and share of biomass materials

Fig. 5 shows the major uses of the 80M ha of land in Pakistan [47]. 44M ha is identified agricultural land, but there is a large proportion (>40%) of range land, which has potential for an expansion of this sector, particularly as grazing land.

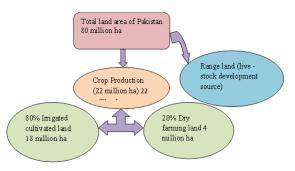


Figure 5: Pakistan land distribution [47]

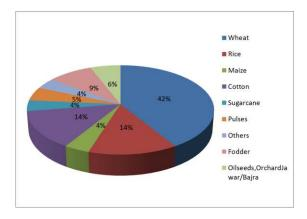


Figure 6: Percentage of crop area under various crops [48]

Fig. 6 classifies the proportion of different crops in Pakistan [48]. Five major crops: wheat, cotton, sugar cane, rice and maize account for about 87% of fertilizer consumption [47]. Wheat accounts for about 45% of fertilizer use followed by cotton with a share of 23%. Sugar cane is the third crop; nutrient use per ha is highest for this crop.

4 YEARLY GROWTH OF CROPS AND THE ELECTRICITY GENERATION POTENTIAL

4.1 Agricultural Waste Crop Residues Potential for

Electricity Generation

The statistics for growth of biomass can be explained on the basis of three main terms: the area available, the production and the crop yield [49]. Crop area is the surface of land on which a crop is grown. In general, the area measured for cadastral purposes includes, in addition to the area cultivated, headlands, ditches and other noncultivated areas may give additional crop growing areas. Crop production is obtained by multiplying the average yield per unit of area by the corresponding crop area harvested.

Crop yield is the measurement of the amount of a

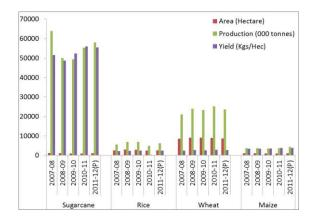


Figure 7: Production trends of major crops in Pakistan [50]

Crop that was harvested per unit of land area. This measurement is often used for a cereal, grain or legume and is normally measured in metric tons per hectare (or kilograms per hectare). Crop yield can also refer to the actual seed generation from the plant. For example, a grain of wheat yielding three new grains of wheat would have a crop yield of 1:3. It is also referred to as "agricultural output".

The production of most of the crops in Pakistan with their respective residues and their energy potential is summarised in Table 3, which is based on the present work and previous estimates [24, 38]. Energy potential is calculated assuming heat capacity of 18MJ/kg for all the biomass and assuming a very poor thermal efficiency of the power generation plant of 20%. It can be seen in Table 3 that if Pakistan collects all the residues for a year, these are alone sufficient to fulfil the requirements for energy production for up to 1.5 years (this calculation assumes 100% collection efficiency).

Table 3 shows that the most import agricultural waste crops in Pakistan for power generation are rice, cotton, wheat, sugar cane and maize. However, the other smaller amounts such as nut shells are significant as the process of collection of this biomass is already organised for the production of nuts. Thus the nut shells are all in one place and could be used for power generation there. Nut shells pulverise in a sumilar way to coal as they are brittle and Sattar et al. [31]has shown that they are quite reactive and will propagate flames.

Memon et al (2006) estimated the energy potential crop residues as shown in Table 4. This shows that that if Pakistan utilised its agricultrual crop wastes could produce all its electricity from biomass.

Tables 3 shows that four of the main crops which are abundantly grown in Pakistan are sugarcane, wheat, rice and maize [5, 50]. Fig. 7 shows the trends in production of these four main crops in Pakistan from 2007 to 2012. The residues obtained from these major crops are enormous, as shown in Tables 3 and 5, but are currently wasted. Utilization of these residues for biomass energy is a valuable potential source of renewable electricity.

Fig. 7 shows that sugarcane is a major crop in Pakistan and has the greatest yield per hectare. During

2010-11, the area under sugarcane cultivation was 1,029,000 hectares which is 4% of the total cropped area. Sugar cane waste, which constitutes 10% of the sugarcane, is currently burned in the fields. During 2010-11, around 64 MMT of sugarcane was grown in Pakistan, which resulted in biomass waste generation of

Table 4: Projection of energy potential crop residues in Pakistan. [51]

Year	Total Energy Projections (MTOE = 11.6 TWh)
2005	35.5
2010	38.2
2015	41.1
2020	44.3
2025	47.7
2030	51.5

around 6 MMT. The bioenergy potential of cane waste is around 9.5 TWh per year [52].

For each 10 tonnes of sugarcane crushed, a sugar factory produces nearly 3 tonnes of wet bagasse [20]. Since bagasse is a by-product of the cane sugar industry, the quantity of production in each country is in line with the quantity of sugarcane produced [53]. There are more than 70 sugar producing factories in Pakistan that are generating million tonnes of bagasse and should be the basis of electric power generation from this waste [54]. Utilization of bagasse in cogeneration could enable sugar mills to provide 700 MW surplus power to the national grid [55]. The potential annual electricity production from bagasse has been estimated to be 5700 GWh [56].

Table 5 shows different biomass crop residues production for Pakistan in the year 2010-2011 that were calculated from the production mass of the food part of the crops [50] and using crop to residue ratios [26]. The residues of biomass were conservatively assumed to be collected with a 35% collection efficiency [15]. Table 5 shows that the total energy that could be produced from these four biomass samples in Pakistan with 30% electrical generator efficiency was 40 TWh/y and this is 56% of the demand for electricity in Pakistan.

4.2 Woody (forestry) biomass energy resource

The forest area of Pakistan has been estimated by the Food and Agricultural Organization of United Nations (FAO) in 2010 as 16,870 km² which is 2.19 % of the total land area (770,880 km²) of Pakistan. Other wooded land estimated by FAO was 14,550 km², which is 1.88 % of the total land area of Pakistan [57]. The forest area of Pakistan includes coniferous and non-coniferous forests while scrub forests fall in the category of other wooded Linear plantations, farmland land. trees and miscellaneous plantations are categorized as other land which contributes further 1% to the total land area of Pakistan. The contribution of total tree area towards the total land area of Pakistan is 5.1 %. Categories of forests and the total tree area of Pakistan are provided in Table 6.

4.2.1 Sustainability and tree rotation period for forests in Pakistan

The rotation period of an even age stand of tree is the period between the plantation and a time when that stand becomes ready to be cut. This period, usually called the "optimum" rotation period, becomes important when a forester tries to determine the most beneficial harvest conditions. The rotation period is usually reached when a stand is economically mature or growing beyond natural maturity.

The Pakistan Forest Institute in Peshawar has undertaken a study on the rotation and economic

Table 5:	Yearly Energy	y yield from f	our major cro	p residues
----------	---------------	----------------	---------------	------------

Major Crops	Crops Production (x10 ³) 'tonnes'	Crop wastes	Residue to Crop ratio	Residue Production (x10 ³) 'tonnes'	Collection (x10 ³) 'tonnes'	Calorific Value 'MJ/Kg'	Heat Content (x10 ⁶) 'GJ'
		Husks	0.2	964.7	337.63	15.16	5.12
Rice	4823.3	Stalks	1.5	7234.95	2532.23	10.05	25.4
		Straw	1.5	7234.95	2532.23	10.05	25.4
Wheat	25213.8	Pod	0.3	7564.14	2647.45	14.49	38.4
wneat	25215.8	Stalks	1.5	37820.7	13237.2	16.5	218.4
Sugar-cane	55308.5	Bagasse	0.33	18251.8	6388.13	15.63	99.8
		Top and Leaves	0.05	2765.4	967.9	18.4	17.8
Maize/Corn	3706.9	Cobs	0.3	1112.0	389.22	16.12	6.3
		Stalks	2	7413.8	2594.83	14.65	38
	Total heat con	tents of the f	our major bi	omass residues	'GJ/y'		4.7x10 ⁸
		Total energ	y obtained 7	ſWh/y			1300
		With 30%	Efficiency T	Wh/y			40
	Total averag	e requiremer	nt in Pakista	n in 2014 TWh/y	y [5]		70

Almost 56% of the annual demand for electricity can be met by the utilisation of agricultural waste in Pakistan for an electrical generator steam turbine thermal efficiency of 30%.

Table 6: Yearly energy potential from the forests and wood lands of Pakistan

Ca	ategory	Area km ²	Growing Stock m ³ /km ²	Growing Stock (x10 ⁶) m ³	Growi- ng Stock (x10 ⁹) kg	Annual cutting rate %	Annual cutting rate of total growing stock (x10 ⁹) kg/y	
Conife	rous Forests	11,110	12380	137.5	96.3	2	1.93	
Non-	Riverain forest, Mangrove forest	2,360	3900	9.2	6.4	2	0.13	
Coniferous forest	Irrigated Plantations	3,400	3900	13.3	9.3	6.5	0.60	
Other wood land (Scrub Forest)		14,550	3900	56.7	39.7	2	0.79	
Other land (Linear plantations, Farmlands, misc. Plantations)		7,980	-	97.0	67.9	6.5	4.4	
1	Total 39,400 314 220						7.87	
	Heating value of green wood with moisture contents 50% 'MJ/kg' [58]							
	74.74 x10 ⁶							
	2.08 x10 ⁴							
	6650							
	Total average	e requireme	ent in Pakistan	in 2014 'GWh	/y' [5]		$7.0x10^4$	
	Contribution of	wood tow	ards annual co	nsumption of el	lectricity		9.5 %	

Crops	Seeds Production	Oil production	Seed waste	Residue type	Residue Production	Calorific Value	HEAT (x10 ⁶) MJ	
	(x10 ⁶) kg	(x10 ⁶) kg	(x10 ⁶) kg		(x10 ⁶) kg	'MJ/Kg'		
0 "	3592	431	3161	Cake	1006	20.8	20920.64	
Cottonseed	5572	101	5101	Hull	2155	17.5	37716.00	
Rapeseed / Mustard	218	68	150	Cake	150	20	3000.00	
Sunflower	265	101	164	Cake	131	15.8	2072.96	
Sunnower		101		Hull	33	17.6	577.28	
Canola	16	6	10		10	23.6	236.00	
Total heat contents of the r oilseed residues 'GJ/y'								
Total energy obtained 'GWh/y'								
With 32% efficiency 'GWh/y'								
	Contribution of	f oil seeds resid	ue towards and	nual consumpt	ion of electricity		8.2 %	

Table 7: Yearly energy potential from the oilseed residues of Pakistan

management of the coniferous forests of Pakistan. It was found that the financially best rotation period ranged between 50-70 years. Studies suggest that if a longer rotation period is employed, the process becomes uneconomic and valuable resources are underutilized. The study suggested a period of 50 years over which all over mature trees are cut down and a new system of management introduced [59]. Using a rotation period of

50 years the forest may be sustainably used if 2% of the forest is cut down annually, along with the plantation of 2% new forest trees.

The most common trees in the irrigated plantations and other land include Eucalyptus camaldulensis, Dalbergia sissoo, Bombax ceiba, Populus deltoids and Acacia nilotica [57]. The optimum rotation period for these trees have been found to be 10 years for Eucalyptus camaldulensis [59], 22 years for Dalbergia sissoo [60],15 years for Bombax ceiba [61], 10 years for Populus deltoids and 9-14 years for Acacia nilotica [62].

An average rotation period for trees in irrigated plantations as well as for trees in the other land is about 15 years, which allows 6.5% of the forest to be harvested annually provided the equivalent number of trees are planted annually.

4.2.2 Growing Stock in the different Forests

FAO defines growing stock as the "Volume over bark of all living trees more than 4 cm in diameter at breast height (or above buttress if these are higher). This includes the stem from ground level or stump height up to a top diameter of 1 cm, and may also include branches to a minimum diameter of 5 cm" [57]. Growing stock for coniferous forests as well as non-coniferous forest as reported by FAO is given in the Table 6. Total growing stock for the other land has been estimated to be 97 million m³ [63]. Wood density used for the calculations is taken to be 700 kg/m³ as is used by FAO. The conversion efficiency of a gasification plant is taken to be 32% [64, 65]. The calculations in Table 6 show that the total energy potentially obtainable from wood is 6.65 TWh/y, which would contribute 9.5% towards the annular electricity demand of Pakistan.

4.3 Estimation of Energy from Oil Seed Residues in Pakistan

The major oilseed crops grown in the Pakistan include Sunflower, Canola, Cottonseed and Rapeseed/ Mustard. Although the cotton crop is grown for its lint, cottonseed contributes 50 to 60 % of local edible oil production [66].

In Pakistan oil seed extraction is done by oil expellers (traditional kohlus), low and high pressure expellers and solvent extraction plants. Oil expellers (kohlus) are used for the extraction of oil from rapeseed and mustard and these are located in the villages [67]. Extraction of cotton seed oil and sunflower seed oil is done by low and high pressure expellers. The residue from this process is then exposed to a solvent for further oil extraction [68]. The quantities of oil seed crop residues in Pakistan and the energy contents of these residues are summarised in Table 7 [69-73]. Cotton seed and sunflower seed residues consist of hulls and cakes, while mustard, rapeseed and canola seeds residues consist of compressed cake. Cotton seeds hull is 37-60% of the total weight of the seed depending upon the type of the seeds [74], while sunflower hull makes 18-20 % by weight of the processed seed [75]. Table 7 shows that oilseed crop residue have the potential to generate 8.2% of the annual electricity demand in Pakistan.

4.4 Estimation of Energy Obtained From Banana Tree Waste in Pakistan

In Pakistan banana cultivation started after independence. The major banana producing area is Sindh province and 90% of bananas in Pakistan comes from this province[76]. The banana plant is has a large residue after that banana crop has been picked with 100% of the waste burnt in the field. Banana plants are cut every four months and thrown into the field side or along the road side. When they are dry they are burnt with no use of the energy released. Table 8 summarises the energy potential of banana tree waste in Pakistan.

Tuble 0. Tearry energy potential from banana free residues in Takistan	Table 8:	Yearly energy	potential from	n banana tree	residues in Pakistan
---	----------	---------------	----------------	---------------	----------------------

Area Km²	Energy content from banana tree waste (x10 ⁶) MJ/y					
296 [77]	173000	3	7 [78]	1075	17.8 [79]	1908
	5300					
	1696					
	2.4 %					

5 COST COMPARISON

Among the different renewable energy technologies, biomass conversion to energy is one of the most economical and simple technology. The size of the plant for the biomass conversion to energy can be built in the 1-20 MW capacity range or higher [21]. The use of smaller plant sizes is advocated so that they can be located where the waste biomass resources are. This enables the transport costs to be minimized.

Fig. 8 shows the comparison of the cost of renewable energy options for various countries [80]. The large coloured bars represent the typical LCOE (Levelized Cost of Energy) range by technology and the coloured horizontal lines the weighted average. Biomass renewable energy is lower capital cost than wind energy and considerably lower than diesel electric power generation. Biomass energy thus has significant potential Pakistan.

6. LOCAL ELECTRIC POWER GENERATION IN SMALL UNITS

Fig. 9 shows the overview of the envisaged small scalebiomass power generation based in the locality in which the agricultural waste materials are generated so that the transportation costs are minimised. A radius of 10 km around a small power plant would have sufficient waste biomass material to operate a 10 MW power plant. The summation of the above four main agriculatural waste materials could generation a total of 76.1% of Pakistan's electricity supply. The peak electricity demand is 20 GW and about 15GW could be generated from biomass. If 10 MW small scale biomass electric power plants are installed then to meet the 15GW peak demand 1500 units would be required. The total farmed land area in Pakistan is 240,000 km² and all the waste biomass is assumed to come from this area. This would give a farmed area of 160 km² to supply the biomass for each 10 MW power plant. This is a square around the power plant of 13 km and would give a journey length of at most 7km for the most distant farmer. This is a practical distance for animal driven carts to transport the biomass to the plant and hence is feasible from a low cost transport viewpoint.

Pakistan has already made a start on a biomass electricy generation strategy and Tables 9 and 10 list the biomass power plants which are being built (Table 9) and co-firing (Table 10) for the generation of the electricity [1]. Most of these power plants are establishing by the private investors or the industrial stakeholders. Three of the biomass plants are of the above size of about 10 MW for the biomass feedstock to come from farm agricultural waste in easy animal powered transport distance of the plant. Other power plants are larger and being built to supply power to the industry that has generated the biomass waste.

As Pakistan has substantial coal reserves, and if these are exploited and coal fired powerplants built then these can be used for co-firing with waste biomass. Some of the cogeneration projects using biomass under considerations in Pakistan generating heat and power simultaneously as shown in Table 10 [2].

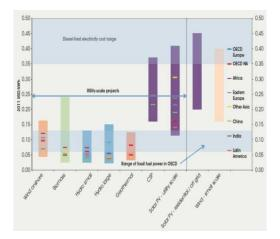


Figure 8: Cost comparisons of different energy options [64]

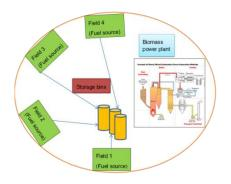


Figure 9: Imaginary layout of small plant in the vicinity of agricultural land

Location of Plant	Power generation	Size of Plant (fuels utilization) 'tonnes' (x10 ³)	Agricultural crops	Sponsorship & Cost in \$	Biomass supply source
Jhang, Punjab	12 MW (Steam turbine)	90-110 at 70- 80% plant capacity factor in a year	Cotton stalk, rice husk, sugarcane trash, bagasse, wheat chaff and other crops as multi-fuel sources	Lumen Energia Pvt Ltd U.S \$ 14.38 Million on debt / equity ratio of 80:20	Rice & Sugar factories in the vicinity
Mirwah Gorchani Town, Mirpurkhas, Sindh.	12 MW (Steam turbine)	Open yard storage:24.5 (equivalent to 45days full load operation), Covered storage: 2.2(Equivalent to 4 days full load operation)	Primary fuels: Bagasse, Rice husk Secondary fuels: Cotton Stalks, Wood Chips	Investors from US and local entrepreneurs the SSJD Bioenergy Generation	Al-Abbass sugar Mills Ltd, Tharparkar Sugar Mills Ltd,Digri Sugar Mills Ltd, Najma (Thar) Sugar Mills Ltd,Mirpurkhas Sugar Mills Ltd
Faisalabad, Punjab	12 MW		rice husk, corn cob, cotton sticks, agricultural by- products	M/s Masood Textile Mills	
Mardan, Khyber Pakhtunkhwa	200 MW			M/s Greensure Environmental Solutions (Pvt) Ltd	TMA, Mardan
Matli, Sindh	9 MW		Biogas (Based on sugar molasses)	Pak Ethanol (Pvt) Ltd	

 Table 9: Biomass Power plants in Pakistan in progress [1]

 Table 10:
 Biomass Co-generation Power plants in Pakistan in progress [2]

Sr. No.	Project	Sponsor/Company Name	Feedstock	Location	Net Capacity (MW)
1	JDW Cogeneration Project	JDWP/JSML	Bagasse/Coal	Near Rahim Yar Khan, Punjab	80
2	Ramzan Cogeneration Project	Ramazan Energy/Sharif Group, Ramaz Sugar Mills	Bagasse/Coal	Bhawana, Jhang Road Chiniot, Punjab	100
3	Janpur Cogeneration Project	Janpur Energy/RYK Mills	Bagasse/Coal	Janpur, District Rahim Yar Khan, Punjab	60
4	Fatima Cogeneration Project	Fatima Energy/Fatima Sugar Mills	Bagasse/Coal	Sanawan, Kot Addu, Muzaffargarh, Punjab	100
5	Chishtia Cogeneration Project	CPL/CSML	Bagasse/Coal	Sillanwali - Sahiwal road District Sargodha, Punjab	65
6	Dewan Cogeneration Project	Dewan Energy Ltd	Bagasse/Coal	Dewan City 20 Km from Sujawal on Sujwal-Badin Road, Sindh	120
7	Etihad Cogeneration Project	Etihad Power Generation Ltd	Bagasse/Coal	Karamabad District Rahim Yar Khan Punjab	60

National Electric Power Regulatory Authority 'NEPRA' has taken a landmark decision of supporting bagasse based co-generation projects. In order to attract the sugar mills to generate 3GW of potential biomass electricity through the use of waste bagasse. An IRR of 18% will be given as an incentive which is 3% higher than the IRR allowed to thermal projects on RFO/Gas [10].

7 CONCLUSION

Pakistan is one of the developing countries which are struggling hard to meet the demand for electric power generation. Pakistan currently relies on fossil fuel sources of energy that are expensive and bad for climate change. Renewable and sustainable biomass was shown to have the potential to generate 76% of the peak demand for electricity in Pakistan. Sugarcane, wheat straw, rice husk and maize are the main agricultural waste materials that could generate 56% of Pakistan's electricity. Also it was shown that woody biomass could sustainably generate 9.5% of the peak demand for electricity. The remaining significant biomass resources were seed oils (Cottonseed, Rapeseed Mustard, Sunflower and Canola) that could generate 8.2% of electricity. Banana trees that are widely spread in southern areas of Pakistan could generate 2.4% of electricity.

8. ACKNOWLEGMENTS

The authors like to acknowledge the financial support provided by University of Engineering and Technology, Lahore, Pakistan.

9 REFERENCES

- Alternative-Energy-Development-Board, Ministry of Water & Power,Government of Pakistan, [Online]. (2013), Available: <u>http://www.aedb.org/Main.htm</u> [Accessed 5 March 2013].
- Private-Power-&-Infrastructure-Board, Ministry of Water & Power, Government of Pakistan, [Online]. (2013), Available: <u>http://www.ppib.gov.pk/N_upcoming_cogen.htm</u> [Accessed 1 June 2013].
- WEO, World Energy Outlook 2013, [Online]. Internation Energy Agency. (2013), Available: <u>http://www.oecdilibrary.org/docserver/download/6113131e.pdf?expires=1</u> <u>390164356&id=id&accname=ocid177514&checksum=A</u> 920D8DE85A3EE017819CAF75735609D. pag.
- [4] P. Blood, A country study. US library of congresss, [Online]. (1994), Available: <u>http://countrystudies.us/pakistan/</u> [Accessed 1st April 2013].
- [5] Indexmundi, Factbook, [Online]. (2013), Available: <u>http://www.indexmundi.com/pakistan/</u> [Accessed 9th September 2015].
- [6] Ministry-of-Water-&-Power, Government of Pakistan, [Online]. (2013), Available: <u>http://www.mowp.gov.pk/gop/index.php?q=aHR0cDovL</u> <u>zE5Mi4xNjguNzAuMTM2L21vd3Av</u> [Accessed 1 April 2013].
- [7] N. Fatima, Shortage of gas needs to be tackled as early as possible to save CNG sector, Fuel fuss, Pakistan

Renewable Energy Society, [Online]. (2013), Available: http://www.pres.org.pk/2013/fuel-fuss/. pag.

- [8] Pakistan-Energy-Yearbook, [Online]. (2011), Available: [Accessed., pag.
- [9] A. Khan, Textile sector needs govt focus to stabilize economy, [Online]. Pakistan Observer. (2013), Available: <u>http://pakobserver.net/201302/19/detailnews.asp?id=196</u> <u>607</u>. pag.
- [10] National-Electric-Power-Regulatory-Authority, [Online]. (2012), Available: <u>http://www.nepra.org.pk/</u> [Accessed 12 September 2014].
- [11] A. A. Bazmi, G. Zahedi and H. Hashim, Progress and challenges in utilization of palm oil biomass as fuel for decentralized electricity generation. Renewable and Sustainable Energy Reviews, (2011), 15(1): pag. 574-583.
- [12] S. Montzka, E. Dlugokencky and J. Butler, Non-CO2 greenhouse gases and climate change. Nature, (2011), 476(7358): pag. 43-50.
- [13] Ministry-of-Finance, (2013): pag.
- [14] T. Muneer and M. Asif, Prospects for secure and sustainable electricity supply for Pakistan. Renewable and Sustainable Energy Reviews, (2007), 11(4): pag. 654-671.
- [15] M. K. Farooq and S. Kumar, An assessment of renewable energy potential for electricity generation in Pakistan. Renewable and Sustainable Energy Reviews, (2013), 20(0): pag. 240-254.
- [16] T. Ali, J. Huang and J. Yang, Impact assessment of global and national biofuels developments on agriculture in Pakistan. Applied Energy, (2013), 104(0): pag. 466-474.
- [17] M. Ashraf Chaudhry, R. Raza and S. A. Hayat, Renewable energy technologies in Pakistan: Prospects and challenges. Renewable and Sustainable Energy Reviews, (2009), 13(6–7): pag. 1657-1662.
- [18] S. S. Andrews, Crop residue removal for biomass energy production: Effects on soils and recommendations. White paper, USDA Natural Resources Conservation Service, (2006): pag.
- [19] R. Saxena, D. Adhikari and H. Goyal, Biomass-based energy fuel through biochemical routes: A review. Renewable and Sustainable Energy Reviews, (2009), 13(1): pag. 167-178.
- [20] M. A. Ghaffar, The energy supply situation in the rural sector of Pakistan and the potential of renewable energy technologies. Renewable Energy, (1995), 6(8): pag. 941-976.
- [21] Pakistan-Renewable-Energy-Society, Promoting Green Energy For Better Tomorrow, [Online]. (2013), Available: <u>http://www.pres.org.pk/category/reaepakistan/countryprofile/</u> [Accessed 23rd May 2013].
- [22] M. Siraj, A model for developing ICT bases services for Agriculture Extension, Research for development project, Department for International Development, [Online]. (2011), Available: <u>http://r4d.dfid.gov.uk/Project/60818/</u> [Accessed 12 October 2015].
- [23] P. Blood, A country study. US library of congresss, [Online]. (1994), Available: <u>http://countrystudies.us/pakistan/</u> [Accessed 9th September 2015].
- [24] G. Q. Amur and S. Bhattacharya, A study of biomass as a source of energy in Pakistan. RERIC International Energy Journal, (1999), 21(1): pag. 25-36.
- [25] U. K. Mirza, N. Ahmad and T. Majeed, An overview of biomass energy utilization in Pakistan. Renewable and

Sustainable Energy Reviews, (2008), 12(7): pag. 1988-1996.

- [26] A. W. Bhutto, A. A. Bazmi and G. Zahedi, Greener energy: Issues and challenges for Pakistan—Biomass energy prospective. Renewable and Sustainable Energy Reviews, (2011), 15(6): pag. 3207-3219.
- [27] P. McKendry, Energy production from biomass (part 1): overview of biomass. Bioresource technology, (2002), 83(1): pag. 37-46.
- [28] M. A. Saeed, C. H. Medina, G. E. Andrews, H. N. Phylaktou, D. Slatter and B. M. Gibbs, Agricultural waste pulverised biomass: MEC and flame speeds. Journal of Loss Prevention in the Process Industries, (2014), 36: pag. 308-317.
- [29] M. A. Saeed, G. E. Andrews, H. N. Phylaktou, D. J. F. Slatter, C. H. Medina and B. M. Gibbs. Flame Propagation of Pulverised Biomass Crop Residues and their Explosion Characteristics in 25th International Colloquium on the Dynamics of Explosions and Reactive Systems (ICDERS). 2015. Leeds, UK.
- [30] H. Sattar, D. J. F. Slatter, G. E. Andrews, B. M. Gibbs and H. N. Phylaktou. Pulverised Biomass Explosions: Investigation of the Ultra Rich Mixtures that give Peak Reactivity. in Proc. of the IX International Seminar on Hazardous Process Materials and Industrial Explosions (IX ISHPMIE). 2012. Cracow.
- [31] H. Sattar, H. N. Phylaktou, G. E. Andrews and B. M. Gibbs. Explosions and Flame Propagation in Nut-shell Biomass Powders. in Proc. of the IX International Seminar on Hazardous Process Materials and Industrial Explosions (IX ISHPMIE). 2012. Cracow.
- [32] C. Huéscar Medina, H. N. Phylaktou, G. E. Andrews and B. M. Gibbs. Determination of the minimum explosible and most reactive concentrations for pulverised biomass using a modified Hartmann apparatus. in Proc. of the IX International Seminar on Hazardous Process Materials and Industrial Explosions (IX ISHPMIE). 2012. Cracow.
- [33] G. E. Andrews and H. N. Phylaktou, Explosion Safety, in Handbook of Combustion, Edition type ed. John Wiley and Sons, Inc, (2010), pag. 377-413.
- [34] K. O. Davidsson, J. G. Korsgren, J. B. C. Pettersson and U. Jäglid, The effects of fuel washing techniques on alkali release from biomass. Fuel, (2002), 81(2): pag. 137-142.
- [35] I. Gravalos, D. Kateris, P. Xyradakis, T. Gialamas, S. Loutridis, A. Augousti, A. Georgiades and Z. Tsiropoulos. A study on calorific energy values of biomass residue pellets for heating purposes. in Proceedings on Forest Engineering: Meeting the Needs of the Society and the Environment, Padova, Italy. 2010.
- [36] N. Kaliyan, Densification of biomass, ed, ed., Vol. ProQuest, (2008), pag.
- [37] P. C. Badger and P. Fransham, Use of mobile fast pyrolysis plants to densify biomass and reduce biomass handling costs—A preliminary assessment. Biomass and bioenergy, (2006), 30(4): pag. 321-325.
- [38] C. Huéscar Medina, H. N. Phylaktou, H. Sattar, G. E. Andrews and B. M. Gibbs, The development of an experimental method for the determination of the minimum explosible concentration of biomass powders. Biomass and Bioenergy, (2013), 53(0): pag. 95-104.
- [39] P. C. Bergman and J. H. Kiel. Torrefaction for biomass upgrading. in Proc. 14th European Biomass Conference, Paris, France. 2005.
- [40] J. Singh and S. Gu, Biomass conversion to energy in India—A critique. Renewable and Sustainable Energy Reviews, (2010), 14(5): pag. 1367-1378.

- [41] FAOSTAT, Food and Agricultural Organisation of United States, [Online]. FAO Statistics Division. (2013), Available: <u>http://faostat.fao.org/site/567/DesktopDefault.aspx?PageI</u> <u>D=567#ancor</u> [Accessed 31 March 2013].
- [42] FAO, Non-Wood Forest Products in Asia, [Online]. Foresty Department, Food and Agricultural Organization, United States. (1994), Available: <u>http://www.fao.org/docrep/x5334e/x5334e08.htm#TopOf</u> Page [Accessed 31 March 2013].
- [43] M. A. GÜMÜŞ, Karaburun's story: from pine cones to pine nuts on the table, in Today's Zaman, Editor^Editors. (2011). pag.
- [44] P. McKendry, Energy production from biomass (part 2): conversion technologies. Bioresource Technology, (2002), 83(1): pag. 47-54.
- [45] Indexmundi, Factbook, [Online]. (2013), Available: <u>http://www.indexmundi.com/pakistan/</u> [Accessed 1st April 2013].
- [46] OECD/IEA, Energy Unit Converter, [Online]. (2013), Available: <u>http://www.iea.org/stats/unit.asp</u> [Accessed 7th March 2013].
- [47] FAO, Fertilizer use by crop in Pakistan, in, Editor^Editors. (2004). pag.
- [48] Agriculture-Census, Pakistan Report, Government of Pakistan, Statistics Division, in, Editor^Editors. (2010). pag.
- [49] C. Monfreda, N. Ramankutty and J. A. Foley, Farming the planet: 2. Geographic distribution of crop areas, yields, physiological types, and net primary production in the year 2000. Global Biogeochemical Cycles, (2008), 22(1): pag.
- [50] Pakistan-Bureau-of-Statics, Agriculture Statistics, [Online]. (2013), Available: <u>http://www.pbs.gov.pk/</u> [Accessed 15 March 2013].
- [51] M. D. Memon, K. Harijan, M. A. Uqaili and U. K. Mirza, Potential of Crop Residues as Energy Source in Pakistan. Proceedings World Renewable Energy Congress-IX, (2006): pag. Florence, Italy. in Munir,S., Nimmo, W., Gibbs, B.M. (2010) Co-combustion of Agricultural Residues with Coal: Turning Waste into Energy, Energy & Fuels, 24, 2146–2153.
- [52] N. Aziz, Biomass Energy Potential in Pakistan, [Online]. (2013), Available: <u>http://www.bioenergyconsult.com/biomass-pakistan/</u>. pag.
- [53] Bagasse-Power, Sugar makers have a sweet power advantage, in Biomass Magazine, Editor^Editors. (2011). pag.
- [54] Pakistan-Sugar-Mills-Association, Sugar industry, list of mills, [Online]. (2011), Available: <u>http://www.psmacentre.com/sgindustry.php?sgid=3&typ</u> <u>e=listofmills&status=1</u> [Accessed 26 May 2013].
- [55] Renewable-Energy-Policy, Alternative-Energy-Development-Board. (2006): pag.
- [56] K. Y. Awan and A. Rashid, Overview of Pakistan's Electricity Crisis, Generation-Mix and Renewable energy scenarios. International Journal of Engineering & Technology, (2012), 1(4): pag. 321-334.
- [57] FAO, Global Forest Resources Assessment 2010,Country Report Pakistan
 [Online]. Rome: Food and Agriculture Organization of the United Nations. (2010), Available: <u>http://www.fao.org/forestry/20410-</u> 070585b62fd17653faf962214591cef02.pdf [Accessed 29th January 2014].

- [58] S. Ashton and P. Cassidy, Energy Basics, [Online]. Southern Forest Research Partnership, Inc. (2007), Available: <u>http://www.forestbioenergy.net/trainingmaterials/fact-sheets/module-5-fact-sheets/fact-sheet-5-8energy-basics</u> [Accessed 12th Dec 2013].
- [59] Pakistan-Forest-Institute-Peshawar,
ECONOMICS,
[Online].FOREST
Available:
[Accessed
28th December 2013].
- [60] M. M. Khan and M. H. Khan, Die Back of Sissoo, [Online]. (no date), Available: <u>http://www.fao.org/docrep/008/ae910e/ae910e08.htm</u> [Accessed 29th November 2013].
- [61] M. A. Tanvir, R. A. Khan, M. T. Siddiqui and A. k. Ch., Growth Behaviour and Price Variations of Farm Grown Bombax ceiba (Simal) in Punjab [Online]. International Journal of Agriculture & Biology, 5 (2), 154-156. (2003), Available: http://www.fspublishers.org/published_papers/36731 ...p

df [Accessed 29th January 2014].

- [62] L. Christersson and K. Verma, Short-rotation forestry a complement to "conventional" forestry, [Online]. An international journal of forestry and forest industries,FAO, 57, 34-39. (2006), Available: <u>ftp://ftp.fao.org/docrep/fao/008/a0532e/A0532e07.pdf</u> [Accessed 28th November 2013].
- [63] FAO, Pakistan Forestry Outlook Study, [Online]. Bankok. (2009), Available: <u>http://www.fao.org/docrep/014/am623e/am623e00.pdf</u> [Accessed 9th September 2015].
- [64] IEA, Biomass for Power Generation and CHP, [Online]. Internation Energy Agency. (2007), Available: https://www.iea.org/publications/freepublications/publica tion/essentials3.pdf [Accessed 4th September 2015].
- [65] Eurelectric, Efficiency in Electricity Generation, [Online]. (2003), Available: <u>http://www.eurelectric.org/Download/Download.aspx?D</u> <u>ocumentID=13549</u> [Accessed 28th May 2013].
- [66] Ministry-of-Finance-Pakistan, Agriculture, [Online]. (2014), Available: <u>http://www.finance.gov.pk/survey/chapters 14/02 Agric</u> <u>ulture.pdf</u> [Accessed 4th September 2015].
- [67] M. Ahmad and M. Salim, Oil seeds: problems and potential [Online]. (2011), Available: <u>http://www.pakissan.com/english/allabout/seeds/oil/probl</u> <u>ems.and.potential.shtml</u> [Accessed 9th september 2015].
- [68] FAO, Definition and classification of Commodities, [Online]. (1994), Available: <u>http://www.fao.org/waicent/faoinfo/economic/faodef/fdef</u> <u>14e.htm</u> [Accessed 9th september 2015].
- [69] E. Pütün, B. B. Uzun and A. E. Pütün, Fixed-bed catalytic pyrolysis of cotton-seed cake: Effects of pyrolysis temperature, natural zeolite content and sweeping gas flow rate. Bioresource Technology, (2006), 97(5): pag. 701-710.
- [70] D. R. Nhuchhen and P. Abdul Salam, Estimation of higher heating value of biomass from proximate analysis: A new approach. Fuel, (2012), 99(0): pag. 55-63.
- [71] V. Volli and R. K. Singh, Production of bio-oil from deoiled cakes by thermal pyrolysis. Fuel, (2012), 96(0): pag. 579-585.
- [72] H. F. Gerçel, The production and evaluation of bio-oils from the pyrolysis of sunflower-oil cake. Biomass and Bioenergy, (2002), 23(4): pag. 307-314.
- [73] F. Ateş, N. Miskolczi and B. Saricaoğlu, Pressurized pyrolysis of dried distillers grains with solubles and

canola seed press cake in a fixed-bed reactor. Bioresource Technology, (2015), 177: pag. 149-158.

- [74] S. N. Pandey and R. M. Gurjar, Production of particle boards from cottonseed hulls. Agricultural Wastes, (1985), 13(4): pag. 287-293.
- [75] H. Raclavska, D. Juchelkova, V. Roubicek and D. Matysek, Energy utilisation of biowaste — Sunflowerseed hulls for co-firing with coal. Fuel Processing Technology, (2011), 92(1): pag. 13-20.
- [76] D. A. M. Khsushk and I. Cheema, Banana cultivation and marketing [Online]. (2008), Available: <u>http://www.pakissan.com/english/news/newsDetail.php?n</u> <u>ewsid=17293</u> [Accessed 4th september 2015].
- [77] Pakistan-Bureau-of-Statistics, Agricultural Statistics of Pakistan 2010-2011, [Online]. Available: <u>http://www.pbs.gov.pk/sites/default/files/agriculture_stati</u> <u>stics/publications/Agricultural_Statistics_of_Pakistan_20</u> <u>1011/tables/table47.pdf</u> [Accessed 9 September 2015].
- [78] R. B. Mahar, Converting Waste Agricultural Biomass into Energy Source, [Online]. (2010), Available: <u>http://www.unep.or.jp/ietc/GPWM/data/T3/AB 4 1 Bas</u> <u>elineReport.pdf</u> [Accessed., pag. 26,27.
- [79] A. Rosal, A. Rodríguez, Z. González and L. Jiménez, Use of banana tree residues as pulp for paper and combustible. International Journal of Physical Sciences, (2012), 7(15): pag. 2406 - 2413.
- [80] IRENA, Renewable Power Generation Costs in 2012, An Overview, in, Editor^Editors. (2012). pag.