

This is a repository copy of CH2OO Criegee biradical yields following photolysis of CH2I2 in O2..

White Rose Research Online URL for this paper: http://eprints.whiterose.ac.uk/76684/

Version: Published Version

Article:

Stone, D, Blitz, M, Daubney, L et al. (2 more authors) (2013) CH2OO Criegee biradical yields following photolysis of CH2I2 in O2. Physical Chemistry Chemical Physics. ISSN 1463-9076

https://doi.org/10.1039/c3cp52466c

Reuse

Unless indicated otherwise, fulltext items are protected by copyright with all rights reserved. The copyright exception in section 29 of the Copyright, Designs and Patents Act 1988 allows the making of a single copy solely for the purpose of non-commercial research or private study within the limits of fair dealing. The publisher or other rights-holder may allow further reproduction and re-use of this version - refer to the White Rose Research Online record for this item. Where records identify the publisher as the copyright holder, users can verify any specific terms of use on the publisher's website.

Takedown

If you consider content in White Rose Research Online to be in breach of UK law, please notify us by emailing eprints@whiterose.ac.uk including the URL of the record and the reason for the withdrawal request.



COMMUNICATION

View Article Online

CH_2OO Criegee biradical yields following photolysis of CH_2I_2 in O_2^{\dagger}

Cite this: DOI: 10.1039/c3cp52466c

Daniel Stone,^a Mark Blitz,*^{ab} Laura Daubney,^a Trevor Ingham^{ab} and Paul Seakins^{ab}

Received 13th June 2013, Accepted 6th September 2013

DOI: 10.1039/c3cp52466c

www.rsc.org/pccp

Yields of CH₂OO and CH₂IO₂ from the reaction of CH₂I radicals with O₂ are reported as a function of total pressure, [N₂] and [O₂] at T=295 K using three complementary methods. Results from the three methods are similar, with no observed additional dependence on [O₂]. The CH₂I + O₂ reaction has a yield of ~18% CH₂OO at atmospheric pressure.

Criegee biradicals (CR₂OO) are key reaction intermediates in the ozonolysis of unsaturated organic compounds, and their involvement in the atmospheric oxidation of alkenes has long been postulated. Bespite much effort, direct observations of Criegee biradicals have only recently been reported for CH₂OO and CH₃CHOO. Photolysis of CH₂I₂ in the presence of O₂ has been shown to produce CH₂OO at low pressures through the reactions: 5,10

$$CH_2I_2 + h\nu \rightarrow CH_2I + I$$
 (R1)

$$\begin{aligned} CH_2I + O_2 &\rightarrow CH_2OO + I \\ &\rightarrow CH_2IO_2 \end{aligned} \tag{R2}$$

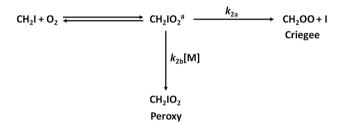
However, the reaction between CH₂I and O₂ proceeds *via* initial formation of an excited complex, CH₂IOO[#], which has the potential for collisional stabilisation to produce CH₂IO₂ peroxy radicals (R2b) in competition with production of the CH₂OO Criegee biradical (R2a) (Scheme 1):¹⁰

$$CH_2I + O_2 \rightarrow CH_2IOO^{\#}$$

 $CH_2IOO^{\#} \rightarrow CH_2OO + I$ (R2a)

$$CH_2IOO^{\#} + M \rightarrow CH_2IO_2 + M$$
 (R2b)

A number of investigations by Enami and co-workers $^{11-13}$ suggested production of HCHO and IO from $CH_2I + O_2$, but other studies, 14,15,33 including measurements in this laboratory, 15 have demonstrated that the production of IO results from



Scheme 1 Chemical activation scheme to describe the reaction between CH_2I and O_2 (R2), where the initially formed excited species $CH_2IO_2^\#$ either proceeds to produce $CH_2OO + I$ (k_{2a}) or is collisionally stabilised to produce the CH_2IO_2 peroxy radical or ($k_{2b}[M]$).

secondary processes, and that IO is not a direct reaction product of (R2). 14,15,33

The yields of CH_2OO and CH_2IO_2 from $CH_2I + O_2$ were recently measured by Huang $et\ al.^{10}$ as a function of $[N_2], [O_2]$ and [He] by monitoring the I atoms produced in (R1) and (R2a) via their infrared absorption owing to $F''=4 \rightarrow F'=3$ of the $^2P_{3/2} \rightarrow ^2P_{1/2}$ spin–orbit transition at 7603.138 cm $^{-1}$. Given the stoichiometry between CH_2I and I in (R1), it is possible to infer the fraction of CH_2I radicals producing CH_2OO through comparison of the I atom yields from the instant photolytic production in (R1) and the slower production via (R2a). While there is potential for multi-photon dissociation of CH_2I_2 to produce CH_2+2I , it is expected that this is relatively minor compared to production of $CH_2I + I.^{16-19}$ Huang $et\ al.$ showed that the yield of CH_2OO decreases with total pressure, consistent with collisional stabilisation of the $CH_2IOO^{\#}$ intermediate to CH_2IO_2 .

However, Huang *et al.* also reported significant differences in the I atom yields from (R2a) (and thus in CH_2OO yields) between experiments performed in N_2 buffer gas and those performed in O_2 , indicating a much greater efficiency of O_2 for stabilisation of $CH_2IOO^{\#}$ to CH_2IO_2 compared to N_2 , and an unusual interaction between $CH_2IOO^{\#}$ and O_2 .

In this work we report observations of the yields of CH_2OO and CH_2IO_2 from $CH_2I + O_2$ following laser flash photolysis of $CH_2I_2-N_2-O_2$ gas mixtures as a function of $[N_2]$, $[O_2]$ and total

^a School of Chemistry, University of Leeds, UK. E-mail: m.blitz@leeds.ac.uk

^b National Centre for Atmospheric Science, University of Leeds, UK

 $[\]dagger$ Electronic supplementary information (ESI) available. See DOI: 10.1039/c3cp52466c

PCCP Communication

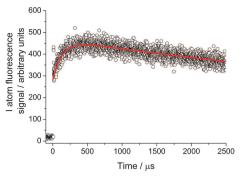


Fig. 1 lodine atom signal following photolysis of CH₂I₂ in the presence of O₂. For this plot total pressure $(N/V) = 3.27 \times 10^{17} \text{ cm}^{-3}$ ($\sim 10 \text{ Torr, predominantly N}_2$); $[O_2] = 4.02 \times 10^{15} \text{ cm}^{-3}$; $[CH_2I_2] = 5.03 \times 10^{12} \text{ cm}^{-3}$. The time resolution is such that iodine production from photolysis and reaction can be identified. The fit to egn (1) is shown by the solid line.

pressure using several complementary methods at total pressures between 25 and 450 Torr. Experiments were initially performed to monitor I atom fluorescence, thus enabling inference of the yields of CH₂OO and CH₂IO₂ in the manner described by Huang et al. 10 Subsequent experiments monitored the yields of HCHO from reactions of CH2OO-CH2IO2 in the presence of excess SO2 or NO by laser-induced fluorescence (LIF) of HCHO at $\lambda \sim 353.1$ nm. Full experimental details are given in the ESI.† All experiments were performed at T = 295 K unless stated otherwise.

Fig. 1 shows the typical I atom signal following photolysis of CH₂I₂-O₂-N₂. The instantaneous photolytic production of iodine atoms through (R1) can be clearly distinguished from the subsequent growth in (R2a). The I atom signals were analysed using

$$[I]_{t} = S_{0}[\exp(-k_{\text{loss}}t)] + \frac{S_{1}k_{2}'}{k_{2}' - k_{\text{loss}}} \left[\exp(-k_{\text{loss}}t) - \exp(-k_{2}'t) \right]$$
(1)

where $[I]_t$ is the iodine atom signal at time t, S_0 is the amplitude of the instant photolytic signal resulting from (R1), S_1 is the amplitude of the iodine atom signal resulting from the slower growth process occurring after photolysis, k_2' is the pseudo-first-order rate coefficient for (R2) (i.e. $k_2' = k_2[O_2]$), and k_{loss} is the rate coefficient representing the slow loss of iodine atoms from the detection region via reaction or diffusion. A value of k_2 = (1.67 \pm 0.04) \times 10⁻¹² cm³ s⁻¹ was determined in this work (see ESI†), in agreement with previous measurements of (1.40 \pm 0.35) \times 10⁻¹² cm³ s⁻¹, ²⁰ and (1.6 \pm 0.2) \times $10^{-12}~\text{cm}^3~\text{s}^{-1}.^{21}$ All errors quoted for this work are statistical at the 1σ level unless stated otherwise.

The absolute iodine atom yield from reaction (R2a) is given by the ratio S_1/S_0 , and was observed to decrease with increasing total pressure of N2, consistent with production of the CH2OO Criegee biradical at low pressures and stabilisation of the chemically activated CH2IO2# species to the CH2IO2 peroxy radical at higher pressures. Solution of the I atom yield from (R2) (Φ_I) , and thus the CH₂OO yield, is given by the Stern-Volmer relationship in eqn (2):

$$\frac{1}{\Phi_{\rm I(R2)}} = 1 + \frac{k_{\rm 2b}}{k_{\rm 2a}}[M] \tag{2}$$

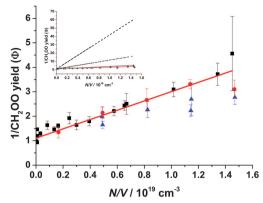


Fig. 2 Stern-Volmer analyses for CH₂OO yields from CH₂I + O₂ as a function of total pressure. Main panel shows results from this work monitoring iodine atom production (squares; intercept = 1.08 \pm 0.12; slope = (2.28 \pm 0.11) \times 10⁻¹⁹ cm³), and HCHO production in the presence of SO_2 (triangles; intercept = 1.46 \pm 0.25; slope = (0.95 \pm 0.24) \times 10⁻¹⁹ cm³) and NO (circles; intercept = 1.41 \pm 0.30; slope = (1.33 \pm 0.31) \times 10^{-19} cm 3). Constraining the intercepts to unity for fits to SO₂ and NO data gives slopes of (1.37 \pm 0.10) \times 10⁻¹⁹ cm³ and (1.71 \pm 0.16) \times 10^{-19} cm³, respectively. Data shown for SO₂ and NO were taken over a range of $[O_2]$ ((0.1–7.8) \times 10¹⁸ cm⁻³). A fit to all data reported in this work gives an intercept of 1.10 \pm 0.23 and a slope of (1.90 \pm 0.22) \times 10⁻¹⁹ cm³ (shown by the solid line). Error bars shown on the plot and those given for the fits are 1σ , with fits weighted to the experimental errors. Separate lines of best fit for results from the different methods are not shown for clarity but are given in the ESI.† The inset plot shows results from this work together with parameterisations given by Huang et al. for N₂ (solid light grey line), O₂ (broken black line) and air (broken dark grey line).

where $\Phi_{I(R2)}$ is the iodine atom yield from (R2) (i.e. S_1/S_0), k_{2b}/k_{2a} is the Stern-Volmer quenching coefficient, and [M] is the total number density of the system.

Fig. 2 shows the Stern-Volmer plot for reaction (R2). The intercept of the iodine atom Stern-Volmer plot is 1.08 \pm 0.12, consistent with channel 2a being the dominant bimolecular process. The slope of the Stern-Volmer plot gives the Stern-Volmer quenching coefficient (k_{2b}/k_{2a}) , and is equal to $(2.28 \pm 0.11) \times$ 10^{-19} cm³ for these experiments, similar to the value of k_{2b}/k_{2a} = $(3.1 \pm 0.2) \times 10^{-19} \text{ cm}^3$ reported by Huang et al. 10 for experiments in N₂ buffer gas. For stabilisation of CH₂IO₂[#] by O₂, Huang *et al.* report a value of $k_{2b}/k_{2a} = (4.09 \pm 0.32) \times 10^{-18} \text{ cm}^3$. The iodine atom experiments in this work were conducted at low $[O_2]$ ($\sim 4 \times 10^{15}$ cm⁻³) to ensure (R2a) was sufficiently slow to provide confidence in the resolution of the photolytic I atom production from the chemical I atom production. The effects of CH₂IO₂[#] stabilisation by O₂ were thus investigated in the HCHO yield experiments.

Fig. 3a shows a typical kinetic trace for HCHO following photolysis of CH₂I₂-O₂-N₂ in the absence of any additional co-reagent (i.e. SO2 or NO), in which HCHO is produced in the system by reactions (R3-R6):

$$CH_2OO + I \rightarrow HCHO + IO$$
 (R3)

$$CH_2IO_2 + I \rightarrow CH_2IO + IO$$
 (R4)

$$CH_2IO_2 + CH_2IO_2 \rightarrow 2CH_2IO + O_2$$
 (R5)

$$CH_2IO \rightarrow HCHO + I$$
 (R6)

PCCP

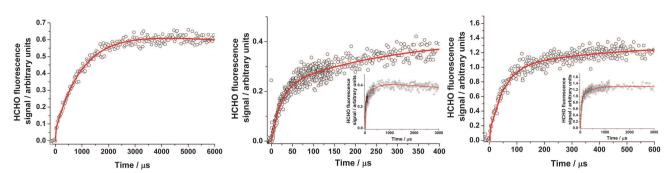


Fig. 3 HCHO fluorescence signals following photolysis of CH_2I_2 in the presence of O_2 . Panel (a) shows HCHO signals at 150 Torr in the absence of any co-reagent with the fit to eqn (3). Panel (b) shows HCHO signals at 250 Torr in the presence of SO_2 , with the fit to eqn (4). Panel (c) shows HCHO signals at 250 Torr in the presence of SO_2 , with the fit to eqn (4). The inset plots in (b) and (c) show the evolution of the signals to longer times.

Although the HCHO production in this system is not strictly pseudo-first-order, Gravestock *et al.*¹⁵ have shown that the growth from reactions (R3–R6) can be approximated to pseudo-first-order behaviour, and thus the data can be fitted using eqn (3):^{14,15}

$$[\text{HCHO}]_{t} = S_{0}[\exp(-k_{\text{loss}}t)] + \frac{S_{1}k_{g}^{'}}{k_{g}^{'} - k_{\text{loss}}} \left[\exp(-k_{\text{loss}}t) - \exp(-k_{g}^{'}t)\right]$$
(3)

where $[HCHO]_t$ is the HCHO signal at time t, S_0 is the amplitude of the HCHO signal at time zero, S_1 is the maximum HCHO signal, k_g' is the pseudo-first-order rate coefficient for HCHO growth, and k_{loss} is the rate coefficient representing the slow loss of HCHO from the detection region via diffusion. Some initial HCHO production was observed owing to multiphoton photolysis of CH2I2 and the subsequent rapid reaction of ${}^{3}\text{CH}_{2}$ with O_{2} , ${}^{16-19}$ with S_{0} typically no greater than 5-10% of S_1 . In the present experiments k_g was typically $\sim 500 \text{ s}^{-1}$, which is one to two orders of magnitude slower than the reactions occurring when SO₂ or NO were added to the system. Simulations performed with the numerical integration package Kintecus²² (provided in the ESI[†]) indicate that eqn (3) faithfully describes the yields of HCHO (i.e. S_1) in this system. Reactions (R3-R6) imply that all the CH2OO and CH2IO2 react to form formaldehyde, i.e. all the CH2I radicals are converted to HCHO. The recent study by Huang et al. 10 has demonstrated that the Criegee radical, CH₂OO, is formed with or near unity yields at low pressures from reaction (R2). The validity of 100% production of HCHO in the system can be tested at low pressures with Criegee reactions that produce formaldehyde. At low pressures the reaction between CH₂OO with SO₂ is known to produce 100% HCHO,²³ and below we demonstrate that the total HCHO yield in the system is the same with and without the addition of SO₂, only the timescale for its formation varies.

Experiments conducted in excess SO₂ or NO did not result in a decrease in the HCHO yield on addition of the co-reagent, indicating complete titration of both CH₂OO and CH₂IO₂ to HCHO. In both cases biexponential growth of HCHO was observed,

as shown in Fig. 3b and c, with the observed HCHO signal in both cases described by eqn (4):

$$\begin{split} [\text{HCHO}]_t &= S_0[\exp(-k_{\text{loss}}t)] \\ &+ \frac{S_1 f k_{g1}{'}}{k_{g1}{'} - k_{\text{loss}}} \Big[\exp(-k_{\text{loss}}t) - \exp\left(-k_{g1}{'}t\right) \Big] \\ &+ \frac{S_1 (1 - f) k_{g2}{'}}{k_{g2}{'} - k_{\text{loss}}} \Big[\exp(-k_{\text{loss}}t) - \exp\left(-k_{g2}{'}t\right) \Big] \end{split}$$

where $[HCHO]_t$ is the HCHO signal at time t, S_0 is the amplitude of the HCHO signal at time zero, S_1 is the maximum HCHO signal, k_{g1} is the pseudo-first-order rate coefficient for the fast HCHO growth, k_{g2} is the pseudo-first-order rate coefficient for the slower HCHO growth, f is the fractional contribution of the fast growth process to the total HCHO yield (and hence (1-f) is the fractional contribution of the slower growth process to the total HCHO yield), and k_{loss} is the rate coefficient representing the slow loss of HCHO from the detection region via diffusion. f is therefore related to the yield of the Criegee, eqn (2), as we demonstrate below. Again, in experiments conducted with a photolysis wavelength of 248 nm, some initial HCHO production was observed owing to multi-photon photolysis of CH2I2 and the subsequent rapid reaction of ${}^{3}CH_{2}$ with O_{2} , ${}^{16-19}$ with S_{0} typically no greater than 5–10% of S_1 . In experiments using a photolysis wavelength of 355 nm, $S_0 = 0$.

For both SO₂ and NO experiments, the rate of the initial fast HCHO growth displayed a linear dependence on [SO₂] or [NO], respectively, with k_{g1} ' determined over the range 5000–60 000 s⁻¹. The rate of the slower secondary growth was independent of [SO₂] or [NO], and occurred at a similar rate to the HCHO growth observed in the absence of any additional co-reagent, and thus attributed to HCHO production via reaction (R3) or (R4–R6). The fact that k_{g1} ' $\gg k_{g2}$ ' means that f is reliably determined, and that k_{g1} ' is determined without any significant influence from the more complicated kinetics associated with the slower kinetics, k_{g2} '.

The fast HCHO in the presence of SO₂ is consistent with production from CH₂OO + SO₂:

$$CH_2OO + SO_2 \rightarrow HCHO + SO_3$$
 (R7)

The slower growth of HCHO occurs as a result of reactions (R4–R6). Reaction of the peroxy radical with SO_2 is unlikely, 24 and the slower HCHO growth is not dependent on $[SO_2]$. As $[SO_2]$ is in large excess over radicals in the system, $k_{g1}{}'$ in eqn (4) is given by $k_{g1}{}' = k_7[SO_2]$, while $k_{g2}{}'$ approximates the growth of HCHO through reactions (R4–R6). The returned value of f in this case is equal to the CH_2OO yield.

Reactions of peroxy radicals with NO are typically fast (for example, $k_{\rm CH_3O_2^+NO} = 7.7 \times 10^{-12} \ {\rm cm}^3 \ {\rm s}^{-1}$ at 298 K²⁵), while Welz *et al.*⁵ reported an upper limit for the rate coefficient for reaction of CH₂OO with NO of $< 6 \times 10^{-14} \ {\rm cm}^3 \ {\rm s}^{-1}$. Therefore, we propose that the fast HCHO growth in experiments with NO results from the reaction of CH₂IO₂ with NO (R8) followed by the rapid decomposition of CH₂IO to HCHO and I in (R6),¹⁵ with the slower growth resulting from (R3):

$$CH_2IO_2 + NO \rightarrow CH_2IO + NO_2$$
 (R8)

$$CH_2IO \rightarrow HCHO + I$$
 (R6)

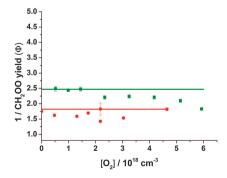
As [NO] is in large excess over the other radicals in the system, k_{g1}' in eqn (4) is therefore given by $k_{g1}' = k_8$ [NO], while k_{g2}' approximates the growth of HCHO through reaction (R3). The returned values f in this case are thus equal to the yields of CH_2IO_2 .

While the slower growth of HCHO is not strictly pseudo-firstorder, but is treated as such by eqn (4), simulations (described in the ESI†) show that the yields of HCHO from the two growth processes are well described by eqn (4) and the yields from the two processes (i.e. S_1 and f) are faithfully determined by fitting to eqn (4). In both systems, the rate of the fast growth process $(6000-60\,000 \text{ for SO}_2; 5000-20\,000 \text{ s}^{-1} \text{ for NO})$ is significantly faster than that of the slower growth process ($\sim 300-500 \text{ s}^{-1}$), ensuring that the two growth processes are essentially decoupled and the HCHO yields from the two growth processes can be distinguished, and that the rate coefficient describing the fast growth is equal to that for the pseudo-first-order reactions, (R7) or (R8). We assign no kinetic information to k_{g2} for either system, and as shown in the ESI,† the approximation of the slower growth process to pseudo-first-order kinetics leads to uncertainties in the yields of only 2-3%.

As noted above, there was no change in the total HCHO yield in the system upon the addition of either SO₂ or NO, and this was observed to be the case at all total pressures. At low pressures where the CH₂OO yield is close to unity, the addition of SO₂ leads to reaction (R7) and formation of HCHO with close to 100% yield.²³ In the ESI,† Fig. S3 compares the HCHO signal in the system with and without the addition of SO2. The fact that both traces observe the same amount of HCHO in the system adds validity to the assumption that in the absence of reagents, reactions (R3-R6), lead to 100% HCHO formation. At higher total pressures where CH2IO2 formation is significant, the reason the HCHO yield is still 100% is because there is no reaction between the peroxy radical and SO₂, which is in agreement with the literature,²⁴ and the peroxy radical is titrated to HCHO via (R4-R6). In the case of NO, it is the peroxy radical that reacts rapidly with the NO (R8) to form HCHO, but there is no significant reaction between the CH₂OO and NO, in accord with the results from Welz et al.,5 and therefore HCHO is formed on a slow timescale via reaction (R3). This again leads to 100% yield of HCHO in the system independent of total pressure, in accord with the data.

Thus, the fractional contributions of the fast and slow growth processes to the total HCHO yields in the presence of NO and SO₂ can be used to identify the yields of CH₂OO and CH₂IO₂ from the reaction of CH₂I with O₂. The fractional contribution of the fast growth process to the total HCHO yield in the presence of NO thus reflects the yield of CH₂IO₂ from (R2) (*i.e.* $Y_{\text{CH}_2\text{IO}_2} = k_{2b}[\text{M}]/(k_{2a} + k_{2b}[\text{M}]) = f_{\text{NO}}$ and $Y_{\text{CH}_2\text{OO}} = k_{2a}/(k_{2a} + k_{2b}[\text{M}]) = 1 - f_{\text{NO}}$), while the fractional contribution of the fast growth process to the total HCHO yield in the presence of SO₂ reflects the yield of CH₂OO from (R2) (*i.e.* $Y_{\text{CH}_2\text{OO}} = k_{2a}/(k_{2a} + k_{2b}[\text{M}]) = f_{\text{SO}_2}$ and $Y_{\text{CH}_2\text{IO}_2} = k_{2b}[\text{M}]/(k_{2a} + k_{2b}[\text{M}]) = 1 - f_{\text{SO}_2}$).

Fig. 2 also shows the Stern-Volmer analysis for CH₂OO yields determined by the SO₂ and NO experiments (*i.e.* Stern-Volmer plots for $1/f_{\rm SO_2}$ and $1/(1-f_{\rm NO})$, respectively). Experiments with SO₂ (triangles) give $k_{\rm 2b}/k_{\rm 2a} = (0.95 \pm 0.24) \times 10^{-19}$ cm³, while those with NO (circles) give $k_{\rm 2b}/k_{\rm 2a} = (1.33 \pm 0.31) \times 10^{-19}$ cm³, with intercepts of 1.46 \pm 0.25 and 1.41 \pm 0.30, respectively. Constraining the intercepts to unity in the fits to data from the SO₂ and NO experiments gives $k_{\rm 2b}/k_{\rm 2a} = (1.37 \pm 0.10) \times 10^{-19}$ cm³ and $k_{\rm 2b}/k_{\rm 2a} = (1.71 \pm 0.16) \times 10^{-19}$ cm³, respectively.



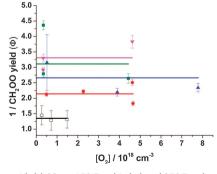


Fig. 4 Inverse of CH_2OO yields from $CH_2I + O_2$ as a function of $[O_2]$ for experiments with (a) SO_2 at 150 Torr (circles) and 350 Torr (squares); (b) NO at 50 Torr (open squares), 150 Torr (circles), 250 Torr (triangles), 350 Torr (filled squares) and 450 Torr (inverted triangles). Horizontal lines show the average inverse CH_2OO yield at each pressure for all experiments SO_2 (panel a) and NO (panel b). Error bars are 1σ in the fits to eqn (4).

PCCP

Further details can be found in the ESI.† The relative errors in the SO_2 and NO experiments are typically larger than those for the iodine atom experiments owing to the need to fit a greater number of parameters in eqn (4) compared to eqn (1), and the smaller range of pressures in the Stern–Volmer plot for which the yields can be determined by the SO_2 or NO method (at low and high pressures, where one of CH_2OO or CH_2IO_2 dominates the HCHO growth it is difficult to resolve the two growth components, and thus to retrieve the relative yields, in the fit to eqn (4)). From Fig. 2, the fact that within error there is reasonable agreement in the CH_2OO yields from the HCHO and the iodine atom experiments is further indication that all the sources of

HCHO in each of the systems are understood and defined.

Experiments in both SO2 and NO were performed over a range of O2 concentrations, with measurements taken using 100% O₂ buffer gas in both cases (see Fig. 4), in order to test if O₂ has a significant effect on the CH2OO yield. In contrast to the work of Huang et al., 10 no dependence of k_{2b}/k_{2a} on $[O_2]$ was observed in any of our measurements. A fit to all our data reported here gives $k_{2b}/k_{2a} = (1.90 \pm 0.22) \times 10^{-19} \text{ cm}^{-3}$, with an intercept of (1.10 \pm 0.23). Huang et al. noted that their observed difference in CH₂IO₂[#] stabilisation efficiency by N₂ and O₂ was an unusual result, with N2 and O2 often displaying similar collisional stabilisation efficiencies. It was proposed that O2 may not be acting as a simple collision partner to remove excess energy in CH₂IO₂[#], but that there may be a reactive process occurring between O2 and CH₂IO₂[#], potentially resulting in production of HCHO, IO and O₂. However, an investigation of CH₂I + O₂ by Gravestock et al. 15 could not identify IO as a product of the reaction even when more than 10% of O2 was present at 30 Torr total pressure, and our measurements of HCHO yields in this work are not consistent with the production of HCHO from this reaction.

At present, there does not appear to be any simple explanation as to the differences between this work and the work of Huang et~al. in the apparent yields of CH₂OO and CH₂IO₂ from CH₂I + O₂ as a function of pressure. While the work of Huang et~al. indicates a CH₂OO yield of only \sim 4% in air at 760 Torr, our results indicate a yield of \sim 18%, with potentially significant implications for the oxidation chemistry of halogen containing organic compounds and for our understanding of atmospheric chemistry in marine regions with high concentrations of species such as CH₂I₂. $^{26-32}$

In conclusion, we have measured the yields of CH₂OO and CH₂IO₂ from the reaction of CH₂I radicals with O₂ as a function of total pressure and as a function of [N₂] and [O₂] using three complementary methods. Results from the three methods are similar, with no observed dependence of the CH₂OO yield on [O₂]. We estimate that the reaction between CH₂I and O₂ reaction has a yield of $\sim 18\%$ of the CH₂OO Criegee biradical at atmospheric pressure.

Acknowledgements

The authors are grateful to the National Centre for Atmospheric Science (NCAS) and the Engineering and Physical Sciences Research Council (EPSRC, grant reference EP/J010871/1) for funding.

References

- 1 D. Johnson and G. Marston, *Chem. Soc. Rev.*, 2008, 37, 699–716.
- 2 R. Criegee and G. Wenner, *Justus Liebigs Ann. Chem.*, 1949, 564, 9–15.
- 3 R. Criegee, Angew. Chem., Int. Ed. Engl., 1975, 14, 745-752.
- 4 C. A. Taatjes, G. Meloni, T. M. Selby, A. J. Trevitt, D. L. Osborn, C. J. Percival and D. E. Shallcross, *J. Am. Chem. Soc.*, 2008, **130**, 11883–11885.
- 5 O. Welz, J. D. Savee, D. L. Osborn, S. S. Vasu, C. J. Percival, D. E. Shallcross and C. A. Taatjes, *Science*, 2012, 335, 204–207.
- 6 C. A. Taatjes, O. Welz, A. J. Eskola, J. D. Savee, D. L. Osborn, E. P. F. Lee, J. M. Dyke, D. W. K. Mok, D. E. Shallcross and C. J. Percival, *Phys. Chem. Chem. Phys.*, 2012, 14, 10391–10400.
- 7 J. M. Beames, F. Liu, L. Lu and M. I. Lester, *J. Am. Chem. Soc.*, 2012, **134**, 20045–20048.
- 8 Y.-T. Su, Y.-H. Huang, H. A. Witek and Y.-P. Lee, *Science*, 2013, **340**, 174–176.
- 9 C. A. Taatjes, O. Welz, A. J. Eskola, J. D. Savee, A. M. Scheer, D. E. Shallcross, B. Rotavera, E. P. F. Lee, J. M. Dyke, D. K. W. Mok, D. L. Osborn and C. J. Percival, *Science*, 2013, 340, 177–180.
- 10 H. Huang, A. J. Eskola and C. A. Taatjes, *J. Phys. Chem. Lett.*, 2012, 3, 3399–3403.
- 11 S. Enami, T. Yamanaka, S. Hashimoto, M. Kawasaki, K. Tonokura and H. Tachikawa, *Chem. Phys. Lett.*, 2007, 445, 152–156.
- 12 S. Enami, Y. Sakamoto, T. Yamanaka, S. Hashimoto, M. Kawasaki, K. Tonokura and H. Tachikawa, *Bull. Chem. Soc. Jpn.*, 2008, 81, 1250–1257.
- S. Enami, J. Ueda, M. Goto, Y. Nakano, S. Aloisio,
 S. Hashimoto and M. Kawasaki, *J. Phys. Chem. A*, 2004,
 108, 6347–6350.
- 14 J. Sehested, T. Ellermann and O. J. Nielsen, *Int. J. Chem. Kinet.*, 1994, **26**, 259–272.
- 15 T. J. Gravestock, M. A. Blitz, W. J. Bloss and D. E. Heard, *ChemPhysChem*, 2010, **11**, 3928–3941.
- 16 G. Hancock and V. Haverd, Chem. Phys. Lett., 2003, 372, 288–294.
- 17 H. M. Su, W. T. Mao and F. N. Kong, *Chem. Phys. Lett.*, 2000, 322, 21–26.
- 18 U. Bley, F. Temps, H. G. Wagner and M. Wolf, Ber. Bunsen-Ges. Phys. Chem., 1992, 96, 1043–1048.
- 19 R. A. Alvarez and C. B. Moore, J. Phys. Chem., 1994, 98, 174–183.
- 20 A. J. Eskola, D. Wojcik-Pastuszka, E. Ratajczak and R. S. Timonen, *Phys. Chem. Chem. Phys.*, 2006, **8**, 1416–1424.
- 21 A. Masaki, S. Tsunashima and N. Washida, *J. Phys. Chem.*, 1995, **99**, 13126–13131.
- 22 J. C. Ianni, *Kintecus, Windows Version 2.80*, 2002, www. kintecus.com.
- 23 L. Vereecken, H. Harder and A. Novelli, *Phys. Chem. Chem. Phys.*, 2012, **14**, 14682–14695.

24 P. D. Lightfoot, R. A. Cox, J. N. Crowley, M. Destriau, G. D. Hayman, M. E. Jenkin, G. K. Moortgat and F. Zabel, Atmos. Environ., Part A, 1992, 26, 1805–1961.

Communication

- 25 R. Atkinson, D. L. Baulch, R. A. Cox, J. N. Crowley, R. F. Hampson, R. G. Hynes, M. E. Jenkin, M. J. Rossi and J. Troe, Atmos. Chem. Phys., 2006, 6, 3625–4055.
- 26 C. M. Roehl, J. B. Burkholder, G. K. Moortgat, A. R. Ravishankara and P. J. Crutzen, J. Geophys. Res., Atmos., 1997, 102, 12819–12829.
- 27 L. J. Carpenter, W. T. Sturges, S. A. Penkett, P. S. Liss, B. Alicke, K. Hebestreit and U. Platt, *J. Geophys. Res.*, [Atmos.], 1999, **104**, 1679–1689.
- 28 L. J. Carpenter, Chem. Rev., 2003, 103, 4953-4962.

- 29 C. Ordonez, J. F. Lamarque, S. Tilmes, D. E. Kinnison, E. L. Atlas, D. R. Blake, G. S. Santos, G. Brasseur and A. Saiz-Lopez, Atmos. Chem. Phys., 2012, 12, 1423–1447.
- 30 A. Saiz-Lopez, J. M. C. Plane, A. R. Baker, L. J. Carpenter, R. von Glasow, J. C. G. Martin, G. McFiggans and R. W. Saunders, *Chem. Rev.*, 2012, **112**, 1773–1804.
- 31 A. Saiz-Lopez and R. von Glasow, *Chem. Soc. Rev.*, 2012, 41, 6448–6472.
- 32 L. J. Carpenter, S. D. Archer and R. Beale, *Chem. Soc. Rev.*, 2012, 41, 6473-6506.
- 33 T. J. Dillon, M. E. Tucceri, R. Sander and J. N. Crowley, *Phys. Chem. Chem. Phys.*, 2008, **10**, 1540–1554.