

This is a repository copy of Characterizing altruistic motivation in potential volunteers for SARS-CoV-2 challenge trials.

White Rose Research Online URL for this paper: <u>https://eprints.whiterose.ac.uk/193038/</u>

Version: Published Version

Article:

Marsh, A.A., Magalhaes, M., Peeler, M. et al. (6 more authors) (2022) Characterizing altruistic motivation in potential volunteers for SARS-CoV-2 challenge trials. PLoS ONE, 17 (11). e0275823. ISSN 1932-6203

https://doi.org/10.1371/journal.pone.0275823

Reuse

This article is distributed under the terms of the Creative Commons Attribution (CC BY) licence. This licence allows you to distribute, remix, tweak, and build upon the work, even commercially, as long as you credit the authors for the original work. More information and the full terms of the licence here: https://creativecommons.org/licenses/

Takedown

If you consider content in White Rose Research Online to be in breach of UK law, please notify us by emailing eprints@whiterose.ac.uk including the URL of the record and the reason for the withdrawal request.



eprints@whiterose.ac.uk https://eprints.whiterose.ac.uk/



G OPEN ACCESS

Citation: Marsh AA, Magalhaes M, Peeler M, Rose SM, Darton TC, Eyal N, et al. (2022) Characterizing altruistic motivation in potential volunteers for SARS-CoV-2 challenge trials. PLoS ONE 17(11): e0275823. https://doi.org/10.1371/journal. pone.0275823

Editor: Paolo Roma, Sapienza, University of Rome, ITALY

Received: July 30, 2021

Accepted: September 23, 2022

Published: November 2, 2022

Copyright: © 2022 Marsh et al. This is an open access article distributed under the terms of the <u>Creative Commons Attribution License</u>, which permits unrestricted use, distribution, and reproduction in any medium, provided the original author and source are credited.

Data Availability Statement: The anonymized data that support the findings of this study are available in: https://github.com/1DaySooner/attitudesHCT/ tree/submissionWitold with the identifier http://doi. org/10.5281/zenodo.4601486.

Funding: This study was supported by 1Day Sooner in the form of a grant as part of the Open Philanthropy Project, and in the form of salaries for authors SMR, VS, & JM. This study was also supported by 1Day Sooner in the form of additional financial support for MP. The specific roles of these **RESEARCH ARTICLE**

Characterizing altruistic motivation in potential volunteers for SARS-CoV-2 challenge trials

Abigail A. Marsh¹*, Monica Magalhaes², Matthew Peeler³, Sophie M. Rose⁴, Thomas C. Darton⁵, Nir Eyal^{2,6,7}, Josh Morrison⁸, Seema K. Shah^{9,10}, Virginia Schmit[®]

1 Department of Psychology, Georgetown University, Washington, DC, United States of America, 2 Center for Population-Level Bioethics, Rutgers University, New Brunswick, New Jersey, United States of America, 3 Department of Mathematics, Rowan-Cabarrus Community College, Salisbury, North Carolina, United States of America, 4 Department of Epidemiology, Johns Hopkins Bloomberg School of Public Health, Baltimore, Maryland, United States of America, 5 Department of Infection, Immunity and Cardiovascular Disease, University of Sheffield, Sheffield, United Kingdom, 6 Department of Health Behavior, Society and Policy, Rutgers School of Public Health, Piscataway, New Jersey, United States of America, 7 Department of Philosophy, Rutgers University, New Brunswick, New Jersey, United States of America, 8 1Day Sooner, Claymont, Delaware, United States of America, 9 Smith Child Health Outcomes, Research and Evaluation Center, Lurie Children's Hospital, Chicago, Illinois, United States of America, 10 Department of Pediatrics, Northwestern University Feinberg School of Medicine, Chicago, Illinois, United States of America

* aam72@georgetown.edu

Abstract

In human challenge trials (HCTs), volunteers are deliberately infected with an infectious agent. Such trials can be used to accelerate vaccine development and answer important scientific questions. Starting early in the COVID-19 pandemic, ethical concerns were raised about using HCTs to accelerate development and approval of a vaccine. Some of those concerns pertained to potential exploitation of and/or lack of truly informed consent from volunteers. Specific areas of concern arose around individuals who may be unusually riskseeking or too economically vulnerable to refuse the payments these trials provide, as opposed to being motivated primarily by altruistic goals. This pre-registered study is the first large-scale survey to characterize people who, early in the pandemic, expressed interest and intention to volunteer to participate in COVID-19 HCTs. We found that individuals expressing interest in SARS-CoV-2 HCTs exhibit consistently altruistic motivations without any special indication of poor risk perception or economic vulnerability. In finding that, early in the pandemic, COVID-19 HCTs were able to attract volunteers whose values align with the nature of these trials, and who are not unusually vulnerable to exploitation, this study may allay some ethical concerns about the volunteers interested in participating in such trials.

Introduction

The ongoing COVID-19 pandemic presents extraordinary threats to public health and human welfare. Economic and social recovery will require further development and testing of

authors are articulated in the 'author contributions' section. This study was also supported by National Science Foundation in the form of grants for MM, NE (2039320) and AAM (1729406). The funders had no role in study design, data collection and analysis, decision to publish, or preparation of the manuscript.

Competing interests: The authors have read the journal's policy and have the following competing interests: SMR and VS were employees of 1Day Sooner at the time of this study. JM is a current employee of 1Day Sooner. NE and AAM are on the Board of Advisors for 1Day Sooner. This does not alter our adherence to PLOS ONE policies on sharing data and materials. There are no patents, products in development or marketed products associated with this research to declare.

prevention strategies, including vaccines that are easier to provide, store, and deliver. More research on various vaccine dosing regimens is required, and vaccines may need to be updated to keep pace with emerging variants [1]. Human challenge trials (HCTs), in which volunteers are deliberately infected (or "challenged") with an infectious agent to test the efficacy of vaccine candidates, are among the most efficient and scientifically powerful approaches to testing vaccines and learning about early disease processes [2]. Well-designed HCTs can speed the development of improved vaccines and dosing regimens by selecting the most promising candidates to prioritize for further testing [3–8].

A salient feature of HCTs that sometimes makes them controversial is that HCTs require participants to consent to undergo an intervention—deliberate infection with a virus—that is expected to be harmful. By contrast, in clinical studies that aim to test an intervention's effectiveness participants consent to an intervention that has a chance of being beneficial. In this respect, HCTs are similar to phase 1 trials, in which safety, side effects, and other features of a new interventions are tested in healthy volunteers. In effectiveness trials, harm to participants, while possible, is generally an unintended side-effect.

The potential benefits from HCTs are largely societal, as participants themselves have little prospect of direct benefit. By contrast, the risks and burdens of HCTs-including infectionrelated risks, prolonged periods of biocontainment, and potential side effects from trial vaccines or treatments—fall largely on volunteers [9]. These risks and burdens (which are heightened by uncertainty about COVID-19 disease outcomes) coupled with the absence of obvious direct benefits for volunteers have led some bioethicists to suggest that HCTs using the novel coronavirus may be unethical [10-12]. Some commentators have worried (beginning long before the COVID-19 pandemic) that HCTs might attract healthy volunteers who are vulnerable to undue inducement or exploitation. This concern may be grounded in the literature about healthy volunteers who participate in phase 1 trials, where the frequent recruitment of financially desperate, predominantly poor and ethnic minority, often uninsured participants who may enroll in risky trials sequentially as a means to earn a living is often considered exploitative [13–15]. Elliott and Abadie [14] specifically cast doubt on claims that participants in phase 1 trials can plausibly be called "altruistic" or "volunteers". A related but distinct worry is that HCT volunteers may have problems understanding relevant risks, which might invalidate their consent or result in their exploitation [16, 17]. These concerns, alongside scientific uncertainty around COVID-19, have complicated decision-making about HCTs that could have speeded up COVID-19 vaccine research early in the pandemic [18]. As a result of such concerns, a COVID-19 HCT has been completed in the UK [19] only far later than it might have otherwise been done, when the uncertainty around the risks and benefits of these trials was very different than it had been at the time of this survey. This survey of early-pandemic intended HCT volunteers, assessing altruistic traits and indicators of vulnerability, may help preempt similar concerns, and resulting delays to highly socially beneficial research, in future pandemics.

Direct benefits to participants are not required for human subjects research to be considered ethical [20]. Instead, the totality of the benefits—including benefits to others—should be sufficient to justify the risks. HCTs should also be designed to expose participants to as few risks as possible, and participants must be able to provide valid informed consent [21]. This requires providing volunteers with the opportunity to evaluate the risks, benefits, and alternatives to any intervention to ensure that it reflects their goals, preferences, and values [22].

Given the altruistic nature of HCT participation—with volunteers required to take on personal risks and costs to achieve societal benefits—it would be ideal, from an ethical perspective, if volunteers demonstrated highly altruistic goals, values, and preferences. We do not take a position on whether altruistic motivation is required for HCTs to be permissible, or on whether participants' financial motivation (either alone or in addition to altruistic motivation) renders a study impermissible. However, participants in various other types of research are known to have mixed motivations (including both altruistic and non-altruistic motivations) [23]. Our stance is that it would be ideal if HCT volunteers had altruistic motivations in line with the goals of this type of research, which is primarily conducted to benefit others, as altruistic motivation would most clearly support understanding of the HCT goals and implications.

To date, few studies have examined why healthy volunteers consent to research with net risks and burdens to themselves, or whether their goals and values are compatible with ethical participation [24–30]. Stunkel and Grady's [23] meta-analysis of the literature on the motivations of healthy volunteers mainly investigated studies conducted in the United States and Europe. They found that, while financial motivation is the primary motivation for participation in most of the studies surveyed, most participants had mixed motivations that included helping others and contributing to science. They further found that the medical risk of a trial is the main disincentive to participate.

There have been few prior studies [25, 26, 31-33] that investigated volunteer motivations to participate in HCTs specifically. Two of these [31, 33] appear to survey participants of the same challenge trial. We included both for completeness even though both reports appear to refer to the same study. Generally, these studies also found that financial motivation is the primary motivation for participation. Two of these studies [25, 31] also mentioned access to health checks and screening tests as motivating factors. However, four of these studies [25, 31-33] surveyed HCT participants in developing countries, so their samples are also significantly unlike the sample surveyed for this report, which is mostly made up of intended volunteers from high-income countries. Kraft et al. [26] interviewed participants in controlled human malaria studies, which involves use of an established, safe challenge model that is very different from a challenge study with an emerging infectious disease. These studies [25, 26, 31-33] of HCT participants all also found altruistic motivation among the main motivating factors, whether from a desire to contribute to science, to contribute to the health of developing countries, or to contribute to the health of participants' own communities. No study to date has described the motivations of volunteers who have declared their willingness to participate in HCTs with the novel coronavirus.

To assess whether a group of individuals who proactively declared their interest in volunteering to participate in a COVID-19 HCT is in fact altruistically motivated (as, in our view, would be ideal), we conducted the first large-scale evaluation of characteristics of volunteers expressing interest in and intention to participate in COVID-19 HCTs, should they become available (henceforth referred to as "volunteers" for brevity, even though they would not have volunteered for a COVID-19 HCT at the time of the survey, as none had recruited; and are unlikely to ever have done so, given how few COVID -19 HCTs ever took place). Volunteers were recruited through the non-profit advocacy organization 1Day Sooner (https://www. 1daysooner.org/). 1Day Sooner was created in April 2020 to accelerate the deployment of effective vaccines by supporting preparation efforts for COVID-19 HCTs and to advocate on behalf of potential COVID-19 HCT volunteers. It curates the only centralized international database of volunteers who have indicated their willingness to partake in COVID-19 HCTs.

We hypothesized that COVID-19 HCT volunteerism reflects heightened altruistic values and preferences. In light of concerns that HCTs may attract participants who are unusually insensitive to risk or who are in dire economic need [10, 11, 26], we also tested the alternate hypotheses that COVID-19 HCTs attract participants who engage in elevated risk behaviors (including specifically health and safety related risk behaviors) or those who are economically or otherwise vulnerable to exploitation. Either of these issues could raise concerns about the ethical permissibility of COVID-19 HCTs. To test these hypotheses, we conducted a preregistered (<u>https://osf.io/fqyrb</u>) study in which we measured altruistic motivation, values, and behavior; risk preferences and behaviors, and sociodemographic variables in potential COVID-19 HCT volunteers.

Methods

Participants

2,910 individuals completed a 45-minute online survey that included indices of altruistic motivation, values, and behavior; an assessment of risk preferences and behaviors; and a survey of sociodemographic variables. Questions presented to the volunteer and control group are available in S4 File. The sample included 1,911 individuals, all of whom had previously indicated their interest in volunteering for COVID-19 HCTs prior to May 29, 2020, as well as 999 controls. Participant demographic characteristics are described in Table 1. Sample size was limited by the budget constraints of the non-profit advocacy organization 1Day Sooner. Volunteers were recruited through 1Day Sooner, and at the time of survey, none of these individuals had yet participated in a COVID-19 HCT (or had any opportunity to do so, as none had ever recruited participants at that point). Volunteers who had declared their interest in volunteering and provided their contact information as well as their interest in participating in research were recruited via email (Fig 1). Volunteers in the database were excluded from sampling if they were under age 18, responded 'no' to a query about wanting to participate in an HCT, declined to share their information with researchers, or declined to provide a response to a query about reasons for participating (open response format). Participants who responded to this question were not included in the analysis for this report if they responded in a language other than English, or if responses were too brief (<5 words) to ascertain fluency in English.

Control participants were recruited using a private research software company (Qualtrics Panel). Qualtrics identifies individuals through other survey-hosting platforms and the panel is recruited to be reflective of the population distribution captured by the 2019 United States Census. Of 28,593 individuals who were contacted by Qualtrics to participate as control subjects, 26,005 did not reply or declined to participate (9.1% response rate). The 2,588 who responded completed the survey via the Qualtrics platform, and 1,589 were excluded. 999 responses from control participants were analyzed for inclusion in this report.

Inclusion criteria for all participants included age greater than 18 years and demonstrated proficiency in English. All participants who completed the survey were compensated with \$5 USD in the form of an electronic gift card. Participants who expressed interest in completing the survey were allotted seven days to complete it at a time of their choosing, and could complete it in more than one sitting if they preferred. Those who did not complete the survey were sent follow-up emails on day 4 and day 6 to give them the opportunity to complete their response. The protocol was approved by the Institutional Review Board at Rutgers University (Study ID: Pro2020001023) and all participants provided electronic informed consent before beginning the survey. All statistical tests for this study were taken from the same sample and are two-tailed tests.

Survey instruments

Indices of altruistic values and preferences were assessed. First, the volunteer group selected their top three motivations for volunteering from a list of 10 possible motivations drawn from consultations with a panel of HCT researchers and bioethicists (<u>Table 2</u>). Two motivations were primarily altruistic in that they refer to outcomes for entities outside the self ("I wanted to help others and potentially save lives" and "I wanted to contribute to the progress of medicine"); the other 8 reflected various other motivations (e.g., "I wanted to receive the financial

	Volunteer Group	Control	
	(n = 1911)	(n = 999)	
	N.o. people (%)	N.o. people (%)	
Age			
18–25	252 (13.3)	91 (9.4)	
26–35	580 (30.7)	139 (14.4)	
36-45	419 (22.2)	195 (20.1)	
46-55	297 (15.7)	189 (19.5)	
56-65	229 (12.1)	139 (14.4)	
66-75	99 (5.2)	180 (18.6)	
76+	12 (0.6)	35 (3.5)	
Non-responses	23	31	
Gender			
Male	1151 (60.4)	436 (43.9)	
Female	673 (35.3)	522 (52.5)	
Self-identify/Prefer not to say	82 (4.3)	36 (3.6)	
Non-response	5	5	
Marital Status			
Single (never married)	976 (51.1)	289 (29.1)	
Married/Domestic partnership	664 (34.7)	523 (52.6)	
Divorced	200 (10.5)	121 (12.2)	
Widowed	27 (1.4)	48 (4.8)	
Separated	44 (2.3)	13 (1.3)	
Non-responses	0	5	
Race/Ethnicity			
Selected African (Yes/No (%Yes))	28/1883 (1.5)	95/904 (9.5)	
Selected Hispanic (Yes/No (%Yes))	133/1778 (7.0)	59/940 (5.9)	
Selected Caucasian (Yes/No (%Yes))	1595/316 (83.5)	706/293 (70.7)	
Selected Asian (Yes/No (% Yes))	162/1749 (8.5)	110/889 (12.4)	
Selected Native American (Yes/No (% Yes))	32/1879 (1.7)	19/980 (1.9)	
Employment (Top 5 categories listed)			
Employed	1009 (52.8)	394 (39.4)	
Self-employed/Freelance	197 (10.3)	52 (5.2)	
Retired	137 (7.2)	240 (24.0)	
Studying	121 (6.3)	36 (3.6)	
Unemployed/Looking for work	115 (6.0)	80 (8.0)	
Employment Status			
Employed full-time	941 (49.3)	323 (32.6)	
Unemployed	728 (38.2)	593 (59.9)	
Employed part-time	239 (12.5)	74 (7.5)	
Non-responses	3	9	
Income (in USD)			
Less than \$25K	211 (11.0)	217 (21.8)	
\$25K-\$50K	326 (17.1)	248 (24.9)	
\$50K-\$100K	512 (26.8)	203 (20.4)	
\$100K-\$200K	458 (24.0)	240 (24.1)	
Greater than \$200K	260 (13.6)	67 (6.7)	
Prefer not to say	143 (7.5)	21 (2.1)	

Table 1. Participant demographic characteristics.

(Continued)

	Volunteer Group	Control
	(n = 1911)	(n = 999)
	N.o. people (%)	N.o. people (%)
Non-responses	1	3
Have health insurance		
Yes	1683 (88.1)	877 (88.1)
No	180 (9.4)	95 (9.5)
Not sure	29 (1.5)	10 (1.0)
Prefer not to say	18 (0.9)	14 (1.4)
Non-responses	1	3
Have Children (Yes/No (% Yes))	549/1360 (28.8)	494/499 (49.7)
Non-responses	2	6
Number in Household (other than self)		
0	611 (32.2)	267 (27.0)
1	656 (34.5)	353 (35.7)
2	260 (13.7)	152 (15.4)
3	228 (12.0)	116 (11.7)
4	89 (4.7)	73 (7.4)
5+	56 (3.0)	29 (2.9)
Non-responses	11	9
Education Level		
Less than High School	4 (0.2)	22 (2.2)
High School Graduate/GED	84 (4.4)	163 (16.3)
Some college, no degree	218 (11.4)	149 (14.9)
Trade/Technical training	65 (3.4)	42 (4.2)
Associate degree	59 (3.1)	102 (10.2)
Bachelor's degree	684 (35.8)	280 (28.1)
Master's degree	498 (26.1)	172 (17.3)
Professional degree	119 (6.2)	44 (4.4)
Doctoral degree	180 (9.4)	23 (2.3)
Non-responses	0	2

Table 1. (Continued)

https://doi.org/10.1371/journal.pone.0275823.t001

reimbursement for participating" or "I was curious about COVID-19"). Controls did not complete this section.

Second, participants indicated their prior engagement in various altruistic behaviors that carry varying levels of risk and cost, including blood donation, registering to donate bone marrow, registering to be a deceased organ donor, donating money to charity, and living organ donation.

Third, participants completed two additional instruments assessing personality traits and risk perception: the Brief HEXACO inventory and the DOSPERT scale. The Brief HEXACO inventory is a 24-item measure assessing six dimensions of personality: <u>H</u>onesty-Humility, <u>E</u>motionality, <u>eX</u>traversion, <u>Ag</u>reeableness, <u>C</u>onscientiousness, and <u>O</u>penness to Experience [<u>34</u>, <u>35</u>]. Each item is rated on a five-point scale. Unlike five-factor inventories, HEXACO inventories include a subscale (Honesty-Humility) that specifically indexes attitudes and behaviors related to valuation of outcomes for others versus the self (such as exploitation, manipulation, or deceit) and has been consistently linked to prosocial motivation and behavior [<u>36–38</u>]. The DOSPERT scale is a 30-item index that assesses three primary components of

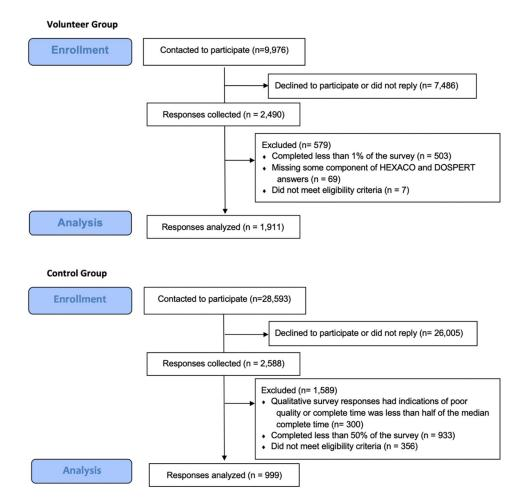


Fig 1. CONSORT diagram of volunteer and control group enrollment and analysis. 9,976 volunteers from the 1Day Sooner database who had indicated they were interested in contributing to further research were contacted to participate in this study. Of these, 7,486 volunteers did not reply or declined to participate. The remaining 2,490 volunteers completed the survey via the Qualtrics platform (25% response rate). 579 of these responses were ultimately excluded from the final analysis due to failure to complete sufficient portions of the survey, missing data, or submitting a birth date that indicated they were under 18 years of age. The remaining 1,911 responses were analyzed for inclusion in this report.

https://doi.org/10.1371/journal.pone.0275823.g001

risk attitudes (risk-taking, risk-perception and perceived expected benefits) across six broad decision categories: ethical, financial (divided into investment and gambling), health and safety, social, and recreational risks [39]. The *risk-taking scale* assesses respondents' likelihood of engaging in the risky activity or behavior, the *risk-perception scale* assesses how risky participants perceive each of these activities to be, and the *expected-benefits scale* assesses the degree to which participants perceive each activity to be beneficial. Responses are made using a 7-point scale (1 = Extremely unlikely/Not at all risky/No benefits at all, 7 = Extremely likely/ Extremely risky/Great benefits).

Finally, all participants completed an assessment of socioeconomic and other demographic variables (see <u>Table 1</u> for a description of these demographic characteristics). Regression models for all analyses included the covariates of age, gender, education level, income and country of residence to control for the potential influence of differences in these characteristics. Age was included as a continuous (scale) variable, centered at the mean age of 43.67 years. Gender

Motivation	Number (%) rating motivation in the top three reasons for volunteering ¹
I wanted to help others and potentially save lives	1832 (95.9)
I wanted to contribute to the progress of medicine	1513 (79.2)
I feel helpless and this is a way to do something positive	890 (46.6)
Another factor not mentioned	380 (19.9)
I wanted to be part of a clinical trial	348 (18.2)
I am likely to be infected by COVID-19 anyway	282 (14.8)
I was curious about COVID-19	170 (8.9)
I wanted to be guaranteed access to critical care should I be infected with COVID-19	156 (8.2)
I wanted to find out more about my own health	83 (4.3)
I wanted to receive the financial reimbursement for participating	79 (4.1)

¹ Since volunteers were asked to rate whether the choices above were in their top three reasons, percentages total 300% instead of 100% (with exceptions due to rounding).

https://doi.org/10.1371/journal.pone.0275823.t002

was analyzed as a categorical variable, broken down into male (reference), female, self-describe or prefer not to say. Education was analyzed as a categorical variable, broken down as less than high school (reference), high school or equivalent, trade or technical school, associate degree, some college, bachelor's degree, master's degree, professional or doctoral degree. Income was analyzed as a categorical variable with six categories—all listed in USD: less than \$25k annual household income (reference), \$25k-\$50k, \$50k-\$100k, \$100k-\$200k, greater than \$200k, and prefer not to say. Country of residence was dichotomized as non-US (reference) and US.

HEXACO analysis

Analyses were performed using the standard six established HEXACO dimensions [40], which are reliably linked to variation in social preferences behaviors, with Honesty-Humility in particular linked to variation in prosocial outcomes [36]. We analyzed HEXACO results using a confirmatory factor analysis (CFA) to assess the fit of the HEXACO model to the dataset after listwise removal of missing data (leaving n = 1700 for volunteers, n = 802 controls). Hu and Bentler [41] supported RMSEA measures cutoff scores of < 0.06 as a good fit, 0.07–0.08 as an acceptable fit, 0.08–0.10 as a limited fit, and > 0.10 as unfit, and supported CFI and TLI cutoffs of > 0.95 as a sufficient fit, 0.90–0.95 as an acceptable fit, and < 0.90 as a poor fit. The sample's HEXACO responses generally showed limited to poor fit

 $\left(\frac{2^2}{df} = 24.014, CFI = 0.544, TFI = 0.469, RMSEA = 0.096\right)$, (see <u>S1 Table</u> for a comparison of the CFA factor loadings and <u>S2 Table</u> for the original HEXACO dimensions by question). The results observed herein are consistent with observations by other researchers using this instrument [42, 43]. Some researchers attribute potential poor fit of the model to various inconsequential issues [44], while others are more concerned about poorly fitting models and argue that social desirability and acquiescence bias should be included in the model [45]. Still others suggest a poor fit of the model simply reflects the limited validity of these personality factors [46–48].

Factor loading scores on each HEXACO dimension were then calculated and compared across volunteer and control groups using an ANCOVA model controlling for age, income, education level, country of residence and gender. Subsequent analyses were conducted to determine the likelihood of participants being in the volunteer or control group based on their HEXACO scores. These analyses were initially conducted using a multivariate logistic regression containing only the six HEXACO dimensions as independent variables, and membership in the volunteer group as the dependent variable. An additional multivariate analysis including the demographic covariates of age, gender, education level, income, and US residency was then conducted.

DOSPERT analysis

Analyses using the DOSPERT scale were performed using the six original DOSPERT domains: Ethical, Financial—Investment, Financial—Gambling, Health/Safety, Recreational and Social [<u>39</u>, <u>49</u>]. We analyzed DOSPERT data using CFA to assess the fit of the data to the three DOS-PERT domains. A separate CFA was performed on each component of the DOSPERT scale (risk-taking, risk perception, and perceived expected benefits) with all three DOSPERT scales showing a marginally poor to acceptable level of fit (DOSPERT Preference:

 $\frac{\chi^2}{dt} = 9.894, CFI = 0.880, TFI = 0.866, RMSEA = 0.060, DOSPERT Risk:$

 $\frac{\chi^2}{dt} = 13.091, CFI = 0.859, TFI = 0.843, RMSEA = 0.070, DOSPERT Benefit:$

 $\frac{\chi^2}{df}$ = 13.393, *CFI* = 0.880, *TFI* = 0.866, *RMSEA* = 0.070) (See <u>S3-S5</u> Tables for a comparison of the CFA factor loadings for risk-taking behavior, risk perception, and expected benefits

respectively, and <u>S6 Table</u> for the original DOSPERT dimensions by question).

Factor loading scores for risk behaviors and evaluations were then calculated and compared across the volunteer and control groups using an ANCOVA model that included an additional covariate for age, and included the categorical variables of income, education level, gender, and country of residence as fixed effects to control for the potential role of demographic differences between volunteers and controls.

Statistical analysis

All statistical analyses were performed using the Statistical Product and Service Solutions statistical software package, version 27.0, and the Amos statistical software package, version 27.0 (SPSS, IBM Corporation, Armonk, NY).

Results

Socio-demographic variables

Most volunteers (66.2%) were between 18 and 45 years of age, identified as non-Hispanic white (78.5%), and had a bachelor's degree or higher (77.4%). A majority reported residing in the United States (81.5%), followed by Canada (7.6%), the United Kingdom (2.3%) and Germany (1.0%). Most volunteers had either private health insurance or access to healthcare through publicly-funded health systems (88.1%). Approximately one in three volunteers (32.0%) lived alone, and a similar proportion (34.4%) lived with only one other person. 28.7% of volunteers had at least one child. Half of volunteers were employed full-time (50.8%) and most (71.9%) reported an annual household income greater than \$50,000 USD. Of the total, 213 (11.5%) reported an annual household income less than \$25,000 USD; 23% of these (49/ 213) were students.

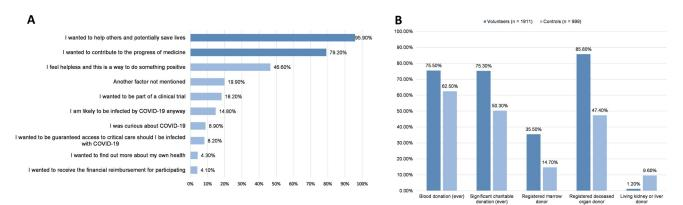
As shown in <u>Table 1</u>, there are noteworthy differences in demographic and socio-economic factors between the sample of volunteers and controls. This is to be expected: a group who became informed early in the pandemic about HCTs and 1DaySooner's initiative, and chose to proactively sign up, are not a random or representative slice of the population. Comparing

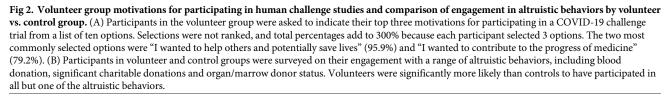
the two groups, more volunteers were male relative to the general population and controls. Only 35.3% of volunteers self-identified as female (3.2% self-identified as non-binary or transgender, and 1.1% did not specify their gender), whereas the control group, which was recruited to reflect general population demographics, had a more equal gender distribution. Volunteers were generally younger and more educated. Volunteers were also wealthier; assuming equal distribution within income categories, 61.9% of volunteers were above the U.S. median income (\$68,703 annually), compared to 45.7% of the control group. Of volunteers, 11.8% fell below the U.S. poverty line (\$26,172 annually for a family of four), compared to 23.0% of controls [50]. Volunteers and controls reported equal levels of health insurance.

Altruistic values and preferences

Following our pre-registered analysis plan, we conducted an exploratory factor analysis on responses to the 10 motivations for volunteering (see <u>S1 File</u>), which returned a three factor solution, with one factor comprising the two altruistic motivations. The percentages of participants who selected each of the motivations were calculated (<u>Table 2</u>). The two altruistic motivations were the only options selected by the majority of volunteers. Both altruistic motivations were selected by over three-quarters of volunteers ("I wanted to help others and potentially save lives" (95.9%) and "I wanted to contribute to the progress of medicine" (79.2%)). The third most highly ranked choice ("I feel helpless and this is a way to do something positive" (46.6%)) was selected by a minority of volunteers, as were the remaining options.

We next conducted chi-square tests to compare volunteers' and controls' prior engagement in altruistic behavior and found that volunteers were more likely than controls to have participated in all but one of these behaviors (Fig 2). More volunteers reported having previously donated blood (V: 75.5%, C: 62.5%, $\chi^2(1) = 54.020$, p<0.001), having donated significant amounts of money to charity (V: 75.3%, C: 50.3%, $\chi^2(1) = 175.374$, p<0.001), registering as a bone marrow donor (V: 35.5%, C: 14.7%, $\chi^2(1) = 124.284$, p<0.001) or being a registered deceased organ donor (V: 85.8%, C: 47.4%, $\chi^2(1) = 460.221$, p<0.001). More controls reported being living kidney or liver donors (V: 1.2%, C: 9.6%, $\chi^2(1) = 116.813$, p<0.001), but positive





https://doi.org/10.1371/journal.pone.0275823.g002

response rates for controls were implausibly high given the overall prevalence of living organ donation (per capita prevalence < 1 in 100,000), suggesting results for this question may not be reliable.

We next compared volunteer and control groups along each HEXACO fitted score using an ANCOVA model, controlling for age, income, education level, gender, and country of residence. Effect sizes were calculated using eta-squared (η^2) values [51], with effect sizes <0.01 considered trivial, effect sizes 0.01–0.06 small, effect sizes 0.06–0.14 medium, and effect sizes >0.14 large. Average scores for volunteers were significantly higher than controls on all but one of the HEXACO dimensions, with a large effect size obtained for both Honesty-Humility (V: 1.00, C: 0.86, p<0.001, η^2 = 0.156) and eXtraversion (V: 3.69, C: 3.17, p<0.001, η^2 = 0.141). In contrast, HCT volunteers scored lower on Emotionality, but this effect size was medium (V: -0.90, C: -0.60, p<0.001, η^2 = 0.090) (Table 3).

Volunteer-control logistic regression results. We used logistic regression analyses to predict the likelihood of a participant being in the volunteer group based solely on HEXACO outcomes. OR refers to the odds ratio, and Cohen's d is calculated from the odds ratio using the formula $d = \ln(OR) * \operatorname{sqrt}(3)/\operatorname{pi}[52, 53]$. Standard levels for Cohen's d [51] are as follows: 0.2 is a trivial effect size—0.2–0.5 is small—0.5–0.8 is medium, and greater than 0.8 is large.

Results indicated that HCT volunteer status was most strongly predicted by Honesty-Humility (OR: 4550.745, 95% CI: 914.088, 22655.685, d = 4.644) when controlling for the five other HEXACO dimensions. Openness to Experience was the next most strongly associated with volunteer group membership (OR: 8.612, 95% CI: 6.075, 12.209, d = 1.187). Emotionality (OR: 0.244, 95% CI: 0.105, 0.570, d = 0.778), eXtraversion (OR: 0.623, 95% CI: 0.449, 0.866, d = 0.261) and Conscientiousness (OR: 0.021, 95% CI: 0.005, 0.087, d = 2.130) were negatively predictive of volunteer status (i.e. more likely to predict control status). Agreeableness was not a statistically significant predictor. This model had a Cox & Snell R² = 0.239 and a -2 log-likelihood value of 2455.368. See <u>S2 File</u> for a brief discussion on the large observed odds ratio values.

We then added demographic covariates to the above model, including age, gender, education level, income, and country of residence to control for the potential influence of these differences between volunteers and controls. When controlling for the five other HEXACO dimensions, the results again indicated that HCT volunteer status was most strongly predicted by Honesty-Humility (OR: 162441.586, 95% CI: 19693.678, 1339885.277, d = 6.615) (<u>Table 4</u>). Openness to Experience was the next most strongly associated with volunteer group membership (OR: 10.089, 95% CI: 6.417, 15.862, d = 1.274). Emotionality (OR: 0.238, 95% CI: 0.080,

Table 3.	Comparisons of HEXACO fitted scores b	v volunteer vs.	control grou	p membership.

	Volun	iteer Group	(Control	p-value	η2
	(n	(n = 1700)		(n = 802)		
	Mean (SE)	95% CI	Mean (SE)	95% CI		
Honesty-Humility (H)	0.997 (0.003)	0.991, 1.004	0.859 (0.005)	0.849, 0.869	< 0.001	0.156
Emotionality (E)	-0.904 (0.010)	-0.924, -0.885	-0.603 (0.015)	-0.633, -0.572	< 0.001	0.090
eXtraversion (X)	3.689 (0.013)	3.663, 3.715	3.171 (0.021)	3.131, 3.211	< 0.001	0.141
Agreeableness (A)	2.342 (0.011)	2.320, 2.364	1.944 (0.017)	1.911, 1.978	< 0.001	0.123
Conscientiousness (C)	1.167 (0.005)	1.156, 1.177	1.004 (0.008)	0.988, 1.020	< 0.001	0.093
Openness to Experience (O)	2.097 (0.009)	2.078, 2.115	1.815 (0.014)	1.787, 1.843	< 0.001	0.089

Marginal means by group are the means for the two groups controlled for all covariates (assuming the mean age of the sample of 43.58). P-values were calculated using F-tests. Effect sizes were calculated using eta-squared (η^2), with cutpoints for small, medium, and large effects defined as 0.01, 0.06, and 0.14 respectively.

https://doi.org/10.1371/journal.pone.0275823.t003

HEXACO Dimension	Wald statistic	p-value	Odds Ratio	95% CI for OR	Cohen's d
Honesty/Humility	124.207	< 0.001	162441.586	19693.678, 1339885.277	6.615
Emotionality	6.644	0.010	0.238	0.080, 0.709	0.791
eXtraversion	0.917	0.338	0.810	0.527, 1.246	
Agreeableness	0.009	0.923	0.968	0.498, 1.882	
Conscientiousness	23.310	< 0.001	0.012	0.002, 0.071	2.438
Openness to Experience	100.240	< 0.001	10.089	6.417, 15.862	1.274

Table 4. Odds of challenge volunteer membership by HEXACO dimension using logistic regression model, adjusted for gender, age, education, country of residence and income.

https://doi.org/10.1371/journal.pone.0275823.t004

0.709, d = 0.791) and Conscientiousness (OR: 0.012, 95% CI: 0.002, 0.071, d = 2.438) were negatively predictive of volunteer status (i.e. more likely to predict control status). The other two dimensions were not statistically significant predictors.

In addition, education level and income were both found to be significantly associated with volunteer group membership with a large effect size (Table 5). For example, study participants with an education level equivalent to a Bachelor's degree had 264-fold increased odds of being a member of the volunteer group compared to those with less than high school equivalent education (OR: 264.752, p<0.001, d = 3.076). Participants with an annual income of greater than \$200,000 had 4.5-fold odds of being a member of the volunteer group compared to those earning less than \$25,000 annually. This model had a total Cox & Snell R² = 0.439 (with HEXACO dimension covariates accounting for 16.4% of R²) and a -2 log-likelihood value of 2248.019, indicating that the addition of demographic covariates improved the fit of the model overall.

Risk sensitivity

We next compared risk behaviors and evaluations across the two groups. We predicted that volunteers would not, in general, exhibit more risk-taking behaviors or risk insensitivity

Covariate	Category	Wald	p-value	Odds Ratio	Cohen's d
Age		203.985	< 0.001	0.935	0.037
Country of Residence	US Resident	65.325	< 0.001	0.021	2.130
Gender	Female	67.567	< 0.001	0.331	0.610
	Self-Describe	8.271	0.004	3.883	0.748
	Prefer not to say	1.182	0.227	0.570	
Education	High School	12.908	< 0.001	41.749	2.057
	Associate	17.209	< 0.001	79.712	2.414
	Some college	23.213	< 0.001	149.909	2.762
	Bachelor's	29.026	< 0.001	264.752	3.076
	Masters	32.782	< 0.001	388.911	3.288
	Doctoral	39.235	< 0.001	862.968	3.727
	Professional	24.385	< 0.001	185.920	2.881
	Trade/Technical	20.810	< 0.001	132.826	2.695
Income	\$25k-\$50k	5.403	0.020	1.686	0.288
	\$50k-\$100k	25.936	< 0.001	3.091	0.622
	\$100k-\$200k	8.541	0.003	1.901	0.354
	\$200k +	28.533	< 0.001	4.545	0.835
	Prefer not to say	44.834	< 0.001	13.426	1.432

Table 5. Odds of challenge volunteer membership by gender, age, education, country of residence and income using logistic regression model, adjusted for HEX-ACO dimensions.

https://doi.org/10.1371/journal.pone.0275823.t005

relative to controls [54]. We compared groups on the six DOSPERT risk domains for each of the three components using an ANCOVA model (S7 Table), which included additional covariates for age, income, education level, gender, and US residency to control for the potential role of demographic differences between volunteers and controls. Results indicated that volunteers differed from controls in risk-taking attitudes in all domains except for financial investment. However, the volunteer group was not consistently the more risk-seeking group. Relative to controls, volunteers demonstrated greater risk-aversion in the domains of ethics (V: 1.46, C: 2.34, p<0.001, $\eta^2 = 0.136$), financial-gambling scenarios (V: 1.40, C: 2.34, p<0.001, $\eta^2 = 0.107$), and health and safety (V: 2.43, C: 2.94, p<0.001, $\eta^2 = 0.047$), albeit at a lower effect size than the previous two. By contrast, volunteers were more risk-seeking than controls with respect to recreational activities and social behaviors (for example, challenging norms or authority). The effect size of risk-seeking was greatest within the social domain (V: 2.59, C: 2.14, p<0.001, $\eta^2 = 0.129$).

We also identified significant differences between volunteers and controls on the *risk-perception* component of the DOSPERT across all domains, with the exception of the ethical domain. Volunteers perceived higher levels of risk than controls in the domain of financial-gambling, and perceived less risk than controls in the domains of financial investing, health and safety, recreational activities, and social behaviors. The effect sizes were mostly small or trivial ($\eta^2 < 0.06$), except for the perception of social behavior risk perception, (V: 1.62, C: 1.99, p < 0.001, $\eta^2 = 0.066$).

Finally, with respect to the *perceived-benefits scale* of the DOSPERT, volunteers perceived risk-taking behaviors in the ethical (V: 1.87, C: 2.62, p < 0.001, $\eta^2 = 0.097$), financial-gambling (V: 1.96, C: 2.82, p < 0.001, $\eta^2 = 0.075$), and health and safety domains (V: 1.62, C: 2.35, p < 0.001, $\eta^2 = 0.100$) as significantly less beneficial than did controls (all medium effect sizes). Exceptions included the recreational (V: 2.50, C: 2.36, p = 0.005, $\eta^2 = 0.003$) and social domains (V: 2.91, C: 2.63, p < 0.001, $\eta^2 = 0.025$), which volunteers perceived as more beneficial than did controls (although differences had trivial and small effect sizes, respectively). See <u>S3 File</u> for Dospert Fitted Score Descriptive Statistics for risk-taking likelihood, risk perception and expected benefits.

Further analyses regarding risk-perception relating to COVID-19 and volunteering for HCT participation identified in the pre-registration plan were beyond the scope of this paper and will be discussed in forthcoming papers.

Discussion

Together, these results indicate that the characteristics of individuals expressing interest in and intention to volunteer for COVID-19 HCTs do not substantiate concerns regarding vulnerability or undue influence. Interest in volunteerism was overwhelmingly associated with heightened altruistic motivation and behavior. Nearly all volunteers reported altruistic motivations for volunteering, and demonstrated high levels of prior engagement in other forms of altruism, including donating blood, donating money to charity, and registering as living marrow donors and deceased organ donors. Volunteers also scored higher in personality traits like Honesty-Humility that reflect high valuation of others relative to the self [36]. Together, these metrics suggest that those who express interest in participating in COVID-19 HCTs (the benefits of which primarily accrue to others) exhibit reliably altruistic motivations, preferences, and values consistent with the nature of these trials.

We did not find evidence that interest in COVID-19 HCT volunteerism is disproportionately associated with psychological or demographic factors that might raise ethical concerns. Comparing risk perceptions and behaviors between volunteers and controls, we found that group differences were generally small in magnitude and did not suggest that volunteers were generally insensitive to factors that compromise physical health or safety. Although volunteers indicated that they would be more likely than controls to take risks in social, recreational, and investment domains, they indicated being less likely to take risks in the health and safety domain. Group differences in ratings may reflect in part the different risk/benefit profiles that the two groups perceived for different categories of risk. Volunteers perceived slightly lower risks in the health and safety domain than controls ($\eta^2 = 0.003$), but also perceived lower benefits to activities in that domain ($\eta^2 = 0.100$).

We also found no evidence that interest in COVID-19 HCT volunteerism is associated with high levels of socioeconomic vulnerability that might make volunteers subject to exploitation. Still, we cannot rule out the possibility that, had COVID-19 HCTs happened at that time, financial compensation may nonetheless have attracted people seeking economic gain, which might be construed as coercion or undue inducement to participate (although genuine offers of financial compensation are not considered coercive among bioethicists, see Largent et al. [55] for a review of the debate on coercion and undue inducement). Our results suggest that such HCTs would likely have been able to attract participants with non-economic motives, as volunteers in our sample reported higher levels of income and education relative to population medians and relative to controls, and equivalent levels of health insurance as controls. Even if some volunteers were attracted to participating in HCTs by the financial compensation, it still seems better if study participation aligns with participants' existing altruistic traits than for participants to be induced by compensation to engage in a study that is not consistent with their values. Even for a primarily economically motivated volunteer, therefore, it is ethically preferable if there is also altruistic motivation. The high median educational attainment of volunteers (over three-quarters of whom reported having a bachelor's degree or higher) also matters, as it suggests that volunteers are relatively well-positioned to understand the information disclosed during the consent process [56].

Of note, the majority of volunteers were male and between the ages of 18 and 45. A high proportion (78.5%) identified as non-Hispanic white. These socio-demographic variables confer both risk factors for and protective factors against serious COVID-19 outcomes. It is generally accepted that HCTs should include only young and medically healthy volunteers [2, 57], but the role that other socio-demographic risk factors should play in volunteer enrollment is debated. Male biological sex confers clear risks of serious illness or death following COVID-19 infection, with males' average case-fatality ratio being 1.7 times higher than females', an effect thought to reflect sex-based differences in innate and adaptive immune responses [58, 59]. COVID-19 related fatalities and hospitalizations are dramatically elevated among participants who identify as Black, Latino, and Native American in the US, as well as those of Asian ancestry in the UK. These findings are likely due to structural inequities and socioeconomic factors affecting health [60]. Some advocates of COVID-19 HCTs have proposed including volunteers from diverse backgrounds to ensure adequate representation of demographic groups that have been hardest hit by the pandemic [61]. More than twenty percent of the over 38,000 volunteers recruited through 1Day Sooner come from underrepresented groups, suggesting that HCTs enrolling from this pool could include a diverse group of participants.

Notably, our sample of intended volunteers is in some ways similar to "typical" healthy volunteer research participants in clinical trials in that they are predominantly male. But they are markedly different from what has been observed in previous studies of phase I study participants [24, 62] in that the intended volunteers in our sample were less likely to belong to demographic or socioeconomic groups most vulnerable to exploitation, including ethnic minorities, low-income earners, or unemployed individuals. This suggests that existing concerns about healthy volunteers who participate in other types or research in different contexts, do not necessarily generalize to healthy volunteers who were willing to participate in a COVID-19 HCT early in the pandemic. One could speculate that the social salience of COVID-19 early in the pandemic and the resulting media attention given to vaccine trials, including the possibility of HCTs, raised awareness among a wider population than would normally know about opportunities to be a healthy volunteer in medical research. The extreme potential social value of HCTs as a way to speed up the development of the first COVID-19 vaccines could have spurred the altruistically motivated to seek out ways to contribute. If this is correct, then more media attention and more emphasis on the social benefits of other research using healthy volunteers might also help other research to recruit more altruistic volunteers, potentially reducing the prevalence of possibly exploitative recruitment of vulnerable participants.

Together, our findings are inconsistent with concerns expressed early in the pandemic that HCTs with the novel coronavirus would be "*prima facie* unethical" because they would be expected to follow a "pattern of exploitative recruitment" [11]. Whereas HCT recruitment could be viewed as inherently exploitative if it attracted volunteers who find participation "very attractive as a result of being in a socioeconomically disadvantaged position as a result of social injustice" [11] or whose volunteerism reflects "financial desperation" [63], our results indicate that such trials, in principle, tend to attract volunteers who are primarily motivated by altruism and do not on the whole exhibit any indicators of socioeconomic or psychological vulnerability to exploitation.

Our findings should be interpreted in light of certain limitations. First, the survey was conducted in a sample of early volunteers who signed up with 1Day Sooner in April and May of 2020, the earliest weeks of its creation. Volunteers sampled here comprise only a subset of the total number of people interested in participating in COVID-19 HCTs at that time, and so may not be representative of all volunteers, and those who have subsequently volunteered may be different. Further, we acknowledge that it is possible that the volunteers who completed our survey were on average more engaged, interested, or eager to volunteer than volunteers who did not complete the survey. It is possible that volunteers' responses were influenced by social desirability bias. However, it is unclear why HCT volunteers would experience greater social desirability bias than would those in the control group. Also arguing against social desirability bias driving our results were the consistent group differences across multiple prior altruistic behaviors. Multiple HEXACO scales are construed as desirable traits (including extraversion, agreeableness, conscientiousness, and openness) but the Honesty-Humility scale was most strongly associated with HCT volunteer status. If volunteers were simply selecting more socially desirable answers, they would have also self-reported themselves to be more agreeable, conscientious, etc., which was largely not the case.

We also cannot know what proportion of intended volunteers would have actually consented to participate in a COVID-19 HCT and passed exclusionary screening, if such a trial had taken place at the time of the survey. It is possible that this subset would be small or nonrepresentative of the volunteers characterized in our study, similar to observations that altruistic marrow donors represent only a fraction of those who initially volunteer to donate [64]. However, we cannot make assumptions regarding specific changes in the composition of volunteers. In addition, our sample of controls, while recruited to reflect national United States characteristics established by 2019 census data (including age, gender, education and income), are not truly representative of the United States population as a whole. We cannot rule out the possibility of volunteers having inaccurate perceptions of the risks of participating in a COVID-19 HCT: although we asked about respondents' perceptions of associated risks, there was no scientific consensus at the time that we could use as a standard to make claims about their accuracy. Nor can we rule out, based on our data, the possibility that COVID-19 HCT volunteerism reflects unmeasured biases related to the perception of risks and benefits, such as optimism bias [10, 65]; the so-called preventative or therapeutic fallacy, which reflects a common assumption that any treatment offered by medical professionals must be potentially beneficial [66, 67]; or unrealistic beliefs about potential personal gains. To some degree, such concerns can be resolved through a robust informed consent process [25, 26, 68], which is broadly viewed as possible for COVID-19 HCTs [2, 57, 69–71]. If, as our findings suggest, volunteers are mostly prepared to take the personal risks associated with such studies to benefit the greater good, then, given the large number of volunteers to come forth in a short amount of time, we can expect that there will be a sufficient number of altruistic volunteers able to provide valid consent to make these trials both ethical and feasible.

Lastly, our findings cannot be extrapolated to all HCTs, not even to all COVID-19 HCTs regardless of context. It cannot be assumed that this same pool of intended volunteers, or volunteers with similar characteristics, would continue to be willing to participate in COVID-19 HCTs at the current, later stage of the pandemic. The survey reported here captures a particular, early-pandemic social and medical context. This context, and the state of knowledge about the virus and vaccines, have changed dramatically since then and will continue to change. For the same reason, our findings should not be interpreted as applying to volunteers for HCTs in non-pandemic or non-epidemic contexts.

Conclusions

Self-interest is sometimes incorrectly assumed to be the central or sole value driving human decisions [72, 73], which may contribute to pervasive concerns that volunteerism for risky and primarily other-benefiting biomedical procedures inevitably, or almost inevitably, indicates undue inducement or failures of informed consent. However, people vary widely in their selfish versus altruistic preferences and values [36, 74]. Those who volunteer for biomedical procedures that confer net personal risks and burdens without direct benefits (like kidney and marrow donations) place unusually high value on others' welfare relative to their own [64, 75]. Such donations are now broadly accepted as ethical despite their risks and absence of direct benefits to volunteers because they are consistent with donors' values and preferences. In finding that COVID-19 HCTs can attract volunteers whose altruistic preferences and values align with the nature of these trials (and who are not unusually vulnerable to exploitation), the present report may allay some ethical concerns about the volunteers interested in participating in COVID-19 HCTs. Our findings also suggest that similarly altruistically motivated volunteers may come forward in the early stages of future pandemics, when the social value of HCTs is arguably highest. Therefore, in future early pandemics, the prima facie concerns about undue inducement or failure of consent, and common assumptions and worries about vulnerable healthy volunteers elsewhere in biomedical research, should not be assumed to apply to HCTs of an emerging pandemic pathogen.

Supporting information

S1 File. Motivation question EFA. (DOCX)
S2 File. Discussion on large observed odds ratio values. (DOCX)
S3 File. DOSPERT fitted score descriptive statistics. (DOCX)
S4 File. Survey questions.

(DOCX)

S1 Table. HEXACO factor loadings. (DOCX)

S2 Table. HEXACO factors for the 24-question HEXACO survey. (DOCX)

S3 Table. DOSPERT factor loadings: Risk-taking likelihood. (DOCX)

S4 Table. DOSPERT factor loadings: Risk perception. (DOCX)

S5 Table. DOSPERT factor loadings: Perceived benefits. (DOCX)

S6 Table. DOSPERT scale factors and corresponding questions in the survey. (DOCX)

S7 Table. Comparisons of DOSPERT risk attitude component scores. (DOCX)

Acknowledgments

Thanks to Jupiter Adams-Phipps, Steffen Kamenicek, and James Wilkinson for feedback and administrative assistance with this manuscript. Thanks to three anonymous reviewers for help-ful comments. Thank you to Rethink Priorities for feedback and commentary on statistical analyses for this project.

Author Contributions

Conceptualization: Abigail A. Marsh, Monica Magalhaes, Sophie M. Rose, Nir Eyal, Josh Morrison, Seema K. Shah.

Formal analysis: Matthew Peeler.

Methodology: Abigail A. Marsh, Matthew Peeler, Thomas C. Darton, Nir Eyal, Seema K. Shah.

Project administration: Monica Magalhaes, Virginia Schmit.

Visualization: Sophie M. Rose.

Writing - original draft: Abigail A. Marsh, Sophie M. Rose, Virginia Schmit.

Writing – review & editing: Abigail A. Marsh, Monica Magalhaes, Matthew Peeler, Thomas C. Darton, Nir Eyal, Seema K. Shah.

References

- 1. Callaway E, Ledford H. How to redesign COVID vaccines so they protect against variants. Nature. 2021 Jan 29; 590(7844):15–6. <u>https://doi.org/10.1038/d41586-021-00241-6</u> PMID: <u>33514888</u>
- World Health Organization. Key criteria for the ethical acceptability of COVID-19 human challenge studies [Internet]. World Health Organization; 2020 [cited 2022 Feb 17]. Report No.: WHO/2019-nCoV/ Ethics_criteria/2020.1. Available from: https://apps.who.int/iris/handle/10665/331976
- Meiring JE, Giubilini A, Savulescu J, Pitzer VE, Pollard AJ. Generating the Evidence for Typhoid Vaccine Introduction: Considerations for Global Disease Burden Estimates and Vaccine Testing Through Human Challenge. Clin Infect Dis. 2019 Oct 15; 69(Supplement_5):S402–7. <u>https://doi.org/10.1093/cid/ciz630</u> PMID: <u>31612941</u>

- Cooper MM, Loiseau C, McCarthy JS, Doolan DL. Human challenge models: tools to accelerate the development of malaria vaccines. Expert Rev Vaccines. 2019 Mar 4; 18(3):241–51. <u>https://doi.org/10. 1080/14760584.2019.1580577</u> PMID: <u>30732492</u>
- Roestenberg M, Hoogerwerf M-A, Ferreira DM, Mordmüller B, Yazdanbakhsh M. Experimental infection of human volunteers. Lancet Infect Dis. 2018 Oct 1; 18(10):e312–22. <u>https://doi.org/10.1016/S1473-</u> 3099(18)30177-4 PMID: 29891332
- Roestenberg M, Kamerling IMC, de Visser SJ. Controlled Human Infections As a Tool to Reduce Uncertainty in Clinical Vaccine Development. Front Med [Internet]. 2018 [cited 2022 Feb 17];5. Available from: https://www.frontiersin.org/articles/10.3389/fmed.2018.00297/full PMID: 30420951
- Sauerwein RW, Roestenberg M, Moorthy VS. Experimental human challenge infections can accelerate clinical malaria vaccine development. Nat Rev Immunol. 2011 Jan; 11(1):57–64. <u>https://doi.org/10. 1038/nri2902</u> PMID: <u>21179119</u>
- Hodgson SH, Mansatta K, Mallett G, Harris V, Emary KRW, Pollard AJ. What defines an efficacious COVID-19 vaccine? A review of the challenges assessing the clinical efficacy of vaccines against SARS-CoV-2. Lancet Infect Dis. 2021 Feb 1; 21(2):e26–35. <u>https://doi.org/10.1016/S1473-3099(20)</u> <u>30773-8</u> PMID: <u>33125914</u>
- Nguyen LC, Bakerlee CW, McKelvey TG, Rose SM, Norman AJ, Joseph N, et al. Evaluating Use Cases for Human Challenge Trials in Accelerating SARS-CoV-2 Vaccine Development. Clin Infect Dis. 2021 Feb 15; 72(4):710–5. <u>https://doi.org/10.1093/cid/ciaa935</u> PMID: <u>32628748</u>
- Kahn JP, Henry LM, Mastroianni AC, Chen WH, Macklin R. Opinion: For now, it's unethical to use human challenge studies for SARS-CoV-2 vaccine development. Proc Natl Acad Sci. 2020 Nov 17; 117 (46):28538–42. https://doi.org/10.1073/pnas.2021189117 PMID: 33122444
- Holm S. Controlled human infection with SARS-CoV-2 to study COVID-19 vaccines and treatments: bioethics in Utopia. J Med Ethics. 2020 Sep 1; 46(9):569–73. <u>https://doi.org/10.1136/medethics-2020-106476 PMID: 32616623</u>
- Bramble B. Challenge trials for a coronavirus vaccine are unethical–except for in one unlikely scenario. The Conversation [Internet]. 2020 Aug 24 [cited 2022 Feb 17]; Available from: <u>http://theconversation.</u> <u>com/challenge-trials-for-a-coronavirus-vaccine-are-unethical-except-for-in-one-unlikely-scenario-141035</u>
- Malmqvist E. "Paid to Endure": Paid Research Participation, Passivity, and the Goods of Work. The American Journal of Bioethics. 2019 Sep 2; 19(9):11–20. <u>https://doi.org/10.1080/15265161.2019</u>. <u>1630498</u> PMID: <u>31419192</u>
- Elliott C, Abadie R. Exploiting a Research Underclass in Phase 1 Clinical Trials. New England Journal of Medicine. 2008 May 29; 358(22):2316–7. <u>https://doi.org/10.1056/NEJMp0801872</u> PMID: <u>18509119</u>
- Elliott C. Commentary on Grady et al.: Using poor, uninsured minorities to test the safety of experimental drugs. Clinical Trials. 2017 Oct 1; 14(5):547–50.
- Miller FG, Grady C. The Ethical Challenge of Infection-Inducing Challenge Experiments. Clin Infect Dis. 2001 Oct 1; 33(7):1028–33. <u>https://doi.org/10.1086/322664</u> PMID: <u>11528576</u>
- Evers DL, Fowler CB, Mason JT, Minnall RK. Deliberate Microbial Infection Research Reveals Limitations to Current Safety Protections of Healthy Human Subjects. Sci Eng Ethics. 2015 Aug 1; 21 (4):1049–64. <u>https://doi.org/10.1007/s11948-014-9579-z PMID: 25150847</u>
- Risk Rosenheck M., benefit, and social value in Covid-19 human challenge studies: pandemic decision making in historical context. Monash Bioeth Rev [Internet]. 2022 Jun 15 [cited 2022 Aug 3]; Available from: https://doi.org/10.1007/s40592-022-00156-6
- Killingley B, Mann A, Kalinova M, Boyers A, Goonawardane N, Zhou J, et al. Safety, tolerability and viral kinetics during SARS-CoV-2 human challenge [Internet]. 2022 [cited 2022 Feb 17]. Available from: https://www.researchsquare.com/article/rs-1121993/v1
- 20. Miller FG. The Ethical Challenges of Human Research: Selected Essays. New York; Oxford: Oxford University Press; 2012.
- 21. National Commission for the Protection of Human Subjects of Biomedical and Behavioral Research. The Belmont Report [Internet]. US Department of Health & Human Services; 1979 [cited 2022 Feb 17]. Available from: <u>https://www.hhs.gov/ohrp/regulations-and-policy/belmont-report/read-the-belmont-report/index.html</u>
- 22. Schenker Y, Meisel A. Informed Consent in Clinical Care: Practical Considerations in the Effort to Achieve Ethical Goals. JAMA. 2011 Mar 16; 305(11):1130–1. <u>https://doi.org/10.1001/jama.2011.333</u> PMID: <u>21406651</u>
- Stunkel L, Grady C. More than the money: A review of the literature examining healthy volunteer motivations. Contemp Clin Trials. 2011 May 1; 32(3):342–52. <u>https://doi.org/10.1016/j.cct.2010.12.003</u> PMID: 21146635

- Grady C, Bedarida G, Sinaii N, Gregorio MA, Emanuel EJ. Motivations, enrollment decisions, and socio-demographic characteristics of healthy volunteers in phase 1 research. Clinical Trials. 2017 Oct 1; 14(5):526–36. <u>https://doi.org/10.1177/1740774517722130</u> PMID: <u>28783972</u>
- 25. Njue M, Njuguna P, Kapulu MC, Sanga G, Bejon P, Marsh V, et al. Ethical considerations in Controlled Human Malaria Infection studies in low resource settings: Experiences and perceptions of study participants in a malaria Challenge study in Kenya. Wellcome Open Res. 2018 Oct 29; 3:39. <u>https://doi.org/ 10.12688/wellcomeopenres.14439.2</u> PMID: <u>29806038</u>
- Kraft SA, Duenas DM, Kublin JG, Shipman KJ, Murphy SC, Shah SK. Exploring Ethical Concerns About Human Challenge Studies: A Qualitative Study of Controlled Human Malaria Infection Study Participants' Motivations and Attitudes. J Empir Res Hum Res Ethics. 2019 Feb 1; 14(1):49–60. <u>https://doi.org/10.1177/1556264618820219</u> PMID: 30585505
- Evans D. An activist's argument that participant values should guide risk-benefit ratio calculations in HIV cure research. J Med Ethics. 2017 Feb 1; 43(2):100–3. <u>https://doi.org/10.1136/medethics-2015-103120</u> PMID: 28062651
- Sylla L, Evans D, Taylor J, Gilbertson A, Palm D, Auerbach JD, et al. If We Build It, Will They Come? Perceptions of HIV Cure-Related Research by People Living with HIV in Four U.S. Cities: A Qualitative Focus Group Study. AIDS Res Hum Retroviruses. 2018 Jan 1; 34(1):56–66. <u>https://doi.org/10.1089/ AID.2017.0178</u> PMID: <u>29198134</u>
- Murray BR, Kratka A, Scherr KA, Eyal N, Blumenthal-Barby J, Freedberg KA, et al. What risk of death would people take to be cured of HIV and why? A survey of people living with HIV. J Virus Erad. 2019 Apr 1; 5(2):109–15. PMID: <u>31191914</u>
- Oguti B, Gibani M, Darlow C, Waddington CS, Jin C, Plested E, et al. Factors influencing participation in controlled human infection models: a pooled analysis from six enteric fever studies [version 1; peer review: 3 approved with reservations]. Wellcome Open Res. 2019 Oct 11; 4:153.
- Chi PC, Owino EA, Jao I, Olewe F, Ogutu B, Bejon P, et al. Understanding the benefits and burdens associated with a malaria human infection study in Kenya: experiences of study volunteers and other stakeholders. Trials. 2021 Jul 26; 22(1):494. <u>https://doi.org/10.1186/s13063-021-05455-7</u> PMID: <u>34311781</u>
- 32. Hoogerwerf M-A, de Vries M, Roestenberg M. Money-oriented risk-takers or deliberate decision-makers: a cross-sectional survey study of participants in controlled human infection trials. BMJ Open. 2020 Jul 26; 10(7):e033796. <u>https://doi.org/10.1136/bmjopen-2019-033796</u> PMID: <u>32713843</u>
- Jao I, Marsh V, Chi PC, Kapulu M, Hamaluba M, Molyneux S, et al. Deliberately infecting healthy volunteers with malaria parasites: Perceptions and experiences of participants and other stakeholders in a Kenyan-based malaria infection study. Bioethics. 2020; 34(8):819–32. <u>https://doi.org/10.1111/bioe.12781</u> PMID: 32643809
- 34. de Vries RE. The 24-item Brief HEXACO Inventory (BHI). J Res Personal. 2013 Dec 1; 47(6):871–80.
- Lee K, Ashton MC. Psychometric Properties of the HEXACO Personality Inventory. Multivar Behav Res. 2004 Apr 1; 39(2):329–58. https://doi.org/10.1207/s15327906mbr3902_8 PMID: 26804579
- Zettler I, Thielmann I, Hilbig BE, Moshagen M. The Nomological Net of the HEXACO Model of Personality: A Large-Scale Meta-Analytic Investigation. Perspect Psychol Sci. 2020 May 1; 15(3):723–60. <u>https://doi.org/10.1177/1745691619895036</u> PMID: 32324493
- Brocklebank S, Pauls S, Rockmore D, Bates TC. A spectral clustering approach to the structure of personality: Contrasting the FFM and HEXACO models. J Res Personal. 2015 Aug 1; 57:100–9.
- **38.** Weller JA, Tikir A. Predicting domain-specific risk taking with the HEXACO personality structure. J Behav Decis Mak. 2011; 24(2):180–201.
- Blais A-R, Weber EU. A Domain-Specific Risk-Taking (DOSPERT) Scale for Adult Populations. Judgm Decis Mak. 2006 Jul 1; 1(1):33–47.
- Ashton MC, Lee K, de Vries RE. The HEXACO Honesty-Humility, Agreeableness, and Emotionality Factors: A Review of Research and Theory. Personal Soc Psychol Rev. 2014 Feb 26; 18(2):139–52.
- 41. Hu L, Bentler PM. Cutoff criteria for fit indexes in covariance structure analysis: Conventional criteria versus new alternatives. Struct Equ Model Multidiscip J. 1999 Jan 1; 6(1):1–55.
- Dinić B. Comparison of three short six-factor personality instruments. Primenj Psihol. 2018; 11(2):189– 206.
- Borsboom D. The attack of the psychometricians. Psychometrika. 2006 Sep; 71(3):425. <u>https://doi.org/10.1007/s11336-006-1447-6</u> PMID: <u>19946599</u>
- 44. Hopwood CJ, Donnellan MB. How Should the Internal Structure of Personality Inventories Be Evaluated? Personal Soc Psychol Rev. 2010 Aug 1; 14(3):332–46. <u>https://doi.org/10.1177/ 1088868310361240</u> PMID: <u>20435808</u>

- 45. Anusic I, Schimmack U, Pinkus R, Lockwood P. The Nature and Structure of Correlations Among Big Five Ratings: The Halo-Alpha-Beta Model. J Pers Soc Psychol. 2009 Dec 1; 97:1142–56. <u>https://doi.org/10.1037/a0017159</u> PMID: <u>19968424</u>
- 46. Cramer AOJ, Van Der Sluis S, Noordhof A, Wichers M, Geschwind N, Aggen SH, et al. Dimensions of Normal Personality as Networks in Search of Equilibrium: You Can't like Parties if you Don't like People. Eur J Personal. 2012 Jul 1; 26(4):414–31.
- Wood D, Gardner MH, Harms PD. How functionalist and process approaches to behavior can explain trait covariation. Psychol Rev. 2015; 122(1):84–111. <u>https://doi.org/10.1037/a0038423</u> PMID: 25559291
- 48. Wood D. Testing the lexical hypothesis: Are socially important traits more densely reflected in the English lexicon? J Pers Soc Psychol. 2015; 108(2):317–35. <u>https://doi.org/10.1037/a0038343</u> PMID: <u>25603378</u>
- 49. Weber EU, Blais A-R, Betz NE. A domain-specific risk-attitude scale: measuring risk perceptions and risk behaviors. J Behav Decis Mak. 2002; 15(4):263–90.
- Semega J, Kollar M, Shrider EA, Creamer J. Income and Poverty in the United States: 2019 [Internet]. 2020 Sep [cited 2022 Feb 17]. Report No.: P60-270. Available from: <u>https://www.census.gov/library/publications/2020/demo/p60-270.html</u>
- 51. Cohen J. Statistical power analysis for the behavioral sciences. 2nd ed. Hillsdale, N.J.: L. Erlbaum Associates; 1988.
- 52. Hasselblad V, Hedges LV. Meta-analysis of screening and diagnostic tests. Psychol Bull. 1995; 117 (1):167–78. https://doi.org/10.1037/0033-2909.117.1.167 PMID: 7870860
- Chinn S. A simple method for converting an odds ratio to effect size for use in meta-analysis. Stat Med. 2000 Nov 30; 19(22):3127–31. <u>https://doi.org/10.1002/1097-0258(20001130)19:22<3127::aid-sim784>3.0.co;2-m PMID: 11113947</u>
- 54. Marsh AA, Stoycos SA, Brethel-Haurwitz KM, Robinson P, VanMeter JW, Cardinale EM. Neural and cognitive characteristics of extraordinary altruists. Proc Natl Acad Sci. 2014 Oct 21; 111(42):15036–41. https://doi.org/10.1073/pnas.1408440111 PMID: 25225374
- Largent EA, Lynch HF. Paying Research Participants: Regulatory Uncertainty, Conceptual Confusion, and a Path Forward. Yale J Health Policy Law Ethics. 2017; 17(1):61–141. PMID: <u>29249912</u>
- Christopher PP, Foti ME, Roy-Bujnowski K, Appelbaum PS. Consent Form Readability and Educational Levels of Potential Participants in Mental Health Research. Psychiatr Serv. 2007 Feb 1; 58(2):227–32. https://doi.org/10.1176/ps.2007.58.2.227 PMID: 17287380
- 57. Eyal N, Lipsitch M, Smith PG. Human Challenge Studies to Accelerate Coronavirus Vaccine Licensure. J Infect Dis. 2020 May 11; 221(11):1752–6. https://doi.org/10.1093/infdis/jiaa152 PMID: 32232474
- Scully EP, Haverfield J, Ursin RL, Tannenbaum C, Klein SL. Considering how biological sex impacts immune responses and COVID-19 outcomes. Nat Rev Immunol. 2020 Jul; 20(7):442–7. <u>https://doi.org/ 10.1038/s41577-020-0348-8</u> PMID: <u>32528136</u>
- 59. Peckham H, de Gruijter NM, Raine C, Radziszewska A, Ciurtin C, Wedderburn LR, et al. Male sex identified by global COVID-19 meta-analysis as a risk factor for death and ITU admission. Nat Commun [Internet]. 2020 Dec 9 [cited 2022 Feb 17];11(1). Available from: <u>https://www.nature.com/articles/ s41467-020-19741-6 https://doi.org/10.1038/s41467-020-19741-6 PMID: 33298944</u>
- Rossen LM, Branum AM, Ahmad FB, Sutton P, Anderson RN. Excess Deaths Associated with COVID-19, by Age and Race and Ethnicity—United States, January 26–October 3, 2020. Morb Mortal Wkly Rep. 2020 Oct 23;69(42):1522–7.
- McPartlin SO, Morrison J, Rohrig A, Weijer C. Covid-19 vaccines: Should we allow human challenge studies to infect healthy volunteers with SARS-CoV-2? BMJ. 2020 Nov 9; 371:m4258. <u>https://doi.org/</u> 10.1136/bmj.m4258 PMID: 33168564
- Kalbaugh CA, Kalbaugh JM, McManus L, Fisher JA. Healthy volunteers in US phase I clinical trials: Sociodemographic characteristics and participation over time. PLOS ONE. 2021 Sep 7; 16(9): e0256994. <u>https://doi.org/10.1371/journal.pone.0256994</u> PMID: <u>34492044</u>
- Wolemonwu VC. Human Challenge Trials for a COVID-19 Vaccine: Should we bother about exploitation? Voices Bioeth [Internet]. 2020 Aug 8 [cited 2022 Feb 17];6. Available from: <u>https://journals.library.</u> columbia.edu/index.php/bioethics/article/view/6893
- 64. Vekaria KM, Hammell AE, Vincent L, Smith M, Rogers T, Switzer GE, et al. The role of prospection in altruistic bone marrow donation decisions. Health Psychol. 2020; 39(4):316–24. <u>https://doi.org/10. 1037/hea0000819</u> PMID: <u>31724423</u>
- 65. Weinstein ND. Unrealistic optimism about future life events. J Pers Soc Psychol. 1980; 39(5):806–20.
- Jansen LA, Appelbaum PS, Klein WMP, Weinstein ND, Cook W, Fogel JS, et al. Unrealistic Optimism in Early-Phase Oncology Trials. IRB. 2011; 33(1):1–8. PMID: 21314034

- 67. Horng S, Grady C. Misunderstanding in Clinical Research: Distinguishing Therapeutic Misconception, Therapeutic Misestimation, & Therapeutic Optimism. IRB Ethics Hum Res. 2003; 25(1):11–6.
- Cassileth BR, Zupkis RV, Sutton-Smith K, March V. Informed Consent—Why Are Its Goals Imperfectly Realized? N Engl J Med. 1980 Apr 17; 302(16):896–900. <u>https://doi.org/10.1056/</u> NEJM198004173021605 PMID: 7360175
- Jamrozik E, Selgelid MJ. Ethical Issues. In: Human Challenge Studies in Endemic Settings: Ethical and Regulatory Issues [Internet]. Cham: Springer International Publishing; 2021 [cited 2022 Feb 17]. p. 25–82. (SpringerBriefs in Ethics). Available from: <u>https://doi.org/10.1007/978-3-030-41480-1_3</u>
- Chappell RY, Singer P. Pandemic ethics: the case for risky research. Res Ethics. 2020 Jun 2; 16(3–4):1–8.
- 71. WHO Expert Committee on Biological Standardization. Human Challenge Trials for Vaccine Development: regulatory considerations [Internet]. World Health Organization; 2016 [cited 2022 Feb 17]. Available from: https://www.who.int/biologicals/expert_committee/Human_challenge_Trials_IK_final.pdf
- 72. Miller DT. The norm of self-interest. Am Psychol. 1999; 54(12):1053–60. <u>https://doi.org/10.1037/0003-066x.54.12.1053</u> PMID: <u>15332526</u>
- Chapter Elster J. 3 Altruistic Behavior and Altruistic Motivations. In: Kolm S-C, Ythier JM, editors. Handbook of the Economics of Giving, Altruism and Reciprocity [Internet]. Elsevier; 2006 [cited 2022 Feb 17]. p. 183–206. (Foundations; vol. 1). Available from: https://www.sciencedirect.com/science/article/pii/S1574071406010037
- 74. Schwartz SH. Universals in the Content and Structure of Values: Theoretical Advances and Empirical Tests in 20 Countries. In: Zanna MP, editor. Advances in Experimental Social Psychology [Internet]. Academic Press; 1992 [cited 2022 Feb 17]. p. 1–65. Available from: <u>https://www.sciencedirect.com/ science/article/pii/S0065260108602816</u>
- Vekaria KM, Brethel-Haurwitz KM, Cardinale EM, Stoycos SA, Marsh AA. Social discounting and distance perceptions in costly altruism. Nat Hum Behav. 2017 Apr 28; 1(5):1–7.