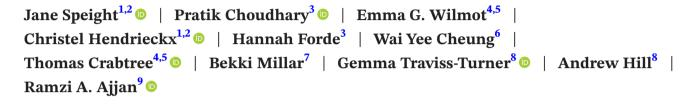
DOI: 10.1111/dme.14944

REVIEW ARTICLE

DIABETIC Medicine

Impact of glycaemic technologies on quality of life and related outcomes in adults with type 1 diabetes: A narrative review



¹School of Psychology, Deakin University, Geelong, Australia

²The Australian Centre for Behavioural Research in Diabetes, Diabetes Victoria, Melbourne, Australia

³Diabetes Research Centre, University of Leicester, Leicester, UK

⁴Department of Diabetes, University Hospitals of Derby and Burton NHS Foundation Trust, Derby, UK

 $^5 \mathrm{Faculty}$ of Medicine and Health Sciences, University of Nottingham, Nottingham, UK

⁶Diabetes Research Unit Cymru, Swansea University Medical School, Swansea, UK

⁷Diabetes Research Steering Group, Diabetes UK, London, UK

⁸Leeds Institute of Health Sciences, University of Leeds, Leeds, UK

⁹Leeds Institute of Cardiovascular and Metabolic Medicine, the LIGHT Laboratories, University of Leeds, Leeds, UK

Correspondence

Ramzi A. Ajjan, Leeds Institute of Cardiovascular and Metabolic Medicine, the LIGHT Laboratories, University of Leeds, Leeds, UK. Email: r.ajjan@leeds.ac.uk

Funding information

Abbott Diabetes Care; Avacta Life Sciences; BBSRC; BHF; NIHR; Diabetes UK; Diabetes Victoria and Deakin University

Abstract

Aims: To explore the association between the use of glycaemic technologies and person-reported outcomes (PROs) in adults with type 1 diabetes (T1D).

Methods: We included T1D and technology publications reporting on PROs since 2014. Only randomised controlled trials and cohort studies that used validated PRO measures (PROMs) were considered.

Results: T1D studies reported on a broad range of validated PROMs, mainly as secondary outcome measures. Most studies examined continuous glucose monitoring (CGM), intermittently scanned CGM (isCGM), and the role of continuous subcutaneous insulin infusion (CSII), including sensor-augmented CSII and closed loop systems. Generally, studies demonstrated a positive impact of technology on hypoglycaemia-specific and diabetes-specific PROs, including reduced fear of hypoglycaemia and diabetes distress, and greater satisfaction with diabetes treatment. In contrast, generic PROMs (including measures of health/functional status, emotional well-being, depressive symptoms, and sleep quality) were less likely to demonstrate improvements associated with the use of glycaemic technologies. Several studies showed contradictory findings, which may relate to

This is an open access article under the terms of the Creative Commons Attribution-NonCommercial License, which permits use, distribution and reproduction in any medium, provided the original work is properly cited and is not used for commercial purposes. © 2022 The Authors. *Diabetic Medicine* published by John Wiley & Sons Ltd on behalf of Diabetes UK. study design, population and length of follow-up. Differences in PRO findings were apparent between randomised controlled trials and cohort studies, which may be due to different populations studied and/or disparity between trial and real-world conditions.

Conclusions: PROs are usually assessed as secondary outcomes in glycaemic technology studies. Hypoglycaemia-specific and diabetes-specific, but not generic, PROs show the benefits of glycaemic technologies, and deserve a more central role in future studies as well as routine clinical care.

K E Y W O R D S

continuous glucose monitoring (CGM), insulin pump, intermittently scanned continuous glucose monitoring (isCGM), person-reported outcome measure (PROM), person-reported outcomes (PROS), quality of life (QoL), type 1 diabetes

1 INTRODUCTION

Type 1 diabetes (T1D) is a chronic condition with a significant self-management and health burden, requiring frequent insulin administration and glucose monitoring.¹ Given the overwhelming evidence that maintaining recommended glycaemic targets reduces long-term complications,² numerous studies focus on reducing glycated haemoglobin (HbA_{1c}). Recently, this focus has shifted to additional glycaemic markers such as time in range, glycaemic variability and hypoglycaemic exposure, given the advances and increasing accessibility of diabetes technologies, and their additional prognostic value.³

While attention to glycaemia is unquestionably key for preventing acute and long-term complications, it does not take into account the person's experiences, priorities and preferences, which are equally important.⁴ A particular challenge in T1D management is the relative lack of adverse symptoms associated with hyperglycaemia, such that quality of life (QoL) can be negatively impacted more in the short-term by the burden of intensified therapy than by above-target glucose levels.⁵ For at least two decades, it has been recognised that successful and sustainable approaches to managing T1D must include strategies that recognise and reduce the burden of self-management.⁶

Person-reported outcome measures (PROMs) are standardised, validated questionnaires completed directly by the individual living with the condition, enabling them to share their perceptions and experiences of the condition and/or its treatment. This is crucial for person-centred clinical care.⁷ PROMs can be used to assess the impact of a management strategy on satisfaction with treatment, and involvement in clinical care, as well as emotional wellbeing, health status, and QoL. It is now appreciated that "adding life to years" is as important to many people as "adding years to life". Therefore, strategies to improve QoL

What's new?

- While Patient Related Outcomes Measures (PROMs) are important, this review demonstrates they are mainly studied as secondary outcomes in individuals with type 1 diabetes using technology to aid diabetes management.
- Generally, studies show a positive impact of technology on diabetes-specific PROMs, with limited effects, if any, on generic PROMs.
- PROMs deserve a more central role in type 1 diabetes technology studies, as well as clinical management of these individuals.

are moving from the periphery to the centre of clinical diabetes care with PROMs used increasingly for benchmarking and in clinical quality registries.⁸

Most clinical T1D studies focus on glycaemic markers, with PROMs relegated to secondary outcomes, if included at all. Therefore, if the glycaemic effects of a particular intervention are modest or non-significant, the study is often labelled as negative even if a clear improvement in PROs is demonstrated. A distinguishing feature of the UK DAFNE trial was that it recognised the burden of T1D selfmanagement and included QoL as a co-primary end point alongside HbA_{1c},⁹ Consequently, benefits for QoL were afforded equal priority to improvements in HbA_{1c}. This is a salient lesson for technology studies that have shown only modest improvements in glycaemic markers (usually HbA_{1c}), which has meant that these devices may not have been funded or subsidised by health authorities, despite demonstrating favourable effects on PROMs. Conversely, inappropriate selection of PROMs and/or misinterpretation of findings can mean that relevant benefits are not

DIABETIC 3 of 23

demonstrated even when clinical experience would suggest the contrary.¹⁰

The aim of this narrative review is to examine the impact of diabetes technologies on person-reported outcomes (assessed with validated PROMs) among adults with T1D, regardless of glycaemic outcomes.

2 | SEARCH STRATEGY

We searched PubMed for T1D and terms synonymous with PROMs and technology. Terms for PROMs included commonly used measures such as the Diabetes Distress Scale (DDS), Diabetes Treatment Satisfaction Questionnaire (DTSQ), EuroQoL-5 Dimensions (EQ-5D), Hospital Anxiety and Depression Scale (HADS), Hypoglycaemia Fear Survey (HFS), Problem Areas in Diabetes (PAID), Short Form 36 items (SF-36) and Patient Health Questionnaire (PHQ), as well as quality of life (QoL) as an umbrella term used to describe one or more PROMs. Technology terms included insulin pumps, continuous glucose monitoring (CGM), flash glucose monitoring, intermittently scanned CGM and hybrid closed loop, artificial pancreas or automated insulin delivery systems. Our search strategy may have missed PROMs that are rarely used or if these measures were not apparent in the title/abstract.

As technology use in T1D has rapidly expanded in the past 6–8 years, we limited our search to articles published in English since 2014. We checked reference lists of relevant articles for additional studies and included older articles in the review if relevant. We focused on randomised controlled trials and longitudinal cohort studies, excluding cross-sectional studies. It is beyond the scope of this review to fully synthesise qualitative studies, though relevant publications are cited.

Each author performed a search for their technology section, and the last author performed an independent search to ensure all relevant studies were included.

3 | PERSON-REPORTED OUTCOME MEASURES (PROMS)

Determining the suitability of PROMS involves assessing how well the subjective latent constructs can be reported as reliable and valid measures.¹¹ The statistical methods for validating PROMs have been defined in the COnsensus-based Standards for the selection of health Measurement Instruments (COSMIN) initiative.¹² Table 1 summarises key constructs used in the psychometric validation of PROMs. The development and validation of PROMs requires multidisciplinary collaboration. Patient and public involvement (PPI) is important for determining **TABLE 1**Definition of key constructs used when validating
person-reported outcome measures (PROMS)

| Construct | Definition |
|---|--|
| Reliability | The degree to which the measure is free from measurement error |
| Internal consistency | The degree to which items in the measure are inter-related |
| Test-retest/ Reproducibility | The ability to provide consistent scores over time in a stable population, i.e. when no change in scores would be expected |
| Validity | The degree to which the measure assesses what it sets out to measure |
| Content | The extent to which the measure includes the most relevant and important aspects of the construct(s) it sets out to measure |
| Structural | The degree to which the relationships among items reflect the theoretical framework, i.e. how well each individual item maps to expected constructs to form scales/subscales |
| Construct | The degree to which scores relate to other measures in a manner that is consistent with a priori hypotheses concerning the concepts measured |
| Convergent | The degree to which the measure is related to similar measures |
| Divergent | Demonstration that the measure is unrelated to other measures that it is not expected to have a relationship with |
| Known groups | The degree to which scores differentiate between groups in the population expected to differ on that construct |
| Criterion | The degree to which the measure is an adequate reflection of a 'gold standard' measure |
| Responsiveness/ Sensitivity to change | The extent to which a PROM can detect changes in the construct being measured over time |

the constructs to be assessed, item generation, and for debriefing PROMs (e.g., understandability, comprehensiveness, redundancy and ease of completion).

4 | THE IMPACT OF DIABETES TECHNOLOGIES ON PROS BY TECHNOLOGY TYPE

Key studies examining the impact of diabetes technologies using PROMs are summarised in Tables 2, 3 and discussed in the following sections.

| Technology ^a | Study name (Citation) | Study duration & design ^b (N) | Inclusion criteria ^c | PROMs ^d | Findings |
|--------------------------------|------------------------------|--|---------------------------------|---|---|
| CSII vs. MDI | HypoCOMPaSS ^{13,14} | 6-month multi-centre RCT plus 18-month observation (24 m total) ($N = 96$ at 6 m; N = 76 at 24 m) | IAH±recurrent SH | DTSQ, HFS-II, ITSQ, Gold, Clarke, HypoA-Q | At 6 months: between-group differences (t-tests) in CSII group diabetes treatment satisfaction (DTSQ) and satisfaction with insulin delivery device (TTSQ Delivery Device subscale) was higher than in the MDI group (both $p < 0.001$). There were no between-group differences for fear of hypoglycaemia (HFS-II), IAH (Gold, Clarke, HypoA-Q), perceived frequency of hypo-hyperglycaemia (DTSQ items 2/3). At 24 months (observation during which individuals continued with their preferred technology): improvements maintained; no significant differences between groups for any of the PROMs. |
| | REPOSE ¹⁵ | 24-month cluster RCT with data analysed at 6, 12 and 24 m (N = 317; N = 245 at 6 m; $N = 237$ at 12 m and 24 m) | N/A | SF-12, DSQOL, WHOQOL-BREF, HFS, HADS, EQ- 5D, DTSQ | At 6 months: no statistically significant difference between CSII and MDI groups. At 12 months: CSII group reported greater treatment satisfaction (DTSQ) ($p < 0.001$) and greater improvements in diabetes- specific QoL (DSQOLS) in subdomains: daily hassle or functions ($p = 0.019$), diet restriction ($p = 0.010$). At 24 months: CSII group reported greater treatment satisfaction (DTSQ) ($p < 0.001$); greater improvement in diabetes-specific QoL (DSQOLS) total ($p = 0.006$) and in subdomains: leisure time restrictions and flexibility ($p = 0.004$); and reduced FoH (HFS worry scale only) ($p = 0.010$). No between-group differences at any timepoints in generic health status (SF-12 MCS or PCS scores, EQ-5D) and quality of life (WHOQOL-BREF) or depression and anxiety symptoms (HADS). |
| CSII only (Cohort study) | Oldham et al ¹⁶ | Baseline (start CSII) and 12 m FU (N = 47) | N/A | PAID | At 3–6 months follow up: significant reduction in diabetes distress $(p = 0.0002)$ At 6–12 months follow up: significant reduction in diabetes distress $(p < 0.00001)$, but difference between two FU points was not significant $(p = 0.07)$. |

TABLE 2 Person-reported outcome measure (PROM) findings by technology comparison/type and study: Continuous subcutaneous insulin infusion, sensor-augmented pump and closed

DIABETIC

| _ | | | | | | | () () |
|-------------|---|--|--|---|---|--|-------------|
| | Findings | At 6 months: SAP group showed increased treatment satisfaction (DTSQc only) (2.3 vs. 1.6; $p < 0.0001$) compared to CSII/SMBG group. SAP group also reported reduced fear of hypoglycaemia (HFS: Total – 17.6 vs. –7.2; $p = 0.0010$, Worry subscale – 13.5 vs. –5.9; –4.1 vs. –1.3 $p = 0.0004$; Behaviour subscale $p = 0.043$). No between-group differences in IAH (Gold and Clarke). | At 6 months: HCL group had greater diabetes-specific positive well- being (W-BQ28 subscale: <i>p</i> = 0.0048) and diabetes-specific quality of life (DIDP) (<i>p</i> = 0.023) compared to CSII/MDI group. No between-group differences for diabetes treatment satisfaction (DTSQ), diabetes distress (PAID), sleep quality (PSQI) or memory (PRMQ). | At 12 weeks: No between-group difference in treatment satisfaction (DTSQ). | At 2 months: No between-group differences for treatment satisfaction (DTSQ Total or DTSQ Perceived Frequency of Hyperglycaemia or Hypoglycaemia items) or fear of hypoglycaemia (HFS-II Total, and Worry and Behaviour subscales). | At 4 weeks: HCL use associated with reduced diabetes distress (DDS: $p = 0.046$). No between-group differences for fear of hypoglycaemia (HFS-II), depressive symptoms (CES-D), or sleep quality (PSQI). | (Continues) |
| | PROMs ^d | DTSQ(s+c), HFS, Gold, Clarke | DTSQ, PAID, DIDP, PSQI, PRMQ, W-BQ28 subscale: diabetes-specific positive wellbeing | DTSQ | HFS-II, DTSQ(s+c) | HFS-II, DDS, CES-D, PSQI | |
| | Inclusion criteria ^c | HbA _{1c} 5.8–10% (40– 86 mmol/mol), IAH or SH past year CSII | HbA _{1c} ≤10.5% (≤91 mmol/ mol) 50% MDI/ CSII at baseline | HbA _{1c} ≤10% (86mmol/mol) CSII IAH & SH excluded | HbA _{1c} 7.5-10% (58-86 mmol/ mol) SH excluded | HbA _{1c} <10%, no SH history Age: ≥65 years | |
| | Study duration & design ^b (N) | 6-month open-label, multi-centre and multi-country RCT (N = 153) | 6-month RCT $(N = 120)$ | 12-week multi-centre,open-label crossoverRCT with 8-weekwashout(N = 63) | 2-month, multi-centre, crossover RCT evening/night HCL ($2x8$ weeks) with 4-week washout ($n = 32$) | Single-arm 2x4-week SAP and HCL ($N = 15$) | |
| (Continued) | Study name (Citation) | SMILE ¹⁷ | Australian HCL trial ¹⁸ | Diabeloop ¹⁹ | Kropff et al ²⁰ | Bisio et al ²¹ | |
| TABLE 2 (0 | Technology ^a | SAP+PLGS vs. CSII/ SMBG | HCL vs. current therapy (CSII or MDI) | HCL vs SAP | | | |

| 6 of 2 | ²³ DI M | IABETIC ledicine | |
|-------------|---|--|--|
| | Findings | At 4weeks: reduction in impact of diabetes on person's life (DIDS: p < 0.01), improvement in device-related satisfaction (DIDS: p < 0.001), but a reduction in general emotional well-being (WHO- 5) ($p < 0.001$). | Real-world HCL 3-month multi-centre N/A HIS, DDS, DQOL, A1 months: reduced fear of hypoghycaemia (HTS Total p = 0.003) Beato-Vhora et al ³ propertive stants (y = 58, 34 adults, 22) OGOL (LMRC) Worry stansse jo = 0.001, diabletes treatment Plonsky et al ³ (y = 58, 34 adults, 22) OGOL (LMRC) specific quality of life (DQOL: <i>p</i> < 0.001), diabletes treatment |
| | PROMs ^d | WHO-5, DIDS | HFS, DDS, DQoL, DTS(Q), PSQI, Gold, Clarke DDS, HCS, DTSQ, IDDS, HCS, DTSQ, IDDS, WHO-5, PSQI MBG, self-monitoring of blo wBG, self-monitoring of blo wBG, self-monitoring of blo wBG, self-monitoring of blo arm studies. com is STH, severe hypoglycaemiz of DQL, Diabetes Quality Of EQ-5D, EuroQoL five dimet EQ-5D, EuroQoL five dimet EQ-5D, EuroQoL five dimet blem Areas in Diabetes (Pe onent Summary; PCS, Phys |
| | Inclusion criteria ^c | N/A | N/A us subcutaneous insulin inf igmented pump therapy; SN ddy arms at follow-up, while wareness of hypoglycaemia DES-D, Centre for Epidemic impact of Diabetes Profile; I tuts and change versions); I tuts and change versions); I tuts and change versions); I tuts and change versions); I tuts and versions |
| | Study duration & design ^b (N) | Observational study. T1: at least 3 weeks after start using HCL. T2: 4 weeks after T1; N = 1435. ≥14 years; 95% ≥18 years | Real-world HCL Beato-Vibora et al 233-month multi-centreN/AHFS, DDS, DQoL, MOA1 3mc MovBeato-Vibora et al Polonsky et al Polonsky et al Satis9DTS(Q), FSQ1, WOWo MOL-5, SatisBeato-Vibora et al Polonsky et al Satis7SS. 34 adults, 22Gold, Clarke DDS, HCS, DTSQ, SatisSpecCisility MD1 \pm CGM, CSII+SMBG or SAP-PLGSDDS, HCS, DTSQ, SAP, PLGSSpecSatisSIL+SABG or SatisDDS, HCS, DTSQ, SatisAd3SatisSatisMD1 \pm CGM, CSII+SMBG or SatisAd3Ad3SatisSatisMD1 \pm CGM, SatisAd3Ad3SatisSatisMD1 \pm CGM, SatisAd3Ad3SatisSatisMD1 \pm CGM, SatisAd3Ad3SatisSatisMD1 \pm CGM, SatisAd3Ad3SatisSatisSatisAd3Ad3SatisAd3SatisAd3Ad3Ad3SatisAd3SatisAd4Ad3Ad3SatisAd4Ad4Ad4Ad4Ad4SatisAd4Ad4Ad4Ad4Ad4SatisAd4Ad4Ad4Ad4Ad4SatisAd4Ad4Ad4Ad4Ad4SatisAd4Ad4Ad4Ad4Ad4SatisAd4Ad4Ad4Ad4Ad4SatisAd4Ad4Ad4Ad4Ad4SatisAd4Ad4< |
| (Continued) | Study name (Citation) | Real-world HCL Pinsker et al ²² | Real-world HCL Beato-Vibora et al ²⁴ Polonsky et al ²⁴ 14, real-time continuous gh ions; PLGS, predictive low ontrolled trial. In RCTs, o riteria beyond 'adult with Blood Glucose Monitorin (b) Slobetes Impact and De Q(s+c), Diabetes Impact and De Q(s+c), Diabetes Irreatmé faction Survey; ITSQ, Insu po Quality Index; SF-12, 12 Index Scale; WHOQOL-B |
| TABLE 2 (Co | Technology ^a | HCL only (Cohort studies) | ^a Technology: rtCGM multiple daily inject ^b RCT, randomised o ^c Specific inclusion of ^d PROMs: BGMSRQ, Distress Scale; DIDS Questionnaire; DTSG Monitoring Satisfact Insulin Device Satisf PSQI, Perceived Slee WHO-5: Well-Being |

| | | | | | Medicine |
|---|--|---|---|---|--|
| Findings | At 6 months and at 24 months (observation during which individuals continued with their preferred technology): no between-group differences for any PROMs. | At 24 weeks: increase in confidence in managing hypoglycaemia (HCS) (<i>p</i> = 0.03; d = 0.40) in the CGM group compared to the SMBG group; and a modest reduction in diabetes distress (DDS) in the CGM group and increase in the SMBG group (<i>p</i> = 0.03; d = 0.44). No between-group differences detected in general emotional well-being (WHO-5), general health status (EQ-5D-5L) or fear of hypoglycaemia (HFS-II 'Worry'). At 24 weeks: CGM satisfaction (measured at study-end only) was moderately associated with all PROMs except EQ-5D-5L. | At 26 weeks: increase in treatment satisfaction (DTSQ), emotional well- being (WHO-5) and confidence in managing hypoglycaemia (HCQ) while using CGM compared to SMBG (DTSQ 30.21 vs. 26.62, $p < 0.001$; WHO-5 66.1 vs. 62.7, $p = 0.02$; HCQ 3.40 vs. 3.27, $p < 0.001$). No between-group difference for fear of hypoglycaemia (HFS). For diabetes distress (PAID) descriptive statistics reported only (with no significance testing). | At 69 weeks: greater confidence in managing hypoglycaemia in CGM compared to the SMBG group (HCQ: 3.40 [95% CI 3.32–3.47] vs. 3.27 [95% CI 3.18–3.35]). | T1-DDS, HFS, EQ-5D, At 6 months: rtCGM group more satisfied with method of monitoring GMSS, Clarke (GMSS) compared to the SMBG group. In both groups, fear of hypoglycaemia (HFS) and diabetes distress (T1-DDS) reduced significantly from baseline, with between-group differences at 6 months apparent only for GMSS subscales: 'openness' ($p = 0.003$) and 'behavioural burden' ($p = 0.046$); and T1-DDS subscale: 'hypoglycaemia distress' ($p = 0.010$). No between-group difference for EQ-5D. IAH (Clarke) improved by ~40% but no between-group difference. (Continues) |
| PROMs ^d | DTSQ, HFS-II, GME- Q, Gold, Clarke, HypoA-Q | WHO-5, EQ-5D-5L, DDS, HFS-II (Worry subscale), HCS, CGM Satisfaction Survey (for CGM group only) | WHO-5, DTSQ (status and change) HFS, PAID, HCQ | нсо | T1-DDS, HFS, EQ-5D, GMSS, Clarke |
| Inclusion criteria ^c | IAH± recurrent SH | HbA _{1c} 7.5–10.0% MDI | HbA₁ _t ≥7.5% (≥58 mmol/mol) MDI | | History IAH or SH past year MDI |
| Study duration & design ^b (N) | CGM vs. SMBG HypoCOMPaSS ^{13,14} 6-month multi-centre RCT plus 18-month observation (24 m total) (N = 96 at 6m; N = 76 at 24 m) | 24-week prospective multicentre RCT (N = 155) | 26-week multi-centre cross-over RCT: $2x 6 m$ periods plus $4 m$ washout ($N = 161$) | 69-week RCT; extension of GOLD | 6-month multi-centre open-label RCT (N = 149) |
| Study name Study duration & Inclusion criteria [©] DROMe ^d Findings | HypoCOMPaSS ^{13,14} | DIAMOND ²⁵ | GOLD ²⁶ | GOLD-3 ²⁷ | HypoDE ²⁸ |
| Technology ^a | CGM vs. SMBG | | | | |

TABLE 3 Person-reported outcome measure (PROM) findings by technology comparison, type and study: Continuous glucose monitoring studies

| | | ledicine | | | | SI LIGITI EI AL. |
|-------------|---|---|--|--|--|--|
| | Findings | At 16 weeks: fear of hypoglycaemia (HFS Worry subscale) was lower after CGM compared to SMBG (32.5 vs. 38.9, mean difference 6.4 95% CI1.4-11.4; $p = 0.014$). No between-group difference for IAH (Gold, Clarke) or any other PROMs. No change in IAH (Gold, Clarke) from baseline. | At 26 weeks: rtCGM group reported greater satisfaction with glucose monitoring (GMSS) than SMBG group (difference 0.27 [95% CI 0.06 - 0.54], $p = 0.003$). No between-group differences for diabetes distress (PAID-Ped), confidence in managing hypoglycaemia (HCS) or sleep quality (PSQI). | At 26 weeks: no between-group differences observed for any PROMs. | At end of RCT (min 12 m): No between-group differences observed for any PROMs. In the pregnancy group: Significant group-by-time interaction effects favouring the CGM group observed for satisfaction with glucose monitoring (BGMSRQ Total: $p = 0.043$) and reduced hypoglycaemia avoidance behaviours (HFS-II Behaviour subscale: $p = 0.035$). In the pregnancy planning group: Significant group-by-time interaction effects favouring the CGM group observed for satisfaction with glucose monitoring (BGMSRQ Total: $p = 0.43$; BGMSRQ Impact and Obstruction subscales: both $p = 0.003$) and reduced fear of hypoglycaemia and Obstruction subscales: $p = 0.033$ and $p = 0.033$ respectively). | At 6months: $n = 56$ continued with rtCGM, of whom $n = 37$ completed PROMS, which showed reduced diabetes distress (PAID) ($p = 0.002$, d = -0.6), fear of hypoglycaemia (HFS Worry) ($p = 0.02$, $d = -0.4$), increased sensor-specific self-efficacy (CIDS-s) ($p = 0.03$, $d = 0.5$). No change from baseline in IAH, CIDS, HADS. At 3 months; significant improvements in diabetes treatment satisfaction (DTSQ: $p < 0.001$), and diabetes-specific quality of life (DQOL: p = 0.017); but no reduction in diabetes distress (DDS: $p = 0.157$). The change in DTSQ was evident regardless of HbA _{1c} . However, the improvement in DQOL score was driven by those with a starting HbA _{1c} $\leq 8.0\%$ ($p = 0.019$), while those with HbA _{1c} >8.0% demonstrating no benefit ($p = 0.728$). |
| | PROMs ^d | Gold, Clarke, PAID-5, HFS, CIDS, EQ- 5D, WHO-5 | PAID-Peds, GMSS, HCS, PSQI | HFS-II Worry, T1-DDS, Clarke, PROMIS Global Health Short form (Emotion and Cognition) | BGMSRQ, HFS-II PAID, SF-12 | PAID, HFS Worry, CIDS, CIDS-s, HADS, Clarke DTSQ, DQOL, DDS |
| | Inclusion criteria ^c | History IAH | HbA₁c 7.5%-≺11% | HbA _{1c} <10% Age≥60years | Pregnant or planning pregnancy. Age 18–40 years | HbA _{1c} > 8% (>64 mmol/mol) Adults meeting national criteria for isCGM use & committed to completing three educational isCGM sessions |
| | Study duration & design ^b (N) | 16-week crossover, open- label RCT with 12-week washout (N = 52) | 26-week multi-centre open-label RCT N = 153, n = 52 (34%) (≥19 years) | 26-week multi-centre RCT $(N = 203)$ | At least 12-month multi- centre / multi-country open-label RCT. Pregnant $(N = 215)$ or planning pregnancy (N = 110) | 6-month single centre observational study (N = 60) 3-month observational study $(N = 114)$ |
| (Continued) | Study name (Citation) | IN CONTROL ²⁹ | Laffel et al ³⁰ | Pratley et al ³¹ | CONCEPTT ³² | Nefs et al ³³ Jimenez-Sahagun et al ³⁴ |
| TABLE 3 (| Technology ^a | | | | | CGM only (Cohort study) |

8 of 23

DIABETIC

14645491, 2023, 1, Downloaded from https://onlinelibrary.wiley.com/doi/10.1111/dme.14944 by University Of Leeds The Brotherton Library, Wiley Online Library on [11/01/2023]. See the Terms and Conditions (https://onlinelibrary.wiley.com/ems

-and-conditions) on Wiley Online Library for rules of use; OA articles are governed by the applicable Creative Commons License

| TABLE 3 (| (Continued) | | | | |
|--|---|---|---|---|---|
| Technology ^a | Study name (Citation) | Study duration & design ^b (N) | Inclusion criteria ^c | PROMs ^d | Findings |
| rtCGM vs. isCGM | Reddy et al ³⁵ | 8-week parallel group RCT $(N = 40)$ | History IAH or SH in past year | HFS-II, PAID, Gold | At 8 weeks: rtCGM group reported reduction in fear of hypoglycaemia (HFS-II Total and Worry subscale) compared with isCGM (both p = 0.02). No within- or between-group differences for diabetes distress (PAID) or HFS-II Behaviour subscale. IAH (Gold) improved by 60% but no between-group difference. |
| | CORRIDA ³⁶ | $\begin{array}{l} \text{4-week RCT} \\ (N = 60) \end{array}$ | No history IAH or SH | WHOQOL-BREF, Gold | At 4 weeks: no changes from baseline or no between-group differences for generic quality of life or IAH (Gold). |
| isCGM vs. SMBG | IMPACT ³⁷ | 6-month, multi-centre RCT (N = 241) | HbA _{1c} <7.5% (<58 mmol/mol), no IAH | DDS, DQOL, DTSQ, HFS-II | At 6 months: isCGM group showed improved treatment satisfaction (DTSQ) compared with SMBG, and in perceived frequency of hyperglycaemia (DTSQ item 2) (both $p < 0.0001$). No between-group differences for diabetes distress (DDS), diabetes-specific quality of life (DQoL) or fear of hypoglycaemia (HFS-II). |
| isCGM only (Cohort studies) | FLARE-NL4 ³⁸ | 6- and 12-month nationwide, single-arm observational (N = 1365, including 1.054 (77%) with T1D) | N/A | SF-12, EQ-5D-3L, EQ-VAS | At 6 and 12 months: improved general health status (EQ-5D-3L and EQ-VAS) and mental health status (SF-12 MCS) compared with baseline. No change in physical health status (SF-12 PCS). |
| | Al-Hayek et al ³⁹ Deshmukh et al ⁴⁰ | 3-month prospective cohort study (N = 95) National audit At follow up 98% T1DM, (N = 3182) | Age: 18–40 years N/A | DDS, PSQI Gold, DDS2 | At 3 months: reduced diabetes distress (DDS: 3.8 vs. 2.5; $p < 0.001$) and improved sleep quality (PSQI: 8.7 vs. 3.9; $p < 0.001$). At follow-up: improved awareness of hypoglycaemia (Gold: 2.7 to 2.4, p < 0.0001) and reduced diabetes distress (DDS2: item 1, 2.9 to 2.2; item 2 3 0 to 2 2 · $n < 0.001$) |
| ^a Technology: rtCC multiple daily injé ^b RCT, randomise ^c Specific inclusior ^d PROMS: BGMSR Distress Scale; DII Questionnaire; DT Questionnaire; DT Monitoring Satisfi Insulin Treatmenl item short form hi tem short form hi world Health Org | ^a Technology: rtCGM, real-time continuous glucose multiple daily injections; PLGS, predictive low gluco ^b RCT, randomised controlled trial. In RCTS, compau ^c pecific inclusion criteria beyond 'adult with type 1 ^c pecific inclusion criteria beyond 'adult with type 1 ^d PROMs: BGMSRQ, Blood Glucose Monitoring Syst Distress Scale; DIDS, Diabetes Impact and Devices 5 Questionnaire; DTSQ(s+c), Diabetes Treatment Sat Monitoring Satisfaction Scale; HADS, Hospital Anxi Insulin Treatment Satisfaction Questionnaire; PAID Insulin Treatment Satisfaction Questionnaire; PAID item short form health survey (MCS, Mental health World Health Organization Quality Of Life—BREF. | ^a rlechnology: rtCGM, real-time continuous glucose monitoring; CSII, continuous subcutaneous insulin infusion; DBLG1, diabeloop generation 1. multiple daily injections; PLGS, predictive low glucose suspend; SAP, sensor-augmented pump therapy; SMBG, self-monitoring of blood glucose. ^b RCT, randomised controlled trial. In RCTs, comparisons are made between study arms at follow-up, while in single-arm studies, comparisons an ^c Specific inclusion criteria beyond 'adult with type 1 diabetes': IAH, impaired awareness of hypoglycaemia; SH, severe hypoglycaemia. ^c Specific inclusion criteria beyond 'adult with type 1 diabetes': IAH, impaired awareness of hypoglycaemia; SH, severe hypoglycaemia. ^c PROMs: BGMSRQ, Blood Glucose Monitoring System Rating Questionnaire; CES-D, Centre for Epidemiological Studies Depression Scale; CIDS Distress Scale; DIDS, Diabetes Impact and Devices Satisfaction, DIDP, Dawn2 Impact of Diabetes Profile; DQOL, Diabetes Quality Of Life; DSQC Questionnaire; DTSQ(s+c), Diabetes Impact and Devices Satisfaction Questionnaire (ES-D, KHypoglycaemic Confidence Scale; HFS, Hypoglycaemia Fear Insulin Treatment Satisfaction Questionnaire; PCS, Hypoglycaemic Confidence Scale; HFS, Hypoglycaemia Fear Insulin Treatment Satisfaction Questionnaire; PCS, Physical health Component Summary); W-BQ28, 28-item Well-I world Health Organization Quality Of Life—BREF. | aous subcutaneous insulin i -augmented pump therapy; study arms at follow-up, wh l awareness of hypoglycaern s; CES-D, Centre for Epiden 2 Impact of Diabetes Profile 2 Impact of Diabetes Profile 3 HrCS, Hypoglycaemic Con in Diabetes (Pediatric version CS, Physical health Compo CS, Physical health Compo | infusion; DBLG1, diabeloo SMBG, self-monitoring of hile in single-arm studies, c iia; SH, severe hypoglycaen niological Studies Depressi piological Studies Depressi fidence Scale; HFS, Hypog nf, PROQL, Prospective an nent Summary); W-BQ28, | |

4.1 | Insulin pumps (CSII)

DIABETIC

A systematic review published in 2007 reported equivocal evidence for continuous subcutaneous insulin therapy (CSII), also known as insulin pumps, on QoL and other PROs.⁵ It is likely that differences in results are due to heterogeneity in study design, sample size and selection, as well as variation in PROMs (very few of the studies actually assessed QoL). Indeed, many studies examining the benefits of CSII use generic measures, which may not be sensitive to subtle differences between insulin delivery devices.¹³

However, more recent studies show that people with T1D using CSII report greater treatment satisfaction and diabetes-specific QoL than those using multiple daily injection (MDI), with low discontinuation rates for CSII. An important example is the REPOSE cluster randomised controlled trial (RCT), which compared CSII with MDI in the presence of equivalent structured education.¹⁵ REPOSE had a large sample (N = 317) and longer follow-up period (2years) than most previous studies and benefitted from a high PROM completion rate (90%). Both groups experienced improvements in psychosocial outcomes, but there were some notable differences between arms. At 24 months, those allocated to CSII reported greater diabetes-specific QoL in three domains (i.e., leisure, dietary freedom and daily hassles), as well as greater diabetes treatment satisfaction and less worry about hypoglycaemia compared to the MDI group. Some differences were also evident earlier at 12 but not 6 months. Of note, no differences were detected in generic health status or depression/anxiety assessments at any of the time points (Table 2).

Similarly, the HypoCOMPaSS RCT compared CSII to MDI in 96 adults with long-standing T1D and impaired awareness of hypoglycaemia (IAH) and provided equivalent psycho-education and attention to both groups.¹³ At 6 months, between-group analyses showed comparable reductions in severe hypoglycaemia, fear of hypoglycaemia, and insulin doses, with equivalent HbA_{1c}. However, diabetes treatment satisfaction and satisfaction with insulin "delivery device" was higher with CSII than MDI at 6 months.^{14,41} These differences were no longer apparent at 24 months, following an 18-month observational phase during which individuals used their preferred insulin delivery system.

While this review focuses on RCTs, it is worth mentioning that observational and qualitative studies also report improved QoL and related outcomes with CSII, demonstrating enhanced lifestyle flexibility and improved diabetes self-management among CSII users.^{42,43} A small cohort study involving 47 individuals with T1D starting on CSII showed reduced diabetes distress at 3–6 months compared with baseline, which was also evident at 6-12 months follow-up.¹⁶

4.2 | Continuous glucose monitoring (CGM)

Several trials have assessed the impact of CGM on PROs. The DIAMOND RCT compared CGM with selfmonitoring of blood glucose (SMBG) in adults with T1D using multiple daily injections (MDI) and demonstrated a greater increase in confidence in managing hypoglycaemia in the CGM arm and moderate improvement in diabetes distress compared with the SMBG group over 24weeks. No between-group differences were observed in general emotional well-being, health status, or fear of hypoglycaemia.²⁵ Additionally, participants in the CGM arm scored high on CGM satisfaction, primarily related to "benefits" and "loss of hassles".44 Importantly, CGM satisfaction was not related to glycaemic changes and it is worth noting that because the measure was CGMspecific, there was no comparison with baseline, previous monitoring, or the SMBG group.

The GOLD study, a crossover RCT of CGM versus SMBG in those on MDI, demonstrated improved general emotional well-being and confidence in managing hypoglycaemia in the CGM group at 6 months, but no between-group differences for fear of hypoglycaemia.^{26,27} A RCT assessed CGM versus SMBG in 153 adolescents and young adults with diabetes (only a third were older than 19 years).³⁰ At 26 weeks, the CGM group reported greater glucose monitoring satisfaction, but there were no between-group differences for diabetes distress, hypoglycaemia confidence, sleep quality or IAH. A RCT of CGM in 203 older adults (>60 years) found no differences at 26 weeks in any PROMs.³¹

The CONCEPTT RCT compared CGM with SMBG in women (18–40 years) with T1D who were pregnant or planning pregnancy.³² While there were no between-group differences in any PROMs at the study end, there were group-by-time interactions favouring CGM for satisfaction with glucose monitoring and fear of hypoglycae-mia both during pregnancy and pregnancy planning.

A single-arm observational study of 60 adults with T1D (36 of whom completed PROs) showed that CGM use is associated with reduced diabetes distress and fear of hypoglycaemia together with increased sensor-specific self-efficacy 6 months after starting CGM.³³

People with T1D are often excluded from RCTs if they have a history of problematic hypoglycaemia. The HypoDE study is the largest RCT to date (N = 149) assessing the impact of CGM in adults with a history of IAH or severe hypoglycaemia.²⁸ CGM use in adults using MDI led to a 72% reduction in subsequent hypoglycaemic events. Although there was a trend towards superior improvements in each score with CGM versus SMBG at 6 months, between-group differences were detected only for satisfaction with the monitoring method and diabetes distress. Similarly, in the HypoCOMPaSS study (which also assessed the impact of CGM versus SMBG among 96 adults with problematic hypoglycaemia), treatment satisfaction improved and fear of hypoglycaemia reduced across the whole cohort at 6-month follow-up, and was maintained at 24 months.¹⁴ However, there were no between-group differences in these outcomes, suggesting that equivalent clinical attention and psycho-education is as important as the technology. In a 16-week crossover trial (with a 12week washout period), of 52 individuals with T1D and IAH, fear of hypoglycaemia was lower in the CGM than in the SMBG group. However, no between-group differences were detected in IAH, diabetes self-care, diabetes distress, general emotional well-being or health status.²⁹

In summary, it appears CGM may have an important role in improving PROs, which may be mediated by the prevention or pro-active management of hypoglycaemia, but this needs further investigation in future studies.

4.3 | Intermittently scanned CGM

Intermittently scanned CGM (isCGM or Flash glucose monitoring) has the advantage of long sensor life and factory calibration, thus eliminating the need for capillary glucose monitoring, except in cases of extreme glucose levels. Unlike CGM, the first iteration of isCGM did not have low/high glucose alarms but the latest version (FreeStyle Libre 2) has optional glucose alarms.

The IMPACT RCT, investigating isCGM in 241 adults with T1D and baseline $HbA_{1c} < 7.5\%$, found less hypoglycaemia in the isCGM group compared to the SMBG group after 6-month follow-up.³⁷ Diabetes treatment satisfaction was greater, and perceived frequency of hyperglycaemia was lower, in the isCGM compared with the SMBG group. Although the difference in diabetes-specific QoL did not reach statistical significance in the full analysis, there was a trend favouring isCGM, but no between-group differences for diabetes distress or fear of hypoglycaemia.

An observational study, involving 1365 individuals with diabetes (1054 with T1D), showed improved general and mental health status at 6 and 12 months (but not physical health status) compared with baseline.³⁸ Given most had T1D (77%), it may be reasonably assumed that these benefits apply to this subgroup.

In a 3-month prospective cohort study (95 adults with T1D) isCGM use was associated with reduced diabetes distress and improved sleep quality.³⁹ Another 3-month single-arm

study of 114 individuals with T1D showed improved treatment satisfaction and diabetes-specific quality of life but no reduction in diabetes distress with the use of isCGM.³⁴ A UK national audit collected diabetes distress data at baseline and follow-up (median 7.5 months) in 2532 individuals with diabetes (97% with T1D) starting isCGM. It showed reduced diabetes distress and improved awareness of hypoglycaemia. However, follow-up data were unavailable for two-thirds of the 8320 participants originally approached.⁴⁰

The CORRIDA RCT compared isCGM with real-time CGM in 60 individuals with T1D and showed no betweengroup differences in IAH or general QoL at 4weeks.³⁶ Another study involving 40 individuals with T1D and IAH showed CGM is superior to isCGM for reducing fear of hypoglycaemia but without effect on diabetes distress.³⁵ IAH improved by 60% irrespective of device allocation.

4.4 | Sensor-augmented pumps (SAP) and hybrid closed loop (HCL)

Sensor-augmented pumps (SAP) combine CGM with CSII. The first iterations could only suspend insulin delivery if glucose was too low (threshold suspend) or predicted to be too low (predictive suspend). The latest versions, socalled hybrid closed loops (HCL; also known as "artificial pancreas"), can also deliver insulin as either changes to basal rates or small boluses to prevent high glucose excursions.

A network meta-analysis and narrative synthesis of 52 T1D studies compared the effects of various technologies on HbA_{1c} , hypoglycaemia and PROs.⁴⁵ The work concluded that, although risk of bias was moderate-to-high and certainty of evidence was low, SAP therapy may be superior to other diabetes technologies for improving PROs. However, incremental advances in SAP, from suspend on low to predictive suspend and HCL, were not compared. Importantly, CGM was consistently associated with improved PROs irrespective of how insulin was delivered.

SMILE was an open-label RCT comparing SAP with predictive low glucose suspend (PLGS) to CSII/SMBG (control) in adults with long-standing T1D at high risk of hypoglycaemia and who used CSII prior to enrolment.¹⁷ SAP-PLGS improved diabetes treatment satisfaction and reduced fear of hypoglycaemia compared to CSII/SMBG, but there were no between-group differences for IAH.

A RCT of the "Diabeloop" HCL system compared to SAP, in 63 adults with T1D, found no between-group differences at 12weeks in diabetes treatment satisfaction.¹⁹ A 6-month RCT comparing HCL with standard care (without CGM) in 120 adults with T1D found improved diabetes-specific positive well-being and diabetes-specific QoL at 6 months but no between-group differences in diabetes treatment satisfaction, diabetes distress, subjective sleep quality or cognition.¹⁸ 23 DIABETIC Medicine

Beyond RCTs, observational studies on HCL reported improved sleep and general well-being and reduced diabetes burden.⁴⁶ A real-world evaluation of the Medtronic 670G in 92 youth (including n = 27 aged 18+) found no changes in fear of hypoglycaemia or diabetes distress across time, with 30% of youth discontinuing HCL in the first 6 months. The authors report this may be related to challenges with calibration and the high workload required to maintain the system in automated mode.⁴⁷ These data contrast with a 3-month observational, single-arm study (34 adults and 22 children), showing HCL use is associated with improved diabetes-specific QoL, diabetes treatment satisfaction, subjective sleep quality, and awareness of hypoglycaemia, and reduced diabetes distress and fear of hypoglycaemia.²³ These differences may reflect different study designs, populations, expectations and reimbursement criteria.

A crossover RCT of 32 individuals with T1D compared HCL and SAP over a 2-month period (with 4-week washout). No between-group differences were detected in fear of hypoglycaemia or treatment satisfaction.²⁰ A small, single-arm 4-week pilot of SAP in 15 older adults with diabetes (mean age 69 ± 3 years), followed by 4 weeks of automated insulin delivery (Control IQ), showed the latter is associated with reduced diabetes distress. There were no changes in fear of hypoglycaemia, depressive symptoms or subjective sleep quality.²¹

Real-world follow-up of 967 users of the Tandem Control-IQ HCL reported improved satisfaction with device use over time and reduced diabetes impact.⁴⁸ Another real-world study invited 9085 Tandem control IQ HCL users to complete several PROMs at two timepoints: the first at least 3 weeks after starting the pump and the second 4 weeks later. A total of 1435 users completed study questionnaires at both timepoints, showing improved device-related satisfaction and emotional well-being at the second timepoint.²² A recent single-arm study using the Omnipod 5 automated delivery system in 115 adults with T1D has shown improvement in diabetes-specific PROMs at 3 months of device use, including reduced diabetes distress, improved confidence in managing hypoglycaemia and satisfaction with diabetes treatment.²⁴

In summary, although evidence regarding the effect of HCL on PROs is limited by small, short-duration studies and few RCTs, evidence is accumulating to suggest that this approach has considerable benefits for some PROs.

4.5 | Open-source automated insulin delivery systems

Open-source automated insulin delivery systems are designed and built by people with diabetes for their own personal use, based on open-source algorithms, developed by the #WeAreNotWaiting movement.⁴⁹ These "user-led" or "Do-It-Yourself (DIY)" systems are also referred to as "OpenAPS", "DIYAPS" or "Looping". They are built with ease of use, automation, communication and the user interface in mind. At present, there is a relative paucity of evidence for such systems using validated PROMs. A large, multi-country quantitative survey (employing studyspecific items) of 722 adults using OpenAPS showed selfreported benefits of putting diabetes on "auto-pilot" (81% of users) and for subjective sleep quality (72% of users).⁵⁰ A large qualitative (ethnographic) study identified a range of QoL benefits by extracting user experiences from Twitter posts.⁵¹ Further qualitative thematic analysis reported in the same paper illustrated the quantitative findings showing that improved QoL was due largely to reducing the burden of diabetes self-management, improving sleep, reducing diabetes distress and burnout, and increasing autonomy/ personal control. It should be noted that the current evidence base has been led largely by the OpenAPS community, and is characterised by cohort studies and surveys (as opposed to RCTs). Robust, independent evidence is needed and may, in part, be provided by the upcoming ABCD nationwide DIYAPS audit launched in 2020 (http://abcd.care/diyaps).

5 | THE IMPACT OF DIABETES TECHNOLOGIES ON QUALITY OF LIFE AND RELATED OUTCOMES BY TYPE OF PROS

Table 4 summarises study outcomes by psychological construct and the PROMs used for assessment. The PROMs identified in this review assessed several psychological constructs, including:

- Hypoglycaemia-specific: fear and confidence in managing hypoglycaemia;
- Diabetes-specific: QoL, well-being and distress, satisfaction with treatment;
- Generic: health or functional status, emotional wellbeing, depressive symptoms, subjective sleep quality.

5.1 | Hypoglycaemia-specific PROMs

Fear of hypoglycaemia was most commonly assessed in RCTs. Three of eight RCTs showed reduced fear of hypoglycaemia and/or improved confidence in managing hypoglycaemia with CGM. Of the two RCTs comparing real-time CGM (rtCGM) with isCGM, one reported a between-group difference in fear of hypoglycaemia, favouring rtCGM, suggesting that low glucose alarms are beneficial. Two RCTs comparing MDI with CSII

| TABLE 4 Summary of study findin | Summary of study findings by psychological construct and person-reported outcome measure (PROM) | measure (PROM | ~ | | | | | | SPEI |
|--|---|---------------|-------|-------|-----|------|-----|-------------|-------|
| Construct and PROM | Study name: duration & design (ref) | SMBG | rtCGM | isCGM | MDI | CSII | SAP | HCL | GHT |
| Confidence in diabetes self-care | | | | | | | | | ET AL |
| Confidence in Diabetes Self-care (CIDS) | 6-month Cohort (Nefs et al, 2020) ³³ | | е+ | | | | | | J. |
| Confidence in Diabetes Self-care sensor-specific (CIDS-s) | 6-month Cohort (Nefs et al, 2020) ³³ | | + | | | | | | |
| Diabetes distress | | | | | | | | | |
| Diabetes Distress Scale (DDS) | DIAMOND: 24-week RCT (Polonsky et al, 2017) ²⁵ | I | + | | | | | | |
| | 26-week RCT (Pratley et al, 2020) ³¹ | I | Ι | | | | | | |
| | 4-week Pilot crossover (Bisio et al, 2021) ²¹ | | | | | | Ι | + | |
| | 3-month Cohort (Polonsky et al, 2022) ²⁴ | | | | | | | + | |
| | 3-month Cohort (Jimenez-Sahagun et al, 2022) ³⁴ | | | + | | | | | |
| | 3-month Cohort (Beato-Vibara et al, 2020) ²³ | | | | | | | + | |
| | 3-month Cohort (Hayek et al, 2020) ³⁹ | | | + | | | | | |
| Diabetes Distress Scale, 2-item short-form (DDS2) | Audit (Deshmukh et al, 2020) ⁴⁰ | | | + | | | | | |
| Diabetes Distress Scale for Type 1 | HypoDE: 6-month RCT (Heineman et al, 2018) ²⁸ | I | + | | | | | | |
| diabetes (T1-DDS) | IMPACT: 6-month RCT (Bolinder et al, 2016) ³⁷ | I | | I | | | | | |
| Problem Areas In Diabetes | Australian HCL: 6-month RCT (McAuley et al, 2020) ¹⁸ | | | | I | I | | I | |
| (PAID) scale | CONCEPTT (Pregnancy and Pregnancy planning): 12-week RCT (Feig et al, 2017) ³² | I | I | | | | | | |
| | GOLD: 26-week Crossover RCT (Lind et al, 2017) ²⁶ | I | I | | | | | | |
| | IN CONTROL: 16-week RCT (van Beers et al, 2016) ²⁹ | I | I | | | | | | |
| | 8-week RCT (Reddy et al, 2017) ³⁵ | | I | Ι | | | | | |
| | 26-week RCT (Laffel et al, 2020) ³⁰ | I | I | | | | | | |
| | 6-month Cohort (Nefs et al, 2020) ³³ | | + | | | | | | |
| | 12-month Cohort (Oldham et al, 2020) ¹⁶ | | | | | + | | | |
| Diabetes-specific positive well-being | - | | | | | | | | |
| 4-item subscale of the W-BQ28 Diabetes-snecific muality of life | Australian HCL: 6-month RCT (McAuley et al, 2020) ¹⁸ | | | | I | I | | + | |
| DAWN Impact of Diabetes Profile | Australian HCL: 6-month RCT (McAuley et al, 2020) ¹⁸ | | | | I | I | | edicir + | ABET |
| | | | | | | | 9) | (Continues) | IC 🗌 |
| | | | | | | | | | 13 o |
| | | | | | | | | | of 23 |
| | | | | | | | | | |

| (Continued) | and PROM |
|-------------|-----------|
| TABLE 4 | Construct |

| TABLE 4 (Continued) | | | | | | | | | <u>14 o</u> |
|--|--|------|---------|-------|-----|------|-----|-----|-----------------------------|
| Construct and PROM | Study name: duration & design (ref) | SMBG | rtCGM | isCGM | IUM | CSII | SAP | HCL | f 23 |
| Diabetes Quality of Life (DQoL) questionnaire | IMPACT: 6-month RCT (Bolinder et al, 2016) ³⁷ 3-month cohort (Jimenez-Sahagun et al, 2022) ³⁴ 3-month Cohort (Polonsky et al, 2022) ²⁴ 2-month Cohort (Poort Vibore et al, 2022) ²³ | 1 | | 1 + | | | | + - | DIABETIC Medicine |
| Diabetes-Specific Quality Of Life Scale (DSQOLS) | REPOSE: 12/24-month RCT (Heller et al, 2017) ¹⁵ | | | | I | + | | ÷ | |
| Fear of hypoglycaemia / Confidence in managing hypoglycaemia | ı managing hypoglycaemia | | | | | | | | |
| Hypoglycaemic Confidence Scale | DIAMOND: 24-week RCT (Polonsky et al, 2017) ²⁵ | I | + | | | | | | |
| (HCS) | GOLD: 26-week Crossover RCT (Lind et al, 2017) ²⁶ | I | + | | | | | | |
| | GOLD-3: 69-week Crossover RCT (Olafsdottir et al, 2018) ²⁷ | I | + | | | | | | |
| | 3-month Cohort (Polonsky et al, 2022) ²⁴ | | | | | | | + | |
| | 26-week RCT (Laffel et al, 2020) ³⁰ | I | I | | | | | | |
| Hypoglycaemia Fear Survey (HFS / HFS-II) | CONCEPTT (Pregnancy and Pregnancy planning): 12-month RCT (Feig et al, 2017) ³² | I | I | | | | | | |
| | HypoCOMPaSS: 6-month RCT (Little et al, 2014) ⁴¹ * | I | I | | I | I | | | |
| | HypoDE: 6-month RCT (Heineman et al, 2018) ^{28 *} | I | I | | | | | | |
| | IMPACT: 6-month RCT (Bolinder et al, 2016) ³⁷ | I | | I | | | | | |
| | IN CONTROL: 16-week RCT (van Beers et al, 2016) ²⁹ | I | ۹+ + | | | | | | |
| | REPOSE: 6/12-month RCT (Heller et al, 2017) ¹³ | | | | I | I | | | |
| | REPOSE: 24-month RCT (Heller et al, 2017) ¹³ | | | | I | + | | | |
| | SMILE: 6-month RCT (Bosi et al, 2019) ¹⁷ | | | | | I | °+ | | |
| | Crossover RCT (Kropff et al, 2016) ²⁰ | | | | | | I | I | |
| | 8-week RCT (Reddy et al, 2017) ³⁵ | | р+ | I | | | | | |
| | 26-week RCT (Pratley et al, 2020) ³¹ | Ι | Ι | | | | | | |
| | | | | | | | I | I | |
| | 3-month Cohort (Beato-Vibara et al, 2020) ²³ | | | | | | | °+ | |
| Hypoglycaemia Fear Survey (HFS / HFS-II), Behaviour | CONCEPTT (Pregnancy): 12-month RCT (Feig et al, $2017)^{32}$ | I | + | | | | | | |
| subscale only | CONCEPTT (Pregnancy planning): 12-month RCT (Feig et al, 2017) ³² | I | + | | | | | | |
| | | | | | | | | | SPEIGHT ET AL. |

| TABLE 4 (Continued) | | | | | | | | | |
|---|--|------|-------|-------|-----|------|-----|-----|-------|
| Construct and PROM | Study name: duration & design (ref) | SMBG | rtCGM | isCGM | IUM | CSII | SAP | HCL | |
| Hypoglycaemia Fear Survey (HFS / HFS-II), Worry | CONCEPTT (Pregnancy): 12-month RCT (Feig et al, 2017) ³² | I | I | | | | | | |
| subscale only | CONCEPTT (Pregnancy planning): 12-month RCT (Feig et al, 2017) ³² | I | + | | | | | | |
| | DIAMOND: 24-week RCT (Polonsky et al, 2017) ²⁵ | I | I | | | | | | |
| | 6-month Cohort (Nefs et al, 2020) ³³ | | + | | | | | | |
| General emotional well-being, depressive symptoms, anxiety symptoms | ive symptoms, anxiety symptoms | | | | | | | | |
| Centre for Epidemiological Studies Depression Scale (CES-D) | Pilot crossover (Bisio et al, 2021) ²¹ | | | | | | I | I | |
| Hospital Anxiety and Depression | REPOSE: 6/12/24-month RCT (Heller et al, 2017) ¹² | | | | I | I | | | |
| Scale (HADS) | 6-month Cohort (Nefs et al, 2020) ³² | | Ι | | | | | | |
| WHO-5 Well-being Index | DIAMOND: 24-week RCT (Polonsky et al, 2017) ²⁵ | Ι | Ι | | | | | | |
| | GOLD: 26-week Crossover RCT (Lind et al, 2017) ²⁶ | I | + | | | | | | |
| | 3-month Cohort (Polonsky et al, 2022) ²⁴ | | | | | | | I | |
| | IN CONTROL: 16-week RCT (van Beers et al, 2016) ²⁹ | Ι | Ι | | | | | | |
| | 4-week Cohort (Pinkser et al, 2021) ²² | | | | | | | + | |
| Generic health status | | | | | | | | | |
| EuroQol-5D (EQ-5D) | DIAMOND: 24-week RCT (Polonsky et al, 2017) ²⁵ | I | I | | | | | | |
| | FLARE-NL4: $6/12$ -month cohort (Fokkert et al, 2019) ³⁷ | | | + | | | | | |
| | REPOSE: $6/12/24$ -month RCT (Heller et al, 2017) ¹³ | | | | I | I | | | |
| Short-Form Health Survey, 12 items (SF-12) | CONCEPTT (Pregnancy and Pregnancy planning): 12- month RCT (Feig et al, 2017) ³² | I | I | | | | | | |
| Short-Form Health Survey, | FLARE-NL4: 6/12-month cohort (Fokkert et al, 2019) ³⁸ | | | + | | | | | |
| 12 items (SF-12): Mental Component Summary | REPOSE: 6/12/24-month RCT (Heller et al, 2017) ¹⁵ | | | | I | I | | | |
| Short-Form Health Survey, | FLARE-NL4: 6/12-month cohort (Fokkert et al, 2019) ³⁸ | | | I | | | | | |
| 12 items (SF-12): Physical Component Summary | REPOSE: 6/12/24-month RCT (Heller et al, 2017) ¹⁵ | | | | I | I | | | Ň |
| Generic quality of life | | | | | | | | | Леd |
| WHOQOL-BREF | CORRIDA: 4-week RCT (Haskova et al, 2020) ³⁶ | | I | I | | | | | licin |
| | REPOSE: 6/12/24-month RCT (Heller et al, 2017) ¹⁵ | | | | I | I | | | e |
| Impaired awareness of hypoglycaemia | | | | | | | | | |
| Clarke score | HypoCOMPaSS: 6-month RCT (Little et al, 2014) ⁴¹ | I | I | | I | I | | | |

15 of 23

(Continues)

DIABETIC

| (Continued) |
|-------------|
| 4 |
| LE |
| AB |
| L |

| TABLE 4 (Continued) | | | | | | | | | 16 of |
|---|---|------|-------|-------|-----|------|-----|-----|--------------------|
| Construct and PROM | Study name: duration & design (ref) | SMBG | rtCGM | isCGM | MDI | CSII | SAP | HCL | 23 |
| | HypoDE: 6-month RCT (Heineman et al, 2018) ^{28 *} | Ι | I | | | | | | D IV |
| | IN CONTROL: 16-week RCT (van Beers et al, 2016) ²⁹ | Ι | I | | | | | | IAB 1ed |
| | SMILE: 6-month RCT (Bosi et al, 2019) ¹⁷ | | | | | I | I | | ETI icin |
| | 26-week RCT (Pratley et al, 2020) ³¹ | Ι | Ι | | | | | | e |
| | 3-month Cohort (Beato-Vibara et al, 2020) ²³ | | | | | | | + | |
| | 6-month Cohort (Nefs et al, 2020) ³³ | | I | | | | | | |
| Gold score | Audit (Deshmukh et al, 2020) ⁴⁰ | | | + | | | | | |
| | CORRIDA: 4-week RCT (Haskova et al, 2020) ³⁶ | | I | Ι | | | | | |
| | HypoCOMPaSS: 6-month RCT (Little et al, 2014) ⁴¹ | Ι | Ι | | I | I | | | |
| | IN CONTROL: 16-week RCT (van Beers et al, 2016) ²⁹ | Ι | Ι | | | | | | |
| | SMILE: 6-month RCT (Bosi et al, 2019) ¹⁷ | | | | | I | I | | |
| | 8-week RCT (Reddy et al, 2017) ^{35 *} | | I | Ι | | | | | |
| HypoA-Q | HypoCOMPaSS: 6-month RCT (Little et al, 2014) ⁴¹ | Ι | Ι | | I | I | | | |
| Memory | | | | | | | | | |
| Prospective and Retrospective Memory Questionnaire (PRMQ) | Australian HCL: 6-month RCT (McAuley et al, 2020) ¹⁸ | | | | I | I | | I | |
| Satisfaction with diabetes treatment / glucose monitoring | / glucose monitoring | | | | | | | | |
| Blood Glucose Monitoring | CONCEPTT (Pregnancy): 12-week RCT (Feig et al, 2017) ³² | I | + | | | | | | |
| Satisfaction Rating Questionnaire (BGMSRQ) | CONCEPTT (Pregnancy planning): 12-week RCT (Feig et al, 2017) ³² | I | + | | | | | | |
| Diabetes Treatment Satisfaction | Australian HCL: 6-month RCT (McAuley et al, 2020) ¹⁸ | | | | I | I | | I | |
| Questionnaire (DTSQ) | Diabeloop: Crossover RCT (Benhamou et al, 2019) ¹⁹ | | | | | | I | I | |
| (DTSQ-s = status version; DTSQ-c - change version) | GOLD: 26-week Crossover RCT (Lind et al, 2017) ²⁶ | I | + | | | | | | |
| | HypoCOMPaSS: 6-month RCT (Little et al, 2014) ⁴¹ | Ι | Ι | | I | + | | | |
| | HypoCOMPaSS: 24-month (preference) (Little et al, 2018) ¹³ | Ι | Ι | | I | I | | | |
| | IMPACT: 6-month RCT (Bolinder et al, 2016) ²⁹ | I | | + | | | | | |
| | REPOSE: 6-month RCT (Heller et al, 2017) ¹⁵ | | | | I | I | | | |
| | REPOSE: 12/24-month RCT (Heller et al, 2017) ¹⁵ | | | | I | + | | | |
| | SMILE: 6-month RCT (Bosi et al, 2019) ¹⁷ | | | | | I | + | | S |
| | Crossover RCT (Kropff et al, 2016) ²⁰ | | | | | | I | I | PEIG |
| | 3-month cohort (Jimenez-Sahagun et al, 2022) ³⁴ | | | + | | | | | HT I |
| | 3-month Cohort (Polonsky et al, 2022) ²⁴ | | | | | | | + | ET AL |
| | 3-month Cohort (Beato-Vibara et al, 2020) ²³ | | | | | | | + | - |

| Construct and PROM | Study name: duration & design (ref) | SMBG | rtCGM | isCGM | MDI | CSII | SAP | HCL |
|--|--|-------------|--------------------|----------------|----------------|------------------|---------------|-----|
| Glucose Monitoring Experiences | HypoCOMPaSS: 6-month RCT (Speight et al, 2019) ¹⁴ | I | + | | | | | |
| Questionnaire (GME-Q) | HypoCOMPaSS: 24-month (preference) (Speight et al, 2019) ¹⁴ | I | I | | | | | |
| Glucose Monitoring Satisfaction | HypoDE: 6-month RCT (Heineman et al, 2018) ²⁸ | I | + | | | | | |
| Scale (GMSS) | 26-week RCT (Laffel et al, 2020) ³⁰ | I | + | | | | | |
| Insulin Treatment Satisfaction | HypoCOMPaSS: 6-month RCT (Speight et al, 2019) ¹⁴ | | | | I | + | | |
| Questionnaire (ITSQ) | HypoCOMPaSS: 24-month (preference) (Speight et al, 2019) ¹⁴ | | | | I | I | | |
| Sleep quality | | | | | | | | |
| Pittsburgh Sleep Quality | Australian HCL: 6-month RCT (McAuley et al, 2020) ¹⁸ | | | | I | I | | I |
| Inventory (PSQI) | 26-week RCT (Laffel et al, 2020) ³⁰ | I | I | | | | | |
| | 3-month Cohort (Polonsky et al, 2022) ²⁴ | | | | | | | I |
| | 4-week Pilot crossover (Bisio et al, 2021) ²¹ | | | | | | I | I |
| | 3-month Cohort (Beato-Vibara et al, 2020) ²³ | | | | | | | + |
| | 3-month Cohort (Al-Hayek et al, 2020) ³⁹ | | | + | | | | |
| Technology, CSII continuous subcutaneous | Technology CSII continuous subcutaneous insulin infusion: HCI - hybrid closed loon isCGM intermittently scanned CGM: MDI multiple daily injectione: rfCGM real-time continuous elucose monitorine: SAP | Ded CGM·MDI | multinle daily ini | ections: rtCGM | real-time cont | ร่านเกมร์ ฮไม่คร | e monitoring. | SAP |

Technology: CSII, continuous subcutaneous insulin infusion; HCL, hybrid closed loop; isCGM, intermittently scanned CGM; MDI, multiple daily injections; rtCGM, real-time continuous glucose monitoring; SAP, sensor-augmented pump therapy (±PLGS, predictive low glucose suspend); SMBG, self-monitoring of blood glucose. (–) indicates no effect on the outcome measured, (+) indicates an improvement in the outcome measured.

^aImprovement in CIDS-s only.

^bReduction only for HFS Worry subscale.

^cReduction HFS Total, Worry and Behaviour subscales. ^dReduction only for HFS Total score and Worry subscale.

*Within-group reduction.

14645491, 2023, 1, Downloaded from https://onlinelibrary.wiley.com/doi/10.1111/dme.14944 by University Of Leeds The Brotherton Library, Wiley Online Library on [11/0]/2023]. See the Terms

and Conditions

; (https

on Wiley Online Library for rules of use; OA articles are governed by the applicable Creative Commons

18 of 23 DIABETIC

(REPOSE and HypoCOMPaSS) reported no between-group differences in fear of hypoglycaemia at 6 or 12 months. Both trials included equivalent psycho-education, attention and clinical support suggesting that equivalent benefits can be achieved regardless of technology use.

Three RCTs assessed the impact of more advanced, automated insulin delivery technologies, two of which reported positive impacts on fear of hypoglycaemia compared to MDI/CSII.

None of the trials showed a difference in IAH between rt/isCGM and SMBG, suggesting that awareness of hypoglycaemia is not necessarily improved with CGM.

5.2 Diabetes-specific PROMs

Two of nine RCTs reported reduced diabetes distress among those allocated to CGM compared to SMBG. Two studies reported reduced diabetes distress and one improved confidence with glucose sensor use. One cohort study showed CSII was associated with reduced diabetes distress.

CGM use resulted in greater satisfaction with diabetes treatment in general and specifically with the monitoring device, compared to SMBG. One crossover SAP/HCL trial found no between-group differences for diabetes treatment satisfaction. Overall, CSII appeared to lead to greater treatment satisfaction compared to MDI.

Three RCTs assessed the impact of more advanced, automated insulin delivery technologies, two of which reported positive impacts on diabetes-specific-well-being and QoL compared to MDI/CSII, but not for diabetes distress. Two cohort studies observed improvements after 3 months of HCL use for several diabetes-specific PROMs.

5.3 | Generic PROMs

Eight generic PROMs were assessed in 10 studies. General emotional well-being improved in one RCT (betweengroup difference favouring CGM over SMBG) and one cohort study of HCL. One cohort study of isCGM showed improved general and mental health (but not physical health). No benefits were shown for general anxiety or depressive symptoms or generic QoL.

Improved subjective sleep quality was reported for both isCGM and HCL in two cohort studies but none of the RCTs measured it.

6 | DISCUSSION

This review demonstrates that diabetes technologies are often associated with considerable benefits for QoL and related outcomes, particularly in reducing the negative impact of diabetes and hypoglycaemia, while there appear to be fewer benefits for generic PROs. While technology can benefit people with diabetes, there can also be subjective burdens and barriers to uptake (Figure 1), which can only be assessed using PROMs. PROMs offer a systematic, valid and reliable approach to understanding a person's experiences (e.g., satisfaction, confidence, wellbeing, impact on QoL) regarding the management of their diabetes. It is important that PROMs analyse constructs that are affected by, and sensitive to, the condition and/or the technology.

6.1 | Implication of study design in technology studies

The studies described here are mostly, though not exclusively, RCTs. While RCTs have high internal validity, other study designs are stronger on external validity (Figure 2). Moreover, some RCT protocols are demanding, which may disrupt a person's routine, sleep or QoL. This may be a reason why some cohort studies show greater benefits than RCTs for (generic) PROs. Therefore, RCT evidence needs to be complemented by real-world cohort studies to fully understand the impact of technology on the PROs. A key challenge for all study designs is how quickly diabetes technologies are evolving—by the time findings are published, the technology has advanced and the findings may lack relevance. There is a need to apply

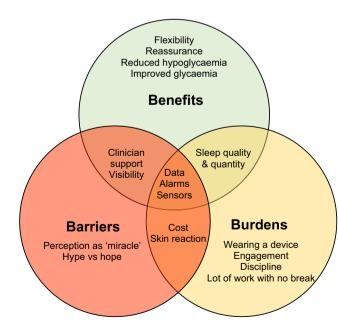


FIGURE 1 Summary of the potential benefits, burdens and barriers associated with using diabetes technologies from the perspective of the person with type 1 diabetes.

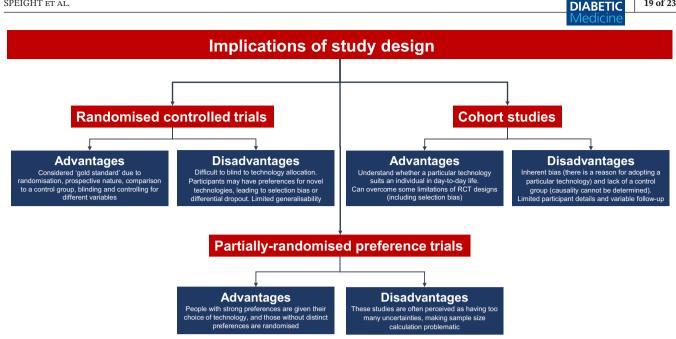


FIGURE 2 Implications of study design when assessing PROMs. RCT: randomised controlled trial, FU: follow-up.

adaptive trial designs that can keep up with this fast-paced area.52

As for all studies, participant selection is crucial. Historically, adults with problematic hypoglycaemia, pregnant women and older adults have been excluded from technology RCTs. It is only recently that such groups have been included, yet arguably these people could benefit the most. Other groups with limited representation include people with higher HbA_{1c}, people from minority ethnic groups, people with lower socioeconomic status, and those who do not speak English. Moreover, RCT participants are frequently well-educated, motivated and often have low levels of depressive symptoms or impaired diabetes-specific of generic well-being. While cohort studies may be less restrictive, they can only include those who have routine access to technologies. Thus, technology studies can exclude large proportions of individuals with diabetes who may benefit from glycaemic technologies.

Very few studies include details of the extent to which participants have used the technology as intended (e.g., wearing sensors at least 80% of the time). Consequently, many studies offer relatively limited insights into the realworld experiences of people using these technologies. This is where qualitative studies are particularly beneficial,^{53,54} as they provide evidence of how the technology works in real life, for whom and how well.

Another important consideration is the issue of education and attention. When people adopt a new diabetes technology, they are often seen by specialist teams and receive intensive education/support, resulting in overall improved clinical care, which may improve PROs.⁵⁵ Both the REPOSE and HypoCOMPaSS trials were designed to

ensure that participants received equivalent education, attention and support regardless of allocation to intervention or control group. In both RCTs, there were few differences (between CSII and MDI, or CGM and SMBG) in biomedical or psychological outcomes, with the notable exception of treatment satisfaction being greater among those allocated to pump.

Finally, interpretation of PROM findings needs to consider the statistical analysis. RCTs typically report between-group differences at follow-up, rather than within-group differences over time. Comparative effectiveness trials are becoming more common, such that improvements in both groups (despite lack of between-group difference) could be viewed positively.

6.2 Implication of PROM selection in technology studies

This review has highlighted the numerous PROMs that exist and may be suitable for the evaluation of glycaemic technologies. The psychological construct that the PROM is assessing needs to be considered in the context of the technology. Questions need to be asked whether, and in study time frame, the technology used could lead to significant changes in the PRO of interest. For example, where fear of hypoglycaemia is low at baseline, it is unlikely that a significant difference will be observed, whereas confidence in managing hypoglycaemia likely has room for improvement.

It is crucial that PROs are valued by all stakeholders and selected judiciously. RCTs largely relegate PROs to

19 of 23

secondary outcomes and perhaps it is time to move these to a more central role and enable studies to be designed and powered appropriately for PROMs. It is also important that PROMs are not too lengthy or burdensome to complete.⁵⁶ Online assessments are efficient and can improve completion rates, eliminate data entry errors, fast-track data analysis, and are, overall, a cost-effective approach.⁵⁷ Ecological momentary assessments offer a convenient method for study participants to provide real-time completion of PROMs to demonstrate day-to-day impacts.⁵⁸

Psychological constructs examined less frequently in the technology RCTs included confidence in managing hypoglycaemia, diabetes-specific positive well-being and generic PROs, such as emotional well-being, sleep, memory, and QoL. These are all of interest because qualitative research suggests improvements in most of these constructs following technology,^{59,60} and therefore these constructs may require greater attention in future quantitative research. Although there were relatively fewer studies assessing generic constructs, the findings suggest no significant differences between groups, while hypoglycaemia confidence and diabetes-specific positive well-being both showed benefits in RCTs. Taken together, these findings suggest that generic PROMs may be less responsive to glycaemic technologies than diabetes-specific or hypoglycaemia-specific measures, as previously discussed.5

6.3 | Implementing PROMs in clinical diabetes care

PROMs are undoubtedly valuable tools to inform decision making, improve symptom monitoring and strengthen communication.^{61–63} Their clinical use has the potential to increase the holistic care of people with T1D, e.g., through screening and identifying problems, understanding perceptions and experiences, and monitoring outcomes over time,⁶¹ as well as through care co-ordination, including transition from primary to speciality care or from paediatric to adult services. Several studies demonstrate that most adults with T1D are willing to complete PROMs at annual reviews.^{64,65} Routine use of clinic consultation tools (incorporating PROMs) enables agenda setting, monitoring of the impact of management strategies in real-world settings, and truly person-centred care.^{66,67}

However, PROMs are only a tool for identifying experiences and perceived problems, requiring follow-up with appropriate action taken by the health care professionals to improve either biomedical or psychological outcomes of people.⁶⁸ It is important that health care professionals receive adequate training and resources to enable effective implementation. This includes ensuring people with diabetes understand how to complete the assessments and that their feedback will be valued.⁶⁹ Some health care professionals may be concerned about "response bias", whereby individuals respond in a certain way if they perceive this affects recommendation or management (e.g., for their suitability to drive, whether they are 'deserving' access to a certain technology). The main counter to this phenomenon is for health care professionals to ensure that their relationship with the person with T1D is built on trust and open communication. There are also challenges in identifying how to collect and incorporate sufficient PROM data into clinical records for easy access and monitoring over time.⁶⁸

7 | CONCLUSIONS

This review has demonstrated that PROs are usually assessed as secondary outcomes in glycaemic technology studies. While there are many nuances among these findings, hypoglycaemia-specific and diabetes-specific PROMs appear to show greater benefits of glycaemic technologies than generic PROMs. These findings show the importance of understanding and appreciating (in both research and clinical care) the impact that glycaemic technologies may have on the experiences of the person with T1D. Where benefits for PROs exist, health care professionals and policymakers need to value these as much as the glycaemic benefits, to realise the full potential of technologies for maintaining or improving both health and QoL.

AUTHOR CONTRIBUTIONS

RAA, PC, EGW and JS conceived and developed the plan for the review. JS and CH critically reviewed the results section, led the discussion section, refined Table 2, provided Tables 1 and 4, as well as Figure 1; PC and HF led the CSII section; EGW and TC led the CGM section; WYC provided an overview of PROMs; RM critically reviewed the work and helped write the abstract and conclusions; GTT and AH led the section on PROMs and clinical practice; RAA led the introduction, abstract and isCGM sections; RAA and JS coordinated and critically reviewed the overall manuscript. All authors read and approved the final paper.

FUNDING INFORMATION

No specific funding was provided for this review. JS and CH are supported by core funding to the Australian Centre for Behavioural Research in Diabetes provided by the collaboration between Diabetes Victoria and Deakin University. RAA's research is currently supported by grants from Diabetes UK, NIHR, BHF, BBSRC, Avacta Life Sciences and Abbott Diabetes Care. BM and RAA are members of Diabetes Research Steering Group 2 and would like to thank Diabetes UK for their support.

CONFLICT OF INTEREST

JS has served on advisory boards for Insulet, Janssen, Medtronic, Roche Diabetes Care, and Sanofi Diabetes; received unrestricted educational grants and in-kind support from Abbott Diabetes Care, AstraZeneca, Medtronic, Roche Diabetes Care, and Sanofi Diabetes; received sponsorship to attend educational meetings from Medtronic, Roche Diabetes Care, and Sanofi Diabetes, and consultancy income or speaker fees from Abbott Diabetes Care, AstraZeneca, Medtronic, Novo Nordisk, Roche Diabetes Care, and Sanofi Diabetes. In all cases, her research group (The Australian Centre for Behavioural Research in Diabetes [ACBRD]) has been the beneficiary of these funds. PC has received personal fees from Medtronic, Abbott, Dexcom, Insulet, Glooko, Novo Nordisk, Sanofi and Eli Lilly. EGW has received personal fees from Abbott, Dexcom, Eli Lilly, Insulet, Medtronic, Novo Nordisk and Sanofi Aventis. TC has received speaker fees/honoraria and educational grants from Sanofi, Abbott Diabetes Care and NovoNordisk. RAA Institutional Research Grants; Abbott, Bayer, Eli Lilly and NovoNordisk. Honoraria/ education support/Consultant; Abbott, AstraZeneca, Bayer, Boehringer Ingelheim, Bristol-Myers Squibb, Eli Lilly, GlaxoSmithKline, Menarini Pharmaceuticals Merck Sharp & Dohme and NovoNordisk. All other authors reported to conflict of interest in relation to this review.

ORCID

Jane Speight https://orcid.org/0000-0002-1204-6896 Pratik Choudhary https://orcid. org/0000-0001-7635-4735 Christel Hendrieckx https://orcid. org/0000-0002-0075-828X Thomas Crabtree https://orcid. org/0000-0001-7886-8262 Gemma Traviss-Turner https://orcid. org/0000-0002-1770-6216 Ramzi A. Ajjan https://orcid.org/0000-0002-1636-3725

REFERENCES

- DiMeglio LA, Evans-Molina C, Oram RA. Type 1 diabetes. Lancet. 2018;391(10138):2449-2462.
- 2. Nathan DM. The diabetes control and complications trial/epidemiology of diabetes interventions and complications study at 30 years: overview. *Diabetes Care*. 2014;37(1):9-16.
- Battelino T, Danne T, Bergenstal RM, et al. Clinical targets for continuous glucose monitoring data interpretation: recommendations from the international Consensus on time in range. *Diabetes Care*. 2019;42(8):1593-1603.

- Gonder-Frederick LA, Grabman JH, Shepard JA. Human factor considerations for artificial pancreas research. *Diabetes Technol Ther*. 2016;18(12):762-764.
- 5. Speight J, Holmes-Truscott E, Hendrieckx C, Skovlund S, Cooke D. Assessing the impact of diabetes on quality of life: what have the past 25 years taught us? *Diabet Med.* 2020;37(3):483-492.
- Wolpert HA, Anderson BJ. Management of diabetes: are doctors framing the benefits from the wrong perspective? *BMJ*. 2001;323(7319):994-996.
- 7. Black N. Patient reported outcome measures could help transform healthcare. *BMJ*. 2013;346:f167.
- 8. Blood Z, Tran A, Caleo L, et al. Implementation of patientreported outcome measures and patient-reported experience measures in melanoma clinical quality registries: a systematic review. *BMJ Open.* 2021;11(2):e040751.
- 9. DAFNE Study Group. Training in flexible, intensive insulin management to enable dietary freedom in people with type 1 diabetes: dose adjustment for normal eating (DAFNE) randomised controlled trial. *BMJ*. 2002;325(7367):746.
- Speight J, Shaw JA. Does one size really fit all? Only by considering individual preferences and priorities will the true impact of insulin pump therapy on quality of life be determined. *Diabet Med.* 2007;24(7):693-695.
- 11. Barnard KD, Lloyd CE, Skinner TC. Systematic literature review: quality of life associated with insulin pump use in type 1 diabetes. *Diabet Med*. 2007;24(6):607-617.
- 12. Thabit H, Hovorka R. Continuous subcutaneous insulin infusion therapy and multiple daily insulin injections in type 1 diabetes mellitus: a comparative overview and future horizons. *Expert Opin Drug Deliv.* 2016;13(3):389-400.
- Little SA, Speight J, Leelarathna L, et al. Sustained reduction in severe hypoglycemia in adults with type 1 diabetes complicated by impaired awareness of hypoglycemia: two-year follow-up in the HypoCOMPaSS randomized clinical trial. *Diabetes Care*. 2018;41(8):1600-1607.
- 14. Speight J, Holmes-Truscott E, Little SA, et al. Satisfaction with the use of different Technologies for Insulin Delivery and Glucose Monitoring among Adults with long-standing type 1 diabetes and problematic hypoglycemia: 2-year follow-up in the HypoCOMPaSS randomized clinical trial. *Diabetes Technol Ther.* 2019;21(11):619-626.
- 15. Heller S, White D, Lee E, et al. A cluster randomised trial, costeffectiveness analysis and psychosocial evaluation of insulin pump therapy compared with multiple injections during flexible intensive insulin therapy for type 1 diabetes: the REPOSE trial. *Health Technol Assess*. 2017;21(20):1-278.
- Oldham V, Mumford B, Lee D, Jones J, Das G. Impact of insulin pump therapy on key parameters of diabetes management and diabetes related emotional distress in the first 12 months. *Diabetes Res Clin Pract.* 2020;166:108281.
- 17. Bosi E, Choudhary P, de Valk HW, et al. Efficacy and safety of suspend-before-low insulin pump technology in hypoglycaemia-prone adults with type 1 diabetes (SMILE): an open-label randomised controlled trial. *Lancet Diabetes Endocrinol.* 2019;7(6):462-472.
- McAuley SA, Lee MH, Paldus B, et al. Six months of hybrid closed-loop versus manual insulin delivery with Fingerprick Blood glucose monitoring in adults with type 1 diabetes: a randomized. *Controlled Trial Diabetes Care*. 2020;43(12):3024-3033.

- Benhamou PY, Franc S, Reznik Y, et al. Closed-loop insulin delivery in adults with type 1 diabetes in real-life conditions: a 12-week multicentre, open-label randomised controlled crossover trial. *Lancet Digit Health*. 2019;1(1):e17-e25.
- 20. Kropff J, DeJong J, Del Favero S, et al. Psychological outcomes of evening and night closed-loop insulin delivery under free living conditions in people with type 1 diabetes: a 2-month randomized crossover trial. *Diabet Med.* 2017;34(2):262-271.
- 21. Bisio A, Gonder-Frederick L, McFadden R, et al. The impact of a recently approved automated insulin delivery system on glycemic, sleep, and psychosocial outcomes in older adults with type 1 diabetes: a pilot study. *J Diabetes Sci Technol*. 2021;16(3):663-669.
- Pinsker JE, Muller L, Constantin A, et al. Real-world patientreported outcomes and glycemic results with initiation of Control-IQ technology. *Diabetes Technol Ther.* 2021;23(2): 120-127.
- 23. Beato-Vibora PI, Gallego-Gamero F, Lazaro-Martin L, Romero-Perez MDM, Arroyo-Diez FJ. Prospective analysis of the impact of commercialized hybrid closed-loop system on glycemic Control, glycemic variability, and patient-related outcomes in children and adults: a focus on superiority over predictive low-glucose suspend technology. *Diabetes Technol Ther*. 2020;22(12):912-919.
- 24. Polonsky WH, Hood KK, Levy CJ, et al. How introduction of automated insulin delivery systems may influence psychosocial outcomes in adults with type 1 diabetes: findings from the first investigation with the Omnipod(R) 5 system. *Diabetes Res Clin Pract.* 2022;190:109998-110007.
- 25. Polonsky WH, Hessler D, Ruedy KJ, Beck RW, Group DS. The impact of continuous glucose monitoring on markers of quality of life in adults with type 1 diabetes: further findings from the DIAMOND randomized clinical trial. *Diabetes Care*. 2017;40(6):736-741.
- 26. Lind M, Polonsky W, Hirsch IB, et al. Continuous glucose monitoring vs conventional therapy for glycemic Control in adults with type 1 diabetes treated with multiple daily insulin injections: the GOLD randomized clinical trial. *JAMA*. 2017;317(4):379-387.
- 27. Olafsdottir AF, Polonsky W, Bolinder J, et al. A randomized clinical trial of the effect of continuous glucose monitoring on nocturnal hypoglycemia, daytime hypoglycemia, glycemic variability, and hypoglycemia confidence in persons with type 1 diabetes treated with multiple daily insulin injections (GOLD-3). *Diabetes Technol Ther.* 2018;20(4):274-284.
- 28. Heinemann L, Freckmann G, Ehrmann D, et al. Real-time continuous glucose monitoring in adults with type 1 diabetes and impaired hypoglycaemia awareness or severe hypoglycaemia treated with multiple daily insulin injections (HypoDE): a multicentre, randomised controlled trial. *Lancet.* 2018;391(10128):1367-1377.
- 29. van Beers CA, DeVries JH, Kleijer SJ, et al. Continuous glucose monitoring for patients with type 1 diabetes and impaired awareness of hypoglycaemia (IN CONTROL): a randomised, open-label, crossover trial. *Lancet Diabetes Endocrinol*. 2016;4(11):893-902.
- Laffel LM, Kanapka LG, Beck RW, et al. Effect of continuous glucose monitoring on glycemic control in adolescents and Young adults with type 1 diabetes: a randomized clinical trial. *JAMA*. 2020;323(23):2388-2396.

- 31. Pratley RE, Kanapka LG, Rickels MR, et al. Effect of continuous glucose monitoring on hypoglycemia in older adults with type 1 diabetes: a randomized clinical trial. *JAMA*. 2020;323(23):2397-2406.
- Feig DS, Donovan LE, Corcoy R, et al. Continuous glucose monitoring in pregnant women with type 1 diabetes (CONCEPTT): a multicentre international randomised controlled trial. *Lancet*. 2017;390(10110):2347-2359.
- 33. Nefs G, Bazelmans E, Marsman D, Snellen N, Tack CJ, de Galan BE. RT-CGM in adults with type 1 diabetes improves both glycaemic and patient-reported outcomes, but independent of each other. *Diabetes Res Clin Pract.* 2019;158:107910.
- 34. Jimenez-Sahagun R, Gomez Hoyos E, Diaz Soto G, et al. Impact of flash glucose monitoring on quality of life and glycaemic control parameters in adults with type 1 diabetes mellitus small star, filled. *Endocrinol Diabetes Nutr (Engl ed)*. 2022;69(5):345-353.
- 35. Reddy M, Jugnee N, El Laboudi A, Spanudakis E, Anantharaja S, Oliver N. A randomized controlled pilot study of continuous glucose monitoring and flash glucose monitoring in people with type 1 diabetes and impaired awareness of hypoglycaemia. *Diabet Med.* 2018;35(4):483-490.
- Haskova A, Radovnicka L, Petruzelkova L, et al. Real-time CGM is superior to flash glucose monitoring for glucose Control in type 1 diabetes: the CORRIDA randomized controlled trial. *Diabetes Care*. 2020;43(11):2744-2750.
- Bolinder J, Antuna R, Geelhoed-Duijvestijn P, Kroger J, Weitgasser R. Novel glucose-sensing technology and hypoglycaemia in type 1 diabetes: a multicentre, non-masked, randomised controlled trial. *Lancet*. 2016;388(10057):2254-2263.
- Fokkert M, van Dijk P, Edens M, et al. Improved well-being and decreased disease burden after 1-year use of flash glucose monitoring (FLARE-NL4). *BMJ Open Diabetes Res Care*. 2019;7(1):e000809.
- Al Hayek AA, Al Dawish MA. Assessing diabetes distress and sleep quality in Young adults with type 1 diabetes using FreeStyle libre: a prospective cohort study. *Diabetes Ther*. 2020;11(7):1551-1562.
- Deshmukh H, Wilmot EG, Gregory R, et al. Effect of flash glucose monitoring on glycemic control, hypoglycemia, diabetesrelated distress, and resource utilization in the Association of British Clinical Diabetologists (ABCD) Nationwide audit. *Diabetes Care*. 2020;43(9):2153-2160.
- 41. Little SA, Leelarathna L, Walkinshaw E, et al. Recovery of hypoglycemia awareness in long-standing type 1 diabetes: a multicenter 2 x 2 factorial randomized controlled trial comparing insulin pump with multiple daily injections and continuous with conventional glucose self-monitoring (HypoCOMPaSS). *Diabetes Care.* 2014;37(8):2114-2122.
- 42. Haynes E, Ley M, Talbot P, Dunbar M, Cummings E. Insulin pump therapy improves quality of life of Young patients with type 1 diabetes enrolled in a government-funded insulin pump program: a qualitative study. Can. *J Diabetes*. 2020;45: 395-402.
- Anyanwagu U, Olaoye H, Jennings P, et al. Continuous subcutaneous insulin infusion (CSII) therapy at Derby teaching hospitals: sustained benefits in glucose control. *Diabet Med.* 2017;34(8):1154-1157.
- 44. Beck RW, Riddlesworth T, Ruedy K, et al. Effect of continuous glucose monitoring on glycemic Control in adults with type 1

diabetes using insulin injections: the DIAMOND randomized clinical trial. *Jama*. 2017;317(4):371-378.

- 45. Pease A, Lo C, Earnest A, Kiriakova V, Liew D, Zoungas S. The efficacy of technology in Type 1 diabetes: a systematic review, network meta-analysis, and narrative synthesis. *Diabetes Technol Ther*. 2020;22(5):411-421.
- 46. Barnard KD, Wysocki T, Ully V, et al. Closing the loop in adults, children and adolescents with suboptimally controlled type 1 diabetes under free living conditions: a psychosocial substudy. *J Diabetes Sci Technol.* 2017;11(6):1080-1088.
- Berget C, Messer LH, Vigers T, et al. Six months of hybrid closed loop in the real-world: an evaluation of children and young adults using the 670G system. *Pediatr Diabetes*. 2020;21(2):310-318.
- Messer LH, Campbell K, Pyle L, Forlenza GP. Basal-IQ technology in the real world: satisfaction and reduction of diabetes burden in individuals with type 1 diabetes. *Diabet Med.* 2020;38:e14381.
- Lewis D. History and perspective on DIY closed looping. J Diabetes Sci Technol. 2019;13(4):790-793.
- Braune K, Gajewska KA, Thieffry A, et al. Why #WeAreNotWaiting-motivations and self-reported outcomes among users of open-source automated insulin delivery systems: multinational survey. J Med Internet Res. 2021;23(6):e25409.
- Litchman ML, Lewis D, Kelly LA, Gee PM. Twitter analysis of #OpenAPS DIY artificial pancreas technology use suggests improved A_{1c} and quality of life. *J Diabetes Sci Technol*. 2019;13(2):164-170.
- Adaptive Platform Trials Coalition. Adaptive platform trials: definition, design, conduct and reporting considerations. *Nat Rev Drug Discov*. 2019;18(10):797-807.
- 53. Lawton J, Blackburn M, Rankin D, et al. Participants' experiences of, and views about, daytime use of a day-and-night hybrid closed-loop system in real life settings: longitudinal qualitative study. *Diabetes Technol Ther.* 2019;21(3):119-127.
- Cleal B, Nexo MA, Schmidt S, Rytter K, Norgaard K, Willaing I. Values and control in type 1 diabetes beyond glycemic outcomes: a qualitative interview study of everyday life with an insulin pump. *Chronic Illn.* 2021;18(3):620-633.
- 55. Speight J, Holmes-Truscott E, Harvey DM, et al. Structured type 1 diabetes education delivered in routine care in Australia reduces diabetes-related emergencies and severe diabetes-related distress: the OzDAFNE program. *Diabetes Res Clin Pract.* 2016;112:65-72.
- Snyder CF, Aaronson NK, Choucair AK, et al. Implementing patient-reported outcomes assessment in clinical practice: a review of the options and considerations. *Qual Life Res.* 2012;21(8):1305-1314.
- Movsas B, Hunt D, Watkins-Bruner D, et al. Can electronic web-based technology improve quality of life data collection? Analysis of radiation therapy oncology group 0828. *Pract Radiat Oncol.* 2014;4(3):187-191.
- 58. Soholm U, Broadley M, Zaremba N, et al. Investigating the dayto-day impact of hypoglycaemia in adults with type 1 or type 2

diabetes: design and validation protocol of the hypo-METRICS application. *BMJ Open*. 2022;12(2):e051651.

- 59. Schipp J, Skinner T, Holloway E, et al. How adults with type 1 diabetes are navigating the challenges of open-source artificial pancreas systems: a qualitative study. *Diabetes Technol Ther*. 2021;23(8):546-554.
- 60. Hendrieckx C, Poole LA, Sharifi A, et al. "It is definitely a game changer": a qualitative study of experiences with in-home overnight closed-loop technology among adults with type 1 diabetes. *Diabetes Technol Ther.* 2017;19(7):410-416.
- 61. Greenhalgh J, Meadows K. The effectiveness of the use of patient-based measures of health in routine practice in improving the process and outcomes of patient care: a literature review. *J Eval Clin Pract.* 1999;5(4):401-416.
- 62. Haywood K, Marshall S, Fitzpatrick R. Patient participation in the consultation process: a structured review of intervention strategies. *Patient Educ Couns.* 2006;63(1–2):12-23.
- 63. Velikova G, Booth L, Smith AB, et al. Measuring quality of life in routine oncology practice improves communication and patient well-being: a randomized controlled trial. *J Clin Oncol.* 2004;22(4):714-724.
- 64. Hernar I, Graue M, Richards D, et al. Electronic capturing of patient-reported outcome measures on a touchscreen computer in clinical diabetes practice (the DiaPROM trial): a feasibility study. *Pilot Feasibility Stud*. 2019;5:29.
- 65. Hendrieckx C, Halliday JA, Russell-Green S, et al. Adults with diabetes distress often want to talk with their health professionals about it: findings from an audit of 4 Australian specialist diabetes clinics. *Can J Diabetes*. 2020;44(6):473-480.
- 66. Todd PJ, Edwards F, Spratling L, et al. Evaluating the relationships of hypoglycaemia and HbA_{1c} with screening-detected diabetes distress in type 1 diabetes. *Endocrinol Diabetes Metab.* 2018;1(1):e00003.
- Barnard-Kelly K, Kelly RC, Chernavvsky D, Lal R, Cohen L, Ali A. Feasibility of spotlight consultations tool in routine care: real-world evidence. *J Diabetes Sci Technol.* 2022;16(4):939-944.
- 68. Greenhalgh J, Gooding K, Gibbons E, et al. How do patient reported outcome measures (PROMs) support clinician-patient communication and patient care? A realist synthesis. *J Patient Rep Outcomes*. 2018;2:42.
- 69. Hendrieckx C, Halliday JA, Beeney LJ, Speight J. Diabetes and Emotional Health: A Practical Guide for Healthcare Professionals Supporting Adults with Type 1 and Type 2 Diabetes. Diabetes UK; 2019.

How to cite this article: Speight J, Choudhary P, Wilmot EG, et al. Impact of glycaemic technologies on quality of life and related outcomes in adults with type 1 diabetes: A narrative review. *Diabet Med.* 2023;40:e14944. doi: <u>10.1111/dme.14944</u>