

This is a repository copy of The guidance and adhesion protein FLRT2 dimerizes in cis via dual small-X3-small transmembrane motifs.

White Rose Research Online URL for this paper: <a href="https://eprints.whiterose.ac.uk/187499/">https://eprints.whiterose.ac.uk/187499/</a>

Version: Accepted Version

#### Article:

Jackson, V, Hermann, J, Tynan, CJ et al. (11 more authors) (2022) The guidance and adhesion protein FLRT2 dimerizes in cis via dual small-X3-small transmembrane motifs. Structure, 30 (9). pp. 1354-1365. ISSN 0969-2126

https://doi.org/10.1016/j.str.2022.05.014

© 2022 Elsevier Ltd. This manuscript version is made available under the CC-BY-NC-ND 4.0 license http://creativecommons.org/licenses/by-nc-nd/4.0/.

### Reuse

This article is distributed under the terms of the Creative Commons Attribution-NonCommercial-NoDerivs (CC BY-NC-ND) licence. This licence only allows you to download this work and share it with others as long as you credit the authors, but you can't change the article in any way or use it commercially. More information and the full terms of the licence here: https://creativecommons.org/licenses/

### Takedown

If you consider content in White Rose Research Online to be in breach of UK law, please notify us by emailing eprints@whiterose.ac.uk including the URL of the record and the reason for the withdrawal request.



Figure 1

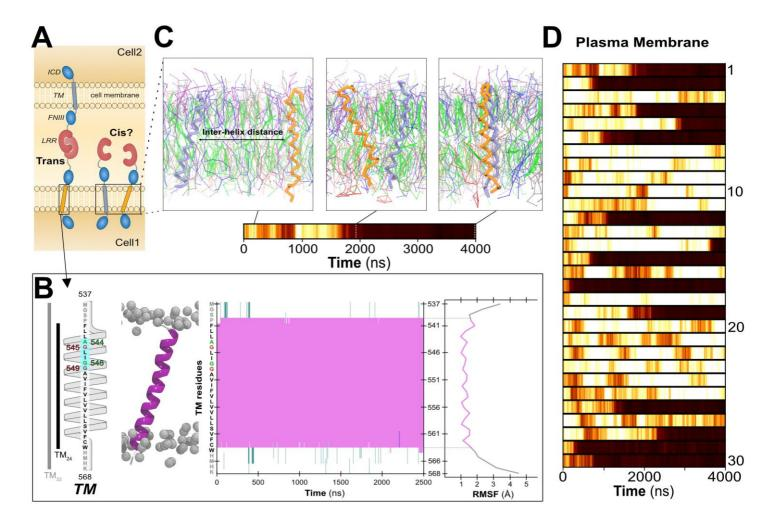
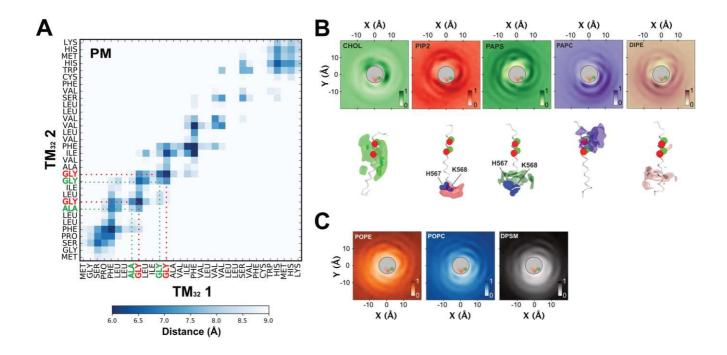


Figure 2



# Figure 3

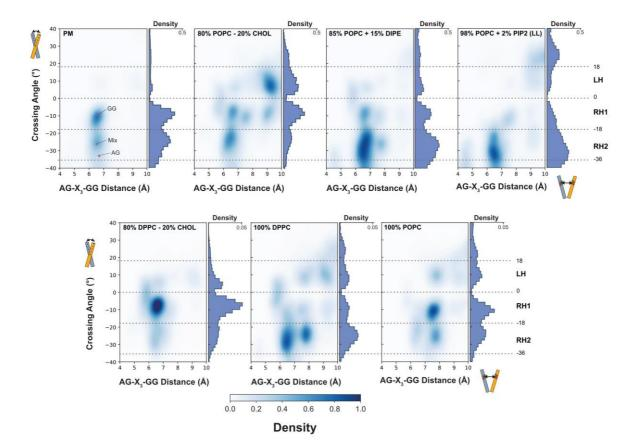
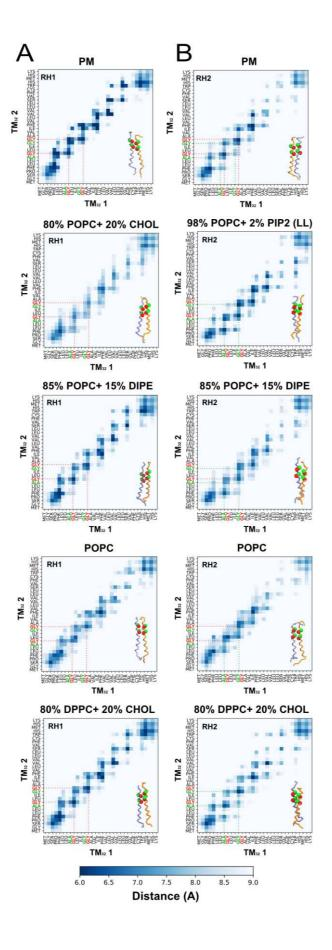


Figure 4



# Figure 5

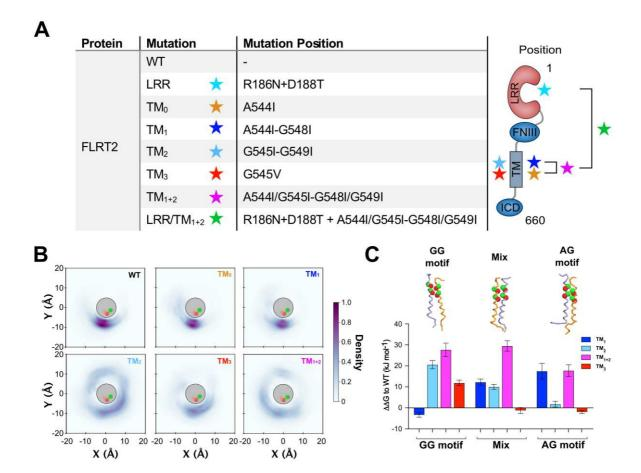


Figure 6

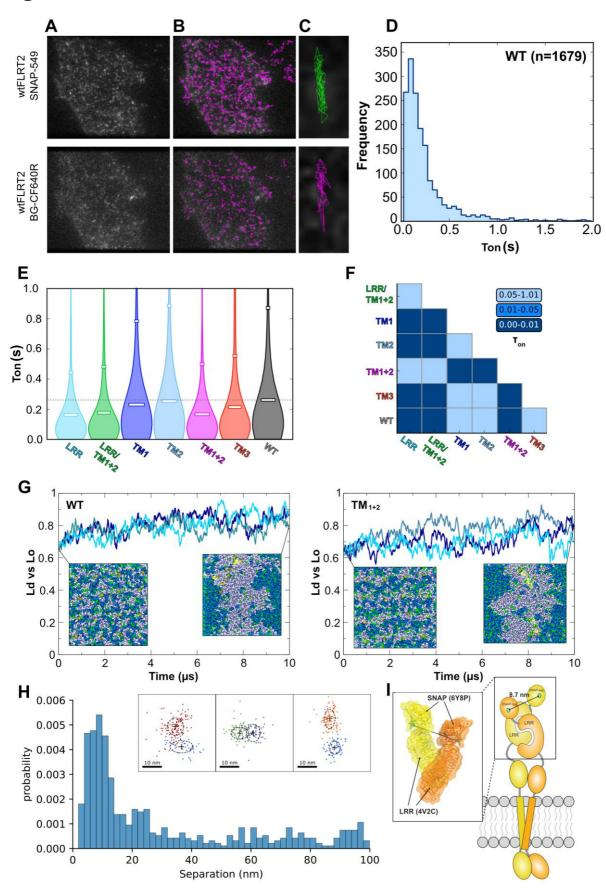
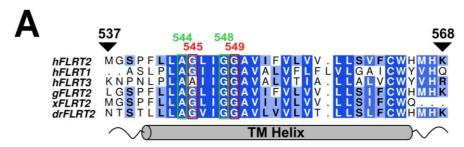


Figure 7



B

