

This is a repository copy of Climate change research and action must look beyond 2100.

White Rose Research Online URL for this paper: <u>https://eprints.whiterose.ac.uk/178804/</u>

Version: Published Version

## Article:

Lyon, C., Saupe, E.E., Smith, C.J. et al. (11 more authors) (2022) Climate change research and action must look beyond 2100. Global Change Biology, 28 (2). pp. 349-361. ISSN 1354-1013

https://doi.org/10.1111/gcb.15871

## Reuse

This article is distributed under the terms of the Creative Commons Attribution (CC BY) licence. This licence allows you to distribute, remix, tweak, and build upon the work, even commercially, as long as you credit the authors for the original work. More information and the full terms of the licence here: https://creativecommons.org/licenses/

## Takedown

If you consider content in White Rose Research Online to be in breach of UK law, please notify us by emailing eprints@whiterose.ac.uk including the URL of the record and the reason for the withdrawal request.



eprints@whiterose.ac.uk https://eprints.whiterose.ac.uk/ DOI: 10.1111/gcb.15871

## OPINION

Global Change Biology

## Climate change research and action must look beyond 2100

Christopher Lyon<sup>1,2</sup> | Erin E. Saupe<sup>3</sup> | Christopher J. Smith<sup>2,4</sup> | Daniel J. Hill<sup>2</sup> | Andrew P. Beckerman<sup>5</sup> | Lindsay C. Stringer<sup>6</sup> | Robert Marchant<sup>6</sup> | James McKay<sup>7</sup> | Ariane Burke<sup>8</sup> | Paul O'Higgins<sup>9</sup> | Alexander M. Dunhill<sup>2</sup> | Bethany J. Allen<sup>2</sup> | Julien Riel-Salvatore<sup>8</sup> | Tracy Aze<sup>2</sup>

<sup>1</sup>Department of Natural Resource Sciences, McGill University, Ste Anne de Bellevue, Quebec, Canada

<sup>2</sup>School of Earth and Environment, University of Leeds, Leeds, UK

<sup>3</sup>Department of Earth Sciences, University of Oxford, Oxford, UK

<sup>4</sup>International Institute for Applied Systems Analysis (IIASA), Laxenburg, Austria

<sup>5</sup>Ecology and Evolutionary Biology, School of Biosciences, University of Sheffield, Sheffield, UK

<sup>6</sup>Department of Environment and Geography, University of York, York, UK

<sup>7</sup>School of Chemical and Process Engineering, University of Leeds, Leeds, UK

<sup>8</sup>Département d'Anthropologie, Université de Montréal, Montréal, Quebec, Canada

<sup>9</sup>Department of Archaeology and Hull York Medical School, University of York, York, UK

## Correspondence

Christopher Lyon, Department of Natural Resource Sciences, McGill University, Ste Anne de Bellevue, QC H9X 3V9, Canada Email: christopher.lyon@mail.mcgill.ca

Erin E. Saupe, Department of Earth Sciences, University of Oxford, Oxford OX1 3AN, UK

Email: erin.saupe@earth.ox.ac.uk

## Funding information

White Rose Collaboration Fund; Fonds Québécois de recherche sur la société et la culture (FQRSC), Grant/Award Number: 2019-SE3-245686; Natural Environment Research Council, Grant/Award Number: NE/T003502/1; Natural Environment Research Council Studentship, Grant/ Award Number: NE/L002574/1NE/ L002574/1; Natural Environment Research Council/International Institute of Applied Systems Analysis Collaborative Research Fellowship, Grant/Award Number; NE/ T009381/1; Leverhulme Trust, Grant/ Award Number: RPG-2018-170; Natural Science Research Council, Grant/Award Number: NE/V011405/1

## Abstract

Anthropogenic activity is changing Earth's climate and ecosystems in ways that are potentially dangerous and disruptive to humans. Greenhouse gas concentrations in the atmosphere continue to rise, ensuring that these changes will be felt for centuries beyond 2100, the current benchmark for projection. Estimating the effects of past, current, and potential future emissions to only 2100 is therefore short-sighted. Critical problems for food production and climate-forced human migration are projected to arise well before 2100, raising questions regarding the habitability of some regions of the Earth after the turn of the century. To highlight the need for more distant horizon scanning, we model climate change to 2500 under a suite of emission scenarios and quantify associated projections of crop viability and heat stress. Together, our projections show global climate impacts increase significantly after 2100 without rapid mitigation. As a result, we argue that projections of climate and its effects on human well-being and associated governance and policy must be framed beyond 2100.

## KEYWORDS

adaptation, climate change, climate models, crop projections, heat stress

This research was supported through the White Rose Collaboration Fund and forms part of the Refugia of Futures Past project. A.B. and J.R-S. acknowledge support from the Fonds Québécois de recherche sur la société et la culture (FQRSC), grant number 2019-SE3-245686. A.P.B. acknowledges support from the Natural Environment Research Council, grant number NE/T003502/1. B.J.A acknowledges support from Natural Environment Research Council Studentship (NE/L002574/1). C.J.S. was supported by Natural Environment Research Council/International Institute of Applied Systems Analysis Collaborative Research Fellowship (NE/T009381/1). E.E.S. was supported by the Leverhulme Trust, grant RPG-2018-170, and the Natural Science Research Council, grant NE/V011405/1.

This is an open access article under the terms of the Creative Commons Attribution License, which permits use, distribution and reproduction in any medium, provided the original work is properly cited.

 $\ensuremath{\mathbb C}$  2021 The Authors. Global Change Biology published by John Wiley & Sons Ltd.

## 1 | INTRODUCTION

When climate models were first used in the 1980s and 1990s, the year 2100 was seen as a suitably distant horizon for climate projections. However, this benchmark is now just one human lifespan away, and opportunities to readily curb emissions in line with the Paris Agreement are dwindling (IPCC, 2018). Anthropogenic activity is already altering atmospheric carbon dioxide concentrations at a rate that generally exceeds those known in Earth archives (Burke et al., 2018; Kemp et al., 2015; Zeebe et al., 2016), generating changes deleterious for humans and ecosystems (Ford et al., 2019; IPBES, 2019; Pascale et al., 2020). Obtaining insights into anthropogenic effects on the Earth system that support human existence is therefore critical for designing governance and policy structures that can mitigate these effects, which are predicted to continue well beyond 2100 (Riahi et al., 2017).

Since 1990, the three Working Groups (WG) of the Intergovernmental Panel on Climate Change (IPCC) have produced periodic Assessment Reports, including the 2021–2022 publication of the sixth incarnation. Central to future climate projections are socioeconomic scenarios, including estimates of future fossil fuel consumption, land-use change, industrial activity, and associated greenhouse gas and short-lived pollutant emissions (Riahi et al., 2017).

The core scenarios prepared for IPCC's Fifth Assessment Report (AR5) were termed Representative Concentration Pathways (RCPs) and covered four emissions trajectories. RCPs ranged from a global scale reduction on fossil fuel reliance and achievement of net-negative CO<sub>2</sub> later this century (RCP 2.6), to a high-emission scenario that included substantial new investments in fossil fuels and lack of global climate policy and governance (RCP8.5) (van Vuuren et al., 2011). The newer Shared Socio-Economic Pathways (SSPs) include five development 'storylines' that capture emission scenarios and pair them with socioeconomic scenarios (O'Neill et al., 2020; Pedde et al., 2020; Riahi et al., 2017). The primary time horizon for both RCP and SSP scenarios is 2100.

However, it is now clear that without deep and rapid reductions in greenhouse gas emissions, climate change will continue for centuries into the future. Efforts to extend projections beyond 2100 exist but are limited. For example, emission and greenhouse gas concentration projections to 2300 are provided for each RCP scenario in CMIP5, which were further extended to 2500 by Meinhausen et al. (2011). Similar long-term projections exist to 2500 for Shared Socioeconomic Pathways (SSPs) in CMIP6 (Meinshausen et al., 2020). However, no complex climate model results from CMIP5 or CMIP6 are available beyond 2300. Although several CMIP5 models ran projections to 2300, at present very few CMIP6 models have done so, requiring the IPCC's Sixth Assessment Report to base longer-term projections primarily on simpler models (Lee et al., 2021). Indeed, many studies that focus on time horizons beyond 2100 have used reduced complexity or intermediate complexity Earth System models (Goodwin et al., 2018; Palmer et al., 2020; Zickfeld et al., 2013) due to a combination of additional computational cost in running models beyond 2100 and the small number of Earth System Models that have performed the experiments. Perhaps even more critically,

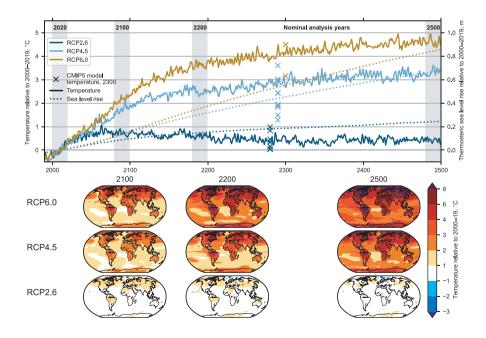


FIGURE 1 Top panel: Global mean near-surface air temperature (solid lines) and thermosteric sea-level rise (dotted lines) anomalies relative to the 2000–2019 mean for the RCP6.0, RCP4.5 and RCP2.6 scenarios. Shaded regions highlight the time horizons of interest and their nominal reference years: 2020 (mean of 2000–19, representative of present-day climate); 2100 (2080–99); 2200 (2180–99); and 2500 (2480–2499). Crosses represent warming projections from CMIP5 models for 2280–2299 relative to 2000–19. Bottom panel: Spatial anomalies relative to 2000–2019 mean for the 2100, 2200, and 2500 climates under the three RCPs

Global Change Biology – $WILEY^{\perp 3}$ 



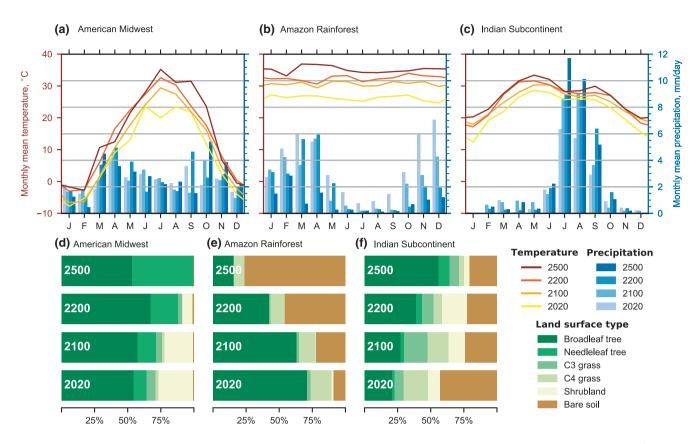


FIGURE 2 Climatic indices for the three case study regions under the RCP6.0 scenario in HadCM3. Monthly mean temperatures (°C; left axis) and precipitation (mm/day; right axis) in the (a) American Midwest, (b) Amazon, and (c) Indian subcontinent. Land cover fractions, from the TRIFFID dynamic vegetation model in (d) American Midwest, (e) Amazon, and (f) Indian subcontinent

modelling past 2100 is currently not focused on projecting aspects of ecosystem services of importance to human well-being, such as useable land not inundated by sea-level rise (Clark et al., 2016), habitable temperatures (Schwingshackl et al., 2021), agricultural change (Müller et al., 2021), and availability of freshwater (John et al., 2021).

In short, although 50 years have passed since the initial climate projections (Forster, 2017), our time horizon for coupled climate projections remains primarily at 2100 (though see, e.g. Goodwin et al., 2018; Palmer et al., 2020; Zickfeld et al., 2013). We therefore argue that climate and social projections beyond 2100 need to become more routine (Pearson, 2020; van Renssen, 2019). To make our case, we present climate projections modelled to 2500 under three emission scenarios representing strong, moderate, and weak global climate policy (RCP2.6, RCP4.5, and RCP6.0). We explore crop viability and heat stress after 2100 to highlight the necessity of socioeconomic planning on timescales beyond the next 80 years and propose a social-governance approach to account for longer-term climate dynamics. Our modelling exercises provide an initial framework and baseline for the assessment of longer-term anthropogenic effects on climate and Earth systems and highlight the need for further work in this area.

## 2 | CLIMATE PROJECTIONS AND **VEGETATION BEYOND 2100**

Results of our preliminary climate projections (SI Methods) drawn from the HadCM3 atmosphere-ocean coupled climate model (Gordon et al., 2000) combined with the TRIFFID dynamic land surface model (Cox, 2001) clearly demonstrate the need for quantification of climate change effects past 2100. Global mean temperature, for example, continues to increase after 2100 under all but the lowemission RCP2.6 scenario. Under the moderate-high RCP6.0 emissions scenario (a realistic scenario with low mitigation; Hausfather & Peters, 2020), global mean warming is 2.2°C above present-day levels by 2100 (Figure 1, Figure S1) but continues to rise to 3.6°C in 2200 and 4.6°C in 2500. Warming is unequally distributed, with greater warming over the land surface and in polar regions (Figure 1).

Our projections compare well to previous assessments of warming past 2100. RCP projections are within the range of those from available CMIP5 models to 2300 (crosses in Figure 1). The recent IPCC Sixth Assessment Report, drawing evidence mostly from the MAGICC7 reduced complexity climate model, assessed likely year-2300 warming to be 1.3-3.6°C above 2000-2019 under SSP2-4.5 (a similar scenario to RCP4.5) and 0.0-1.2°C above 2000-19 under -WILEY- 🚔 Global Change Biology

SSP1-2.6 (a similar scenario to RCP2.6), which easily encompass our projections (Lee et al., 2021). Note that IPCC Sixth Assessment Report projections are taken from Table 4.9 in Lee et al. (2021), which are relative to 1850–1900, and 1.0°C is subtracted from these values to represent warming from 1850–1900 to 2000–2019 (Gulev et al., 2021).

The higher emission scenarios (RCP4.5 and 6.0) result in major restructuring of the world's biomes by 2500. For example, HadCM3 projects a severe dieback of Amazon rainforest under RCP6.0 and RCP4.5 by 2500 (Figure 2), congruent with previous research using the same model under a high-emission scenario (Huntingford et al., 2008). Conversely, the low-emission scenario (RCP2.6) reaches peak warming this century (Figure 1) with stabilization of global mean temperature only 0.5°C above the 2000–2019 mean and limited long-term shifts in global vegetation (Figure S2). Sea level, however, continues to rise long after warming has stabilized (Palmer et al., 2018, 2020), even in the RCP2.6 scenario, due to slow continued

TABLE 1Calculated contribution to sea-level rise (meters) fromdeep ocean heat mixing in 2100, 2200, and 2500 under three RCPscenarios

RCP	2100	2200	2500
2.6	0.09 m	0.15 m	0.24 m
4.5	0.15 m	0.32 m	0.68 m
6.0	0.16 m	0.37 m	0.86 m

mixing of heat into the deep ocean (Oppenheimer et al., 2019) (Figure 1; Table 1). The long-term impacts of 21st-century emissions are therefore likely to be felt for centuries to come, continuing even after greenhouse gas concentrations have reached equilibrium (2150 for RCP4.5 and RCP6.0).

## 3 | HEAT STRESS AND HUMAN WELL-BEING BEYOND 2100

Heat stress can be fatal to humans when wet-bulb temperatures exceed 35°C for 6 or more hours (Buzan & Huber, 2020; Sherwood & Huber, 2010). Physiologically fit humans can tolerate higher dry-air temperatures, but such temperatures can still lead to high mortalities (Diniz et al., 2020; Varghese et al., 2020). These conditions also cause damage to critical infrastructure on which humans rely, such as electricity (Burillo et al., 2019), transportation (Villalba Sanchis et al., 2020), and agriculture (Anderson et al., 2020; Mehrabi, 2020). Although several measures (Schwingshackl et al., 2021) of regional heat stress projections exist (Im et al., 2017; Li et al., 2020; Pal & Eltahir, 2016), few studies project global patterns (Buzan & Huber, 2020; Mora et al., 2017; Schwingshackl et al., 2021), and none do so beyond 2100.

We estimate changes in heat stress to 2500 using the Universal Thermal Climate Index (UTCI) (Błażejczyk et al., 2013; Jendritzky et al., 2012). UTCI is a measure of heat stress encompassing both

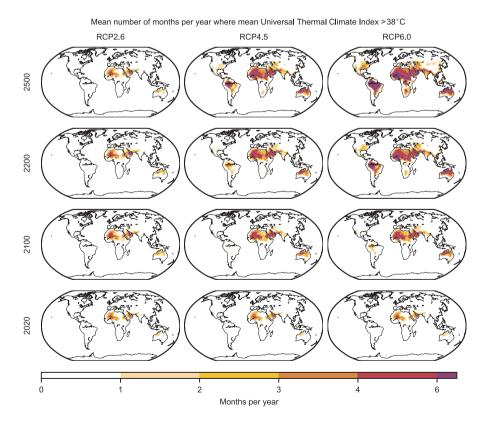


FIGURE 3 Mean number of months per year where UTCI, a measure of heat stress, exceeds 'very strong' levels (38°C on the UTCI scale) in present (2020) and future climates in three RCP scenarios

fatal and physiologically stressful temperatures on a °C scale that reports the effects of climatic conditions on human physiological comfort, taking ambient temperature, humidity, solar and thermal radiation, and wind speed into account.

Our measure of UTCI provides an estimate of heat stress levels that are representative of daily near-maximal values (SI Methods; Figure S3). The regions that currently experience periods of very strong heat stress today tend to be deserts, but also include the Indian subcontinent and south-eastern USA during parts of the year (Figure 3). Larger proportions of the Earth are projected to experience strong heat stress in the future under RCP4.5 and RCP6.0 scenarios, with affected areas spreading into more temperate zones, such as the Mediterranean, by the end of the century.

By 2500 under RCP6.0, the proportion of the year exhibiting very strong heat stress is greater than 50% in much of Africa, the Amazon, the Arabian Peninsula, Southeast Asia, the Maritime Continent, and northern Australia. By contrast, today these regions experience this level of heat stress between 0% (Maritime Continent) and 25% (Arabian Peninsula) of the year. Many of these regions are only slightly less affected in RCP4.5 in this timeframe. In contrast, heat stress projections do not become substantially worse beyond 2100 in RCP2.6, showing the long-term advantages of climate mitigation (Figure 3).

# 4 | AGRICULTURAL CHALLENGES AFTER 2100

The effects of climate on agriculture are a major research area covering crop adaptation, migration, and food production (Anderson et al., 2020; Mehrabi, 2020; Stringer et al., 2020). Climate-driven crop migration and yield reductions have been observed already (Moore, 2020; Sloat et al., 2020; Zhang et al., 2017) and projected for the future (Ceglar et al., 2019; King et al., 2018), but are not typically examined beyond 2100 (Tigchelaar et al., 2018). Using our climate projections and the Crop Ecological Requirements Database (Ecocrop) of FAO (Food and Agriculture Organization (FAO), 2016), we model how climate change beyond 2100 may affect the global extent and location of suitable land for the growth of 10 major food crops (Food and Agriculture Organization, 2016): cassava, maize, potato, rice, sorghum, soybean, sweet potato, taro, wheat, and yam (SI Methods). Our investigations consider only precipitation and temperature on crop viability and provide a skeleton framework for integrating more sophisticated crop growth measures under projections of longer-term climate conditions (e.g. through an ensemble modelling approach, see https://www.isimip.org). We did not, for example, consider how technological and crop innovations and altered land use norms may change viability patterns, nor did we consider factors such as soil depth, soil texture, soil organic matter,

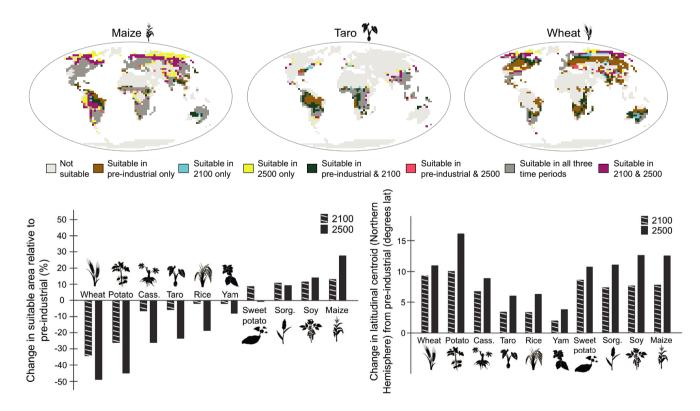


FIGURE 4 Projections for crop suitability to 2100 and 2500 under the moderate-high RCP6.0 emission scenario. Modelling was based on temperature and precipitation requirements derived from the FAO (Food and Agriculture Organization (FAO), 2016), with crop growth length calibrated to the maps (Monfreda et al., 2008) (see SI Methods). (a) Suitable regions for select crops projected to 2100 and 2500. (b) Projected changes in the area suitable for crop growth globally relative to the pre-Industrial (1851–1899). (c) Projected changes in latitude at which crops can be grown in the Northern Hemisphere relative to the pre-Industrial (1851–1899). Analyses relied on the latitudinal centroid of suitable crop regions. Cass. = Cassava and Sorg. = Sorghum

<sup>6</sup> WILEY - Global Change Biology

soil pH, nutrient availability, biotic symbionts, animal agriculture, pollinators, pests, and diseases - all of which are sure to improve model projections. Climate change impacts on agriculture are also projected without consideration to changes in hydrology that will occur with climate change; crop viability will be affected by to irrigation systems and by sea water intrusion in coastal regions.

Our analyses suggest declines in suitable growth regions and shifts in where crops can be grown globally with climate change (Figure 4). By 2100 under RCP6.0, we project declines in land area suitable for crop growth of 2.3% ( $\pm$ 6.1%) for staple tropical crops (cassava, rice, sweet potato, sorghum, taro, and yam) and 10.9%  $(\pm 24.2\%)$  for stable temperate crops (potato, soybean, wheat, and maize), averaged across crop growth-length calibrations (Figure 4; Table S1, see also Figures S4-S12 for additional RCP scenarios). By 2500, declines in suitable regions for crop growth are projected to reach 14.9% (±16.5%) and 18.3% (±35.4%) for tropical and temperate crops, respectively (Figure 4; Table S2). These changes represent an additional six-fold decline in temperate crops and a near doubling of decline for tropical crops between 2100 and 2500. By contrast, if climate mitigation is assumed under RCP2.6, a decline of only 2.9% (±13.5%) is projected by 2500 for temperate crops, and an increase of 2.9% ( $\pm 3.8\%$ ) is projected for tropical crops.

Declines in suitable regions for crop growth are the dominant pattern projected under future emission scenarios, but considerable variation is found in crop-specific responses (see the high standard deviations above and Figure 4). Wheat, potato, and cassava are projected to lose the greatest area for crop growth by 2500 (Figure 4; Table S2) under RCP6.0 across cropgrowth calibrations. Conversely, soybean and maize are the only crops consistently projected to maintain or gain suitable area under RCP6.0 by 2500 across crop-growth calibrations (Figure 4; Table S2).

Significant changes are also projected in the locations for staple crop growth. Suitable regions are projected to shift poleward for both hemispheres, although greater shifts are projected in the Northern Hemisphere (Figure 4; Dataset S1).

These latitudinal shifts and reductions in suitable area for crop growth in the centuries after 2100 are not accounted for in existing models forecasting food production for future generations. The impacts of these potential changes may be further compounded by changes in human population. At present, population projections suggest that humans may number anywhere between 7 and 16 billion by the year 2100 (Crist et al., 2017; Kc & Lutz, 2017), putting additional strain on models that suggest increasingly scarce food resources and highlighting the urgency of addressing population and food security questions (Aguiar et al., 2020; Bodirsky et al., 2015; Mehrabi et al., 2018; Mosby et al., 2020).

#### **REGIONAL CASE STUDIES** 5

The changes we have projected are likely to have profound effects on natural vegetation and on human society by altering the distribution of

tolerable environments and by changing the feasibility of agriculture. To explore the potential effects of these changes on human well-being, we highlight site-specific projections for three regions (Figure S13) of global importance under RCP6.0: the North American 'breadbasket', the Amazon Basin carbon sink, and the densely populated Indian subcontinent. We use our results to inform artistic interpretations of these regions to highlight the profound changes they may face under a plausible medium- to high-emission scenario (RCP6.0) (Hausfather & Peters, 2020) after 2100 (Box 1). For results from additional RCP scenarios, see Figures S14 and S15.

#### North American Midwest 5.1

The interior plains of the American 'Midwest' are a global breadbasket. Today, the Midwest is characterized by cold winters and warm summers (Angel et al., 2018). Under RCP6.0, mean summer temperatures increase from 28°C today to 33°C by 2100 and 36°C by 2500 (Figure 2). Heat stress (measured with UTCI) increases in line with ambient temperature: 34.8°C in the warmest month today to 39.8°C in 2100, 42.9°C in 2200, and 44.9°C in 2500. With a definition of 'very strong heat stress' at UTCI >38°C (Błażejczyk et al., 2013), such a seasonal climate approaches levels that are physically stressful for humans and many other species.


#### 5.2 **Amazon Basin**

The Amazon Basin is home to one-third of Earth's known species (Heckenberger et al., 2007) and currently serves as a carbon sink for roughly 7% of anthropogenic CO<sub>2</sub> emissions (Brienen et al., 2015; Friedlingstein et al., 2019) (Figure S13). The region is also culturally and linguistically diverse, home to more than 350 indigenous languages (Aikhenvald, 2015). Our modelling suggests that rising temperatures and disrupted rainfall patterns will render the Amazon Basin unsuitable for tropical rainforests by 2500 (Figure 2, Box 1), with consequences for the global carbon cycle, biodiversity, and cultural diversity. Initial declines in forest cover in the model lead to a positive feedback of reduced transpiration, further reduced rainfall, and further forest retreat. The HadCM3 climate model exhibits this feedback more than most climate models, especially in the Amazon Basin (Poulter et al., 2010; Sitch et al., 2008), but still has a plausible sensitivity (Cowling et al., 2004). The HadCM3 model projects a limited retreat of the Amazon rainforest by 2100, but in the following centuries, forest dieback feedback enhances forest loss, and high temperatures and low precipitation (Figure S16) conspire to produce a barren environment in most of the Amazon Basin (Boulton et al., 2017). Amazonian forest cover declines from 71% in the present day to 63% in 2100, 42% in 2200, and 15% in 2500. The newer HadGEM2-ES model also shows Amazon dieback (though less severe), with freely evolving vegetation when run to 2300 CE under a high-emission scenario (Drijfhout et al., 2015).


BOX 1 Artistic comparison of potential changes in regional landscapes and human activity between 2020 and 2500 under RCP6.0. Three image pairs illustrate the potential scope of regional changes under RCP6.0 (Figure 2). Although technology in 2500 is essentially unknowable, we limited technological advancement for the purposes of making comparisons between 2020 and 2500.



US Midwest Breadbasket (a) 2020 and (b) 2500 under RCP6.0 scenario. A characterization of the 'breadbasket' area of the US Midwest today and in 2500. In 2500, monocultured cereals may be replaced by a subtropical agroforestry of fictional plants (based on oil palms and arid zone succulents). Potential future water capture and irrigation devices can be glimpsed among the crops to offset the effects of extreme summer heat.



Amazon (c) 2020 and (d) 2500 under RCP6.0 scenario. A characterization of the Amazon today and in 2500. In 2500, forest cover may be largely gone, with reduced surface water levels. Human presence and infrastructure may be minimal, degraded or absent, given high temperatures and water stress.



Indian subcontinent (e) 2020 and (f) 2500 under RCP6.0 scenario. A characterization of India in the present day and in 2500. We illustrate a conservative view of potential human adaptations based on similar technology today and from science fiction (Elson, 2016; Smith, 2008). Extreme heat may require protective personal clothing for outdoor activity – in this hypothetical case, a sealed helmet and a suit conducting water and coolants around the body. Outdoor agriculture in 2500 may be managed by automated drone-machinery.

## 5.3 | Indian subcontinent

The Indian subcontinent is one of the most populous regions on Earth (Figure S13). The region already experiences extreme climatic

conditions, with thousands of heat-stress-related deaths recorded between 2013 and 2015 alone (Mazdiyasni et al., 2017). Our modelling suggests that mean summer monthly temperatures could increase 2°C by 2100 and 4°C by 2500, suggesting the Indian <sup>8</sup> WILEY- Global Change Biology

subcontinent will experience even higher heat stress than that projected for 2100 (Im et al., 2017) (Figure 2; Box 1). The dynamic land vegetation model projects tropical forest expansion across the Indian subcontinent towards 2500. Monsoon rainfall is projected to increase substantially into the future, reaching double the rate of precipitation today by 2500 under RCP6.0. Conversely, year-2500 climate and heat stress projections are similar to today under the RCP2.6 mitigation scenario, showing the effect of early reduction in greenhouse gas emissions.

### SUGGESTIONS FOR GOVERNANCE 6 FOR LONG TIMESCALES

Human activity has already caused warming of ~1°C above average global pre-industrial levels (IPCC, 2018). Global mean temperatures will continue to increase until the point at which CO<sub>2</sub> emissions reach net zero (Allen et al., 2009; Matthews et al., 2009; Rogelj et al., 2019). Return to a pre-industrial climate is not possible without either removal of excess greenhouse gases added to the atmosphere or a sustained geoengineering programme (Carton et al., 2020). Such efforts appear unlikely given failures of governance around negative emissions technologies (Carton et al., 2020; McLaren & Markusson, 2020; Stevenson, 2021). As such, we argue that a longer-term, post-2100 perspective is critical for assessing the scope of climate change on Earth systems and on human well-being (van der Geest & Warner, 2020).

Our climate, heat stress, and agricultural projections parallel work that suggests climate increasingly drives global and regional human dispersal (Burke et al., 2021; Chen & Caldeira, 2020), especially from the heat-stressed tropics where habitability and crop suitability may be reduced. The scale of change we project over the coming centuries, especially under RCPs 4.5 and 6.0, will therefore necessitate more cooperative and collaborative approaches to global mobility to accommodate substantial human movement from less habitable regions (Adger et al., 2020). Meeting this challenge will require a major evolution in international relations away from national security and competition toward cooperation and integration (Beardsworth, 2020).

Our projections for crop viability also portend declines in ecosystem services after 2100. Even before 2100, projections of climate change suggest low-income (often tropical) countries are vulnerable to reduced crop suitability, and high-income countries face challenges with inward migration and converting climatically suitable land to agriculture (Chaplin-Kramer et al., 2019; Poeplau et al., 2019; Zabel et al., 2014). Such shifts also bring risks of soil carbon release, incursion into biodiversity hotspots, and threats to water security (Hannah et al., 2020; Poeplau et al., 2019). Over the long term, proposed strategies for food security, even those considered transformative such as meatless diets and urban farming (Fraser & Campbell, 2019; Stringer et al., 2020), may be insufficient if present agricultural areas fall out of production and technological advancements or landscape management (e.g. agroecology) prove unworkable at

scale. The structure and function of the global food system will require reimagining, potentially via changes to property rights, use, and ownership (Healy et al., 2020) that mirror changes in productive climates, landscapes, populations, and technologies (Aguiar et al., 2020; Stringer et al., 2020).

The scope of projected future changes examined here will likely require long-term and adaptive integration of diverse cultural, knowledge, and governance structures that are global in scope and approach (Caniglia et al., 2020; Fazey et al., 2020). For example, new knowledge-action synthesis efforts (Marien, 2007; Pedde et al., 2020) could inform governance institutions. These centres could be new organizations, such as long-range foresight groups (Burrows et al., 2018) or 'Ministries for the Future' (Robinson, 2020), that are independent of or tied to existing governance institutions (e.g. United Nations) and networks of local governments (e.g. 100 Resilient Cities; Papin, 2019).

These cross-cultural, trans-national organizations must evolve to keep ahead of observed and anticipated human migration, food production, disasters, and other climate and ecological challenges (Cleaver & Whaley, 2018; Schultz et al., 2015). Practically, this can mean using a rolling-baseline, Russian-doll approach to scenarios and decision-making, embedding subjectively short-term (0-50 years) local or regional assessments and actions inside medium (50-100 years) and longer-term global perspectives (>100 years) based on observed and modelled impacts and thresholds (O'Neill et al., 2020). The medium- and long-term approaches aim to anticipate, develop, and implement structures and technologies for Earth system governance that permits fair access to and allocation of resources to the global population under different impact trajectories (Biermann & Kim, 2020; Kalfagianni & Meisch, 2020). This nested anticipatory approach (Boyd et al., 2015; Muiderman et al., 2020) to adaptive governance would accommodate rapid events, such as floods and droughts, within slower-moving changes to temperature, sea-level, crops, and biodiversity. Projections of climate and Earth system changes beyond 2100 inform these longer-term approaches, helping to ensure changes to ecosystems and their resources are adequately managed to sustain human survival (Bennett, 2017; Burke et al., 2021).

#### CONCLUSIONS 7 |

The year 2100 is one human lifespan away, and the window to readily curb emissions in line with the Paris Agreement is rapidly closing (Leach et al., 2018). Our projections past 2100 indicate that without rapid and significant reductions in greenhouse gas emissions, large areas of the Earth will change in ways that reduce their capacity to support large-scale human occupation. The long-term effects of 21st century warming will be felt for centuries to come, even if emissions are limited in the future (Figure 1). Efforts at mitigation (Kyoto; Paris Agreement; UNFCCC, 2015) may have slowed the growth of greenhouse gases in the atmosphere, but commitments still fall massively short of the 1.5-2.0°C goal (Roelfsema et al., 2020). Even if commitments are met, projections still show that we must contend

with heat waves and other extreme events of unparalleled intensity and frequency (Dosio et al., 2018; Schleussner et al., 2016). We therefore need to understand and model these changes beyond the next 80 years. These longer-term projections are critical to preparing the way for a peaceful and habitable Earth in the coming decades and centuries.

Our projections and associated approaches to adaptation governance represent an initial attempt and have considerable uncertainty given their extended time horizon. These efforts are meant to highlight the need for more sophisticated climate and Earth system modelling beyond 2100, including a focus on aspects of ecosystem goods and services not considered here. Our work thus provides a framework and baseline for the assessment of longer-term anthropogenic effects on climate and Earth systems, and highlights the critical need for further work in this area.

## ACKNOWLEDGEMENTS

The climate modelling was undertaken on ARC3, part of the High Performance Computing facilities at the University of Leeds, UK. The authors thank Deborah Sporton, Tom J. Webb, Claudia Di Napoli, David R. Williams, and the Past Global Environments (PAGES) network for their feedback and support at various stages of this work. We thank two anonymous reviewers for help that improved our contribution.

## CONFLICT OF INTEREST

The authors declare no competing interests.

## AUTHORS' CONTRIBUTIONS

The research was designed by C.L., E.E.S., T.A, A.P.B., A.B., A.M.D., D.J.H., R.M., L.C.S., P.O. Climate and vegetation modelling was conducted by D.J.H. and C.S. Crop modelling and analysis was conducted by E.E.S. and T.A. C.S. conducted the heat stress modelling. C.L., A.B., J.M., L.C.S., R.M., and P.O. assessed the human implications of modelling results. J.M. contributed the artistic visualizations. C.L., E.E.S. and T.A. wrote the initial draft of the paper, and all authors contributed to revisions.

## DATA AVAILABILITY STATEMENT

All climate model outputs and associated code will be made available upon acceptance in open-access archives.

## ORCID

Christopher Lyon https://orcid.org/0000-0003-2319-2933 Erin E. Saupe https://orcid.org/0000-0002-0370-9897 Christopher J. Smith https://orcid.org/0000-0003-0599-4633 Andrew P. Beckerman https://orcid.org/0000-0002-4797-9143 Ariane Burke https://orcid.org/0000-0002-7033-7798 Bethany J. Allen https://orcid.org/0000-0003-0282-6407

## REFERENCES

Adger, W. N., Crépin, A.-S., Folke, C., Ospina, D., Chapin, F. S., Segerson, K., Seto, K. C., Anderies, J. M., Barrett, S., Bennett, E. M., Daily, G., Elmqvist, T., Fischer, J., Kautsky, N., Levin, S. A., Shogren, J. F., van den Bergh, J., Walker, B., & Wilen, J. (2020). Urbanization, migration, and adaptation to climate change. *One Earth*, 3(4), 396–399. https://doi.org/10.1016/j.oneear.2020. 09.016

- Aguiar, A. P. D., Collste, D., Harmáčková, Z. V., Pereira, L., Selomane, O., Galafassi, D., Van Vuuren, D., & Van Der Leeuw, S. (2020). Codesigning global target-seeking scenarios: A cross-scale participatory process for capturing multiple perspectives on pathways to sustainability. *Global Environmental Change*, 65, 102198. https://doi. org/10.1016/j.gloenvcha.2020.102198
- Aikhenvald, A. Y. (2015). The languages of the Amazon. Oxford University Press.
- Allen, M. R., Frame, D. J., Huntingford, C., Jones, C. D., Lowe, J. A., Meinshausen, M., & Meinshausen, N. (2009). Warming caused by cumulative carbon emissions towards the trillionth tonne. *Nature*, 458(7242), 1163–1166. https://doi.org/10.1038/nature08019
- Anderson, R., Bayer, P. E., & Edwards, D. (2020). Climate change and the need for agricultural adaptation. Current Opinion in Plant Biology, 56, 197–202. https://doi.org/10.1016/j.pbi.2019.12.006
- Angel, J. R., Swanson, C., Boustead, B. M., Conlon, K., Hall, K. R., Jorns, J. L., Kunkel, K. E., Lemos, M. C., Lofgren, B. M., Ontl, T., Posey, J., Stone, K., Takle, E., & Todey, D. (2018). *Chapter 21: Midwest. Impacts, Risks, and Adaptation in the United States: The Fourth National Climate Assessment, Volume II.* U.S. Global Change Research Program. https://doi.org/10.7930/NCA4.2018.CH21
- Beardsworth, R. (2020). Climate science, the politics of climate change and futures of IR. International Relations, 34(3), 374–390. https:// doi.org/10.1177/0047117820946365
- Bennett, E. M. (2017). Changing the agriculture and environment conversation. Nature Ecology and Evolution, 1(1), 18. https://doi.org/10.1038/s41559-016-0018
- Biermann, F., & Kim, R. E. (Eds.). (2020). Architectures of earth system governance: Institutional complexity and structural transformation, 1st ed. Cambridge University Press. https://doi.org/10.1017/97811 08784641
- Błażejczyk, K., Jendritzky, G., Bröde, P., Fiala, D., Havenith, G., Epstein, Y., Psikuta, A., & Kampmann, B. (2013). An introduction to the Universal Thermal Climate Index (UTCI). *Geographia Polonica*, 86(1), 5–10. https://doi.org/10.7163/GPol.2013.1
- Bodirsky, B. L., Rolinski, S., Biewald, A., Weindl, I., Popp, A., & Lotze-Campen, H. (2015). Global Food Demand Scenarios for the 21st Century. PLoS ONE, 10(11), e0139201. https://doi.org/10.1371/ journal.pone.0139201
- Boulton, C. A., Booth, B. B. B., & Good, P. (2017). Exploring uncertainty of Amazon dieback in a perturbed parameter Earth system ensemble. *Global Change Biology*, 23(12), 5032–5044. https://doi. org/10.1111/gcb.13733
- Boyd, E., Nykvist, B., Borgström, S., & Stacewicz, I. A. (2015). Anticipatory governance for social-ecological resilience. *AMBIO*, 44, 149–161. https://doi.org/10.1007/s13280-014-0604-x
- Brienen, R. J. W., Phillips, O. L., Feldpausch, T. R., Gloor, E., Baker, T. R., Lloyd, J., Lopez-Gonzalez, G., Monteagudo-Mendoza, A., Malhi, Y., Lewis, S. L., Vásquez Martinez, R., Alexiades, M., Álvarez Dávila, E., Alvarez-Loayza, P., Andrade, A., Aragão, L. E. O. C., Araujo-Murakami, A., Arets, E. J. M. M., Arroyo, L., ... Zagt, R. J. (2015). Long-term decline of the Amazon carbon sink. *Nature*, *519*(7543), 344–348. https://doi.org/10.1038/nature14283
- Burillo, D., Chester, M. V., Pincetl, S., & Fournier, E. (2019). Electricity infrastructure vulnerabilities due to long-term growth and extreme heat from climate change in Los Angeles County. *Energy Policy*, 128, 943–953. https://doi.org/10.1016/j.enpol.2018.12.053
- Burke, A., Peros, M. C., Wren, C. D., Pausata, F. S. R., Riel-Salvatore, J., Moine, O., de Vernal, A., Kageyama, M., & Boisard, S. (2021). The archaeology of climate change: The case for cultural diversity. Proceedings of the National Academy of Sciences of the United

States of America, 118(30), e2108537118. https://doi.org/10.1073/ pnas.2108537118

- Burke, K. D., Williams, J. W., Chandler, M. A., Haywood, A. M., Lunt, D. J., & Otto-Bliesner, B. L. (2018). Pliocene and Eocene provide best analogs for near-future climates. *Proceedings of the National Academy* of Sciences of the United States of America, 115(52), 13288–13293. https://doi.org/10.1073/pnas.1809600115
- Burrows, M., Voitolovsky, F., Dynkin, A., & Danilin, I. V. (2018). *Strategic* foresight and multi-polar solutions for global governance. Global Challenges Foundation. https://globalchallenges.org/library-entri es/strategic-foresight-and-multi-polar-solutions-for-global-gover nance/
- Buzan, J. R., & Huber, M. (2020). Moist heat stress on a hotter earth. Annual Review of Earth and Planetary Sciences, 48(1), 623–655. https://doi.org/10.1146/annurev-earth-053018-060100
- Caniglia, G., Luederitz, C., von Wirth, T., Fazey, I., Martín-López, B., Hondrila, K., König, A., von Wehrden, H., Schäpke, N. A., Laubichler, M. D., & Lang, D. J. (2020). A pluralistic and integrated approach to action-oriented knowledge for sustainability. *Nature Sustainability*, 4(2), 93–100. https://doi.org/10.1038/s41893-020-00616-z
- Carton, W., Asiyanbi, A., Beck, S., Buck, H. J., & Lund, J. F. (2020). Negative emissions and the long history of carbon removal. *Wires Climate Change*, 11(6), https://doi.org/10.1002/wcc.671
- Ceglar, A., Zampieri, M., Toreti, A., & Dentener, F. (2019). Observed northward migration of agro-climate zones in Europe will further accelerate under climate change. *Earth's Future*, 7(9), 1088–1101. https://doi.org/10.1029/2019EF001178
- Chaplin-Kramer, R., Sharp, R. P., Weil, C., Bennett, E. M., Pascual, U., Arkema, K. K., Brauman, K. A., Bryant, B. P., Guerry, A. D., Haddad, N. M., Hamann, M., Hamel, P., Johnson, J. A., Mandle, L., Pereira, H. M., Polasky, S., Ruckelshaus, M., Shaw, M. R., Silver, J. M., ... Daily, G. C. (2019). Global modeling of nature's contributions to people. *Science*, *366*(6462), 255–258. https://doi.org/10.1126/scien ce.aaw3372
- Chen, M., & Caldeira, K. (2020). Climate change as an incentive for future human migration. *Earth System Dynamics*, 11(4), 875–883. https:// doi.org/10.5194/esd-11-875-2020
- Clark, P. U., Shakun, J. D., Marcott, S. A., Mix, A. C., Eby, M., Kulp, S., Levermann, A., Milne, G. A., Pfister, P. L., Santer, B. D., Schrag, D. P., Solomon, S., Stocker, T. F., Strauss, B. H., Weaver, A. J., Winkelmann, R., Archer, D., Bard, E., Goldner, A., ... Plattner, G.-K. (2016). Consequences of twenty-first-century policy for multimillennial climate and sea-level change. *Nature Climate Change*, 6(4), 360–369. https://doi.org/10.1038/nclimate2923
- Cleaver, F., & Whaley, L. (2018). Understanding process, power, and meaning in adaptive governance: A critical institutional reading. *Ecology and Society*, 23(2), art49. https://doi.org/10.5751/ES-10212 -230249
- Cowling, S. A., Betts, R. A., Cox, P. M., Ettwein, V. J., Jones, C. D., Maslin, M. A., & Spall, S. A. (2004). Contrasting simulated past and future responses of the Amazonian forest to atmospheric change. *Philosophical Transactions of the Royal Society of London. Series B: Biological Sciences*, 359(1443), 539–547. https://doi.org/10.1098/ rstb.2003.1427
- Cox, P. (2001). Description of the TRIFFID dynamic global vegetation model (Hadley Centre Technical Report 24). UK Met Office.
- Crist, E., Mora, C., & Engelman, R. (2017). The interaction of human population, food production, and biodiversity protection. *Science*, 356(6335), 260–264. https://doi.org/10.1126/science.aal2011
- Diniz, F. R., Gonçalves, F. L. T., & Sheridan, S. (2020). Heat wave and elderly mortality: Historical analysis and future projection for metropolitan region of São Paulo, Brazil. Atmosphere, 11(9), 933. https:// doi.org/10.3390/atmos11090933
- Dosio, A., Mentaschi, L., Fischer, E. M., & Wyser, K. (2018). Extreme heat waves under 1.5°C and 2°C global warming. *Environmental Research Letters*, 13(5), 054006. https://doi.org/10.1088/1748-9326/aab827

- Drijfhout, S., Bathiany, S., Beaulieu, C., Brovkin, V., Claussen, M., Huntingford, C., Scheffer, M., Sgubin, G., & Swingedouw, D. (2015). Catalogue of abrupt shifts in Intergovernmental Panel on Climate Change climate models. Proceedings of the National Academy of Sciences of the United States of America, 112(43), E5777–E5786. https://doi.org/10.1073/pnas.1511451112
- Elson, J. C. (2016). Evaluation of personal cooling systems and simulation of their effects on human subjects using basic and advanced virtual environments [PhD Thesis]. Kansas State University.
- Fazey, I., Schäpke, N., Caniglia, G., Hodgson, A., Kendrick, I., Lyon, C., Page, G., Patterson, J., Riedy, C., Strasser, T., Verveen, S., Adams, D., Goldstein, B., Klaes, M., Leicester, G., Linyard, A., McCurdy, A., Ryan, P., Sharpe, B., ... Young, H. R. (2020). Transforming knowledge systems for life on Earth: Visions of future systems and how to get there. *Energy Research & Social Science*, 70, 101724. https:// doi.org/10.1016/j.erss.2020.101724
- Food and Agriculture Organization (FAO). (2016). Crop ecological requirements database (ECOCROP) [Offline as of February 2020]. FAO EcoCrop. http://ecocrop.fao.org/ecocrop/srv/en/home
- Ford, J. D., Clark, D., Pearce, T., Berrang-Ford, L., Copland, L., Dawson, J., New, M., & Harper, S. L. (2019). Changing access to ice, land and water in Arctic communities. *Nature Climate Change*, 9(4), 335–339. https://doi.org/10.1038/s41558-019-0435-7
- Forster, P. (2017). Half a century of robust climate models. *Nature*, 545(7654), 296–297. https://doi.org/10.1038/545296a
- Fraser, E. D. G., & Campbell, M. (2019). Agriculture 5.0: Reconciling production with planetary health. One Earth, 1(3), 278–280. https:// doi.org/10.1016/j.oneear.2019.10.022
- Friedlingstein, P., Jones, M. W., O'Sullivan, M., Andrew, R. M., Hauck, J., Peters, G. P., Peters, W., Pongratz, J., Sitch, S., Le Quéré, C., Bakker, D. C. E., Canadell, J. G., Ciais, P., Jackson, R. B., Anthoni, P., Barbero, L., Bastos, A., Bastrikov, V., Becker, M., ... Zaehle, S. (2019). Global carbon budget 2019. *Earth System Science Data*, 11(4), 1783–1838. https://doi.org/10.5194/essd-11-1783-2019
- Goodwin, P., Brown, S., Haigh, I. D., Nicholls, R. J., & Matter, J. M. (2018). Adjusting mitigation pathways to stabilize climate at 1.5°C and 2.0°C rise in global temperatures to year 2300. *Earth's Future*, 6(3), 601–615. https://doi.org/10.1002/2017EF000732
- Gordon, C., Cooper, C., Senior, C. A., Banks, H., Gregory, J. M., Johns, T. C., Mitchell, J. F. B., & Wood, R. A. (2000). The simulation of SST, sea ice extents and ocean heat transports in a version of the Hadley Centre coupled model without flux adjustments. *Climate Dynamics*, 16(2–3), 147–168. https://doi.org/10.1007/s0038 20050010
- Gulev, S. K., Thorne, P. W., Ahn, J., Dentener, F. J., Domingues, C. M., Gerland, S., Gong, D., Kaufman, D. F., Nnamchi, H. C., Quaas, J., Rivera, A., Sathyendranath, S., Smith, S. L., Trewin, B., von Shuckmann, K., & Vose, R. S. (2021). Changing state of the climate system. In V. Masson- Delmotte, P. Zhai, A. Pirani, S. L. Connors, C. Péan, S. Berger, N. Caud, Y. Chen, L. Goldfarb, M. I. Gomis, M. Huang, K. Leitzell, E. Lonnoy, J. B. R. Matthews, T. K. Maycock, T. Waterfield, O. Yelekçi, R. Yu, & B. Zhou (Eds.), *Climate change 2021: The physical science basis. Contribution of Working Group I to the sixth assessment report of the intergovernmental panel on climate change* (p. In press). Cambridge University Press.
- Hannah, L., Roehrdanz, P. R., K. c., K. B., Fraser, E. D. G., Donatti, C. I., Saenz, L., Wright, T. M., Hijmans, R. J., Mulligan, M., Berg, A., & van Soesbergen, A. (2020). The environmental consequences of climate-driven agricultural frontiers. *PLoS ONE*, *15*(2), e0228305. https://doi.org/10.1371/journal.pone.0228305
- Hausfather, Z., & Peters, G. P. (2020). Emissions the 'business as usual' story is misleading. *Nature*, 577, 618–620. https://doi.org/10.1038/ d41586-020-00177-3
- Healy, S., Chitranshi, B., Diprose, G., Eskelinen, T., Madden, A., Santala, I., & Williams, M. (2020). Planetary food commons and postcapitalist

Global Change Biology –WILEY

LYON FT AL.

post-COVID food futures. Development, 63(2-4), 277-284. https:// doi.org/10.1057/s41301-020-00267-9

- Heckenberger, M. J., Christian Russell, J., Toney, J. R., & Schmidt, M. J. (2007). The legacy of cultural landscapes in the Brazilian Amazon: Implications for biodiversity. *Philosophical Transactions of the Royal Society B: Biological Sciences*, 362(1478), 197–208. https://doi. org/10.1098/rstb.2006.1979
- Huntingford, C., Fisher, R. A., Mercado, L., Booth, B. B. B., Sitch, S., Harris, P. P., Cox, P. M., Jones, C. D., Betts, R. A., Malhi, Y., Harris, G. R., Collins, M., & Moorcroft, P. (2008). Towards quantifying uncertainty in predictions of Amazon 'dieback'. *Philosophical Transactions* of the Royal Society B: Biological Sciences, 363(1498), 1857–1864. https://doi.org/10.1098/rstb.2007.0028
- Im, E.-S., Pal, J. S., & Eltahir, E. A. B. (2017). Deadly heat waves projected in the densely populated agricultural regions of South Asia. Science Advances, 3(8), https://doi.org/10.1126/sciadv. 1603322
- IPBES. (2019). Global assessment report on biodiversity and ecosystem services of the Intergovernmental Science-Policy Platform on Biodiversity and Ecosystem Services. IPBES Secretariat. https://ipbes.net/globa l-assessment
- IPCC. (2018). Global Warming of 1.5°C. An IPCC special report on the impacts of global warming of 1.5°C above pre-industrial levels and related global greenhouse gas emission pathways, in the context of strengthening the global response to the threat of climate change, sustainable development, and efforts to eradicate poverty. World Meteorological Organization.
- Jendritzky, G., de Dear, R., & Havenith, G. (2012). UTCI–Why another thermal index? *International Journal of Biometeorology*, *56*(3), 421– 428. https://doi.org/10.1007/s00484-011-0513-7
- John, A., Horne, A., Nathan, R., Stewardson, M., Webb, J. A., Wang, J., & Poff, N. L. (2021). Climate change and freshwater ecology: Hydrological and ecological methods of comparable complexity are needed to predict risk. WIREs Climate Change, 12(2), https://doi. org/10.1002/wcc.692
- Kalfagianni, A., & Meisch, S. (2020). Epistemological and ethical understandings of access and allocation in Earth System Governance: A 10-year review of the literature. International Environmental Agreements: Politics, Law and Economics, 20(2), 203–221. https:// doi.org/10.1007/s10784-020-09469-5
- Kc, S., & Lutz, W. (2017). The human core of the shared socioeconomic pathways: Population scenarios by age, sex and level of education for all countries to 2100. *Global Environmental Change*, 42, 181–192. https://doi.org/10.1016/j.gloenvcha.2014.06.004
- Kemp, D. B., Eichenseer, K., & Kiessling, W. (2015). Maximum rates of climate change are systematically underestimated in the geological record. *Nature Communications*, 6(1), 8890. https://doi. org/10.1038/ncomms9890
- King, M., Altdorff, D., Li, P., Galagedara, L., Holden, J., & Unc, A. (2018). Northward shift of the agricultural climate zone under 21st-century global climate change. *Scientific Reports*, 8(1), 7904. https://doi. org/10.1038/s41598-018-26321-8
- Leach, N. J., Millar, R. J., Haustein, K., Jenkins, S., Graham, E., & Allen, M. R. (2018). Current level and rate of warming determine emissions budgets under ambitious mitigation. *Nature Geoscience*, 11(8), 574– 579. https://doi.org/10.1038/s41561-018-0156-y
- Lee, J. Y., Marotzke, J., Bala, G., Cao, L., Corti, S., Dunne, J. P., Engelbrecht, F., Fischer, E., Fyfe, J. C., Jones, C., Maycock, A., Mutemi, J., Ndiaye, O., Panickal, S., & Zhou, T. (2021). Future global climate: scenariobased projections and near-term information. In V. Masson-Delmotte, P. Zhai, A. Pirani, S. L. Connors, C. Péan, S. Berger, N. Caud, Y. Chen, L. Goldfarb, M. I. Gomis, M. Huang, K. Leitzell, E. Lonnoy, J. B. R. Matthews, T. K. Maycock, T. Waterfield, O. Yelekçi, R. Yu, & B. Zhou (Eds.), *Climate change 2021: The physical science basis. Contribution of Working Group I to the sixth assessment report of the intergovernmental panel on climate change* (p. In press). Cambridge University Press.

- Li, C., Sun, Y., Zwiers, F., Wang, D., Zhang, X., Chen, G., & Wu, H. (2020). Rapid warming in summer wet bulb globe temperature in China with human-induced climate change. *Journal of Climate*, 33(13), 5697–5711. https://doi.org/10.1175/JCLI-D-19-0492.1
- Marien, M. (2007). The future of human benefit knowledge: Notes on a World Brain for the 21st century. *Futures*, *39*(8), 955–962. https:// doi.org/10.1016/j.futures.2007.03.005
- Matthews, H. D., Gillett, N. P., Stott, P. A., & Zickfeld, K. (2009). The proportionality of global warming to cumulative carbon emissions. *Nature*, 459(7248), 829–832. https://doi.org/10.1038/natur e08047
- Mazdiyasni, O., AghaKouchak, A., Davis, S. J., Madadgar, S., Mehran, A., Ragno, E., Sadegh, M., Sengupta, A., Ghosh, S., Dhanya, C. T., & Niknejad, M. (2017). Increasing probability of mortality during Indian heat waves. *Science Advances*, 3(6), e1700066. https://doi. org/10.1126/sciadv.1700066
- McLaren, D., & Markusson, N. (2020). The co-evolution of technological promises, modelling, policies and climate change targets. *Nature Climate Change*, 10(5), 392–397. https://doi.org/10.1038/s4155 8-020-0740-1
- Mehrabi, Z. (2020). Food system collapse. *Nature Climate Change*, 10(1), 16–17. https://doi.org/10.1038/s41558-019-0643-1
- Mehrabi, Z., Ellis, E. C., & Ramankutty, N. (2018). The challenge of feeding the world while conserving half the planet. *Nature Sustainability*, 1(8), 409–412. https://doi.org/10.1038/s41893-018-0119-8
- Meinshausen, M., Nicholls, Z. R. J., Lewis, J., Gidden, M. J., Vogel, E., Freund, M., Beyerle, U., Gessner, C., Nauels, A., Bauer, N., Canadell, J. G., Daniel, J. S., John, A., Krummel, P. B., Luderer, G., Meinshausen, N., Montzka, S. A., Rayner, P. J., Reimann, S., ... Wang, R. H. J. (2020). The shared socio-economic pathway (SSP) greenhouse gas concentrations and their extensions to 2500. *Geoscientific Model Development*, 13(8), 3571–3605. https://doi. org/10.5194/gmd-13-3571-2020
- Meinshausen, M., Smith, S. J., Calvin, K., Daniel, J. S., Kainuma, M. L. T., Lamarque, J.-F., Matsumoto, K., Montzka, S. A., Raper, S. C. B., Riahi, K., Thomson, A., Velders, G. J. M., & van Vuuren, D. P. P. (2011). The RCP greenhouse gas concentrations and their extensions from 1765 to 2300. *Climatic Change*, 109(1–2), 213–241. https://doi.org/10.1007/s10584-011-0156-z
- Moore, F. (2020). The fingerprint of anthropogenic warming on global agriculture [Preprint]. https://doi.org/10.31223/X5Q30Z
- Monfreda, C., Ramankutty, N., & Foley, J. A. (2008). Farming the planet: 2. Geographic distribution of crop areas, yields, physiological types, and net primary production in the year 2000. *Global Biogeochemical Cycles*, 22(1). https://doi.org/10.1029/2007GB002947
- Mora, C., Dousset, B., Caldwell, I. R., Powell, F. E., Geronimo, R. C., Bielecki, C. R., Counsell, C. W. W., Dietrich, B. S., Johnston, E. T., Louis, L. V., Lucas, M. P., McKenzie, M. M., Shea, A. G., Tseng, H., Giambelluca, T. W., Leon, L. R., Hawkins, E., & Trauernicht, C. (2017). Global risk of deadly heat. *Nature Climate Change*, 7(7), 501– 506. https://doi.org/10.1038/nclimate3322
- Mosby, I., Rotz, S., & Fraser, E. D. G. (2020). Uncertain harvest: The future of food on a warming planet. University of Regina Press.
- Muiderman K., Gupta A., Vervoort J., & Biermann F. (2020). Four approaches to anticipatory climate governance: Different conceptions of the future and implications for the present. WIREs Climate Change, 11(6). http://dx.doi.org/10.1002/wcc.673
- Müller, C., Franke, J., Jägermeyr, J., Ruane, A. C., Elliott, J., Moyer, E., Heinke, J., Falloon, P., Folberth, C., Francois, L., Hank, T., Izaurralde, R. C., Jacquemin, I., Liu, W., Olin, S., Pugh, T., Williams, K. E., & Zabel, F. (2021). Exploring uncertainties in global crop yield projections in a large ensemble of crop models and CMIP5 and CMIP6 climate scenarios. *Environmental Research Letters*, 16(3), 034040. https://doi.org/10.1088/1748-9326/abd8fc
- O'Neill, B. C., Carter, T. R., Ebi, K., Harrison, P. A., Kemp-Benedict, E., Kok, K., Kriegler, E., Preston, B. L., Riahi, K., Sillmann, J., van Ruijven,

-WILEY- 🚍 Global Change Biology

B. J., van Vuuren, D., Carlisle, D., Conde, C., Fuglestvedt, J., Green, C., Hasegawa, T., Leininger, J., Monteith, S., & Pichs-Madruga, R. (2020). Achievements and needs for the climate change scenario framework. *Nature Climate Change*, 10(12), 1074–1084. https://doi. org/10.1038/s41558-020-00952-0

- Oppenheimer, M., Glavovic, B., Hinkel, J., van de Wal, R., Magnan, A. K., Abd-Elgawad, A., Cai, R., Cifuentes-Jara, M., Bone, R. M., Ghosh, T., Hay, J., Isla, F., Marzeion, B., Meyssignac, B., & Sebesvari, Z. (2019). Chapter 4: Sea level rise and implications for low lying islands, coasts and communities. In H.-O. Pörtner, D. Roberts, V. Masson-Delmotte, P. Zhai, M. Tignor, E. Poloczanska, A. Mintenbek, M. Nicolai, A. Okem, J. Petzold, B. Rama, & N. Weyer (Eds.), *IPCC* Special report on the ocean and cryosphere in a changing climate.
- Pal, J. S., & Eltahir, E. A. B. (2016). Future temperature in southwest Asia projected to exceed a threshold for human adaptability. *Nature Climate Change*, 6, 197–200. https://doi.org/10.1038/nclimate2833
- Palmer, M. D., Gregory, J. M., Bagge, M., Calvert, D., Hagedoorn, J. M., Howard, T., Klemann, V., Lowe, J. A., Roberts, C. D., Slangen, A. B. A., & Spada, G. (2020). Exploring the drivers of global and local sealevel change over the 21st century and beyond. *Earth's Future*, 8(9), https://doi.org/10.1029/2019EF001413
- Palmer, M. D., Harris, G. R., & Gregory, J. M. (2018). Extending CMIP5 projections of global mean temperature change and sea level rise due to thermal expansion using a physically-based emulator. Environmental Research Letters, 13(8), 084003. https://doi. org/10.1088/1748-9326/aad2e4
- Papin, M. (2019). Transnational municipal networks: Harbingers of innovation for global adaptation governance? International Environmental Agreements: Politics, Law and Economics, 19(4–5), 467–483. https:// doi.org/10.1007/s10784-019-09446-7
- Pascale, S., Kapnick, S. B., Delworth, T. L., & Cooke, W. F. (2020). Increasing risk of another Cape Town "Day Zero" drought in the 21st century. Proceedings of the National Academy of Sciences of the United States of America, 117(47), 29495–29503. https://doi. org/10.1073/pnas.2009144117
- Pearson, P. N. (2020). Climate: Why set emissions timeline for 2100? Nature, 580(7804), 456. https://doi.org/10.1038/d41586-020-01148-4
- Pedde, S., Harrison, P. A., Holman, I. P., Powney, G. D., Lofts, S., Schmucki, R., Gramberger, M., & Bullock, J. M. (2020). Enriching the Shared Socioeconomic Pathways to co-create consistent multi-sector scenarios for the UK. Science of the Total Environment, 756, 143172– https://doi.org/10.1016/j.scitotenv.2020.143172
- Poeplau, C., Schroeder, J., Gregorich, E., & Kurganova, I. (2019). Farmers' perspective on agriculture and environmental change in the circumpolar north of Europe and America. *Land*, 8(12), 190. https:// doi.org/10.3390/land8120190
- Poulter, B., Hattermann, F., Hawkins, E., Zaehle, S., Sitch, S., Restrepo-Coupe, N., Heyder, U., & Cramer, W. (2010). Robust dynamics of Amazon dieback to climate change with perturbed ecosystem model parameters. *Global Change Biology*, https://doi. org/10.1111/j.1365-2486.2009.02157.x
- Riahi, K., van Vuuren, D. P., Kriegler, E., Edmonds, J., O'Neill, B. C., Fujimori, S., Bauer, N., Calvin, K., Dellink, R., Fricko, O., Lutz, W., Popp, A., Cuaresma, J. C., Kc, S., Leimbach, M., Jiang, L., Kram, T., Rao, S., Emmerling, J., ... Tavoni, M. (2017). The Shared Socioeconomic Pathways and their energy, land use, and greenhouse gas emissions implications: An overview. *Global Environmental Change*, 42, 153– 168. https://doi.org/10.1016/j.gloenvcha.2016.05.009

Robinson, K. S. (2020). The ministry for the future. Orbit Books.

Roelfsema, M., van Soest, H. L., Harmsen, M., van Vuuren, D. P., Bertram, C., den Elzen, M., Höhne, N., lacobuta, G., Krey, V., Kriegler, E., Luderer, G., Riahi, K., Ueckerdt, F., Després, J., Drouet, L., Emmerling, J., Frank, S., Fricko, O., Gidden, M., ... Vishwanathan, S. S. (2020). Taking stock of national climate policies to evaluate implementation of the Paris Agreement. Nature Communications, 11(1), 2096. https://doi.org/10.1038/s41467-020-15414-6

- Rogelj, J., Forster, P. M., Kriegler, E., Smith, C. J., & Séférian, R. (2019). Estimating and tracking the remaining carbon budget for stringent climate targets. *Nature*, 571(7765), 335–342. https://doi. org/10.1038/s41586-019-1368-z
- Schleussner, C.-F., Lissner, T. K., Fischer, E. M., Wohland, J., Perrette, M., Golly, A., Rogelj, J., Childers, K., Schewe, J., Frieler, K., Mengel, M., Hare, W., & Schaeffer, M. (2016). Differential climate impacts for policy-relevant limits to global warming: The case of 1.5°C and 2°C. *Earth System Dynamics*, 7(2), 327–351. https://doi.org/10.5194/ esd-7-327-2016
- Schultz, L., Folke, C., Österblom, H., & Olsson, P. (2015). Adaptive governance, ecosystem management, and natural capital. *Proceedings of the National Academy of Sciences of the United States of America*, 112(24), 7369–7374. https://doi.org/10.1073/ pnas.1406493112
- Schwingshackl, C., Sillmann, J., Vicedo-Cabrera, A. M., Sandstad, M., & Aunan, K. (2021). Heat stress indicators in CMIP6: Estimating future trends and exceedances of impact-relevant thresholds. *Earth's Future*, 9(3), https://doi.org/10.1029/2020EF001885
- Sherwood, S. C., & Huber, M. (2010). An adaptability limit to climate change due to heat stress. Proceedings of the National Academy of Sciences of the United States of America, 107(21), 9552–9555. https://doi.org/10.1073/pnas.0913352107.
- Sitch, S., Huntingford, C., Gedney, N., Levy, P. E., Lomas, M., Piao, S. L., Betts, R., Ciais, P., Cox, P., Friedlingstein, P., Jones, C. D., Prentice, I. C., & Woodward, F. I. (2008). Evaluation of the terrestrial carbon cycle, future plant geography and climate-carbon cycle feedbacks using five Dynamic Global Vegetation Models (DGVMs): Uncertainty in land carbon cycle feedbacks. *Global Change Biology*, 14(9), 2015– 2039. https://doi.org/10.1111/j.1365-2486.2008.01626.x
- Sloat, L. L., Davis, S. J., Gerber, J. S., Moore, F. C., Ray, D. K., West, P. C., & Mueller, N. D. (2020). Climate adaptation by crop migration. *Nature Communications*, 11(1), 1243. https://doi.org/10.1038/s41467-020-15076-4
- Smith, J. C. (2008). Stillsuit. In K. R. Grazier (Ed.), The science of Dune: Unauthorized exploration into the real science behind Frank Herbert's fictional universe (pp. 127–141). BenBella Books.
- Stevenson, H. (2021). Reforming global climate governance in an age of bullshit. *Globalizations*, 18(1), 86–102. https://doi. org/10.1080/14747731.2020.1774315
- Stringer, L. C., Fraser, E. D. G., Harris, D., Lyon, C., Pereira, L., Ward, C. F. M., & Simelton, E. (2020). Adaptation and development pathways for different types of farmers. *Environmental Science and Policy*, 104, 174–189. https://doi.org/10.1016/j.envsci.2019.10.007
- Tigchelaar, M., Battisti, D. S., Naylor, R. L., & Ray, D. K. (2018). Future warming increases probability of globally synchronized maize production shocks. Proceedings of the National Academy of Sciences of the United States of America, 115(26), 6644–6649. https://doi. org/10.1073/pnas.1718031115
- UNFCCC. (2015). Adoption of the Paris Agreement (Report No. FCCC/ CP/2015/L.9/Rev.1,). http://unfccc.int/resource/docs/2015/cop21/ eng/l09r01.pdf
- van der Geest, K., & Warner, K. (2020). Loss and damage in the IPCC fifth assessment report (Working Group II): A text-mining analysis. *Climate Policy*, 20(6), 729–742. https://doi.org/10.1080/14693 062.2019.1704678
- van Renssen, S. (2019). Looking past the horizon of 2100. Nature Climate Change, 9(5), 349-351. https://doi.org/10.1038/s4155 8-019-0466-0
- van Vuuren, D. P., Edmonds, J., Kainuma, M., Riahi, K., Thomson, A., Hibbard, K., Hurtt, G. C., Kram, T., Krey, V., Lamarque, J.-F., Masui, T., Meinshausen, M., Nakicenovic, N., Smith, S. J., & Rose, S. K. (2011). The representative concentration pathways: An overview. *Climatic Change*, 109(1–2), 5–31. https://doi.org/10.1007/s10584-011-0148-z

- Varghese, B., Beaty, M., Panchuk, S., Mackie, B., Chen, C., Jakab, M., Yang, T., Bi, P., & Nairn, J. (2020). Heatwave-related mortality in Australia: Who's impacted the most? *European Journal of Public Health*, 30(Supplement\_5), ckaa165.377. https://doi.org/10.1093/ eurpub/ckaa165.377
- Villalba Sanchis, I., Insa Franco, R., Martínez Fernández, P., Salvador Zuriaga, P., & Font Torres, J. B. (2020). Risk of increasing temperature due to climate change on high-speed rail network in Spain. *Transportation Research Part D: Transport and Environment, 82*, 102312. https://doi.org/10.1016/j.trd.2020.102312
- Zabel, F., Putzenlechner, B., & Mauser, W. (2014). Global agricultural land resources – A high resolution suitability evaluation and its perspectives until 2100 under climate change conditions. *PLoS ONE*, 9(9), e107522. https://doi.org/10.1371/journal. pone.0107522
- Zeebe, R. E., Ridgwell, A., & Zachos, J. C. (2016). Anthropogenic carbon release rate unprecedented during the past 66 million years. *Nature Geoscience*, 9(4), 325–329. https://doi.org/10.1038/ ngeo2681
- Zhang, Y., Wang, Y., & Niu, H. (2017). Spatio-temporal variations in the areas suitable for the cultivation of rice and maize in China under future climate scenarios. *Science of the Total Environment*, 601-602, 518-531. https://doi.org/10.1016/j.scitotenv.2017. 05.232

Zickfeld, K., Eby, M., Weaver, A. J., Alexander, K., Crespin, E., Edwards, N. R., Eliseev, A. V., Feulner, G., Fichefet, T., Forest, C. E., Friedlingstein, P., Goosse, H., Holden, P. B., Joos, F., Kawamiya, M., Kicklighter, D., Kienert, H., Matsumoto, K., Mokhov, I. I., ... Zhao, F. (2013). Long-term climate change commitment and reversibility: An EMIC intercomparison. *Journal of Climate*, *26*(16), 5782–5809. https://doi. org/10.1175/JCLI-D-12-00584.1

## SUPPORTING INFORMATION

Additional supporting information may be found in the online version of the article at the publisher's website.

How to cite this article: Lyon, C., Saupe, E. E., Smith, C. J., Hill, D. J., Beckerman, A. P., Stringer, L. C., Marchant, R., McKay, J., Burke, A., O'Higgins, P., Dunhill, A. M., Allen, B. J., Riel-Salvatore, J., & Aze, T. (2021). Climate change research and action must look beyond 2100. *Global Change Biology*, 00, 1–13. https://doi.org/10.1111/gcb.15871