

This is a repository copy of Identifying anticholinergic burden in frail older people.

White Rose Research Online URL for this paper: https://eprints.whiterose.ac.uk/169333/

Version: Accepted Version

Article:

Mehdizadeh, D, Mcinerney, C orcid.org/0000-0001-7620-7110 and Petty, D (2020) Identifying anticholinergic burden in frail older people. Prescriber, 31 (11-12). pp. 16-20. ISSN 0959-6682

https://doi.org/10.1002/psb.1877

© 2020 Wiley Interface Ltd. This is the peer reviewed version of the following article: Mehdizadeh, D., McInerney, C.D. and Petty, D. (2020), Identifying anticholinergic burden in frail older people. Prescriber, 31: 16-20, which has been published in final form at https://doi.org/10.1002/psb.1877. This article may be used for non-commercial purposes in accordance with Wiley Terms and Conditions for Use of Self-Archived Versions.

Reuse

Items deposited in White Rose Research Online are protected by copyright, with all rights reserved unless indicated otherwise. They may be downloaded and/or printed for private study, or other acts as permitted by national copyright laws. The publisher or other rights holders may allow further reproduction and re-use of the full text version. This is indicated by the licence information on the White Rose Research Online record for the item.

Takedown

If you consider content in White Rose Research Online to be in breach of UK law, please notify us by emailing eprints@whiterose.ac.uk including the URL of the record and the reason for the withdrawal request.



eprints@whiterose.ac.uk https://eprints.whiterose.ac.uk/

Development of the AC-FRAIL tool: A case-finding tool to identify anticholinergic burden amongst older people living with frailty.

4	
5	David Mehdizadeh ^{1,3,4,5} , Ciarán McInerney ^{2,3,4,5} , Duncan Petty ^{1,3,5}
6	
7	On behalf of the NIHR Yorkshire and Humber Patient Safety Translational Research
8	Centre (YHPSTRC) workstream 4 group – Professor Andrew Clegg, Dr Muhammad
9	Faisal, Owen Johnson, Dr Iuri Marques, Dr Janice Olaniyan, George Peat, Hadar Zaman,
10	Professor David Alldred and Prof Peter Gardner.
11	
12	1. School of Pharmacy and Medical Sciences, University of Bradford, UK
13	2. School of Computing, University of Leeds, UK
14 15 16	3. NIHR Yorkshire and Humber Patient Safety Translational Research Centre (YHPSTRC), Bradford, UK
10 17 18	4. Health Data Research UK North (HDRUK North)
19	5. Wolfson Centre for Applied Health Research, Bradford, UK
20	
21	Enquiries about the AC-FRAIL tool should be addressed to
22	D.Mehdizadeh@student.bradford.ac.uk
23	
24	We are grateful to The Mayflower Medical Practice (Doncaster, UK) in supporting the
25	development of the AC-FRAIL tool.
26	
27	This research was funded by the National Institute for Health Research (NIHR) Yorkshire
28	and Humber Patient Safety Translational Research Centre (NIHR YHPSTRC). The views
29	expressed in this article are those of the author(s) and not necessarily those of the NHS, the
• •	

30 NIHR, or the Department of Health and Social Care.

Key points

- The AC-FRAIL tool proactively case-finds older people within a practice population, likely to be living with frailty, and exposed to higher levels of anticholinergic burden.
- The cumulative effect of multiple anticholinergic medicines (with antimuscarinic properties) raises concerns within observational research, found to be associated with various severe adverse outcomes.
- Older people living with frailty are less likely to tolerate the adverse effects of anticholinergic medicines, and are more likely to experience adverse outcomes.
- As of writing, it is not possible to generate total anticholinergic burden scores within clinical systems for a practice population.
- In general, frailty is superior to age in identifying at-risk older people. The NHS are encouraging proactive approaches to medication reviews, with new policies recommending targeted reviews in the moderate-severely frail.
- The AC-FRAIL tool can assist practices with identifying older people at greatest risk from anticholinergic burden, to support with medicines optimisation and deprescribing interventions.

31 Introduction

- 32 Older people living with frailty exposed to polypharmacy are at higher risk of suffering adverse
- 33 events [1]. The much-needed process of identifying patients for medication review tends to be
- 34 reactive rather than planned, with few solutions capable of proactive identification using
- 35 electronic health care records [2, 3]. This article describes the development of a case-finding
- 36 tool, capable of identifying older people with frailty exposed to anticholinergics, and at greater
- 37 risk of the adverse effects associated with anticholinergic burden.
- 38

39 Frailty: an important consideration when prescribing

40 Frailty is a clinical state associated with vulnerability to adverse health outcomes, such as

- 41 falls, long-term care, disability and death [4], and is seen in an estimated quarter to half of
- 42 over 85-year-olds [5, 6]. Age-related decline in function and physiologic reserves across
- 43 multiple organ systems can lead to failure of homeostatic mechanisms, compromising one's
- 44 ability to cope with stressors [4, 7]. Older people are considered to have greater
- 45 susceptibility to the adverse effects of medicines, however in frailty this is thought to more
- 46 pronounced, with greater implications for pharmacokinetics and pharmacodynamics [1].
- 47 Additional caution should be applied when managing pharmacotherapies in frailty; a
- 48 condition considered to be the most problematic expression of population ageing [6].
- 49

- 50 Whilst there is strong agreement that screening for frailty should be routinely undertaken [8],
- 51 there is currently no consensus on the optimum operational definition of frailty, or the most
- 52 appropriate assessment approach [9]. Significant progress has been made however, and
- 53 two distinct approaches have been elaborated: the phenotype model [4], and the cumulative
- 54 deficit model [10]. In the UK, the Electronic Frailty Index (eFI) is used as a measure of frailty
- 55 in primary care electronic health care records, providing a simple yet effective mechanism
- 56 for the identification of frailty within a practice population [11].
- 57

58 Harms of medicines with anticholinergic properties in older people

- 59 Anticholinergic medicines (with antimuscarinic properties) are routinely prescribed to treat a
- 60 variety of clinical indications, despite being deemed high-risk and potentially inappropriate in
- 61 the management of older people [12]. Through inhibition of the neurotransmitter
- 62 acetylcholine by competitive binding to central and peripheral muscarinic receptors,
- 63 anticholinergic activity can lead to a variety of commonly experienced side effects, which can
- 64 be debilitating in these populations [13]. Problematic side effects include dry mouth,
- 65 sedation, constipation and blurred vision, however there are also concerns over the longer-
- 66 term adverse effects of these medicines [14]. Anticholinergic burden; defined as the
- 67 cumulative effect of taking one or more medicines with anticholinergic properties [15], has
- 68 emerged as a concept increasingly associated with physical dysfunction, cognitive decline,
- 69 hospitalisation and mortality amongst older populations [16, 17], including those living with
- 70 frailty [18]. As the evidence raises plausible concerns over the safety of these medicines in
- 71 older people, it is imperative to understand which have anticholinergic properties, and how
- they can accumulate during the routine management of acute, and long-term conditions.
- 73

74 There is no consensus approach to the quantification of anticholinergic burden ,with various

- validated scales and indexes available to clinicians [17]. The scoring of medicines tends not
- to be exclusively derived by patient identified side effects, and instead expert opinion,
- 77 pharmacological data, in vitro analyses of serum anticholinergic activity, or indeed a
- combination of approaches are adopted. The 2012 update of the Anticholinergic Cognitive
- 79 Burden (ACB) scale has developed momentum for clinical use within UK healthcare settings
- 80 [19], and is one of the most-frequently used expert opinion based scales for investigating
- 81 adverse outcomes in observational research [16]. A score of 1 (possible anticholinergic
- 82 activity), 2, or 3 (definite anticholinergic activity) is assigned to reflect increasing expected
- 83 anticholinergic potency, and are summed to produce an ACB score; a numeric value
- 84 quantifying anticholinergic burden. This simplicity makes it an attractive scale to characterise
- 85 medicines within routine electronic health records [20].

- We adapted the US-derived ACB scale in line with UK prescribing during the development of
 the AC-FRAIL tool, using an extensive list of UK specific anticholinergics developed by
 Richardson *et al.*[21].
- 89

90 NHS policy context

91 Within the UK's National Health Service (NHS), older people living with frailty are recognised 92 as a priority group to ensure safe and effective prescribing [22]. The General Medical 93 Services contract for England requires general practices to identify and manage patients 94 over the age of 65 with moderate-to-severe frailty and conduct a medication review [22]. The 95 first national service specification to be delivered by the Primary Care Networks (PCNs) in 96 the 2020/21 period is 'Structured Medication Reviews (SMRs) and Optimisation Services'. 97 To address this workload, the guidance encourages a targeted approach with the use of 98 tools and technology, focusing on reducing overmedication [23].

99

100 The need for a case-finding tool

101 The NHS Business authority can provide practices with 'polypharmacy comparators' data 102 using the ePACT2 platform; a high-level view of a practice prescribing to support proactive 103 approaches to medicines management. This can highlight the percentage of patients 104 exposed to higher ACB scores, or excessive polypharmacy for example, and although it is 105 possible to make a request for the NHS numbers of these patients, it is not an activity that 106 can be run easily within a practice as a tool to support medicines management. Neither is it 107 able to stratify patients by frailty status. In EMIS Web, it is possible to identify ACB scores for 108 individual medicines, but not as a systematic search of patients' total ACB scores across the 109 practice population, and does not consider frailty. The AC-FRAIL tool is unique in how it 110 proactively identifies anticholinergic burden amongst older people living with frailty within a 111 practice population, by extracting data from a practice's clinical information system, and 112 supporting users with decisions to prioritise medication reviews.

113 Introduction to the case-finding tool

The AC-FRAIL tool processes a standardised report from TPP SystmOne to produce graphical and tabular summaries of the relationship between the eFI and ACB scores. It is implemented in Microsoft Excel for ease of uptake within NHS practices (Microsoft v16.0 on Windows (32-bit) NT 10.00). The interactive user interface helps the user explore subgroups of their patient population according to two levels of ACB score, and three levels of frailty status.

121 Using the AC-Frail case-finding tool

- 122 As illustrated in figure 1, the user begins by running and exporting a prepared TPP
- 123 SystmOne report. After clicking the 'Load Data' button in AC-FRAIL, the user selects the
- 124 exported TPP SystmOne report from the explorer window, which is automatically loaded and
- 125 processed. The relationship between ACB scores and the eFI is presented on a graphical
- display, where each point represents a patient (figure 2). The purpose of the graphical
- 127 summary is to provide an overview of the practice's population, visualising the distribution of
- 128 patients with mild, moderate and severe eFI scores and low or high ACB scores. The
- 129 interactive buttons facilitate a detailed look at subgroups of patients in a tabular form,
- 130 including information about the count and name of anticholinergic medications categorised
- 131 according to the ACB scale. It is for the user to decide on which subgroup of patients to
- 132 review first, however from the perspectives of theoretical risk, and in line with NHS guidance,
- 133 it is recommended that the "High ACB Severe eFI" group should be prioritised.
- 134

135 Search inclusion criteria

- 136 The extensive search was designed within TPP SystmOne's clinical reporting module. The
- 137 search is limited to over 65-year olds, who are identifiable by TPP SystmOne's eFI report,
- 138 and have been issued anticholinergic medicines within the previous three months. The
- 139 structure of the clinical reports searching for the anticholinergic medicines can be visualised
- 140 in figure 3. Patients are identified by the eFI report if they inherit at least one Read code
- 141 characterising a frailty deficit. Anticholinergic medications can be of any class, licensed or
- 142 unlicensed, and issues are not limited to those with repeat templates, allowing acute issues
- to be identified.
- 144

145 Incorporating anticholinergic burden and frailty

- 146 As of writing, automatic calculation of anticholinergic burden is not available within TPP
- 147 SystmOne. Instead, the AC-FRAIL workflow uses multiple clinical reports separated by
- 148 medicines that are collated for processing in the AC-FRAIL tool. Automated calculation of
- 149 the eFI score is available in TPP SystmOne and is included in all clinical reports.
- 150

151 Thresholds for identifying high anticholinergic burden and frailty

- 152 Although there is limited evidence to suggest a threshold at which ACB scores become
- 153 clinically significant, a score of 3 or more is deemed significant in terms of associations with
- adverse outcomes [21, 24]. AC-FRAIL uses an ACB threshold of 3 to indicate higher
- 155 anticholinergic burden, and uses the eFI thresholds for which its validity was originally
- 156 assessed: mild (>0.12 0.24), moderate (>0.24 0.36), and severe frailty (>0.36) [11].

157 **Discussion**

158 Advantages of the AC-FRAIL tool

The AC-FRAIL case-finding tool could help general practices identify individual patients with higher levels of anticholinergic burden, particularly those who are likely to be living with moderate to severe frailty. The tool has been designed for proactive searching of a practice's population. This is in accordance with NHS policy and the current primary-care strategy for frailty, and for the proactive delivery of SMRs in this target group [23].

165 Comparison with other tools

166 Other tools are available to support the quantification of anticholinergic burden, such as the

167 web-based ACB calculator (<u>http://www.acbcalc.com/</u>), but this requires the manual input of

168 medicines. EMIS Web provides functionality where individual medicines can be assigned an

169 ACB score in a consultation, however cannot provide a total ACB score for all accumulated

170 medicines, and cannot serve as a proactive audit function, stratifying by frailty. There is

171 currently no functionality within TPP SystmOne for identifying anticholinergic burden.

172

173 We believe the AC-FRAIL tool is unique in its ability to identify potentially 'at risk' patients, by

embracing a proactive approach through the screening of practice populations, quantifying

175 ACB scores for all older people, and stratifying patients into subgroups based on frailty

176 severity. This could be particularly attractive to PCNs when systematically targeting patients

177 for SMRs, but also for quality improvement projects. The tool not only has the advantage of

178 case-finding those at greater theoretical risk, but also identifying anticholinergic medicines,

179 serving as an education resource to raise awareness of the vast array of anticholinergic

- 180 medicines routinely prescribed.
- 181

182 The AC-FRAIL tool is also unique in how it can support practices in prioritisation of

183 medication reviews. We would recommend prioritising the group with highest ACB Scores

184 (\geq 3) and severe frailty (eFl > 0.36) for review, with the rationale that they could be

185 imminently at risk of outcomes such as a fall, or delirium. However, a practice may prefer to

186 review mild - moderately frail patients, with the focus on reducing the risk of worsening

187 frailty, as there is evidence to suggest such medicines may influence frailty transitions [25].

188

189 Limitations of the tool

190 Although this tool can support systematic case-finding, it cannot substitute the clinical

191 decision made by clinicians. It is limited to identifying possible 'at risk' patients, and

192 medicines to consider for dose reduction, optimisation, or substitution. As clinical judgement 193 must be exercised, the tool should be seen as a resource to support the identification of 'at 194 risk' patients, and support decision making around whether to review medications. The 195 extensive anticholinergic medication list within the search is preliminary, despite 196 comprehensively encompassing medicines within the ACB scale and further medicines, as 197 per Richardson et al.'s updated list [21]. Searches for generic medicines do not incorporate 198 all possible brands and branded generics within the data output, so it is necessary to add 199 these to the searches, and update periodically, as well as any other anticholinergic 200 formulations that come to market in the UK A formal review process will be developed to 201 ensure searches remain up to date, informed by future updates to the ACB scale. Finally, the 202 eFI score must not be interpreted as a diagnostic tool, and should be considered a screening 203 tool only. Although the eFI demonstrates good sensitivity and specificity when identifying 204 frailty at population level, it must be accompanied with clinical judgement by a trained 205 professional when used at individual level to confirm the presence and severity. The eFI 206 relies on accurate and up-to-date clinical coding, so inaccuracies can have implications on 207 the validity of the eFI score.

208

209 Next steps for development

210 We initially intended to build the tool entirely within SystmOne, but the required features 211 were not part of the clinical reporting functionality. In its current form as an Excel macro, the 212 tool and the data it reads must be located on a local drive rather than a network drive, and 213 each subgroup only handles up to 4,000 patients. Planned updates to the tool will address 214 these issues and include a redesign of aesthetics and functionality. Improvements will be 215 guided by user testing as part of ongoing work by the Safe Use of Medicines group at the 216 NIHR Yorkshire and Humber Patient Safety Translational Research Centre, who will seek 217 industry partners to develop a robust, national, vendor-neutral roll out. During 2019-2020, 218 David Mehdizadeh is also undertaking a series of mixed-methods studies which will continue 219 to inform the future development of the AC-FRAIL tool. 220 221 222

- 223 Declaration of interest
- None to declare
- 225
- 226

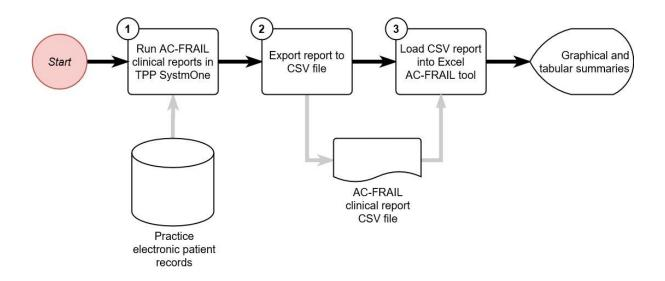


Figure 2: Graphical display of the relationship between ACB scores and the eFI, where each point represents a patient. The vertical grey bar marks the boundary for the ACB-score threshold and the horizontal black lines mark the boundaries of eFI thresholds: mild (>0.12 - 0.24), moderate (>0.24 - 0.36), and severe frailty (>0.36). Tabular summaries of subgroups can be accessed via the grey buttons that surround the plot.

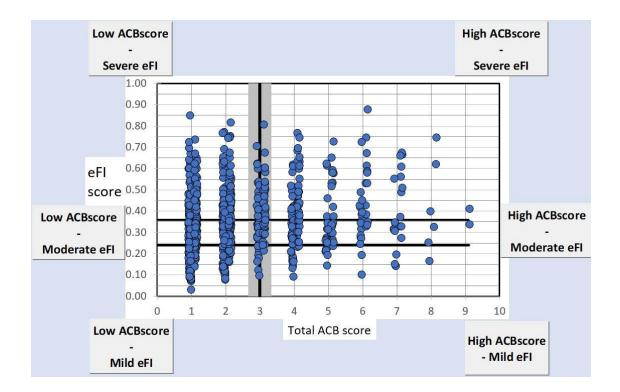
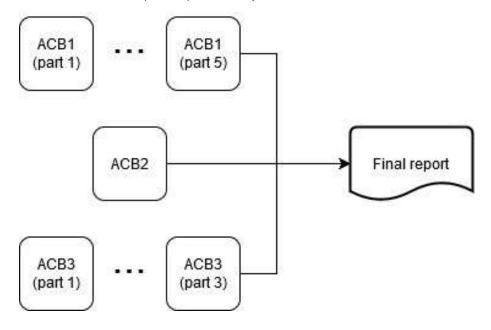


Figure 3: Diagram visualising how individual clinical reports were developed for the medicines, depending on their ACB score. There is a limit to the number of medicines that can be included within a single report, therefore multiple reports were created. They were then joined, so that patients taking any medicine, from any report, could be identified. Medicines had to be separated in to their respective ACB group, so that the final exported data file (CSV) could separate them into columns. This therefore supported the sum calculation for the total ACB score for a patient, performed by the AC-FRAIL tool.



References

1. Hilmer SN, Gnjidic D. Prescribing for frail older people. Aust Prescr. 2017;40(5):174-8.

2. Academy I. How to Guide: Joining the SystmOne Frailty Organisation Group & Downloading the STOPP Protocol 2015.

https://improvementacademy.org/documents/Projects/healthy_ageing/STOPP%20SystmOne%20How %20to%20Guide.pdf. Accessed 10/02/2020.

3. Williams R, Keers R, Gude WT, Jeffries M, Davies C, Brown B et al. SMASH! The Salford medication safety dashboard. *BMJ Health & Care Informatics.* 2018;25(3):183.

4. Fried LP, Tangen CM, Walston J, Newman AB, Hirsch C, Gottdiener J et al. Frailty in older adults: evidence for a phenotype. *The Journals of Gerontology Series A: Biological Sciences and Medical Sciences*. 2001;56(3):M146-M57.

5. Song X, Mitnitski A, Rockwood K. Prevalence and 10-Year Outcomes of Frailty in Older Adults in Relation to Deficit Accumulation. *Journal of the American Geriatrics Society.* 2010;58(4):681-7.

6. Clegg A, Young J, Iliffe S, Rikkert MO, Rockwood K. Frailty in elderly people. *The Lancet*. 2013;381(9868):752-62.

7. Speechley M, Tinetti M. Falls and injuries in frail and vigorous community elderly persons. *Journal of the American Geriatrics Society*. 1991;39(1):46-52.

8. Turner G, Clegg A. Best practice guidelines for the management of frailty: a British Geriatrics Society, Age UK and Royal College of General Practitioners report. Age and Ageing. 2014;43(6):744-7. doi:10.1093/ageing/afu138.

9. Rockwood K, Howlett SE. Fifteen years of progress in understanding frailty and health in aging. *BMC Medicine*. 2018;16(1):220. doi:10.1186/s12916-018-1223-3.

10. Mitnitski AB, Mogilner AJ, Rockwood K. Accumulation of deficits as a proxy measure of aging. *The Scientific World Journal*. 2001;1.

11. Clegg A, Bates C, Young J, Ryan R, Nichols L, Ann Teale E et al. Development and validation of an electronic frailty index using routine primary care electronic health record data. *Age and Ageing*. 2016;45(3):353-60.

12. American Geriatrics Society 2019 Updated AGS Beers Criteria® for Potentially Inappropriate Medication Use in Older Adults. *J Am Geriatr Soc.* 2019;67(4):674-94.

13. Fox C, Smith T, Maidment I, Chan W-Y, Bua N, Myint PK et al. Effect of medications with anticholinergic properties on cognitive function, delirium, physical function and mortality: a systematic review. *Age and ageing*. 2014;43(5):604-15.

Durán CE, Azermai M, Vander Stichele RH. Systematic review of anticholinergic risk scales in older adults. *European journal of clinical pharmacology*. 2013;69(7):1485-96.
 Tune LE. Anticholinergic effects of medication in elderly patients. *The Journal of clinical psychiatry*. 2001;62 Suppl 21:11-4.

16. Salahudeen MS, Duffull SB, Nishtala PS. Anticholinergic burden quantified by anticholinergic risk scales and adverse outcomes in older people: a systematic review. *BMC Geriatrics*. 2015;15(1):31.

17. Welsh TJ, van der Wardt V, Ojo G, Gordon AL, Gladman JRF. Anticholinergic Drug Burden Tools/Scales and Adverse Outcomes in Different Clinical Settings: A Systematic Review of Reviews. *Drugs & aging.* 2018;35(6):523-38.

18. Landi F, Dell'Aquila G, Collamati A, Martone AM, Zuliani G, Gasperini B et al. Anticholinergic drug use and negative outcomes among the frail elderly population living in a nursing home. *Journal of the American Medical Directors Association*. 2014;15(11):825-9.

19. Campbell N, Maidment I, Fox C, Khan B, Boustani M. The 2012 Update to the Anticholinergic Cognitive Burden Scale.: C46. *Journal of the American Geriatrics Society*. 2013;61.

20. Lozano-Ortega G, Johnston KM, Cheung A, Wagg A, Campbell NL, Dmochowski RR et al. A review of published anticholinergic scales and measures and their applicability in database analyses. *Archives of Gerontology and Geriatrics*. 2020;87:103885.

21. Richardson K, Fox C, Maidment I, Steel N, Loke YK, Arthur A et al. Anticholinergic drugs and risk of dementia: case-control study. *BMJ*. 2018;361:k1315.

22. NHS England. Toolkit for general practice in supporting older people living with frailty. :NHS England, London.[Google Scholar]. 2017. <u>https://www.england.nhs.uk/wp-</u> content/uploads/2017/03/toolkit-general-practice-frailty-1.pdf. Accessed 10/07/2020 2020.

23. NHS England, BMA. Investment and evolution: a five-year framework for GP contract reform to implement the NHS long term plan. 2019. London: NHS England.

24. De Vreese LP, Mantesso U, De Bastiani E, Marangoni A, Weger E, Gomiero T. Anticholinergic burden in adult and elderly people with intellectual disabilities: Results from an Italian multicenter cross-sectional study. *PLoS One*. 2018;13(10):e0205897-e.

25. Jamsen KM, Bell JS, Hilmer SN, Kirkpatrick CM, Ilomäki J, Le Couteur D et al. Effects of Changes in Number of Medications and Drug Burden Index Exposure on Transitions Between Frailty States and Death: The Concord Health and Ageing in Men Project Cohort Study. *J Am Geriatr Soc.* 2016;64(1):89-95.