

This is a repository copy of *Theory of radiative electron polarization in strong laser fields*.

White Rose Research Online URL for this paper:

<https://eprints.whiterose.ac.uk/id/eprint/142902/>

Version: Published Version

Article:

Seipt, D., Del Sorbo, D., Ridgers, C. P. orcid.org/0000-0002-4078-0887 et al. (1 more author) (2018) Theory of radiative electron polarization in strong laser fields. *Physical Review A*. 023417. ISSN: 1094-1622

<https://doi.org/10.1103/PhysRevA.98.023417>

Reuse

This article is distributed under the terms of the Creative Commons Attribution (CC BY) licence. This licence allows you to distribute, remix, tweak, and build upon the work, even commercially, as long as you credit the authors for the original work. More information and the full terms of the licence here:

<https://creativecommons.org/licenses/>

Takedown

If you consider content in White Rose Research Online to be in breach of UK law, please notify us by emailing eprints@whiterose.ac.uk including the URL of the record and the reason for the withdrawal request.

Theory of radiative electron polarization in strong laser fields

D. Seipt,^{1,2,*} D. Del Sorbo,³ C. P. Ridgers,³ and A. G. R. Thomas⁴

¹*Physics Department, Lancaster University, Bailrigg, Lancaster LA1 4YW, United Kingdom*

²*The Cockcroft Institute, Daresbury Laboratory, WA4 4AD, United Kingdom*

³*York Plasma Institute, Physics Department, University of York, York YO10 5DQ, United Kingdom*

⁴*Center for Ultrafast Optical Science, University of Michigan, Ann Arbor, Michigan 48109, USA*



(Received 5 May 2018; published 20 August 2018)

Radiative polarization of electrons and positrons through the Sokolov-Ternov effect is important for applications in high-energy physics. Radiative spin polarization is a manifestation of quantum radiation reaction affecting the spin dynamics of electrons. We recently proposed that an analog of the Sokolov-Ternov effect could occur in the strong electromagnetic fields of ultra-high-intensity lasers, which would result in a buildup of spin polarization in femtoseconds. In this paper, we develop a density matrix formalism for describing beam polarization in strong electromagnetic fields. We start by using the density matrix formalism to study spin flips in nonlinear Compton scattering and its dependence on the initial polarization state of the electrons. Numerical calculations show a radial polarization of the scattered electron beam in a circularly polarized laser, and we find azimuthal asymmetries in the polarization patterns for ultrashort laser pulses. A degree of polarization approaching 9% is achieved after emitting just a single photon. We develop the theory by deriving a local constant crossed-field approximation (LCFA) for the polarization density matrix, which is a generalization of the well-known LCFA scattering rates. We find spin-dependent expressions that may be included in electromagnetic charged-particle simulation codes, such as particle-in-cell plasma simulation codes, using Monte Carlo modules. In particular, these expressions include the spin-flip rates for arbitrary initial polarization of the electrons. The validity of the LCFA is confirmed by explicit comparison with an exact QED calculation of electron polarization in an ultrashort laser pulse.

DOI: [10.1103/PhysRevA.98.023417](https://doi.org/10.1103/PhysRevA.98.023417)

I. INTRODUCTION

Electrons are fermions with an intrinsic spin-angular momentum of $\hbar/2$, with an associated intrinsic magnetic (dipole) moment of $\mu = -g_e e \hbar / 4m$ with charge e , mass m , and with g_e being the gyromagnetic ratio [1]. The electron spin polarization can be manipulated by using electromagnetic fields [2].

The scattering of spin-polarized particles is an important aspect of high-energy physics. For instance, the polarized deep inelastic scattering of polarized leptons on polarized protons revealed intriguing details on the spin structure of the constituents of the proton [3,4], and polarized beams have been used in investigations of parity nonconservation effects [5,6]. Moreover, using polarized beams in upcoming high-energy lepton-lepton colliders can help suppress the standard-model background in searches for new physics beyond the standard model [7].

In conventional accelerators, the spin dynamics is well understood [8], and very high degrees of polarization $>80\%$ can be achieved routinely by injecting a polarized beam and maintaining the polarization throughout the acceleration

process [9,10]. Even if the beams are initially unpolarized, in a storage ring they will spin polarize eventually due to the emission of synchrotron radiation, the so-called Sokolov-Ternov effect. This radiative spin polarization can lead to an equilibrium polarization degree of up to 92.4%, with the electrons' spins antiparallel to the magnetic field [11,12]. The process is rather slow, on the order of minutes or hours, since the relevant field strengths are quite low.

In novel accelerator concepts that employ laser-driven plasma wake field structures the generated electron beams are usually unpolarized [13], and in most studies of in high-intensity laser-plasma interactions the electron polarization is not taken into account. Vieira *et al.* [14] investigated the spin precession of polarized electrons that are injected into a laser wake field accelerator to determine how strongly the beam depolarizes in the acceleration process.

The question that arises is as follows: Can the interaction of an unpolarized electron beam with an intense laser pulse be used to polarize the electrons? The laser-driven electrons will emit gamma ray photons due to the nonlinear Compton process. It has been shown recently in Refs. [15,16] that electrons orbiting and radiating in the magnetic antinode of a standing intense laser wave do indeed spin polarize within a few femtoseconds for laser intensities exceeding 5×10^{22} W/cm². In order to generalize these results, we investigate in this paper in detail how the nonlinear Compton scattering probabilities depend on the spin polarization of the electrons.

Recent experiments gave strong evidence for the quantum nature of radiation reaction [17,18] in collisions of electron

*dseipt@umich.edu

Published by the American Physical Society under the terms of the [Creative Commons Attribution 4.0 International](https://creativecommons.org/licenses/by/4.0/) license. Further distribution of this work must maintain attribution to the author(s) and the published article's title, journal citation, and DOI.

beams with high-intensity laser pulses, i.e., on the back-reaction of the radiation emission on the emitting electron orbital motion, the dominant process of which is nonlinear Compton scattering. In this regard, radiative spin polarization can be seen as another aspect of quantum radiation reaction, affecting the spin dynamics. Ultrafast spin polarization could possibly be studied in ultraintense laser electron beam collisions with present day or near future laser facilities.

In all experiments on radiative polarization so far the polarization times are very long because spin-flip transitions are suppressed by a small quantum efficiency parameter $\chi_e = e\sqrt{|(F^{\mu\nu}p_\nu)^2|}/m^3 \ll 1$ [11]. In a strong laser field, $\chi_e = \xi b \sim 1$, where $\xi = 8.55\sqrt{\lambda^2[\mu\text{m}]}I[10^{20}\text{ W/cm}^2]$ is the classical nonlinearity parameter with laser wavelength λ and intensity I . For a strong laser field $\xi \gg 1$ and $\chi_e \sim 1$ the spin can rapidly polarize on femtosecond timescales [15,16]. $b = k \cdot p/m^2$ is the quantum energy parameter, i.e., the laser frequency in the electron rest frame. In perturbative QED ($\xi \ll 1$) spin effects in Compton scattering become important only in the quantum regime, when b is not small. In fact, upon reinserting \hbar the parameter $b = O(\hbar)$, confirming that spin is a quantum property, and spin-flip transitions are not occurring in the classical low-energy limit $b \rightarrow 0$.

In calculations of strong-field QED processes the spin degree of freedom is automatically accounted for when working with solutions of the Dirac equation. In fact, significant differences have been found when comparing the scattering of unpolarized spin- $\frac{1}{2}$ particles with calculations in scalar QED for nonlinear Compton scattering, pair production, or channeling crystals fields [19–23]. Most studies of spinor QED refer to unpolarized electrons where the electron spin is averaged over. More detailed calculations of the nonlinear Compton scattering probabilities with regard to the spin and spin polarization have been performed for monochromatic laser fields [24–28], short laser pulses [22,29,30], or constant crossed fields [31,32]. Moreover, in extremely strong fields electrons may polarize without radiating via electromagnetic self-interaction [33]. We mention also that the spin dependence of other strong-field processes has been discussed recently in the literature [34–39].

In this paper we give a precise and thorough description of the polarization properties of the final-state electrons in nonlinear Compton scattering. Using the density matrix formalism for interaction of electrons with short intense laser pulses of arbitrary duration, shape, and polarization we derive compact expressions for the properties of the scattered electrons. We are interested not only in the spin-dependent scattering probabilities, but specifically on how the degree of polarization of the electrons changes during the nonlinear Compton process. Numerical calculations of the electron polarization of the final electrons are presented for collisions of high-energy electron with an ultrashort intense laser pulse.

We derive analytically the locally constant crossed-field approximation (LCFA) expressions for the final electron polarization density matrix as a generalization of the spin-dependent LCFA scattering rates. Using these results we find that electrons can spin polarize also in asymmetric ultrashort linearly polarized laser pulses. The LCFA polarization density matrix can serve as the basis for a spin-dependent full-scale QED

laser-plasma simulation code, in analogy to the LCFA emission rates used in QED-PIC codes. To validate our analytical results, we compare them with an exact QED calculation of the degree of polarization in an ultrashort laser pulse and find excellent agreement.

Our paper is organized as follows: In Sec. II we present the nonlinear Compton matrix elements in strong-field QED in the Furry picture. Special emphasis is put on a precise definition of the spin-polarization properties of asymptotic states as well as their time evolution in external fields as described by the Volkov states. Section III is devoted to the definition of the polarization density matrix of the Compton scattered electrons as central object. Numerical investigations for a few examples of the polarization properties of Compton scattered electrons are presented in Sec. IV. In Sec. V we derive the LCFA approximation of the polarization density matrix. We find explicit expressions for spin-flip rates and nonflip rates for arbitrary initial electron polarization. The LCFA approximation is compared quantitatively with exact QED results. Our results are discussed and summarized in Sec. VI. Technical details have been relegated to two appendices.

II. THEORETICAL BACKGROUND

A. Volkov states and the strong-field S matrix

The theory of strong-field QED in high-intensity laser fields, including the nonlinear Compton scattering process [40–46], is based on the Furry picture, where the interaction of the electrons with a background laser field A is treated nonperturbatively by using laser-dressed Volkov states [47]. This treatment is possible when the laser pulse is described as a univariate plane-wave external field $A^\mu = A^\mu(\phi)$ which is a sole function of the laser phase $\phi = k \cdot x$, with light-front gauge $k \cdot A = 0$ and the lightlike four-wave-vector $k^2 = 0$ (for generalizations, see e.g. Refs. [48–50]).

The Volkov states $\Psi(x)$ are solutions of the Dirac equation

$$[i\cancel{\partial} - \cancel{A}(\phi) + m]\Psi(x) = 0, \quad (1)$$

where m is the electron mass and we absorbed the charge e into the vector potential $eA \rightarrow A$. We employ the Feynman slash notation $\cancel{A} = \gamma \cdot A = (\gamma A) = \gamma^\mu A_\mu$ for scalar products of four-vectors with the Dirac matrices γ^μ . Moreover, throughout the paper we use Heaviside-Lorentz units with $\hbar = c = 1$.

An explicit representation of the Volkov wave function [47] is given by

$$\Psi_{ps}(x) = \left(1 + \frac{\cancel{A}\cancel{k}}{2k \cdot p}\right) e^{-iS_p(x)} u_{ps}, \quad (2)$$

$$S_p(x) = p \cdot x + \int \frac{d\phi}{k \cdot p} \left[p \cdot A - \frac{A \cdot A}{2} \right], \quad (3)$$

for an electron with asymptotic four-momentum p , i.e., before the electron interacts with the laser pulse. Here, u_{ps} denotes the usual free Dirac spinor, and $S_p(x)$ is the classical Hamilton-Jacobi action of the electron in the background field A . Moreover, $s = \pm 1$ denotes the spin projection quantum number of the electron, which will be discussed in more detail below in Sec. II B.

By choosing the initial conditions for the solution of the Dirac equation in the background field we can make sure that the Volkov states (2) turn into free Dirac wave functions at asymptotic past for incoming particles, $\Psi_{ps}(x) \xrightarrow{\phi \rightarrow -\infty} e^{-ip \cdot x} u_{ps}$, when the electron is separated from the field. Similarly, we argue for the adjoint Volkov wave functions for outgoing electrons that $\bar{\Psi}_{p's'}(x) \xrightarrow{\phi \rightarrow +\infty} \bar{u}_{p's'} e^{ip' \cdot x}$. These choices ensure that the momentum p and spin quantum number s actually describe the electron's properties outside the strong laser pulse which can be observed by a detector [51].

The S -matrix element describing the emission of a photon with four-momentum k' in the nonlinear Compton process is given by [31,46,52–56]

$$S = -ie \int d^4x \bar{\Psi}_{p's'}(x) \not{\epsilon}'^* e^{ik' \cdot x} \Psi_{ps}(x), \quad (4)$$

where $\epsilon'_\mu e^{ik' \cdot x}$ is the wave function of the emitted photon.

The space-time integrations in (4) are easiest performed using light-front coordinates $x^\pm = x^0 \pm x^3$ and $\mathbf{x}^\perp = (x^1, x^2)$ and, after performing the spatial integrals over dx^- and $d^2\mathbf{x}^\perp$ the S matrix can be written as

$$S = -ie(2\pi)^3 \delta_{\text{l.f.}}(\mathbf{k}' + \mathbf{p}' - \mathbf{p}) \bar{u}_{p's'} \mathcal{M} u_{ps}, \quad (5)$$

where $\mathbf{p} \equiv (p^+, \mathbf{p}^\perp)$, and the light-front delta function $\delta_{\text{l.f.}}(\mathbf{k}' + \mathbf{p}' - \mathbf{p}) = \frac{2}{k^-} \delta^2(\mathbf{k}'^\perp + \mathbf{p}'^\perp - \mathbf{p}^\perp) \delta(k'^+ + p'^+ - p^+)$ ensures the conservation light-front momentum during the scattering.

The amplitude \mathcal{M} contains an integral over the laser phase $\phi = \omega x^+$:

$$\mathcal{M} = \epsilon'_\mu \int d\phi g^\mu(\phi) e^{i \int^\phi d\phi' \frac{k' \cdot \pi(\phi')}{k \cdot p}} \quad (6)$$

with

$$g^\mu(\phi) = \gamma^\mu + \frac{A \not{k} \gamma^\mu}{2k \cdot p'} + \frac{\gamma^\mu \not{k} A}{2k \cdot p} + \frac{A \not{k} \gamma^\mu \not{k} A}{4(k \cdot p)(k \cdot p')} \quad (7)$$

and with the classical kinematic four-momentum of the electron

$$\pi^\mu(\phi) = p^\mu - A^\mu(\phi) + k^\mu \frac{A \cdot p}{k \cdot p} - k^\mu \frac{A \cdot A}{2k \cdot p}. \quad (8)$$

The latter is a solution of the classical Lorentz force equation $m \frac{d\pi^\mu}{d\tau} = F^{\mu\nu} \pi_\nu$ (τ denotes proper time here) in the given background field with Faraday tensor $F^{\mu\nu} = \partial^\mu A^\nu - \partial^\nu A^\mu$.

Here, it becomes clear again that p^μ refers to the asymptotic value of the momentum when $A \rightarrow 0$. We mention that neither Eq. (7) nor (8) depend on the polarization of the involved electrons and the emitted Compton photon. All polarization dependence is contained in the electron Dirac spinors u and \bar{u} , as well as the photon polarization vector ϵ' .

B. Description of the spin of Volkov electrons

Here we describe in detail how the Dirac spinors u_{ps} encode the spin properties of the electrons, and we will give a precise meaning to the spin quantum number s . The Volkov states describe electrons that are subjected to a background field. We therefore split the discussion into two parts, discussing free electrons first and afterwards generalizing to electrons in a background field.

Because we are interested in solutions of the Dirac equation with well-defined spin-polarization states we need to construct them as eigenstates of a spin operator that is also a constant of motion [11]. However, the components of the relativistic (Pauli) spin operator $\Sigma = \gamma^5 \gamma^0 \boldsymbol{\gamma}$ do not commute with the free relativistic Dirac Hamiltonian $H = \gamma^0 \boldsymbol{\gamma} \cdot \mathbf{p} + \gamma^0 m$.

In the nonrelativistic limit, the corresponding spin operators, the Pauli matrices $\boldsymbol{\sigma}$, do commute with the free nonrelativistic Hamiltonian. It is therefore customary to describe the spin of a relativistic particle in its rest frame, where we can apply the nonrelativistic theory [52] (see also Refs. [57–59] for a general discussion and for alternative approaches).

The components of neither the nonrelativistic or relativistic spin operators mutually commute, $[\sigma_i, \sigma_j] = 2i\epsilon_{ijk}\sigma_k$. That means only one component of spin can be measured at any time, i.e., we need to choose a quantization axis $\boldsymbol{\zeta}$ ($|\boldsymbol{\zeta}| = 1$) for the spin. Following [52], we define the free Dirac bispinor in the rest frame of the electron as

$$u_{\zeta s}^{\text{RF}} = \begin{pmatrix} w_{\zeta s} \\ 0 \end{pmatrix}, \quad (9)$$

with a (nonrelativistic) two-component spinor $w_{\zeta s}$.¹ The latter is an eigenfunction of the spin projection along the quantization direction $\boldsymbol{\zeta}$, i.e., of the operator $(\boldsymbol{\zeta} \cdot \boldsymbol{\sigma})$,

$$(\boldsymbol{\zeta} \cdot \boldsymbol{\sigma}) w_{\zeta s} = s w_{\zeta s}, \quad (10)$$

and which is normalized according to $w_{\zeta s}^\dagger w_{\zeta s'} = \delta_{ss'}$. That means the two-component spinors $w_{\zeta s}$, and therefore also $u_{\zeta s}^{\text{RF}}$, describe electrons with their spin polarized along the axis $\boldsymbol{\zeta}$ in the rest frame, with the quantum number $s = +1$ (-1) denoting the spin is aligned parallel (antiparallel) to the axis $\boldsymbol{\zeta}$.

The matrix elements of the Pauli matrices between the states $w_{\zeta s}$ are given by

$$w_{\zeta s'}^\dagger \boldsymbol{\sigma} w_{\zeta s} = \begin{pmatrix} \boldsymbol{\zeta} & \mathbf{e}_- \\ \mathbf{e}_+ & -\boldsymbol{\zeta} \end{pmatrix}_{s's} \equiv \mathbf{S}_{ss'}, \quad (11)$$

with $\mathbf{S}_{ss} = s\boldsymbol{\zeta}$, $\mathbf{S}_{\uparrow\downarrow} = \mathbf{e}_+$, and $\mathbf{S}_{\downarrow\uparrow} = \mathbf{e}_-$. The vectors on the off-diagonal elements are perpendicular to $\boldsymbol{\zeta}$, and defined as $\mathbf{e}_\pm = \mathbf{e}_1 \pm \mathbf{e}_2$, where $\mathbf{e}_1 = (\cos\vartheta \cos\varphi, \cos\vartheta \sin\varphi, -\sin\vartheta)$ and $\mathbf{e}_2 = (-\sin\varphi, \cos\varphi, 0)$ with ϑ and φ as the polar and azimuthal angles of the spin-quantization direction, respectively, i.e., $\boldsymbol{\zeta} = (\sin\vartheta \cos\varphi, \sin\vartheta \sin\varphi, \cos\vartheta)$. Similarly, we find for the dyadic products of the spinors $w_{\zeta s} w_{\zeta s'}^\dagger = (\delta_{ss'} + \boldsymbol{\sigma} \cdot \mathbf{S}_{ss'})/2$. Its relativistic generalization appears in the calculations of the squared S -matrix elements.

The relativistic Dirac bispinors in the laboratory frame $u_{p\zeta s}$ (which appear in the Volkov states) are solutions of the algebraic equation $(\not{p} - m)u_{p\zeta s} = 0$. This condition is always fulfilled if we construct them in the following way [60]:

$$u_{p\zeta s} = \frac{\not{p} + m}{\sqrt{E + m}} u_{\zeta s}^{\text{RF}} \quad (12)$$

¹Explicit expressions for $w_{\zeta s}$ can be obtained from the standard representation $w_{\mathbf{e}_s} = (\delta_{s,1}, \delta_{s,-1})$ by rotating them via the Wigner D functions [67]. For clarity, we label the spinors from now on according to their spin-quantization direction.

for the on-shell four-momentum $p^\mu \equiv (E, \mathbf{p})$, and with the rest frame spinors (9). Those spinors are normalized as $\bar{u}_{p\zeta s} u_{p\zeta s'} = 2m\delta_{ss'}$. In addition, we can easily verify the following vector and axial-vector bilinear forms of the bispinors:

$$\bar{u}_{p\zeta s} \gamma^\mu u_{p\zeta s} = 2p^\mu, \quad (13)$$

$$\bar{u}_{p\zeta s} \gamma^\mu \gamma^5 u_{p\zeta s} = 2ms\zeta^\mu. \quad (14)$$

Here, we introduced the covariant spin four-vector

$$\zeta^\mu \equiv \left(\frac{\boldsymbol{\zeta} \cdot \mathbf{p}}{m}, \boldsymbol{\zeta} + \frac{\mathbf{p}(\boldsymbol{\zeta} \cdot \mathbf{p})}{m(E + m)} \right), \quad (15)$$

which is the Lorentz transform of the spin-quantization axis $\boldsymbol{\zeta}$ defined in the rest frame of the electron $\zeta^\mu = \Lambda_v^\mu(\mathbf{p})\zeta_{\text{RF}}^\nu$, where $\zeta_{\text{RF}}^\nu \equiv (0, \boldsymbol{\zeta})$ [2,52].

We note that ζ^μ is a spacelike axial unit four-vector $\zeta \cdot \zeta = -1$, that is perpendicular to the particle's momentum $\zeta \cdot p = 0$. We can also show that the covariant spin four-vector is related to the expectation value of the Pauli-Lubanski pseudovector $W^\mu = -\frac{1}{4}\epsilon^{\mu\alpha\beta\tau}\sigma_{\alpha\beta}p_\tau$, namely, $\bar{u}_{p\zeta s} W^\mu u_{p\zeta s} = m^2 s\zeta^\mu$. Here, $\sigma_{\alpha\beta} = \frac{i}{2}[\gamma_\alpha, \gamma_\beta]$ is the commutator of the Dirac matrices and $\epsilon^{\mu\nu\alpha\beta}$ the completely antisymmetric Levi-Civita tensor.

Later we will also need the outer products of the Dirac bispinors of the form [61]

$$u_{p\zeta s} \bar{u}_{p\zeta s'} = \frac{1}{2}(\not{p} + m)(\delta_{ss'} - \gamma^5 \not{\zeta}_{ss'}), \quad (16)$$

with $S_{ss} = s\zeta$, $S_{\uparrow\downarrow} = e_+$, and $S_{\downarrow\uparrow} = e_-$, and where e_\pm are the Lorentz transforms of the vectors e_\pm defined above in the rest frame of the electron. We note that the matrix $S_{ss'}$ is called the covariant spin-density matrix in Lorcé [61].

Now that we established all necessary relations for the free Dirac bispinors, let us turn our attention to the problem of the interpretation of the above spin-polarization properties when the electron interacts with a strong electromagnetic background field. To this end, let us first calculate the vector and axial vector expectation values between Volkov states. By using the bispinors (12) in (2), and together with (13) and (14) it is easy to show that the bilinears of Volkov states are [54]

$$\bar{\Psi}_{p\zeta s} \Psi_{p\zeta s} = 2m, \quad (17)$$

$$\bar{\Psi}_{p\zeta s} \gamma^\mu \Psi_{p\zeta s} = 2\pi^\mu(\phi), \quad (18)$$

$$\bar{\Psi}_{p\zeta s} \gamma^\mu \gamma^5 \Psi_{p\zeta s} = 2m \Sigma^\mu(\phi). \quad (19)$$

Here, $\pi^\mu(\phi)$ denotes again the classical kinematic four-momentum [Eq. (8)], which is the solution of the classical Lorentz force equation. The asymptotic momentum p^μ , which labels the Volkov states, serves hereby as the initial value of the solution of the orbital equation of motion. We note also that all laser pulses considered are characterized by $A^\mu(\phi \rightarrow \pm\infty) \rightarrow 0$. Moreover, Σ^μ is the solution of the Bargman-Michel-Telegdi equation (with gyromagnetic ratio $g_e = 2$) [62,63], $\frac{d\Sigma^\mu}{d\tau} = \frac{g_e}{2} F^{\mu\nu} \Sigma_\nu$, that describes the classical motion of a magnetic moment in a given background field, and with the initial conditions given by $s\zeta^\mu$. That means, by working with Volkov states the classical spin precession of the electrons due to the interaction with the laser field is already included in the calculations. The quantum numbers s and the direction $\boldsymbol{\zeta}$ (s' , $\boldsymbol{\zeta}'$) describe the asymptotic properties

of the incident and final particles when they are separated from the field and are indeed observables.

The explicit solution of the BMT equation with initial condition $\Sigma^\mu(-\infty) = S^\mu$ is given by

$$\Sigma^\mu(\phi) = S^\mu - A^\mu \frac{(k \cdot S)}{k \cdot p} + k^\mu \frac{(A \cdot S)}{k \cdot p} - k^\mu \frac{(A \cdot A)(k \cdot S)}{2(k \cdot p)^2}. \quad (20)$$

It is easy to show that for each ϕ , Eq. (20) is orthogonal to the kinematic four-momentum π^μ , $\pi \cdot \Sigma = 0$. Moreover, $\Sigma^\mu(+\infty) = \Sigma^\mu(-\infty)$ for any admitted plane-wave laser field A^μ .

C. A physical spin basis

For analytical calculations involving electrons in a strong field it is often convenient to choose a special basis vector for the spin quantization

$$\zeta^\mu = \beta^\mu - \frac{p \cdot \beta}{k \cdot p} k^\mu \quad (21)$$

for the initial-state electron and accordingly p replaced by p' for the vector ζ' of the final-state electron [32]. While $k^\mu \equiv (\omega, \omega \hat{\mathbf{k}})$, with frequency ω and propagation direction $\hat{\mathbf{k}}$, is the (lightlike) four-wave-vector of the strong background field, $\beta^\mu \equiv (0, \boldsymbol{\beta})$, with $|\boldsymbol{\beta}| = 1$, denotes the direction of the magnetic field in the laboratory frame.

As we have seen above, the choice of ζ as the spin-quantization axis induces the canonical spin basis $\{\zeta, e_1, e_2\}$ in the dyadic products of the Dirac spinors. However, this canonical basis is not very convenient for explicit analytical calculations. Instead, we now define a physically motivated basis of three spacelike four-vectors $\{\zeta, \eta, \kappa\}$ in which analytical calculations become particularly simple, and we show its relation to the canonical basis.

In addition to ζ in (21) we define (here for the incident electron)

$$\begin{aligned} \eta^\mu &= \varepsilon^\mu - \frac{p \cdot \varepsilon}{k \cdot p} k^\mu, \\ \kappa^\mu &= \frac{mk^\mu}{k \cdot p} - \frac{p^\mu}{m}, \end{aligned} \quad (22)$$

where $\varepsilon^\mu \equiv (0, \boldsymbol{\varepsilon})$ denotes the direction of the electric field in the laboratory frame. The three vectors $\{\zeta, \eta, \kappa\}$ are mutually orthogonal, spacelike unit four-vectors (e.g., $\zeta \cdot \zeta = \eta \cdot \eta = -1$, $\zeta \cdot \eta = 0$, etc.) which are also orthogonal to the electron momentum p , and by means of

$$\hat{\mathbf{k}} = \boldsymbol{\varepsilon} \times \boldsymbol{\beta} \quad (23)$$

they form a right-handed basis.

These three vectors, Lorentz boosted to the (asymptotic) rest frame of the particle $\{\zeta, \eta, \kappa\} \xrightarrow{\Lambda(-p)} \{\zeta_{\text{RF}}, \eta_{\text{RF}}, \kappa_{\text{RF}}\}$, become exactly the directions of the magnetic field, electric field, and wave vector of the background field in the electron's rest frame, e.g.,

$$\zeta_{\text{RF}} = \frac{\mathbf{B}_{\text{RF}}}{|\mathbf{B}_{\text{RF}}|} = \boldsymbol{\beta} + \frac{\boldsymbol{\beta} \cdot \mathbf{p}}{p^+} \left(\hat{\mathbf{k}} - \frac{\mathbf{p}}{m + E} \right) \quad (24)$$

according to the transformation laws of the electromagnetic field (cf. e.g. [2]), and by using $|\mathbf{B}| = |\mathbf{E}|$ for a plane-wave field, as well as Eq. (23). The expression for η_{RF} is similar but with $\boldsymbol{\beta} \rightarrow \boldsymbol{\varepsilon}$, and $\kappa_{\text{RF}} = \eta_{\text{RF}} \times \boldsymbol{\zeta}_{\text{RF}}$.

We now have two different sets of vectors perpendicular to $\boldsymbol{\zeta}$. Those two bases are related by a rotation in the plane perpendicular to $\boldsymbol{\zeta}$, written in complex form as

$$e_+ = e^{i\Phi}(\kappa + i\eta). \quad (25)$$

We shall show now that under typical conditions for an electron laser pulse collision the rotation angle Φ is small.

In the typical scattering scenario we envisage here, the electron initially counterpropagates relative to the intense laser pulse with $p^+ \gg m$ (i.e., Lorentz factor $\gamma \gg 1$), $\xi \gg 1$ and $m\xi \ll p^+$, and $p_\perp \ll p^+$. We can express the rotation angle (for the incident electron) as $\sin \Phi = \kappa_{\text{RF}} \cdot \mathbf{e}_2 = \kappa_{\text{RF}} \cdot \boldsymbol{\varepsilon} \sin \varphi + \kappa_{\text{RF}} \cdot \boldsymbol{\beta} \cos \varphi$, where φ is the azimuthal angle of $\boldsymbol{\zeta}_{\text{RF}}$, which is given by

$$\cot \varphi = \frac{\boldsymbol{\zeta}_{\text{RF}} \cdot \boldsymbol{\varepsilon}}{\boldsymbol{\zeta}_{\text{RF}} \cdot \boldsymbol{\beta}} \simeq \frac{(\mathbf{p} \cdot \boldsymbol{\beta})(\mathbf{p} \cdot \boldsymbol{\varepsilon})}{p^+(m+E)} = O\left(\frac{p_\perp^2}{p^+E}\right) \ll 1.$$

With this we can express $\sin \Phi = \mp \frac{(\hat{\mathbf{k}} \cdot \boldsymbol{\eta}_{\text{RF}})}{\sqrt{1 - (\hat{\mathbf{k}} \cdot \boldsymbol{\zeta}_{\text{RF}})^2}}$, where $\hat{\mathbf{k}} \cdot \boldsymbol{\eta}_{\text{RF}}, \hat{\mathbf{k}} \cdot \boldsymbol{\zeta}_{\text{RF}} = O(p_\perp/p^+ \gamma) \ll 1$ and therefore $\Phi \ll 1$.

Repeating the calculation for the final electron, we find $\sin \Phi' \simeq \frac{(\mathbf{p}_+ - \mathbf{k}_+)' \cdot \boldsymbol{\varepsilon}}{(1-t)p^+E'} = O\left(\frac{m^2\xi}{(1-t)^2(p^+)^2}\right) \ll 1$ for $1-t \gg \sqrt{\xi}m/p^+$. While for $\chi_e \ll 1$ the typical values of $t \sim \chi_e$ are small, for $\chi_e \gg 1$ the probability distribution has a maximum at $t = 1 - 4/3\chi_e$ with an exponential falloff beyond that point [64]. Thus, we can safely approximate to leading order $e^{i\Phi'} \simeq 1$ in the former case always, and in the latter case if $m\sqrt{\xi}\chi_e/p^+ \ll 1$ is fulfilled, i.e., $\xi \ll (m/\omega)^{2/3}$. For electrons interacting with a typical Ti:Sa laser with $\omega = 1.55$ eV, the approximation is valid as long as $\xi \ll 4700$.

D. Polarized and unpolarized scattering probability

Having clearly defined the meaning of the spin-polarization indices of the spinors in Sec. II B, we can write the scattering probability by squaring the S -matrix elements (4). To be very clear, we will here explicitly write the (completely arbitrary) quantization directions $\boldsymbol{\zeta}$ and $\boldsymbol{\zeta}'$ for the initial and final electrons, and obtain for the polarized probability

$$\mathbb{P}(s, \boldsymbol{\zeta}; s', \boldsymbol{\zeta}'; \lambda') = \frac{1}{2p^+} \int |S(s, \boldsymbol{\zeta}; s', \boldsymbol{\zeta}'; \lambda')|^2 \widetilde{d\mathbf{k}}' \widetilde{d\mathbf{p}}', \quad (26)$$

where $\widetilde{d\mathbf{p}}' = \frac{d^2\mathbf{p}'_+ d\mathbf{p}'_+}{(2\pi)^3 2p'^+}$ and similarly $\widetilde{d\mathbf{k}}'$ denote the Lorentz-invariant phase-space elements of the final-state electron and photon, respectively. The leading factor $1/2p^+$ is the flux factor of the initial electrons.

The expression (26) corresponds to the probability that a photon with helicity λ' is emitted by an electron that was polarized with projection $s = \pm 1$ along the direction $\boldsymbol{\zeta}$ before the scattering, while the electron's polarization is measured simultaneously with projection $s' = \pm 1$ along the direction $\boldsymbol{\zeta}'$ after the scattering.

By using (26) it is straightforward to determine also the probability for unpolarized particles, i.e., when the polarization

of none of the particles is known or measured, by summing over all final-state polarizations and averaging over initial-state polarization of the electron:

$$\mathbb{P} = \frac{1}{2} \sum_{\lambda', s', s} \mathbb{P}(s, \boldsymbol{\zeta}; s', \boldsymbol{\zeta}', \lambda'). \quad (27)$$

It is clear that this probability must be independent of the choice of the bases $\boldsymbol{\zeta}$ and $\boldsymbol{\zeta}'$ in which we measure the polarization properties of the electrons. In order to calculate the scattering probabilities also for *partially polarized* electrons, and for determining the state of polarization of the scattered electrons, it is convenient to use the density matrix formalism which we introduce now.

III. POLARIZATION DENSITY MATRIX OF SCATTERED ELECTRONS

So far, we only discussed spin on the level of wave functions and amplitudes. But, within this framework it is possible to describe only pure states, i.e., completely polarized states. In order to describe mixed (or partially polarized) states we now introduce the spin density matrix [65,66]. This density matrix framework is most convenient to describe polarization phenomena in many areas of physics (see, e.g., Refs. [67–71]), and we use it in the following to describe the radiative polarization of the electrons during nonlinear Compton scattering.

The density operator of the final state of the scattered particles $\hat{\rho}_f$ is related to the density operator of the initial state $\hat{\rho}_i$ by the relation

$$\hat{\rho}_f = \hat{S} \hat{\rho}_i \hat{S}^\dagger, \quad (28)$$

where \hat{S} denotes the S operator (in the Furry picture) for the considered scattering process. In our work we use Eq. (4). The density operators $\hat{\rho}_f$ and $\hat{\rho}_i$ contain the full information of the final and initial states, respectively. Usually one is not interested in the full density matrix in which case one has to calculate *reduced* density matrices by taking the trace over unobserved properties [65]. For (discrete) polarization indices, this means summing over all polarization states analogously to (27), while for continuous momentum variables this means integration over final-state phase space.

For the initial-state density operator $\hat{\rho}_i$ (describing the state of the initial electron) we may assume that it can be represented as a direct product of a momentum state density matrix and a polarization density matrix $\hat{\rho}_i = \hat{\rho}_i^{(\text{momentum})} \otimes \hat{\rho}_i^{(\text{pol})}$ if these degrees of freedom are uncorrelated before the interaction.

The polarization density matrix of the initial electrons is just a (2×2) matrix [67], which can be represented as

$$\rho_i^{(\text{pol})} = \frac{1}{2}(1 + \boldsymbol{\sigma} \cdot \boldsymbol{\Xi}), \quad (29)$$

with the Pauli matrices $\boldsymbol{\sigma}$ and the polarization vector $\boldsymbol{\Xi}$ of the initial electrons, and with $\text{tr} \rho_i^{(\text{pol})} = 1$.

The polarization vector $\boldsymbol{\Xi}$ describes both the direction and the degree of polarization of the electrons $|\boldsymbol{\Xi}|$. In case of $|\boldsymbol{\Xi}| = 1$, the density matrix (29) describes a fully polarized pure state. For $0 \leq |\boldsymbol{\Xi}| < 1$, the initial electrons are in a partially polarized mixed state, and, in particular for $|\boldsymbol{\Xi}| = 0$ the initial electrons are unpolarized.

For the momentum state we assume that the electrons are in a pure plane-wave state before the interaction, such that we can just take $\rho_i^{(\text{momentum})} = 1/2p^+$ which is the flux factor of the initial electron. Note that the initial electron density matrix is conveniently normalized to said flux factor $\text{tr } \rho_i = 1/2p^+$. It would be straightforward to include here also the scattering of electron wave packets [72,73].

The reduced polarization density matrix of the final electrons is given by the following expression (we suppress the subscript f for the final density matrix):

$$\begin{aligned} \rho_{\bar{s}'s'} &= \int \tilde{d}\mathbf{k}' \tilde{d}\mathbf{p}' \sum_{s\bar{s}, \lambda'} S(s, \bar{s}', \lambda') (\rho_i)_{s\bar{s}} S^\dagger(\bar{s}, s', \lambda') \\ &= \int_{\mathbb{R}^2} d^2\mathbf{k}'_\perp \int_0^1 dt \rho_{\bar{s}'s'}(\mathbf{k}'_\perp, t) \end{aligned} \quad (30)$$

with

$$\begin{aligned} \rho_{\bar{s}'s'}(\mathbf{k}'_\perp, t) &= -\frac{\alpha}{16\pi^2(k.p)^2 t(1-t)} \sum_{s\bar{s}} (\rho_i^{(\text{pol})})_{s\bar{s}} \\ &\times \int d\phi d\phi' e^{i \int_\phi^\phi d\tilde{\phi} \frac{k' \cdot \pi(\tilde{\phi})}{k.p'}} (\bar{u}_{p's'} \mathcal{J}^\mu(\phi) u_{ps}) \\ &\times (\bar{u}_{p\bar{s}} \bar{\mathcal{J}}_\mu(\phi') u_{p's'}) \end{aligned} \quad (31)$$

with Sommerfeld's fine structure constant $\alpha = e^2/4\pi$ and $t = (k.k')/(k.p)$. Because we are not interested in the polarization of the emitted photons, we summed over the final photon polarization indices λ' , and applied the well-known relation for the photon polarization vectors $\sum_{\lambda'} \varepsilon_\mu(\lambda') \varepsilon_\nu^*(\lambda') = -g_{\mu\nu}$ [60].

The expression (30) above refers to a reduced density matrix where we integrated over all momenta of the final-state particles, and which is normalized to the total scattering probability $\text{tr } \rho = \mathbb{P}$, in full agreement with (27) (we explicitly show this below in Sec. V). The integrand of (30), $\rho_{\bar{s}'s'}(\mathbf{k}'_\perp, t)$, given in (31) refers to a momentum differential reduced density matrix, which is normalized accordingly to the differential scattering probability $\text{tr } \rho(\mathbf{k}'_\perp, t) = \frac{d\mathbb{P}}{dt d^2\mathbf{k}'_\perp}$. In general, whenever we explicitly note the momentum dependence of a density matrix, it is always normalized to the corresponding differential probabilities.

The polarization of the scattered electrons is obtained by calculating the final electron polarization vector by using (30), e.g., via

$$\Xi' = \frac{\text{tr}[\sigma \rho]}{\text{tr } \rho}, \quad \Xi'(\mathbf{k}'_\perp, t) = \frac{\text{tr}[\sigma \rho(\mathbf{k}'_\perp, t)]}{\text{tr } \rho(\mathbf{k}'_\perp, t)} \quad (32)$$

for the total and differential version. By having chosen an arbitrary quantization axis ζ' for the outgoing spinors, the density matrix constructed in this section is diagonal in ζ' , i.e., the projection with σ_3 determines the polarization along ζ' . Similarly, the projections with $\sigma_{1,2}$ give the polarizations along $\mathbf{e}'_{1,2}$.

IV. PHYSICAL EXAMPLE CALCULATIONS

As we argued above, the choice of the spin-basis is irrelevant for the calculation of the scattering probability and the final electron polarization vector. For the numerical investigations in this section we conveniently choose $\zeta' = \zeta = \mathbf{e}_z = (0, 0, 1)$ for both the initial and final electrons, for which $\mathbf{e}_1 = \mathbf{e}_x$ and

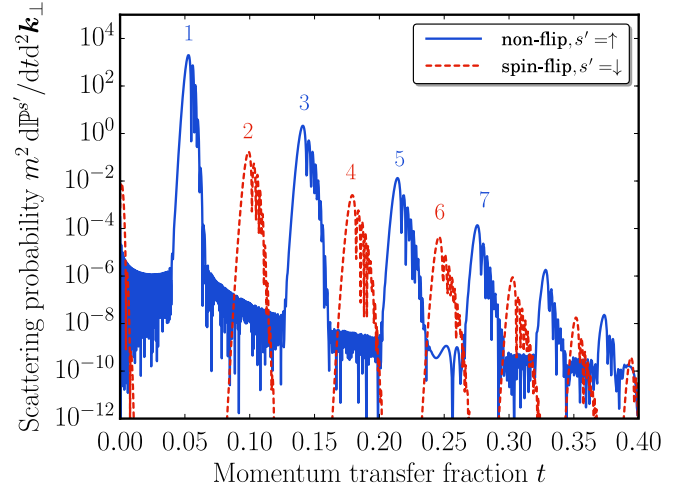


FIG. 1. On-axis spectrum for the head-on collision of a polarized electron beam, initially polarized along the beam axis. The even harmonics are weaker than the odd harmonics, and they are due to spin-flip transitions. For parameters, see text.

$\mathbf{e}_2 = \mathbf{e}_y$. For the numerical integration of the highly oscillating integrals over the laser phase in (31) we adapted the algorithm outlined in Ref. [74].

A. Even on-axis harmonics, spin flips, and angular momentum conservation

Let us begin our numerical analysis by investigating with an example where we can nicely observe the transfer of spin angular momentum from the laser beam to the electrons (cf. also [75]). We consider the head-on scattering of an electron beam with $\gamma = 5000$ and $\mathbf{p}_\perp = 0$ on a moderately intense linearly polarized laser pulse with $\xi = 0.5$ and central frequency $\omega = 1.55$ eV. That means the quantum energy parameter $b = 0.03$ and $\chi_e = 1.5 \times 10^{-2}$.

The vector potential is $A^\mu = m\xi \varepsilon^\mu h(\phi)$, with the dimensionless shape function of the laser vector potential having a Gaussian envelope $h(\phi) = e^{-\phi^2/2\Delta\phi^2} \cos \phi$ with rms width $\Delta\phi = 50$.

In Fig. 1 we present the differential on-axis spectrum of the emitted photons $\frac{d\mathbb{P}}{dt d^2\mathbf{k}'_\perp}|_{\mathbf{k}'_\perp=0}$ for electrons which were polarized along the beam axis before the scattering, $\Xi_z = 1$. We calculate the probability to find an electron with its spin aligned parallel $s' = +1$ (nonflip, \uparrow) and antiparallel $s' = -1$ (spin flip, \downarrow) to the z axis by employing the following projection operators:

$$\left. \frac{d\mathbb{P}^{s'}}{dt d^2\mathbf{k}'_\perp} \right|_{\mathbf{k}'_\perp=0} = \text{tr} \left[\frac{1 + s'\sigma_3}{2} \rho(\mathbf{k}'_\perp = 0, t) \right] \quad (33)$$

with $\rho(\mathbf{k}'_\perp = 0, t)$ from Eq. (31).

The numerical results for the on-axis differential probability are presented in Fig. 1. They show that the even harmonics (red dashed curves) are much weaker than the two adjacent odd harmonics (blue solid curves). The even harmonics are completely due to the spin-flip transitions, while the odd harmonics are produced exclusively in nonflip transitions.

Because all particles are coaxial we can explain this phenomenon by angular momentum conservation. Each laser

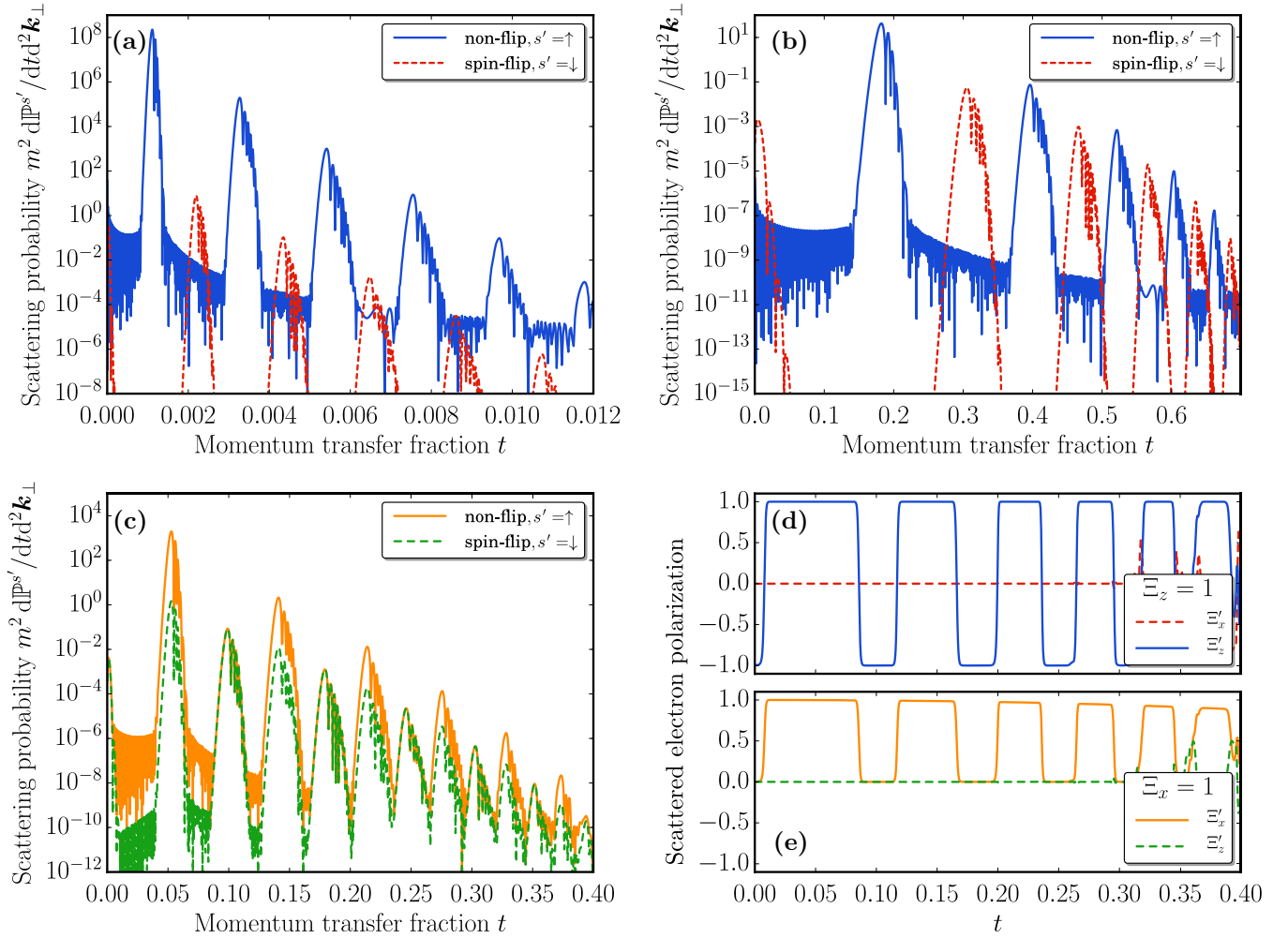


FIG. 2. Upper panels: on-axis spectrum for the head-on collision of a polarized electron beam as in Fig. 1 but for $\gamma = 100$ (a) and 20000 (b). Lower panels: on-axis spectrum for the head-on collision of an electron beam polarized parallel to the x axis before the scattering (c). Same parameters as in Fig. 1. Components of the polarization vector of the scattered electrons for electrons initially polarized along the z axis (d), or along the x axis (e).

photon and emitted hard photon can be assigned an angular momentum (projection) of 1 (unit of \hbar). That means for the even harmonics, for instance the second harmonic, two laser photons are absorbed by the electron (with an even multiple of angular momentum), while the emitted photon carries away only one unit. This imbalance is resolved by the electron undergoing a spin-flip transition from spin projection $+\frac{1}{2}$ to $-\frac{1}{2}$.

The suppression of the even harmonics is roughly proportional the quantum energy parameter $b = k \cdot p / m^2$. A calculation for smaller and larger initial electron energies of $\gamma = 100$ and 20000 ($b = 6 \times 10^{-4}$ and 0.12), respectively, presented in Figs. 2(a) and 2(b) supports this. In particular, that means in the classical low-energy limit $b \ll 1$ spin effects become negligible. This is consistent with the fact that in classical mechanics and electrodynamics the electron trajectories are decoupled from spin. Accordingly, spin transitions are impossible in the classical picture and the even harmonics are not present when the radiation spectra are calculated using the classical Liénard-Wiechert potentials (nonlinear Thomson scattering) [74,76].

What part of the spectrum is formed by spin-flip or nonflip transitions depends strongly on the way the electron was

polarized before the scattering. This is shown in Fig. 2(c) where we plot the spin-flip and nonflip probabilities for electrons that were initially polarized along the x axis, i.e., perpendicular to the beam axis. These probabilities are calculated similar to Eq. (33) but with σ_3 replaced by σ_1 , i.e., we use the x axis as spin-quantization axis. In the case of initially x -polarized electrons the odd harmonics now contain contributions from the spin-flip transitions (green curves), in which the electron is polarized along the negative x axis after the scattering, and nonflip transitions (orange curves) [compare Fig. 2(c) with 1]. Similarly, the even harmonics, which were completely dominated by spin-flip transitions in the z -polarized case now contain both contributions, and with spin-flip and nonflip transitions contributing equally.

The polarization of the final electrons depends on the fraction of light-front momentum $t = k'^+ / p^+$ transferred from the electron to the photon, and on the initial polarization of the electron. For instance, if the electron was polarized along the z direction before the scattering, it will be completely polarized after the scattering, but with its direction depending on t . This can be seen in Fig. 2(d), where the final electron polarization

vector component $\Xi'_z(t)$ flips between $+1$ and -1 depending on t , while $\Xi'_x = 0$. Contrary, if the electron was polarized along the x axis before the scattering [Fig. 2(e)], then it will be unpolarized for certain values of t after the scattering, where both $\Xi'_z = \Xi'_x = 0$. The component Ξ'_y vanishes in both cases.

What these examples show is that one has to be very careful when talking about spin-flip transitions and nonflip transitions since the corresponding rates and the final electron polarization depend strongly on the orientation of the electron spin before the scattering. If one does not employ the density matrix formalism, the initial polarization direction coincides with the chosen basis for the quantization of the spin. In fact, there was some discussion in the literature whether or not spin-flip transitions are relevant and the electrons do spin polarize [24,28,77]. These discrepancies were attributed to different choices of the quantization direction [28]. We stress here that no such ambiguities arise when working in the density matrix formalism, where the final electron polarization vector unambiguously describes the polarization after the scattering. Its value is an observable and independent of the choice of the quantization axis for the spin.

We will return to the problem of spin-flip transitions later when we calculate analytically the spin-flip transition probabilities for an arbitrary direction of the initial electron spin polarization in Sec. VB 2.

B. Electron polarization of short circular laser pulses

We now investigate the electron polarization after they emitted a Compton photon when interacting with a short circularly polarized laser pulse, $A^\mu = m\xi \cos^2(\frac{\pi\phi}{2\Delta\phi}) \Theta(\Delta\phi - |\phi|)(0, \cos\phi, \sin\phi, 0)/\sqrt{2}$, where Θ is the Heaviside step function.

The transverse differential photon emission probability $d\mathbb{P}/dp'_\perp d\phi_{p'}$ (integrated over the longitudinal light-front momentum fraction t) of the electrons after the scattering is shown in Fig. 3, for $\gamma = 5000$, $\xi = 25$, and $\Delta\phi = 3\pi$. The azimuthal symmetry that one might naively expect of the emission probability to hold for a circularly polarized pulse is broken for an ultrashort short laser pulse. This behavior is in line with what is known from the literature [78,79].

The direction of the electron polarization in the transverse x - y plane is indicated by the green arrows in Fig. 3, where the length of the arrows is proportional to the degree of polarization. Electrons that are scattered to larger transverse momenta p'_\perp are more strongly polarized, and there is a strong correlation between the momenta of the scattered electrons and their polarization. The direction of the transverse polarization seems to be almost radial. But again, as for the probability, the azimuthal symmetry is broken due to the short duration of the considered few cycle laser pulse. This azimuthal symmetry breaking becomes less pronounced for longer pulses.

Because the polarization pattern is almost radial, it is quite useful to describe the polarization here by means of the components of the final electron polarization vector with regard to the scattering plane. The latter is spanned by the directions of the incident and scattered electron momenta $\hat{\mathbf{p}} = \mathbf{p}/|\mathbf{p}|$ and $\hat{\mathbf{p}}' = \mathbf{p}'/|\mathbf{p}'|$, where the hat indicates a unit vector. In addition to the longitudinal polarization vector $\mathbf{q}_\parallel = \hat{\mathbf{p}}'$ we define the

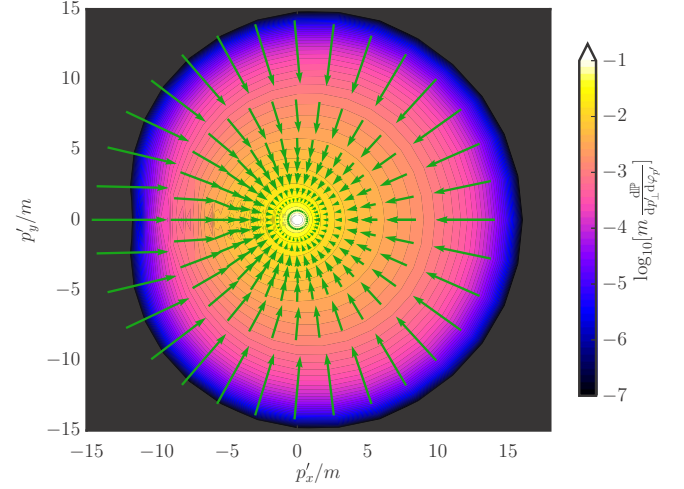


FIG. 3. Transverse momentum distribution of the scattered electrons (as a heat map) and the polarization of the scattered electrons transverse to the beam axis (arrows). The length of the arrows indicates the magnitude of the polarization for a given \mathbf{p}'_\perp . Parameters are $\gamma = 5000$, $\xi = 25$, and $\Delta\phi = 3\pi$.

two polarization vectors perpendicular to \mathbf{p}' : $\mathbf{q}_{\perp,\text{out}} = (\mathbf{q}_\parallel \times \hat{\mathbf{p}})/|\mathbf{q}_\parallel \times \hat{\mathbf{p}}|$ and $\mathbf{q}_{\perp,\text{in}} = (\mathbf{q}_{\perp,\text{out}} \times \mathbf{q}_\parallel)/|\mathbf{q}_{\perp,\text{out}} \times \mathbf{q}_\parallel|$.

The vectors \mathbf{q}_\parallel and $\mathbf{q}_{\perp,\text{in}}$ are lying in the scattering plane, while $\mathbf{q}_{\perp,\text{out}}$ stands perpendicular to the scattering plane. Any nonzero value of the electron polarization out of the scattering plane $\Xi' \cdot \mathbf{q}_{\perp,\text{out}}$ indicates breaking the azimuthal symmetry. While for a single-cycle pulse, $\Delta\phi = 2\pi$, the maximum of the out-of-plane polarization reaches 0.002 for $\xi = 14.1$ and $\gamma = 1000$, it is smaller than 5×10^{-5} for a two-cycle pulse, $\Delta\phi = 4\pi$, and otherwise same parameters.

Furthermore, we see also strong azimuthal asymmetries in the in-plane transverse polarization for ultrashort pulses (see Fig. 4). The shorter single-cycle laser pulse $\Delta\phi = 2\pi$ (green curve) shows a much more pronounced azimuthal dependence

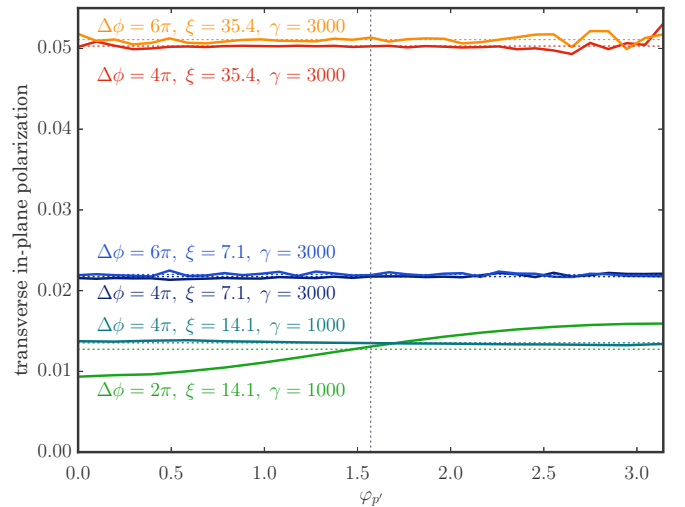


FIG. 4. Degree of transverse polarization in the scattering plane as a function of azimuthal angle for various combinations of laser intensity ξ , pulse duration $\Delta\phi$, and initial electron energy γ . The dashed lines correspond to the averaged values over all angles.

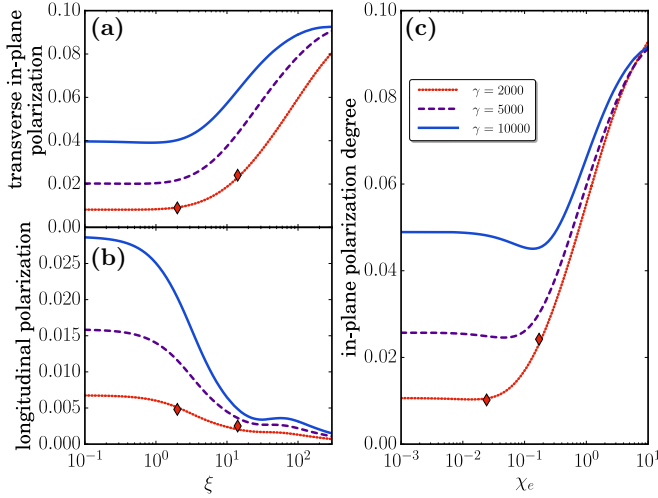


FIG. 5. Polarization in the scattering plane as a function of laser intensity. (a) Degree of transverse in-plane polarization as a function of ξ ; (b) degree of longitudinal polarization as a function of ξ ; (c) degree of polarization in the scattering plane as a function of χ_e . The symbols are integrals over the complete phase space (all azimuthal angles).

of the electron polarization as compared to the longer pulses. The values at $\varphi_{p'} = \pi/2$, i.e., perpendicular to the direction of the peak of the vector potential, are in good agreement with the mean values averaged over all angles (dashed lines).

C. Dependence of the polarization degree on ξ and χ_e

In this section we investigate how the degree of polarization depends on the laser intensity parameter ξ and the quantum efficiency parameter χ_e . The results are shown in Fig. 5. In Fig. 5(a) we plot the transverse polarization in the scattering plane as a function of laser strength ξ for three different initial electron energies (red, blue, and purple curves), and for electrons emitted at $\varphi_{p'} = \pi/2$. In the low-intensity region $\xi \ll 1$ the polarization degree is independent of the laser intensity, and larger for larger values of γ , i.e., for larger quantum energy parameter $b \approx 2\gamma\omega/m$. For instance, for $\gamma = 10\,000$ ($b = 0.06$) the low-intensity transverse polarization is 0.04. With increasing ξ the transverse polarization in the scattering plane increases, reaching values of about 0.09 at $\xi = 300$. The longitudinal polarization [Fig. 5(b)] shows an opposite behavior: Its maximum values are achieved in the low-intensity region, and they drop for increasing ξ .

When viewed as a function of the quantum efficiency parameter $\chi_e = \xi b$, the degree of polarization in the scattering plane (Fig. 5) is independent of χ_e in the semiclassical limit for small $\chi_e \ll 1$, but its value depends on γ . For large χ_e the degree of polarization increases up to 0.09 for $\chi_e = 10$, with all three curves for different γ showing a similar behavior.

The degree of polarization for fixed azimuthal angle $\varphi_{p'} = \pi/2$ serves as a reliable representative for the polarization degrees averaged over all $\varphi_{p'}$, even for very short pulses as discussed above. For longer pulses, where the azimuthal symmetry is restored, they coincide exactly. To validate the agreement between the two, we compare the fixed angle

polarization with a few calculations where we integrate over the full phase space of the outgoing electron, including the azimuthal angle. These latter results are the diamond symbols in Fig. 5.

V. LOCALLY CONSTANT CROSSED-FIELD APPROXIMATION FOR THE POLARIZATION DENSITY MATRIX

The numerical investigations in the previous section have shown that a significant degree of polarization can be achieved already after emission of a single photon in an ultrashort laser pulse. However, in strong fields and for longer pulses multiphoton emission has to be taken into account. In fact, in a strong field the radiation length, i.e., the mean phase distance between two photon emissions, scales as $L_C \sim 95/\xi$ for $\chi_e \ll 1$ [64]. By calculating strong-field QED S -matrix elements, one connects initial and final asymptotic states.

A proper inclusion of multiphoton emission effects in the QED framework would require to evaluate the S -matrix elements for higher-order Feynman diagrams with more than one photon in the final state. In the presence of a strong laser field such calculations have been performed up to $n = 2$ emitted photons only (nonlinear double Compton scattering) [32,69,80], and the calculations are numerically demanding. The influence of electron spin has been explicitly addressed in Ref. [32] for scattering in a constant crossed field. Explicitly time-dependent Hamiltonian approaches to strong-field QED have been investigated, but they pose additional difficulties [81,82].

The standard way of simulating such multiphoton emissions relies on the fact that the photon formation phase interval becomes short at large field strength $\propto 1/\xi$. The multiphoton emission process is assumed to factor into a sequence of one-photon emission events with classical propagation between the emission vertices. Photon emission is usually described via Monte Carlo sampling from the (spin and polarization averaged) one-photon emission rates $d\mathbb{P}/dt d\phi$ in a locally constant crossed field [83–87].

To be able to study radiative electron polarization effects in this framework we derive in this section analytically the locally constant crossed field approximation of the polarization density matrix as generalization of the known LCFA photon emission rates [11,24,31,66]. We will focus here on the case of linear laser polarization, where the laser vector potential $A^\mu = m\xi\epsilon^\mu h(\phi)$ is determined by the normalized shape function $h(\phi)$. Moreover, we use the special physical spin basis introduced in Sec. II C from now on.

To calculate the LCFA expressions for the polarization density matrix, we first need to analytically evaluate the Dirac spinor structures in (31). They can be expressed as traces over Dirac indices by replacing the products of the spinors with help of (16):

$$\begin{aligned} & (\bar{u}_{p'\bar{s}'}\bar{\partial}^\mu(\phi)u_{ps})(\bar{u}_{p\bar{s}}\bar{\partial}_\mu(\phi')u_{p's'}) \\ &= \frac{1}{4}\text{tr}_D[(\not{p}' + m)(\delta_{s'\bar{s}'} - \gamma^5\mathcal{S}'_{s'\bar{s}'})\not{\partial}^\mu(\phi)(\not{p} + m) \\ & \quad \times (\delta_{s\bar{s}} - \gamma^5\mathcal{S}_{s\bar{s}})\not{\partial}_\mu(\phi')] \end{aligned} \quad (34)$$

which can be evaluated using standard techniques [60]. All Dirac traces can be expressed in terms of four

basic trace expressions, which we call UP (standing for unpolarized electrons), IP/FP (referring to initially and finally polarized electrons), and PC (describing effects of polarization correlation between initial and final electrons).

$$\rho = -\frac{\alpha\xi^2}{16\pi^2 m^4 \chi_e^2} \int \frac{dt}{t(1-t)} d^2\mathbf{k}'_{\perp} d\sigma d\tau e^{i\sigma \frac{k'_{\perp} \cdot (\pi)}{k \cdot p'}} \times \begin{pmatrix} \text{UP} - \text{FP}(\zeta') - \text{IP}(\Xi) + \text{PC}(\zeta', \Xi) & -\text{FP}(e'_-) + \text{PC}(e'_-, \Xi) \\ -\text{FP}(e'_+) + \text{PC}(e'_+, \Xi) & \text{UP} + \text{FP}(\zeta') - \text{IP}(\Xi) - \text{PC}(\zeta', \Xi) \end{pmatrix}. \quad (35)$$

Several terms in (35) depend on the polarization four-vector $\Xi^\mu = \Lambda^\mu_{\nu}(\mathbf{p})(0, \Xi)^\nu$, which is the initial electron polarization Ξ vector boosted from the electron rest frame to the laboratory frame.

In addition, we transitioned from the phase variables ϕ', ϕ to their midpoint $\tau = (\phi + \phi')/2$ and relative phase $\sigma = \phi' - \phi$ and introduced the moving average between ϕ and ϕ' :

$$\langle \pi \rangle = \frac{1}{\sigma} \int_{-\sigma/2}^{\sigma/2} d\theta \pi(\theta + \tau), \quad (36)$$

i.e., over the interval σ with midpoint τ .

Before discussing the spin polarization of the scattered electrons any further, let us first investigate the total scattering probability by calculating the trace $\mathbb{P} = \text{tr} \rho$, with ρ from Eq. (35). In the case of unpolarized initial electrons, $\Xi^\mu = 0$, and by using expression (A3) for UP we immediately find

$$\mathbb{P} = -\frac{\alpha\xi^2}{4\pi^2 m^2 \chi_e^2} \int \frac{dt}{t(1-t)} d^2\mathbf{k}'_{\perp} d\sigma d\tau e^{i\sigma \frac{k'_{\perp} \cdot (\pi)}{k \cdot p'}} \times \left(1 + \frac{\xi^2 g}{2} \sigma^2 \langle \dot{h} \rangle^2 \right) \quad (37)$$

with $t = \chi_\gamma / \chi_e = k \cdot k' / k \cdot p$, and which agrees with the literature [88]. Moreover, it was shown in [88] that the integrals over the transverse photon momenta $d^2\mathbf{k}'_{\perp}$ are Gaussian and can be readily performed. We shall now generalize this to the polarized parts.

A. Local constant field approximation

For the considered parameters $\xi \gg 1$, $p^+ \gg m\xi$, and $p_{\perp} \ll p^+$, the Compton photons are emitted in a narrow cone of opening angle $1/\gamma$ around the direction of the electron. As a reasonably good approximation, this angular distribution of the emitted photons is usually not considered, the photons are generated with a momentum parallel to their parent electron momentum, and the recoil momentum for the electron is approximated accordingly [83]. This is what is done customarily in QED laser-plasma simulation codes [83,84], where the (unpolarized) transverse momentum integrated LCFA photon emission rates are used for Monte Carlo sampling of the emitted photon spectrum. Note that the final electron polarization basis vectors, Eqs. (21) and (22), then are calculated using the approximated final electron momentum vectors.

Analogously, we calculate here the transverse momentum integrated reduced polarization density matrix of the scattered electrons as a first step towards the LCFA. The details of the

Explicit expressions for those basic traces are collected in Appendix A.

After having performed all the Dirac traces we obtain the *reduced polarization density matrix* in the following form:

calculation can be found in Appendix B, and the result reads as

$$\rho = \frac{\alpha}{4\pi b} \int dt d\tau \frac{d\sigma}{i\sigma} e^{i\sigma \frac{\mathcal{M}^2}{2bm^2} \frac{t}{1-t}} \begin{pmatrix} \mathcal{V}_+ & \mathcal{T}^* \\ \mathcal{T} & \mathcal{V}_- \end{pmatrix}, \quad (38)$$

with Kibble's effective mass \mathcal{M}^2 [Eq. (B2)] and where we introduced the shorthand notations

$$\mathcal{V}_{\pm} = 1 \pm \Xi_{\zeta} + \sigma^2 \frac{\xi^2 \langle \dot{h} \rangle^2}{2} (g \pm \Xi_{\zeta}) - i\sigma \frac{\xi}{2} \langle \dot{h} \rangle \left[\Xi_{\zeta} t \pm \frac{t}{1-t} \right], \quad (39)$$

$$\mathcal{T} = \Xi_{\kappa} \left[2g - 1 + \frac{g}{2} \xi^2 \sigma^2 \langle \dot{h} \rangle^2 \right] + i\Xi_{\eta} \left[1 + \frac{\xi^2 \sigma^2 \langle \dot{h} \rangle^2}{2} \right] + i\xi \delta h \left[\frac{t}{1-t} \Xi_{\kappa} + it \Xi_{\eta} \right], \quad (40)$$

where g is defined in Eq. (A7). We see that the off-diagonal elements of the density matrix depend only on Ξ_{κ} and Ξ_{η} , but not Ξ_{ζ} , while the diagonal elements depend on Ξ_{ζ} only. In other words, the diagonal elements of the final electron polarization density matrix are only sensitive to the initial electron polarization along the direction of the magnetic field (in the initial particle rest frame). This is a great simplification compared to Eq. (35).

The locally constant field approximation (LCFA) relies on the fact that one can neglect the spatiotemporal variation of the background field in the region of the formation of the process. The latter can be described by the formation interval of the emitted photon, which becomes very short $\propto 1/\xi$ for $\xi \gg 1$. Note, however, that this behavior of the formation interval depends also on the energy of the emitted photon and is strictly valid only for high-energy photons. For a proper description of the low-frequency part of the spectrum, coherences over large distances are relevant [86,89]. This affects both shape of the spectrum for low-energy photons, as well as the integrable IR divergence $\propto t^{-2/3}$ in the LCFA which is absent in the exact result. Moreover, for radiation reaction effects, i.e., the back-reaction of photon emission on the electron, the low-frequency part of the spectrum is not important.

In the LCFA, the laser field can be considered as constant over the formation interval, and interferences outside the formation interval are neglected because they are unimportant. To calculate the LCFA for the density matrix of the scattered electrons we approximate the moving averages $\langle h \rangle = \sigma^{-1} \int_{\tau-\sigma/2}^{\tau+\sigma/2} d\phi h(\phi)$ for short intervals $\sigma \ll 1$.

For instance, we approximate the moving averages in the preexponential in Eqs. (40) and (39) to lowest order as $\langle \dot{h} \rangle \simeq \dot{h}(\tau)$ because for very short averaging intervals the moving average approaches the value at the midpoint. In addition, in the off-diagonal terms we may use $\delta h \simeq 0$ for locally constant fields (see Appendix B).

In order to expand Kibble's mass \mathcal{M}^2 appearing in the exponent in (38) we need to go up to second order in σ ,

$$\mathcal{M}^2 \simeq m^2 + \frac{1}{12} m^2 \xi^2 \sigma^2 \dot{h}^2(\tau),$$

so that the exponent is approximated as

$$e^{i\sigma \frac{\xi \mathcal{M}^2}{2\chi_e m^2} \frac{t}{1-t}} \simeq e^{i \frac{\xi}{2\chi_e} \frac{t}{1-t} (\sigma + \frac{\sigma^3}{12} \xi^2 \dot{h}^2)} = e^{i x \sigma + i \frac{y}{3} \sigma^3} \quad (41)$$

with

$$x = \frac{\xi t}{2\chi_e(1-t)}, \quad y = \frac{x \xi^2}{4} \dot{h}^2, \quad z = \frac{x}{\sqrt{y}}. \quad (42)$$

With these approximations, we can perform the integrals over $d\sigma$ in (38), yielding Airy functions $\text{Ai}(z) = \frac{1}{2\pi} \int_{-\infty}^{\infty} ds e^{i \frac{s^3}{3} + i z s}$, their derivative $\text{Ai}'(z)$, and integral $\text{Ai}_1(z) = \int_z^{\infty} dx \text{Ai}(x)$.

As our final analytical result for the polarization density matrix of the final electrons in the local constant crossed-field approximation, we obtain the following expressions:

$$\rho = -\frac{\alpha}{2b} \int d\tau dt \begin{pmatrix} \tilde{\mathcal{V}}_+ & \tilde{\mathcal{T}}^* \\ \tilde{\mathcal{T}} & \tilde{\mathcal{V}}_- \end{pmatrix} \quad (43)$$

with

$$\begin{aligned} \tilde{\mathcal{V}}_{\pm} &= (1 \pm \Xi_{\zeta}) \text{Ai}_1(z) + (g \pm \Xi_{\zeta}) \frac{2\text{Ai}'(z)}{z} \\ &+ \left(t \Xi_{\zeta} \pm \frac{t}{1-t} \right) \text{sgn}(\dot{h}) \frac{\text{Ai}(z)}{\sqrt{z}}, \end{aligned} \quad (44)$$

$$\begin{aligned} \tilde{\mathcal{T}} &= \Xi_{\kappa} \left[(2g-1) \text{Ai}_1(z) + g \frac{2\text{Ai}'(z)}{z} \right] \\ &+ i \Xi_{\eta} \left[\text{Ai}_1(z) + \frac{2\text{Ai}'(z)}{z} \right], \end{aligned} \quad (45)$$

with g from (A7), and $t = k.k'/k.p$ as the light-front momentum fraction transferred from the initial electron to the emitted photon. The argument of the Airy functions, $z = z(t, \tau) = [\frac{t}{1-t} \frac{1}{|h(\tau)|\chi_e}]^{2/3}$, depends on the *local* value $\chi_e(\tau) \equiv \chi_e |h(\tau)|$ of the quantum efficiency parameter, which is calculated using the *local* value of the background field. Note that \dot{h} refers to the shape of the electric field since h is the shape of the vector potential.

This expression (43) for the density matrix, together with (44) and (45), contains the complete information on the electron polarization after the emission of a Compton photon, for arbitrary initial electron polarization.

B. Results and discussion

Before discussing the results for the polarized parts of the density matrix, let us first compare with known expressions for unpolarized electrons. Taking the trace of (43) and setting the initial polarization parameters to zero, the obtained expressions

for the *probability rate* for nonlinear Compton scattering,

$$\begin{aligned} \mathbb{R} &= \frac{d\mathbb{P}}{d\tau} = \text{tr}[\rho] \\ &= -\frac{\alpha}{b} \int dt \left[\text{Ai}_1(z) + g \frac{2\text{Ai}'(z)}{z} + \Xi_{\zeta} \text{sgn}(\dot{h}) t \frac{\text{Ai}(z)}{\sqrt{z}} \right], \end{aligned} \quad (46)$$

depend only on Ξ_{ζ} . Moreover, for unpolarized electrons, $\Xi_{\zeta} = 0$, the expression completely agrees with corresponding expressions from the literature, e.g., Refs. [54,90].

By taking traces of (43) with different projection operators we can easily determine the probabilities to measure the electron with a certain polarization after the scattering. For instance,

$$\mathbb{P}_{\zeta'}(s') = \text{tr} \left[\rho \frac{1 + s' \sigma_3}{2} \right] = -\frac{\alpha}{2b} \int d\tau dt \tilde{\mathcal{V}}_{s'}, \quad (47)$$

with $\tilde{\mathcal{V}}_{s'}$ from Eq. (44), gives the probability to find the electron spin aligned or antialigned, $s' = \pm 1$, with the direction ζ' , i.e., polarized parallel or antiparallel to the magnetic field in the rest frame of the scattered electron. As we see from Eq. (44), these probabilities do not depend on the components of the initial electron polarization vector other than Ξ_{ζ} .

Similarly, the probability to measure the electron polarization (anti)parallel to the electric field in the electrons rest frame is given by

$$\begin{aligned} \mathbb{P}_{\eta'}(s') &= \text{tr} \left[\rho \frac{1 + s' \sigma_2}{2} \right] \\ &= \frac{\mathbb{P}}{2} - s' \Xi_{\eta} \frac{\alpha}{2b} \int d\tau dt \left[\text{Ai}_1(z) + \frac{2\text{Ai}'}{z} \right]. \end{aligned} \quad (48)$$

For unpolarized initial electrons, $\Xi = 0$, this simplifies to $\mathbb{P}_{\eta'}(s') = \mathbb{P}/2$. That means, for electrons that were not polarized along η initially do not polarize along the η' direction. (Similar expressions can be found for the polarization along κ' .) However, electrons polarized along the η direction initially will lose some degree of this polarization when emitting a photon. The leading $\mathbb{P}/2$ is a reflection of the fact that, for unpolarized electrons, the probability to measure the spin parallel or antiparallel to any direction is $\frac{1}{2}$ each.

The explicit expressions for the components of the final electron polarization vector read as

$$\begin{aligned} \Xi_{\zeta'} &= -\frac{\alpha}{b\mathbb{P}} \int d\tau dt \left[\Xi_{\zeta} \text{Ai}_1 + \Xi_{\zeta} \frac{2\text{Ai}'}{z} \right. \\ &\quad \left. + \frac{t}{1-t} \frac{\text{Ai}}{\sqrt{z}} \text{sgn}(\dot{h}) \right], \end{aligned} \quad (49)$$

$$\Xi_{\eta'} = -\frac{\alpha \Xi_{\eta}}{2b\mathbb{P}} \int d\tau dt \left[\text{Ai}_1 + \frac{2\text{Ai}'}{z} \right], \quad (50)$$

$$\Xi_{\kappa'} = -\frac{\alpha \Xi_{\kappa}}{2b\mathbb{P}} \int d\tau dt \left[(2g-1) \text{Ai}_1 + g \frac{2\text{Ai}'}{z} \right]. \quad (51)$$

The components of the final electron polarization vector along the electric field and wave vector in the rest frame, η' and κ' , are proportional to their respective counterparts before the scattering. That means electrons which are initially unpolarized will not gain any degree of polarization along η' or

κ' . However, if the electrons are initially polarized along those directions, their degree of polarization will change.

1. Electron polarization in an ultrashort pulse and comparison with exact QED

The polarization vector component along the magnetic field in the rest frame of the electron Ξ_{ζ}' , however, can become nonzero even for initially unpolarized electrons $\Xi_{\zeta} = 0$. The third term in the brackets in (49) contains the sign of the strong field shape function \dot{h} . Therefore, for a long monochromatic wave for each cycle of the wave the polarization builds up in the first half-cycle and is reduced again in the second half-cycle such that we expect a vanishing net polarization in the end. However, we can expect some degree of polarization to survive for asymmetric pulses where these cancellations are not complete. Such an asymmetry might be realized, for instance, by using an ultrashort laser pulse.

This becomes even more apparent if we expand the expression on the right-hand side of Eq. (49) in the semiclassical limit $\chi_e \ll 1$:

$$\Xi_{\zeta}' = -\frac{3\chi_e}{10} \frac{\int d\tau |\dot{h}(\tau)| \dot{h}(\tau)}{\int d\tau |\dot{h}(\tau)|} = \frac{3\chi_e}{10} \mathcal{A}, \quad (52)$$

i.e., the final electron polarization along the nonprecessing direction is proportional to the quantum efficiency parameter and depends on the asymmetry of the pulse shape function. Let us write the pulse shape function (for the vector potential) as $h = \cos(\phi + \phi_{CE}) \cos^2(\frac{\pi\phi}{2\Delta\phi}) \Theta(\Delta\phi - |\phi|)$. Note that we have to ensure $h(-\infty) = h(\infty)$, otherwise, we are dealing with “unipolar” fields which (i) have been argued cannot be produced with lasers [91] and (ii) cause infrared divergences in the scattering probabilities [51]. This strongly limits the achievable asymmetries of the magnetic field, which has the shape function \dot{h} . For symmetry reasons, the asymmetry of \dot{h} vanishes for $\phi_{CE} = 0$ and reaches its maximum for a carrier envelope phase of $\phi_{CE} = \pi/2$. The maximum of the asymmetry of $|\mathcal{A}| \simeq 0.17$ is achieved for a pulse duration of $\Delta\phi \simeq 3.27$, and effectively becomes zero for $\Delta\phi > 8$.

The blue solid curve in Fig. 6 shows the value of the polarization parameter Ξ_{ζ}' as a function of χ_e . For increasing χ_e the polarization parameter first increases and reaches a maximum at around $\chi_e = 0.5$. For even larger quantum parameters the polarization parameter gets smaller again and eventually switches sign for $\chi_e > 3.5$. For comparison, the red dashed curve in Fig. 6 is the weak field expansion for $\chi_e \ll 1$ [Eq. (52)]. It shows that the semiclassical approximation, which is linear in χ_e , overestimates the true degree of polarization, and starts deviating significantly already for $\chi_e \lesssim 0.1$. In fact, already for $\chi_e \sim 1$ the semiclassical result overestimates the full LCFA result about one order of magnitude.

In order to show the validity of the LCFA approximation for the polarization density matrix, we also calculated Ξ_{ζ}' numerically from the exact QED polarization density matrix. For the numerical integrations of Eq. (31) we used exactly the same pulse shape as for the LCFA calculation. These results are shown in Fig. 6 for $\xi = 20$ as green diamond symbols and for $\xi = 10$ as black crosses. The agreement between the exact QED result and the LCFA is quite good already for the lower intensity, $\xi = 10$, with a relative difference of 10% at

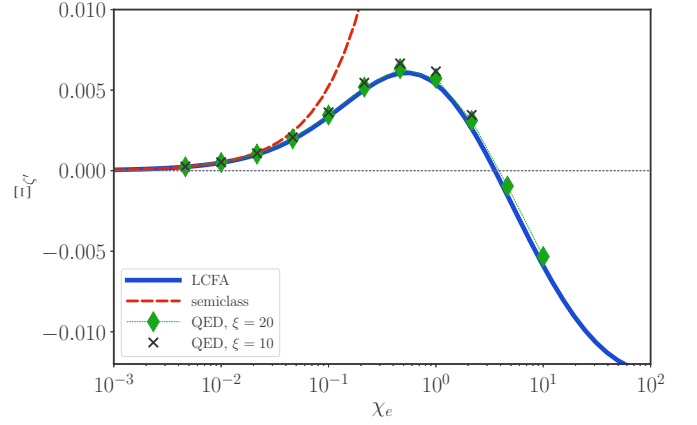


FIG. 6. Final electron polarization parameter Ξ_{ζ}' as a function of χ_e for an ultrashort laser pulse with the optimal pulse duration $\Delta\phi = 3.27$. The blue solid curve is the LCFA result, the red dashed curve its semiclassical approximation (52). The green and black symbols represent numerical calculation of Ξ_{ζ}' in exact QED, using Eq. (31), without having done the LCFA approximation.

the peak, $\chi_e = 0.5$. For $\xi = 20$, the agreement is even better, with a relative difference of less than 5%. This behavior is to be expected since the LCFA formally coincides with exact QED the limit $\xi \rightarrow \infty$.

A recent explicit comparison between exact QED and LCFA results applied to a Monte Carlo code confirmed similar trends and deviations for the energy loss of the electrons and photon emission angles [87].

There are some stark differences between the case studied here and the one investigated in Sec. IV. In the latter calculation we found a relatively large degree of polarization in the scattering plane for scattering in a circularly polarized pulse, and this polarization persisted also for longer pulses. Here, in contrast, for linearly polarized pulses the polarization degree is much smaller and only occurs for ultrashort pulse durations.

2. Spin-flip and nonflip rates

The probability rates for spin flips are of special significance [11,15,16]. We have seen in the numerical results in Sec. IV, Fig. 2, that the probabilities for spin-flip transitions strongly depend on the orientation of the initial electron spin vector.

It is therefore not sufficient to know the spin-flip rates with regard to the nonprecessing quantization direction ζ , instead we need to know the spin-flip and nonflip rates for an arbitrary initial polarization direction Ξ with $|\Xi| = 1$. Having a nonflip transition means $\Xi' = \Xi$, while a spin-flip transition is characterized by $\Xi' = -\Xi$.

By using the LCFA polarization density matrix, we evaluate the spin-flip and nonflip rates as

$$\begin{aligned} \mathbb{P}_{\text{nonflip}} &\equiv \text{tr} \left[\rho \frac{1 + \Xi \cdot \sigma}{2} \right] = -\frac{\alpha}{2b} \int dt d\tau \left\{ 2\text{Ai}_1 \right. \\ &\quad + (g+1) \frac{2\text{Ai}'}{z} + \Xi_{\zeta} \text{sgn}(\dot{h}) \frac{2t-t^2}{1-t} \frac{\text{Ai}}{\sqrt{z}} \\ &\quad \left. + \Xi_{\kappa}^2 \frac{t^2}{1-t} \left[\text{Ai}_1 + \frac{\text{Ai}'}{z} \right] \right\}, \end{aligned}$$

$$\mathbb{P}_{\text{flip}} \equiv \text{tr} \left[\rho \frac{1 - \Xi \cdot \sigma}{2} \right] = -\frac{\alpha}{2b} \int dt d\tau \frac{t^2}{1-t} \left\{ \left[\frac{\text{Ai}'}{z} - \Xi_\zeta \text{sgn}(\dot{h}) \frac{\text{Ai}}{\sqrt{z}} \right] - \Xi_\kappa^2 \left[\text{Ai}_1 + \frac{\text{Ai}'}{z} \right] \right\}. \quad (53)$$

These expressions depend linearly on Ξ_ζ , and quadratically on Ξ_κ .

That means the electrons will polarize only along the direction ζ , i.e., the magnetic field in the rest frame of the particle. But the rates also depend on the degree of polarization along κ (and implicitly along η). Any polarization along the κ direction will decrease the spin-flip rates and increase the non-flip rates by the equal amount leaving the total rate unchanged. That means that the direction of the electron spin vector in relation to the strong field direction affects the spin-flip rates significantly. These above rates (53) could be implemented into spin-dependent Monte Carlo photon emission codes. They will allow to investigate the radiative polarization of electrons when multiphoton emissions in laser electron-beam collisions are important.

Semiclassical limit. Finally, we calculate the semiclassical limit of small quantum efficiency parameter $\chi_e \ll 1$, in order to connect our results to previous literature. We obtain for the spin-flip rate, up to terms $O(\chi_e^3)$:

$$\begin{aligned} \mathbb{R}_{\text{nonflip}}(\tau) &= \frac{5}{2\sqrt{3}} \frac{\alpha \chi_e(\tau)}{b} \left\{ 1 - \chi_e(\tau) \left[\frac{8}{5\sqrt{3}} + \frac{3}{10} \text{sgn}(\dot{h}) \Xi_\zeta \right] \right. \\ &\quad \left. + \chi_e^2(\tau) \left[\frac{25}{8} + \frac{1}{12} \Xi_\kappa^2 + \frac{3\sqrt{3}}{5} \text{sgn}(\dot{h}) \Xi_\zeta \right] \right\}, \quad (54) \\ \mathbb{R}_{\text{flip}}(\tau) &= \frac{5}{2\sqrt{3}} \frac{\alpha \chi_e^3(\tau)}{b} \left[\frac{3}{8} - \frac{1}{12} \Xi_\kappa^2 + \frac{\sqrt{3}}{5} \text{sgn}(\dot{h}) \Xi_\zeta \right], \quad (55) \end{aligned}$$

which agrees with a calculation of Baier and Katkov for the spin-flip rates in a magnetic field for quantum parameter $\chi \ll 1$ [92]. Here again, $\chi_e(\tau)$ refers to the local value of the quantum efficiency parameter.

By adding the spin-flip and nonflip rates, we find the total rate

$$\begin{aligned} \mathbb{R} = \mathbb{R}_{\text{nonflip}} + \mathbb{R}_{\text{flip}} &= \frac{5}{2\sqrt{3}} \frac{\alpha \chi_e(\tau)}{b} \left\{ 1 - \chi_e(\tau) \left[\frac{8}{5\sqrt{3}} \right. \right. \\ &\quad \left. \left. + \frac{3}{10} \text{sgn}(\dot{h}) \Xi_\zeta \right] + \chi_e^2(\tau) \left[\frac{7}{2} + \frac{4\sqrt{3}}{5} \text{sgn}(\dot{h}) \Xi_\zeta \right] \right\}. \quad (56) \end{aligned}$$

By setting $\Xi_\zeta = 0$ this expression agrees with textbook results for photon emission rate of unpolarized electrons (see, e.g., Refs. [54,66]).

VI. SUMMARY AND CONCLUSION

In this paper we investigated in detail the polarization properties of electrons in the nonlinear Compton scattering process, when they are emitting a high-energy photon in an

interaction with a high-intensity laser pulse. Using the density matrix formalism allows to conveniently keep track of the polarization properties of all involved particles, and for a unified treatment of unpolarized, partly polarized, and completely polarized electrons. It is straightforward to calculate scattering probabilities and, the final electron polarization vector, or spin-flip rates from the density matrix.

We investigated numerically the scattering of high-energy electrons from short intense laser pulses. In the case of circular laser polarization the resulting electron polarization is almost completely within the scattering plane, i.e., the scattered electron beam will be radially polarized with polarization degrees up to 9% after emitting a single photon for $\chi_e < 10$. Since the electrons also lose energy during the photon emission, this could be an accessible experimental signature for the polarization aspect of quantum radiation reaction in electron laser collisions.

We derived the local constant crossed-field approximation (LCFA) of the polarization density matrix as a generalization of the known LCFA scattering rates. These results will be useful to include spin-dependent QED effects into (PIC) laser-plasma simulation codes. The density matrix description of the quantum scattering process matches conceptually with the use of macroparticles in PIC codes representing ensembles of electrons. With those codes, in turn, multiphoton emission effects can be studied for radiative spin polarization in high-intensity laser-matter interactions such as the electron beam conditioning in laser plasma accelerators. In addition, the impact of electron spin polarization on radiation reaction, QED cascade formation, and in the strong fields around magnetars could be investigated.

We have explicitly verified that the value of the polarization vector calculated using the LCFA approximation of the polarization density matrix agrees well with an exact QED calculation for $\xi \gtrsim 10$. Moreover, the semiclassical approximation of the LCFA expressions, $\chi_e \ll 1$, commonly used to calculate the equilibrium spin polarization of electrons in storage rings [8], deviates from the full LCFA and the exact QED results already for $\chi \lesssim 0.1$ and is therefore inadequate for making predictions for the spin polarization in future high-intensity laser experiments aiming to reach $\chi_e \sim 1$.

The calculations of the spin-dependent nonlinear Compton scattering in this paper are based on Volkov electrons, which contain the interaction with the background laser field to all orders, but do not contain radiative corrections. Therefore, Volkov electrons do not possess any anomalous magnetic moment $a_e = (g_e - 2)/2 = 0$. There are, however, small contributions to the spin-dependent scattering rates due to the anomalous magnetic moment $\propto a_e = O(10^{-3})$, which are not considered here [8]. These corrections might become important for other particles with larger anomalies. We also note that the anomalous moment itself becomes field dependent $a_e(\chi_e)$ due to the field dependence of the electron self-energy [93]. Detailed investigations of these small corrections to our results are left for future work.

ACKNOWLEDGMENTS

D.S. acknowledges valuable discussions with J. Gratus, T. Heinzl, A. Ilderton, B. King, and M. Korostelev, and support

from the Science and Technology Facilities Council, Grant No. ST/G008248/1. C.P.R. and D.D.S. acknowledge support from Engineering and Physical Sciences Grant No. EP/M018156/1.

A.G.R.T. acknowledges support from U. S. DOD under Grant No. W911NF-16-1-0044.

APPENDIX A: TRACES OVER THE DIRAC STRUCTURES

In this appendix we give some details on calculating the traces over the Dirac structures, and collect all relevant results. The Dirac algebra of the gamma matrices is defined by their anticommutator $\{\gamma^\mu, \gamma^\nu\} = 2g^{\mu\nu}$. In addition, we need, for the evaluation of the traces involving the spin four-vectors, the matrix $\gamma^5 = -\frac{i}{4!}\epsilon_{\mu\nu\alpha\beta}\gamma^\mu\gamma^\nu\gamma^\alpha\gamma^\beta$, which anticommutes with all γ^μ , $\{\gamma^5, \gamma^\mu\} = 0$, is Hermitian $(\gamma^5)^\dagger = \gamma^5$, and fulfills $\gamma^5\gamma^5 = 1$. The completely antisymmetric Levi-Civita tensor $\epsilon^{\mu\nu\alpha\beta}$ has components $\epsilon^{+-12} = -2$ in light-front coordinates. The Dirac adjoint $\bar{\Gamma}$ for any element Γ of the Dirac algebra is given by $\bar{\Gamma} = \gamma^0\Gamma^\dagger\gamma^0$.

The final electron polarization density matrix (35) depends on only the following four independent traces over the Dirac matrices. Expressions for these traces can be found in textbooks on quantum field theory, e.g., [60]. We only quote the traces involving γ^5 , which are less common. Only those traces with an even number of four or more γ^μ matrices in addition to γ^5 are nonzero. The relevant ones read as

$$\text{tr}_D[\gamma^\mu\gamma^\nu\gamma^\alpha\gamma^\beta\gamma^5] = -4i\epsilon^{\mu\nu\alpha\beta}, \quad (\text{A1})$$

$$\text{tr}_D[\gamma^\mu\gamma^\nu\gamma^\alpha\gamma^\beta\gamma^\sigma\gamma^\tau\gamma^5] = -4i[g^{\mu\nu}\epsilon^{\alpha\beta\sigma\tau} - g^{\mu\alpha}\epsilon^{\nu\beta\sigma\tau} + g^{\nu\alpha}\epsilon^{\mu\beta\sigma\tau} + g^{\beta\sigma}\epsilon^{\mu\nu\alpha\tau} - g^{\beta\tau}\epsilon^{\mu\nu\alpha\sigma} + g^{\sigma\tau}\epsilon^{\mu\nu\alpha\beta}]. \quad (\text{A2})$$

By using \mathcal{J}^μ given in Eq. (7) the relevant Dirac traces are given by

$$\text{UP} \equiv \frac{1}{4}\text{tr}_D[(\not{p}' + m)\mathcal{J}^\mu(\phi)(\not{p} + m)\bar{\mathcal{J}}_\mu(\phi')] = 2m^2 + m^2\xi^2 g(u)[h(\phi') - h(\phi)]^2, \quad (\text{A3})$$

$$\text{IP}(S) \equiv \frac{1}{4}\text{tr}_D[(\not{p}' + m)\mathcal{J}^\mu(\phi)(\not{p} + m)\gamma^5\mathcal{J}_\mu(\phi')] = \frac{2im^2\xi}{(k.p)}[h(\phi') - h(\phi)]\left\{(p' \cdot \tilde{f} \cdot S)\left[1 + \frac{u}{2}\right] - (p \cdot \tilde{f} \cdot S)\right\}, \quad (\text{A4})$$

$$\text{FP}(S') \equiv \frac{1}{4}\text{tr}_D[(\not{p}' + m)\gamma^5\mathcal{J}'^\mu(\phi)(\not{p} + m)\bar{\mathcal{J}}_\mu(\phi')] = \frac{2im^2\xi}{(k.p)}[h(\phi') - h(\phi)]\left\{(p' \cdot \tilde{f} \cdot S')[1 + u] - (p \cdot \tilde{f} \cdot S')\left[1 + \frac{u}{2}\right]\right\}, \quad (\text{A5})$$

$$\begin{aligned} \text{PC}(S', S) &\equiv \frac{1}{4}\text{tr}_D[(\not{p}' + m)\gamma^5\mathcal{J}'^\mu(\phi)(\not{p} + m)\gamma^5\mathcal{J}_\mu(\phi')] = -2m^2(S \cdot S') + m^4\xi^2 \frac{(S.k)(S'.k)}{(k.p)^2} \\ &\times \{(1+u)[h(\phi') - h(\phi)]^2 - u^2 h(\phi')h(\phi)\} - m^3\xi u [h(\phi') + h(\phi)] \frac{(S.f.S')}{(k.p)} - m^2\xi^2 \frac{1+u}{(k.p)^2} [h(\phi') - h(\phi)]^2 \\ &\times \{(p.p')(S.k)(S'.k) + (S.S')(p.k)(p'.k) - (p.S')(p'.k)(S.k) - (S.p')(p.k)(S'.k)\}, \end{aligned} \quad (\text{A6})$$

where UP stands for *unpolarized* because the corresponding expression is independent of the polarization of the electrons. On the contrary, IP (FP) refers to trace expressions which depend on the *initial (final) electron polarization*. The corresponding expressions depend on the spacelike spin vector S^μ and S'^μ , with $S \cdot S = -1$, respectively. We note here that we could choose *any* valid spacelike unit vector that fulfils $S \cdot p = 0$ ($S' \cdot p' = 0$). However, evaluating the scalar products in IP/FP becomes particularly simple when we use the physical basis introduced in Sec. II C (for details of these calculations, see Appendix B). Finally, the term PC describes the *polarization correlation* between the initial and final electrons. We note that additional traces need to be considered when taking into account also the polarization of the emitted photons as well.

Additional definitions used in the above expressions are $u = (k.k')/(k.p') = t/(1-t)$, $t = (k.k')/(k.p)$, and

$$g = 1 + \frac{u^2}{2(1+u)} = 1 + \frac{t^2}{2(1-t)}. \quad (\text{A7})$$

Moreover, h is the shape function of the linearly polarized laser vector potential $A^\mu = m\xi\epsilon^\mu h(\phi)$ with ϵ^μ being the polarization vector, $f^{\mu\nu} = k^\mu\epsilon^\nu - k^\nu\epsilon^\mu$, $\tilde{f}^{\mu\nu} = \frac{1}{2}\epsilon^{\mu\nu\alpha\beta}f_{\alpha\beta}$, and $(S.f.S') \equiv S_\alpha f^{\alpha\beta} S'_\beta$.

APPENDIX B: DETAILS ON THE TRANSVERSE MOMENTUM INTEGRALS

Here, we collect relations needed for the Gaussian integrals over the transverse photon momentum of the polarization

density matrix (35). In [88] these integrals were explicitly performed to derive analytic expressions for the unpolarized total nonlinear Compton probability. Here, these results are generalized by including also the electron spin polarization.

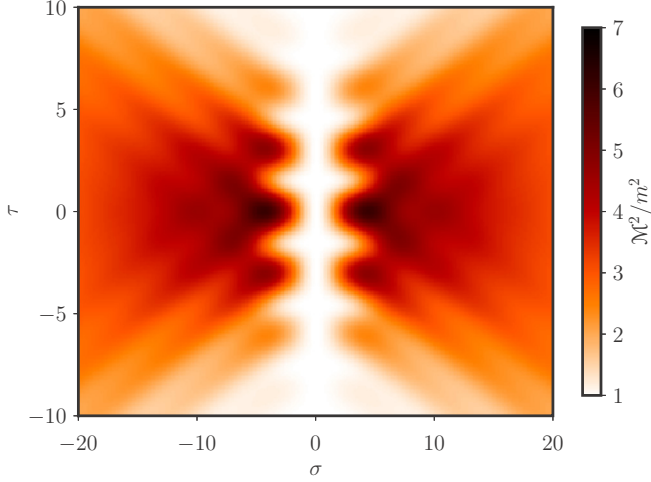


FIG. 7. Kibble's mass \mathcal{M}^2 for $\xi = 3$. It approaches $\mathcal{M}^2 \rightarrow m^2$ for small values of σ .

1. Exponential part

First, we note that the term in the exponent of (35) can be rewritten as follows:

$$\frac{k' \cdot \langle \pi \rangle}{k \cdot p'} = \frac{\xi t}{2m^2 \chi_e (1-t)} \left(\mathcal{M}^2 + \frac{[\mathbf{k}'_{\perp} \cdot \boldsymbol{\varepsilon} - t(\boldsymbol{\pi}_{\perp} \cdot \boldsymbol{\varepsilon})]^2}{t^2} + \frac{[\mathbf{k}'_{\perp} \cdot \boldsymbol{\beta} - t(\boldsymbol{\pi}_{\perp} \cdot \boldsymbol{\beta})]^2}{t^2} \right) \quad (\text{B1})$$

with Kibble's effective mass [94–96] that appears in the gauge-invariant part of the Volkov propagator and in the Wigner function [97]:

$$\mathcal{M}^2 = m^2 + \langle \boldsymbol{\pi}_{\perp}^2 \rangle - \langle \boldsymbol{\pi}_{\perp} \rangle^2 = m^2(1 + \xi^2 \langle h^2 \rangle - \xi^2 \langle h \rangle^2). \quad (\text{B2})$$

The Kibble mass is a function of the variance of the laser vector potential (with regard to the moving average over an phase interval of length σ around τ) and depends on both σ and τ . Its dependence on those variables is plotted in Fig. 7 for $\xi = 3$ for a pulse shape of $h = \sin \phi \cos^2(\frac{\pi \phi}{8\pi}) \Theta(4\pi - |\phi|)$. We see in Fig. 7 that $\mathcal{M}^2 \rightarrow m^2$ for $\sigma \rightarrow 0$. Only for an infinitely long monochromatic wave, $h = 1$, the Kibble mass approaches the usual intensity-dependent effective mass $\mathcal{M}^2 \rightarrow m_*^2 = m^2(1 + \xi^2/2)$ for $\sigma \rightarrow \infty$, and it goes to zero for finite pulses [95].

By using Eq. (B1), we see that the transverse momentum integral over $d^2 \mathbf{k}'_{\perp}$ appearing in (35) is Gaussian, with the value

$$\mathcal{G}_0 \equiv \int_{\mathbb{R}^2} d^2 \mathbf{k}'_{\perp} e^{i\sigma \frac{k' \cdot \langle \pi \rangle}{k \cdot p'}} = \frac{2\pi i}{\sigma + i0^+} \frac{m^2 \chi_e}{\xi} t(1-t) e^{i\sigma \frac{\xi \mathcal{M}^2}{2\chi_e m^2} \frac{t}{1-t}}, \quad (\text{B3})$$

where the infinitesimal imaginary part added to σ ensures the convergence of the integral. For unpolarized electrons this is the only structure that appears in the scattering probability [88], which gives immediately that

$$\int d^2 \mathbf{k}'_{\perp} e^{i\sigma \frac{k' \cdot \langle \pi \rangle}{k \cdot p'}} \text{UP} = \mathcal{G}_0 \text{UP} \quad (\text{B4})$$

because UP does not depend on \mathbf{k}'_{\perp} .

However, when we take into account the electron polarization additional terms occur, in which $k' \cdot \boldsymbol{\beta} = -\mathbf{k}'_{\perp} \cdot \boldsymbol{\beta}_{\perp}$ and $k' \cdot \boldsymbol{\varepsilon} = -\mathbf{k}'_{\perp} \cdot \boldsymbol{\varepsilon}_{\perp}$ stand in the preexponential under the integral. The corresponding transverse momentum integrals

$$\mathcal{G}_{\varepsilon} \equiv \int d^2 \mathbf{k}'_{\perp} (k' \cdot \boldsymbol{\varepsilon}) e^{i\sigma \frac{k' \cdot \langle \pi \rangle}{k \cdot p'}} = t[(p \cdot \boldsymbol{\varepsilon}) + m\xi \langle h \rangle] \mathcal{G}_0, \quad (\text{B5})$$

$$\mathcal{G}_{\beta} \equiv \int d^2 \mathbf{k}'_{\perp} (k' \cdot \boldsymbol{\beta}) e^{i\sigma \frac{k' \cdot \langle \pi \rangle}{k \cdot p'}} = t(p \cdot \boldsymbol{\beta}) \mathcal{G}_0 \quad (\text{B6})$$

are proportional to \mathcal{G}_0 .

2. Initial polarized

The initial polarized traces appear only in the diagonal elements of the polarization density matrix (35). At first we evaluate the IP(s) trace, Eq. (A4), for the three basis vectors $\{\zeta, \eta, \kappa\}$ introduced in Sec. IIC. We obtain

$$\text{IP}(\zeta) = im^2 \xi t \sigma \langle \dot{h} \rangle, \quad (\text{B7})$$

$$\text{IP}(\eta) = 0, \quad (\text{B8})$$

$$\text{IP}(\kappa) = im^2 \xi \sigma \langle \dot{h} \rangle \frac{2-t}{1-t} \{t(p\beta) - (k'\beta)\}. \quad (\text{B9})$$

Thus, by expanding the initial electron polarization vector in the physical spin basis we find $\text{IP}(\Xi) = \Xi_{\zeta} \text{IP}(\zeta) + \Xi_{\kappa} \text{IP}(\kappa)$.

Upon performing the transverse momentum integral

$$\int d^2 \mathbf{k}'_{\perp} e^{i\sigma \frac{k' \cdot \langle \pi \rangle}{k \cdot p'}} \text{IP}(\Xi) = im^2 \xi t \sigma \langle \dot{h} \rangle \mathcal{G}_0 \Xi_{\zeta}, \quad (\text{B10})$$

where we used that

$$\int d^2 \mathbf{k}'_{\perp} e^{i\sigma \frac{k' \cdot \langle \pi \rangle}{k \cdot p'}} \text{IP}(\kappa) = 0 \quad (\text{B11})$$

because of the relation between (B3) and (B6).

3. Final polarized

The final polarized traces appear in the diagonal $[\text{FP}(\zeta')]$ and off-diagonal $[\text{FP}(\kappa'), \text{FP}(\eta')]$ elements of the final electron polarization density matrix, with

$$\text{FP}(\zeta') = im^2 \xi u \sigma \langle \dot{h} \rangle, \quad (\text{B12})$$

$$\text{FP}(\eta') = 0, \quad (\text{B13})$$

$$\text{FP}(\kappa') = im^2 \xi \sigma \langle \dot{h} \rangle \frac{2-t}{1-t} \{t(p\beta) - (k'\beta)\}. \quad (\text{B14})$$

The diagonal term containing $\text{FP}(\zeta')$ can be easily integrated because it is independent of \mathbf{k}'_{\perp} , yielding

$$\int d^2 \mathbf{k}'_{\perp} e^{i\sigma \frac{k' \cdot \langle \pi \rangle}{k \cdot p'}} \text{FP}(\zeta') = \text{FP}(\zeta') \mathcal{G}_0 = im^2 \xi u \sigma \langle \dot{h} \rangle \mathcal{G}_0, \quad (\text{B15})$$

and the off-diagonal terms integrate to zero,

$$\int d^2 \mathbf{k}'_{\perp} e^{i\sigma \frac{k' \cdot \langle \pi \rangle}{k \cdot p'}} \text{FP}(\kappa') = 0 \quad (\text{B16})$$

due to the relation between (B3) and (B6).

4. Polarization correlation

Diagonal terms. By evaluating the expressions in (A6) for $s' = \zeta'$ and $s \in \{\zeta, \eta, \kappa\}$ we easily establish that $\text{PC}(\zeta', \eta) = 0$, and therefore

$$\text{PC}(\zeta', \Xi) = \Xi_\zeta \text{PC}(\zeta', \zeta) + \Xi_\kappa \text{PC}(\zeta', \kappa), \quad (\text{B17})$$

with

$$\text{PC}(\zeta', \zeta) = 2m^2 + m^2 \xi^2 \sigma^2 \langle \dot{h} \rangle^2, \quad (\text{B18})$$

$$\text{PC}(\zeta', \kappa) = -2m^2(1+u)\{t(p \cdot \beta) - (k' \cdot \beta)\}. \quad (\text{B19})$$

By using the same arguments as above we obtain that

$$\int d^2 \mathbf{k}'_\perp e^{i\sigma \frac{k' \cdot (\pi)}{k \cdot p'}} \text{PC}(\zeta', \Xi) = \mathcal{G}_0 \Xi_\zeta \text{PC}(\zeta', \zeta), \quad (\text{B20})$$

i.e., only the components of the initial electron polarization vector along ζ (i.e., along the magnetic field in the rest frame of the initial electron) contribute to the diagonal elements of the polarization density matrix.

Off-diagonal terms. In the lower left element we have the trace (the upper right element is just the complex conjugate of that)

$$\begin{aligned} \text{PC}(\kappa' + i\eta', \Xi) &= \Xi_\zeta \text{PC}(\kappa', \zeta) + \Xi_\eta \text{PC}(\kappa' + i\eta', \eta) \\ &\quad + \Xi_\kappa \text{PC}(\kappa' + i\eta', \kappa) \end{aligned} \quad (\text{B21})$$

with

$$\text{PC}(\eta', \zeta) = 0,$$

$$\text{PC}(\kappa', \zeta) = 2m^2 \{t(p \cdot \beta) - (k' \cdot \beta)\} \xrightarrow{\int d^2 \mathbf{k}'_\perp} 0,$$

$$\text{PC}(\eta', \eta) = 2m^2 + m^2 \xi^2 \sigma^2 \langle \dot{h} \rangle^2,$$

$$\text{PC}(\kappa', \eta) = 2m \left\{ \frac{(p \cdot f \cdot p')}{(k \cdot p)} + \frac{m\xi}{2} t [h(\phi') + h(\phi)] \right\},$$

$$\begin{aligned} \text{PC}(\eta', \kappa) &= -2m(1+u) \left\{ \frac{(p \cdot f \cdot p')}{(k \cdot p)} \right. \\ &\quad \left. + \frac{m\xi}{2} t [h(\phi') + h(\phi)] \right\}, \end{aligned}$$

$$\text{PC}(\kappa', \kappa) = 4m^2 g - 2m^2 + m^2 \xi^2 g \sigma^2 \langle \dot{h} \rangle^2.$$

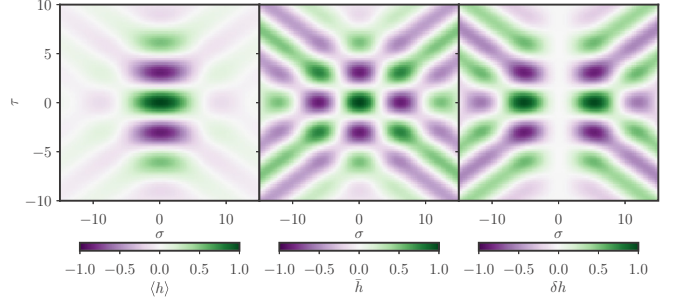


FIG. 8. The moving average $\langle h \rangle$, the arithmetic average \bar{h} , and their difference δh .

The two traces $\text{PC}(\eta', \eta)$ and $\text{PC}(\kappa', \kappa)$ are independent of \mathbf{k}'_\perp and their transverse momentum integral reduces to the multiplicative factor \mathcal{G}_0 . Now, we can evaluate the nontrivial transverse momentum integrals

$$\int d^2 \mathbf{k}'_\perp e^{i\sigma \frac{k' \cdot (\pi)}{k \cdot p'}} \text{PC}(\eta', \kappa) = 2m^2 \xi \frac{t}{1-t} \mathcal{G}_0 \delta h, \quad (\text{B22})$$

$$\int d^2 \mathbf{k}'_\perp e^{i\sigma \frac{k' \cdot (\pi)}{k \cdot p'}} \text{PC}(\kappa', \eta) = -2m^2 \xi t \mathcal{G}_0 \delta h, \quad (\text{B23})$$

which do not vanish identically and contain new structures. They are proportional to $\delta h = \langle h \rangle - \bar{h}$, the difference of the moving average $\langle h \rangle$ and the arithmetic average $\bar{h} = \frac{h(\phi') + h(\phi)}{2}$ of the laser vector potential shape function h between the two phase points ϕ and ϕ' . We can therefore assume that this difference vanishes when the laser field can be considered as constant. But, in general this could be a source of physics beyond the constant crossed-field approximation.

Let us make this a bit more explicit: Expanding δh in powers of $\sigma = \phi' - \phi$ around the midpoint $\tau = (\phi' + \phi)/2$ yields, to lowest order, $\delta h \simeq -\frac{\sigma^2}{12} \ddot{h}(\tau)$. This shows that $\delta h = 0$ for a constant crossed field because $\dot{h} = \text{const}$, and \ddot{h} and all higher derivatives vanish. The various averages are plotted in Fig. 8 as a function of σ and τ , showing that indeed $\delta h \approx 0$ for $\sigma \ll 1$.

Putting all the results from this appendix together yields Eq. (38) for the transverse momentum integrated final electron polarization density matrix.

-
- [1] C. Patrignani and Others, The review of particle physics, *Chin. Phys. C* **40**, 100001 (2016).
 - [2] John David Jackson, *Klassische Elektrodynamik*, 2nd ed. (Walter de Gruyter, Berlin, 1983).
 - [3] M. Anselmino, A. Efremov, and E. Leader, The theory and phenomenology of polarized deep inelastic scattering, *Phys. Rep.* **261**, 1 (1995).
 - [4] Steven D. Bass, The Proton Spin Puzzle: Where Are We Today? *Mod. Phys. Lett. A* **24**, 1087 (2009).
 - [5] C. Y. Prescott, W. B. Atwood, R. L. A. Cottrell, H. DeStaebler, Edward L. Garwin, A. Gonidec, R. H. Miller, L. S. Rochester, T. Sato, D. J. Sherden, C. K. Sinclair, S. Stein, R. E. Taylor, J. E. Clendenin, V. W. Hughes, N. Sasao, K. P. Schüller, M. G. Borghini, K. Lübelmeyer, and W. Jentschke, Parity non-conservation in inelastic electron scattering, *Phys. Lett. B* **77**, 347 (1978).
 - [6] L. N. Labzowsky, A. V. Nefiodov, G. Plunien, G. Soff, R. Marrus, and D. Liesen, Parity-violation effect in heliumlike gadolinium and europium, *Phys. Rev. A* **63**, 054105 (2001).
 - [7] A. Vauth and J. List, Beam polarization at the ilc: Physics case and realization, *Int. J. Mod. Phys. Conf. Ser.* **40**, 1660003 (2016).
 - [8] S. R. Mane, Yu. M. Shatunov, and K. Yokoya, Spin-polarized charged particle beams in high-energy accelerators, *Rep. Prog. Phys.* **68**, 1997 (2005).
 - [9] A. V. Subashiev, Yu. A. Mamaev, Yu. P. Yashin, and J. E. Clendenin, Spin polarized electrons: Generation and applications, *Phys. Low-Dim. Struct.* **1**, 1 (1999).

- [10] Yu. A. Mamaev, L. G. Gerchikov, Yu. P. Yashin, D. A. Vasiliev, V. V. Kuzmichev, V. M. Ustinov, A. E. Zhukov, V. S. Mikhlin, and A. P. Vasiliev, Optimized photocathode for spin-polarized electron sources, *Appl. Phys. Lett.* **93**, 081114 (2008).
- [11] A. A. Sokolov and I. M. Ternov, *Synchrotron Radiation* (Akademie Verlag, Berlin, 1968).
- [12] I. M. Ternov, Synchrotron radiation, *Phys. Usp.* **38**, 409 (1995).
- [13] E. Esarey, C. B. Schroeder, and W. P. Leemans, Physics of laser-driven plasma-based electron accelerators, *Rev. Mod. Phys.* **81**, 1229 (2009).
- [14] J. Vieira, C.-K. Huang, W. B. Mori, and L. O. Silva, Polarized beam conditioning in plasma based acceleration, *Phys. Rev. Spec. Top.—Accel. Beams* **14**, 071303 (2011).
- [15] D. Del Sorbo, D. Seipt, T. G. Blackburn, A. G. R. Thomas, C. D. Murphy, J. G. Kirk, and C. P. Ridgers, Spin polarization of electrons by ultraintense lasers, *Phys. Rev. A* **96**, 043407 (2017).
- [16] Dario Del Sorbo, Daniel Seipt, Alexander G. R. Thomas, and C. P. Ridgers, Electron spin polarization in realistic trajectories around the magnetic node of two counter-propagating, circularly polarized, ultra-intense lasers, *Plasma Phys. Controlled Fusion* **60**, 064003 (2018).
- [17] J. M. Cole, K. T. Behm, E. Gerstmayr, T. G. Blackburn, J. C. Wood, C. D. Baird, M. J. Duff, C. Harvey, A. Ilderton, A. S. Joglekar, K. Krushelnick, S. Kuschel, M. Marklund, P. McKenna, C. D. Murphy, K. Poder, C. P. Ridgers, G. M. Samarin, G. Sarri, D. R. Symes *et al.*, Experimental Evidence of Radiation Reaction in the Collision of a High-Intensity Laser Pulse with a Laser-Wakefield Accelerated Electron Beam, *Phys. Rev. X* **8**, 011020 (2018).
- [18] K. Poder, M. Tamburini, G. Sarri, A. Di Piazza, S. Kuschel, C. D. Baird, K. Behm, S. Bohlen, J. M. Cole, M. Duff, E. Gerstmayr, C. H. Keitel, K. Krushelnick, S. P. D. Mangles, P. McKenna, C. D. Murphy, Z. Najmudin, C. P. Ridgers, G. M. Samarin, D. Symes *et al.*, Evidence of Strong Radiation Reaction in the Field of an Ultra-Intense Laser, *Phys. Rev. X* **8**, 031004 (2018).
- [19] K. Kirsebom, U. Mikkelsen, E. Uggerhøj, K. Elsener, S. Ballestrero, P. Sona, and Z. Z. Vilakazi, First Measurements of the Unique Influence of Spin on the Energy Loss of Ultrarelativistic Electrons in Strong Electromagnetic Fields, *Phys. Rev. Lett.* **87**, 054801 (2001).
- [20] P. Panek, J. Z. Kamiński, and F. Ehlotzky, Laser-induced Compton scattering at relativistically high radiation powers, *Phys. Rev. A* **65**, 022712 (2002).
- [21] C. K. Dumlu and G. V. Dunne, Interference effects in Schwinger vacuum pair production for time-dependent laser pulses, *Phys. Rev. D* **83**, 065028 (2011).
- [22] M. Boca, V. Dinu, and V. Florescu, Spin effects in nonlinear Compton scattering in a plane-wave laser pulse, *Nucl. Instruments Methods Phys. Res., Sect. B* **279**, 12 (2012).
- [23] M. J. A. Jansen, J. Z. Kamiński, K. Krajewska, and C. Müller, Strong-field Breit-Wheeler pair production in short laser pulses: Relevance of spin effects, *Phys. Rev. D* **94**, 013010 (2016).
- [24] V. G. Bagrov, N. I. Fedosov, G. F. Kopytov, S. S. Okszyan, and V. B. Tlyachev, Radiational self-polarization of electrons moving in the electromagnetic plane-wave field, *Nuovo Cimento B Ser. 11* **103**, 549 (1989).
- [25] E. Bol'shedvorsky, S. Polityko, and A. Misaki, Spin of scattered electrons in the nonlinear Compton effect, *Prog. Theor. Phys.* **104**, 769 (2000).
- [26] E. M. Bolshedvorsky and S. I. Polityko, Polarization of the final electron in the field of an intense electromagnetic wave, *Russ. Phys. J.* **43**, 913 (2000).
- [27] D. Yu. Ivanov, G. L. Kotkin, and V. G. Serbo, Complete description of polarization effects in emission of a photon by an electron in the field of a strong laser wave, *Eur. Phys. J. C* **36**, 127 (2004).
- [28] D. V. Karlovets, Radiative polarization of electrons in a strong laser wave, *Phys. Rev. A* **84**, 062116 (2011).
- [29] K. Krajewska and J. Z. Kamiński, Spin effects in nonlinear Compton scattering in ultrashort linearly-polarized laser pulses, *Laser Part. Beams* **31**, 503 (2013).
- [30] K. Krajewska and J. Z. Kamiński, Frequency scaling law for nonlinear Compton and Thomson scattering: Relevance of spin and polarization effects, *Phys. Rev. A* **90**, 052117 (2014).
- [31] B. King, N. Elkina, and H. Ruhl, Photon polarization in electron-seeded pair-creation cascades, *Phys. Rev. A* **87**, 042117 (2013).
- [32] B. King, Double Compton scattering in a constant crossed field, *Phys. Rev. A* **91**, 033415 (2015).
- [33] S. Meuren and A. Di Piazza, Quantum Electron Self-Interaction in a Strong Laser Field, *Phys. Rev. Lett.* **107**, 260401 (2011).
- [34] S. Ahrens, H. Bauke, C. H. Keitel, and C. Müller, Spin Dynamics in the Kapitza-Dirac Effect, *Phys. Rev. Lett.* **109**, 043601 (2012).
- [35] I. Barth and O. Smirnova, Spin-polarized electrons produced by strong-field ionization, *Phys. Rev. A* **88**, 013401 (2013).
- [36] M. Klaiber and K. Z. Hatsagortsyan, Spin-asymmetric laser-driven relativistic tunneling from p states, *Phys. Rev. A* **90**, 063416 (2014).
- [37] D. Zille, D. Seipt, M. Möller, S. Fritzsche, S. Gräfe, C. Müller, and G. G. Paulus, Spin-dependent rescattering in strong-field ionization of helium, *J. Phys. B: At., Mol. Opt. Phys.* **50**, 065001 (2017).
- [38] D. Zille, D. Seipt, M. Möller, S. Fritzsche, G. G. Paulus, and D. B. Milošević, Spin-dependent quantum theory of high-order above-threshold ionization, *Phys. Rev. A* **95**, 063408 (2017).
- [39] M. M. Dellweg and C. Müller, Controlling electron spin dynamics in bichromatic Kapitza-Dirac scattering by the laser field polarization, *Phys. Rev. A* **95**, 042124 (2017).
- [40] A. I. Nikishov and V. I. Ritus, Quantum processes in the field of a plane electromagnetic wave and in a constant field. I, *Zh. Eksp. Teor. Fiz.* **46**, 776 (1964) [*Sov. Phys. JETP* **19**, 529 (1964)].
- [41] A. I. Nikishov and V. I. Ritus, Quantum processes in the field of a plane electromagnetic wave and in a constant field, *Zh. Eksp. Teor. Fiz.* **46**, 1768 (1964) [*Sov. Phys. JETP* **19**, 1191 (1964)].
- [42] I. I. Goldman, Intensity effects in Compton scattering, *Phys. Lett.* **8**, 103 (1964).
- [43] L. S. Brown and T. W. B. Kibble, Interaction of intense laser beams with electrons, *Phys. Rev.* **133**, A705 (1964).
- [44] A. I. Nikishov and V. I. Ritus, Nonlinear effects in Compton scattering and pair production owing to absorption of several photons, *Zh. Eksp. Teor. Fiz.* **47**, 1130 (1964) [*Sov. Phys. JETP* **20**, 757 (1965)].
- [45] N. B. Narozhnyi, A. I. Nikishov, and V. I. Ritus, Quantum processes in the field of a circularly polarized electromagnetic wave, *Zh. Eksp. Teor. Fiz.* **47**, 930 (1964) [*Sov. Phys. JETP* **20**, 622 (1965)].
- [46] D. Seipt and B. Kämpfer, Non-linear Compton scattering of ultrashort and intense laser pulses, *Phys. Rev. A* **83**, 022101 (2011).

- [47] D. M. Wolkow, Über eine Klasse von Lösungen der Diracschen Gleichung, *Z. Phys.* **94**, 250 (1935).
- [48] E. Raicher and S. Eliezer, Analytical solutions of the Dirac and the Klein-Gordon equations in plasma induced by high-intensity laser, *Phys. Rev. A* **88**, 022113 (2013).
- [49] B. King and H. Hu, Classical and quantum dynamics of a charged scalar particle in a background of two counterpropagating plane waves, *Phys. Rev. D* **94**, 125010 (2016).
- [50] T. Heinzl, A. Ilderton, and B. King, Classical and quantum particle dynamics in univariate background fields, *Phys. Rev. D* **94**, 065039 (2016).
- [51] A. Ilderton and G. Torgrimsson, Scattering in plane-wave backgrounds: Infrared effects and pole structure, *Phys. Rev. D* **87**, 085040 (2013).
- [52] V. Berestetskii, E. Lifshitz, and L. Pitaevskii, *Quantum Electrodynamics*, Course of Theoretical Physics, Vol. 4 (Butterworth, Washington, DC, 1982).
- [53] H. Mitter, Quantum Electrodynamics in Laser Fields, *Acta Phys. Austriaca, Suppl.* **XIV**, 397 (1975).
- [54] V. I. Ritus, Quantum effects of the interaction of elementary particles with an intense electromagnetic field, *J. Sov. Laser Res.* **6**, 497 (1985).
- [55] C. Harvey, T. Heinzl, and A. Ilderton, Signatures of high-intensity Compton scattering, *Phys. Rev. A* **79**, 063407 (2009).
- [56] D. Seipt, V. Kharin, S. Rykovanov, A. Surzhykov, and S. Fritzsche, Analytical results for nonlinear Compton scattering in short intense laser pulses, *J. Plasma Phys.* **82**, 655820203 (2016).
- [57] D. M. Fradkin and R. H. Good, Electron polarization operators, *Rev. Mod. Phys.* **33**, 343 (1961).
- [58] H. Bauke, S. Ahrens, C. H. Keitel, and R. Grobe, Electron-spin dynamics induced by photon spins, *New J. Phys.* **16**, 103028 (2014).
- [59] K. Y. Bliokh, M. R. Dennis, and F. Nori, Position, spin, and orbital angular momentum of a relativistic electron, *Phys. Rev. A* **96**, 023622 (2017).
- [60] C. Itzykson and J.-B. Zuber, *Quantum Field Theory* (McGraw-Hill, New York, 1980).
- [61] C. Lorcé, New explicit expressions for Dirac bilinears, *Phys. Rev. D* **97**, 016005 (2018).
- [62] V. Bargmann, L. Michel, and V. L. Telegdi, Precession of the Polarization of Particles Moving in a Homogeneous Electromagnetic Field, *Phys. Rev. Lett.* **2**, 435 (1959).
- [63] H. Spohn, Semiclassical limit of the Dirac equation and spin precession, *Ann. Phys. (NY)* **282**, 420 (2000).
- [64] S. S. Bulanov, C. B. Schroeder, E. Esarey, and W. P. Leemans, Electromagnetic cascade in high-energy electron, positron, and photon interactions with intense laser pulses, *Phys. Rev. A* **87**, 062110 (2013).
- [65] K. Blum, *Density Matrix Theory and Applications*, 3rd ed., Springer Series on Atomic, Optical, and Plasma Physics, Vol. 64 (Springer, Berlin, 2012).
- [66] V. N. Baier, V. M. Katkov, and V. M. Strakhovenko, *Electromagnetic Processes at High Energies in Oriented Single Crystals* (World Scientific, Singapore, 1998).
- [67] V. V. Balashov, A. N. Grum-Grzhimailo, and N. M. Kabachnik, *Polarization and Correlation Phenomena in Atomic Collisions* (Springer, Berlin, 2000).
- [68] A. Surzhykov, S. Fritzsche, and T. Stöhlker, Effects of the target polarization on the diagnostics of spin-polarized heavy ions, *Radiat. Phys. Chem.* **76**, 392 (2007).
- [69] E. Lötstedt and U. D. Jentschura, Nonperturbative Treatment of Double Compton Backscattering in Intense Laser Fields, *Phys. Rev. Lett.* **103**, 110404 (2009).
- [70] T. Kämpfer, I. Uschmann, Z. W. Wu, A. Surzhykov, S. Fritzsche, E. Förster, and G. G. Paulus, Linear polarization of the characteristic x-ray lines following inner-shell photoionization of tungsten, *Phys. Rev. A* **93**, 033409 (2016).
- [71] A. A. Peshkov, D. Seipt, A. Surzhykov, and S. Fritzsche, Photoexcitation of atoms by Laguerre-Gaussian beams, *Phys. Rev. A* **96**, 023407 (2017).
- [72] S. Stock, A. Surzhykov, S. Fritzsche, and D. Seipt, Compton scattering of twisted light: Angular distribution and polarization of scattered photons, *Phys. Rev. A* **92**, 013401 (2015).
- [73] A. Angioi, F. Mackenroth, and A. Di Piazza, Nonlinear single Compton scattering of an electron wave packet, *Phys. Rev. A* **93**, 052102 (2016).
- [74] A. G. R. Thomas, Algorithm for calculating spectral intensity due to charged particles in arbitrary motion, *Phys. Rev. Spec. Top.—Accel. Beams* **13**, 020702 (2010).
- [75] S. Ahrens and C.-P. Sun, Spin in Compton scattering with pronounced polarization dynamics, *Phys. Rev. A* **96**, 063407 (2017).
- [76] E. Esarey, S. K. Ride, and P. Sprangle, Nonlinear Thomson scattering of intense laser pulses from beams and plasmas, *Phys. Rev. E* **48**, 3003 (1993).
- [77] G. L. Kotkin, V. G. Serbo, and V. I. Telnov, Electron (positron) beam polarization by Compton scattering on circularly polarized laser photons, *Phys. Rev. Spec. Top.—Accel. Beams* **6**, 011001 (2003).
- [78] D. Seipt and B. Kämpfer, Asymmetries of azimuthal photon distributions in nonlinear Compton scattering in ultrashort intense laser pulses, *Phys. Rev. A* **88**, 012127 (2013).
- [79] A. I. Titov, B. Kämpfer, A. Hosaka, T. Nousch, and D. Seipt, Determination of the carrier envelope phase for short, circularly polarized laser pulses, *Phys. Rev. D* **93**, 045010 (2016).
- [80] D. Seipt and B. Kämpfer, Two-photon Compton process in pulsed intense laser fields, *Phys. Rev. D* **85**, 101701 (2012).
- [81] A. Ilderton and G. Torgrimsson, Radiation reaction from QED: Lightfront perturbation theory in a plane wave background, *Phys. Rev. D* **88**, 025021 (2013).
- [82] V. Dinu, C. Harvey, A. Ilderton, M. Marklund, and G. Torgrimsson, Quantum Radiation Reaction: From Interference to Incoherence, *Phys. Rev. Lett.* **116**, 044801 (2016).
- [83] C. P. Ridgers, J. G. Kirk, R. Ducloux, T. G. Blackburn, C. S. Brady, K. Bennett, T. D. Arber, and A. R. Bell, Modelling gamma-ray photon emission and pair production in high-intensity laser-matter interactions, *J. Comput. Phys.* **260**, 273 (2014).
- [84] A. Gonoskov, S. Bastrakov, E. Efimenko, A. Ilderton, M. Marklund, I. Meyerov, A. Muraviev, A. Sergeev, I. Surmin, and E. Wallin, Extended particle-in-cell schemes for physics in ultrastrong laser fields: Review and developments, *Phys. Rev. E* **92**, 023305 (2015).

- [85] D. G. Green and C. N. Harvey, SIMLA: Simulating particle dynamics in intense laser and other electromagnetic fields via classical and quantum electrodynamics, *Comput. Phys. Commun.* **192**, 313 (2015).
- [86] C. N. Harvey, A. Ilderton, and B. King, Testing numerical implementations of strong-field electrodynamics, *Phys. Rev. A* **91**, 013822 (2015).
- [87] T. G. Blackburn, D. Seipt, S. S. Bulanov, and M. Marklund, Benchmarking semiclassical approaches to strong-field QED: nonlinear Compton scattering in intense laser pulses, *Phys. Plasmas* **25**, 083108 (2018).
- [88] Victor Dinu, Exact final-state integrals for strong-field QED, *Phys. Rev. A* **87**, 052101 (2013).
- [89] A. Di Piazza, M. Tamburini, S. Meuren, and C. H. Keitel, Implementing nonlinear Compton scattering beyond the local constant field approximation, *Phys. Rev. A* **98**, 012134 (2018).
- [90] N. V. Elkina, A. M. Fedotov, I. Yu. Kostyukov, M. V. Legkov, N. B. Narozhny, E. N. Nerush, and H. Ruhl, QED cascades induced by circularly polarized laser fields, *Phys. Rev. Spec. Top.—Accel. Beams* **14**, 054401 (2011).
- [91] D. B. Milošević, G. G. Paulus, D. Bauer, and W. Becker, Above-threshold ionization by few-cycle pulses, *J. Phys. B: At., Mol. Opt. Phys.* **39**, R203 (2006).
- [92] V. N. Baier and V. M. Katkov, Radiative Polarization of Electrons in a Magnetic Field, *Zh. Eksp. Teor. Fiz.* **52**, 1422 (1967) [*Sov. Phys. JETP* **25**, 944 (1967)].
- [93] V. I. Ritus, Radiative corrections in quantum electrodynamics with intense field and their analytical properties, *Ann. Phys. (NY)* **69**, 555 (1972).
- [94] T. W. B. Kibble, A. Salam, and J. Strathdee, Intensity-dependent mass shift and symmetry breaking, *Nucl. Phys. B* **96**, 255 (1975).
- [95] C. Harvey, T. Heinzl, A. Ilderton, and M. Marklund, The Intensity Dependent Mass Shift: Existence, Universality and Detection, *Phys. Rev. Lett.* **109**, 100402 (2012).
- [96] A. Di Piazza, Completeness and orthonormality of the Volkov states and the Volkov propagator in configuration space, *Phys. Rev. D* **97**, 056028 (2018).
- [97] F. Hebenstreit, A. Ilderton, M. Marklund, and J. Zamanian, Strong field effects in laser pulses: The Wigner formalism, *Phys. Rev. D* **83**, 065007 (2011).