

This is a repository copy of *Production and hydration of calcium sulfoaluminate-belite cements derived from aluminium anodising sludge*.

White Rose Research Online URL for this paper: http://eprints.whiterose.ac.uk/135524/

Version: Accepted Version

Article:

da Costa, EB, Rodríguez, ED, Bernal, SA et al. (3 more authors) (2016) Production and hydration of calcium sulfoaluminate-belite cements derived from aluminium anodising sludge. Construction and Building Materials, 122. pp. 373-383. ISSN 0950-0618

https://doi.org/10.1016/j.conbuildmat.2016.06.022

© 2016 Elsevier Ltd. This manuscript version is made available under the CC-BY-NC-ND 4.0 license http://creativecommons.org/licenses/by-nc-nd/4.0/.

Reuse

This article is distributed under the terms of the Creative Commons Attribution-NonCommercial-NoDerivs (CC BY-NC-ND) licence. This licence only allows you to download this work and share it with others as long as you credit the authors, but you can't change the article in any way or use it commercially. More information and the full terms of the licence here: https://creativecommons.org/licenses/

Takedown

If you consider content in White Rose Research Online to be in breach of UK law, please notify us by emailing eprints@whiterose.ac.uk including the URL of the record and the reason for the withdrawal request.



Production and hydration of calcium sulfoaluminate-belite

cements derived from aluminium anodising sludge

Eugênio Bastos da Costa¹, Erich D. Rodríguez^{1,2*}, Susan A. Bernal ^{3,4}; John L. Provis³, 3 4 Luciano Andrade Gobbo⁵, Ana Paula Kirchheim¹ 5 6 ¹ NORIE/UFRGS - Building Innovation Research Unit, Department of Civil Engineering, Universidade 7 Federal Rio Grande do Sul, Porto Alegre, Brazil. 8 ² Polytechnic School of Civil Engineering, IMED, Passo Fundo, Brazil. 9 ³Department of Materials Science and Engineering, The University of Sheffield, Sheffield S1 3JD, United 10 Kingdom 11 ⁴ Department of Civil and Structural Engineering, The University of Sheffield, Sheffield S1 3JD, United

Department of Civil and Structural Engineering, The University of Sherfield, Sherfield ST 51D, United

12 Kingdom

⁵ PANalytical, São Paulo, Brazil.

*Corresponding author: erich.rodriguez@ufrgs.br

Abstract

15

16

17

18

19

20

21

22

23

24

1

2

Calcium sulfoaluminate-belite cement (CSAB) offers lower CO₂ emissions in its production, compared with Portland cement. However, for the production of CSAB a high amount of alumina is required, and the scarcity and high cost of high-purity bauxite make these cements costly at present. In this study, the use of uncalcined aluminium anodising sludge (AAS) as the main source of alumina to produce CSAB clinkers, replacing bauxite, was assessed. The CSAB clinkers produced were mainly composed of ye'elimite and belite, along with minor traces of alite, and/or brownmillerite, depending on the alumina source. Clinkers derived from AAS as a source of aluminium showed a lower content of ye'elimite (35.5%), as well as the

- 25 formation of alite (8.2%) when compared to a reference clinker produced with reagent-
- 26 grade materials. Comparable hydration products were identified in the hydrated cements
- independent of the alumina source used. The use of AAS to produce CSAB cement was
- proven to be technically feasible, and the cement thus produced has desirable technical
- characteristics, presenting high mechanical strength (>40 MPa in paste samples).
- 30 **Keywords:** Calcium sulfoaluminate cement; clinker; hydration; anodising
- 31 sludge; waste valorisation.

1. Introduction

32

33

- 34 Calcium sulfoaluminate (CSA) cements are based on the hydraulic phase
- 35 tetracalcium trialuminate sulfate ($C_4A_3\bar{S}$ in cement chemistry notation), also known
- 36 by the mineral name ye'elimite, as a major constituent [1-4]. As minor
- 37 constituents, belie (C_2S) , tricalcium aluminate (C_3A) , calcium sulfosilicates
- 38 (sulfospurrite or ternesite, $C_5S_2\bar{S}$), Al-rich ferrite (C₄AF) and calcium silico-
- aluminates (e.g. gehlenite, C₂AS) can also be present in these clinkers [5–7]. When
- 40 the composition of the raw materials, the raw mix design or the clinkering
- 41 processes change, some clinkers with different chemical and mineral compositions
- 42 can also be generated, e.g. calcium-sulfoaluminate-belite (CSAB) cements
- 43 containing mainly $C_4A_3\bar{S}$ and beliet [3,8]; beliet-rich cements containing both
- 44 calcium sulfoaluminate and ferrite phases [8–12]; belite calcium-sulfoaluminate-
- 45 ternesite cement [13,14], among others. The main difference between these cements
- and Portland cement (PC) is the low concentration or absence of tricalcium silicate
- 47 (C₃S, alite) in CSA based clinker, and its higher content of sulfates.
- 48 Glasser and Zhang [15] proposed a hydration model for calcium sulfoaluminate binders.
- The high reactivity of $C_4A_3\bar{S}$ with calcium sulfates and water leads to rapid setting and

formation of ettringite ($C_6A\bar{S}_3H_{32}$), calcium monosulfoaluminate hydrate ($C_4A\bar{S}H_x$) where x is approximately 10-19; often termed SO₄-AFm or 'monosulfate'), and amorphous aluminium hydroxide (AH₃) (Eq. 1 and 2, respectively) as the main hydration products, which contribute to high early strength [16].

54
$$C_4A_3\bar{S} + 18H \rightarrow C_4A\bar{S}H_{12} + 2AH_3$$
 (Eq. 1)

56

57

58

59

60

61

62

63

64

65

66

67

68

69

70

71

72

73

55
$$C_4A_3\overline{S} + 2C\overline{S}H_2 + 34H \rightarrow C_6A\overline{S}_3H_{32} + 2AH_3$$
 (Eq. 2)

The relative quantities of ettringite and SO₄-AFm formed are related to the ratio of sulfate to aluminate present during the reaction. Other hydrate products identified include additional AFm-type phases (calcium carboaluminate hydrates or strätlingite), and hydrogarnet-type phases (mainly siliceous hydrogarnet) [1,16–20]. understanding of the hydration mechanism and products of CSA cements have been advanced by Winnefeld and Lothenbach [17] through thermodynamic modelling, predicting the formation of ettringite and amorphous Al(OH)₃ from the hydration of ye'elimite. As the content of calcium sulfate decreases, monosulfate forms, along with the depletion of Ca and sulfate. If belite is present (as in CSAB cements), strätlingite is also formed as a secondary hydrate product [17]. The main applications for CSA-based cement, or its blends with Portland cement (PC), are in the production of self-stressed concrete elements, high early strength concretes for pre-cast products, cold weather concrete products, glass-fibrereinforced composites and self-levelling floors [21,22]. CSA-based cement has been also used for the immobilisation of hazardous materials due to its low permeability and dense structure when hydrated [23]. CSA-based clinkers are generally produced by calcination of limestone, bauxite and

gypsum, under conditions tailored to yield a desirable composition of the final

75

76

77

78

79

80

81

82

83

84

85

86

87

88

89

90

91

92

93

94

95

96

97

98

clinker [8,24]. These cements may be considered as a more sustainable alternative to PC due to the lower energy consumption and reduced CO₂ emissions associated with their production, as a result of the reduced limestone content required compared to PC [24]. CSA-based cements only release 0.216 g of CO₂/mL of the cementing phase, which is considerably lower than alite-based cements, the production of which emits 0.578 g of CO₂/mL [3]. The temperature of calcination is also around 200 °C lower than is commonly used for PC production [14,25]. The low energy required for its grinding process, due to the friable clinker [4,14], also reduces the energy necessary for producing CSA-based cements [26,27]. CSA-based cement has been manufactured and successfully used since the 1970s in China, and also produced on a more limited scale in the E.U. and the U.S. [1,28]. Although in the past its worldwide production was relatively small, more recently major international companies have developed new products. For example, some industrial organisations are presenting new CSA cements based on recycled materials [29], and a new generation of low-carbon belite-rich sulfoferroaluminate cements has been patented under the name AETHER® [30], with a reduction of 25-30% in the emissions of CO₂ per tonne of cement when compared to PC. Various belite calcium sulfoaluminate ternesite (BCT) cements have also been patented since 2011 [31]. With a global production of 234 M metric tonnes annually [32], bauxite is a valuable resource for many industries, mainly for the production of alumina for manufacturing of aluminium metal. Global bauxite resources are estimated to be 55 to 75 billion tonnes, which are distributed in Africa (32%, Oceania (23%), South America and the Caribbean (21) and Asia (18%) [33]. Even though there exist relatively abundant available sources, the high demand for bauxite, as well as the costs related to its transport, reduce its

100

101

102

103

104

105

106

107

108

109

110

111

112

113

114

115

116

117

118

119

120

121

122

123

economic viability as a raw material for the manufacture of cements. This elucidates the challenges facing its potential use as a raw material in the production of CSA clinkers. Therefore, there is an imminent need to seek alternative alumina sources, such as Alrich wastes or industrial by-products, to enable the cost-competitive production of these cements. Different industrial wastes or by-products with high contents of CaO, SO₃, and Al₂O₃, including fly ashes, blast furnace slag, phosphogypsum wastes, galvanising sludge, baghouse ash, and red mud have been used for the laboratory production of CSAB clinkers [9,24,34–38]. Aluminium anodising sludge (AAS) is an industrial waste produced during the electrochemical process of anodising aluminium. The solid waste obtained from this process is a sludge with a high content of aluminium hydroxide (Al(OH)₃), and other compounds including aluminium sulfate, sodium or calcium hydroxide can also be present. According to the Brazilian standard ABNT NBR 10004:2004 [39], this waste can be considered as a non-hazardous material, and it has been used as a source of Al₂O₃ in the production of mullite-based ceramics [40,41]. The high amounts of this waste produced (100 kt/year in the EU and ~1500 kt/y in Brazil), and the lack of a full pathway for its re-use, raise environmental concerns [42]. The assessment of AAS as a raw material for the production of a belitic cement (without the presence of ve'elimitetype phases) was previously reported by Pereira et al [43,44], but the use of AAS as a source of Al₂O₃ in the synthesis of CSAB-type cement (whose clinker contains belitic and ye'elimite phases) has not been studied. Therefore, it is not fully understood whether the differences between chemical compositions and presence of minor elements between bauxite and AAS will have a significant effect during the synthesis of CSABtype cements, and the hydrated products formed from the clinkers derived from this waste have not been assessed in detail.

Preprint of a paper published in *Construction and Building Materials*, 122(2016):373-383. Version of record is available at http://dx.doi.org/10.1016/j.conbuildmat.2016.06.022

The aim of this study is to assess the potential use of an aluminium anodising sludge as an alternative source of Al₂O₃, instead of bauxite, in the production of CSAB clinkers. The effect of partial and total substitution of bauxite by AAS on the final phase assemblage obtained during the synthesis of CSAB clinkers were assessed, to identify if the use of alternative sources of Al₂O₃ during the synthesis modifies the clinker phase assemblages formed. The hydration products formed from these clinkers were also assessed using X-ray diffraction (XRD), thermogravimetric analysis (TGA) and ²⁹Si and ²⁷Al solid state magic angle spinning nuclear magnetic resonance spectroscopy (MAS-NMR). The hydration kinetics were studied through isothermal conduction calorimetry (ICC), and the compressive strength development during curing was also determined.

2. Experimental Procedure

2.1. Materials

For the production of the CSAB clinkers two different sources of alumina were used: an aluminium-anodising sludge with 70.0% H₂O supplied by Alcoa (Tubarão, Brazil), and a bauxite-rich mineral from Curimbaba (São João Del Rei, Brazil). Limestone was supplied by Cimpor Cement (Candiota, Brazil). The other raw materials, used mainly for sintering the reference clinker, were analytical grade: CaCO₃, Fe₂O₃, Al₂O₃, CaSO₄·2H₂O, and SiO₂·xH₂O supplied from Dinâmica Contemporânea Ltda. The chemical compositions of the raw materials are shown in Table 1.

Table 1 Chemical compositions of raw materials used (wt.%, from X-ray fluorescence)

Raw Material	SiO ₂	Al ₂ O ₃	Fe ₂ O ₃	SO ₃	CaO	MgO	Na ₂ O	K ₂ O	Cl-	TiO ₂	P ₂ O ₅	LOI*	Other
Calcium sulfate†				46.4	32.5	-						21.1	-
Silicon oxide†	83.6	-	-	-	-	-	-	-	-	-	-	16.4	-
Ferric oxide [†]			96.5									3.5	
Aluminium oxide†	-	96.5	-	-	-	-	-	-	-	-	-	3.5	-
Calcium carbonate [†]	-	-	-	-	56.0	-	-	-	-	-	-	44.0	-
Limestone	12.9	2.3	1.4	0.1	41.2	4.0	-	0.7	-	0.1	0.2	37.0	0.3
Bauxite (Bx)	10.0	75.0	12.7	-	-	0.1	-	0.2	-	1.1	0.1	0.2	0.6
Aluminium													
anodising sludge	1.9	73.6	0.5	20.5	0.6	0.2	1.2	0.2	0.1	-	0.5	-	0.7
(AAS)**													

^{148 †}Analytical grade *Loss on ignition at 1050 °C. **Dried at 100 °C for 24 h

2.2. Synthesis of CSAB clinker

The CSAB clinkers were formulated according to the Bogue-type equations procedure suggested by Majling *et al.* [45], with the raw meal mixes designed to obtain similar oxide compositions and a phase assemblage based on 40% C₂S, 40% C₄A₃\$\bar{S}\$, 10% C₄AF and 10% C\$\bar{S}\$, while other minor clinker phases are predicted to be negligible [24,25]. The proportions of the raw materials, and clinker IDs, are shown in Table 2. The reference clinker (CSAB-Ref) was formulated and produced with reagent grade materials. Total and partial substitution of bauxite by AAS was carried out in order to assess the effect of Al₂O₃ source on the final properties of the clinker produced.

Table 2 Formulations used for the synthesis of CSAB clinkers (wt.%)

Raw Materials	Clinker ID					
Kaw Materials	CSAB-Ref	CSAB-Bx/AAS	CSAB-AAS			
Calcium carbonate (reagent grade)	51.1	1.1	-			
Calcium sulfate (reagent grade)	17.5	11.9	7.3			
Aluminium oxide (reagent grade)	16.8	-	-			
Silicon oxide (reagent grade)	12.2	-	0.2			
Ferric oxide (reagent grade)	2.5	-	1.1			

Preprint of a paper published in *Construction and Building Materials*, 122(2016):373-383. Version of record is available at http://dx.doi.org/10.1016/j.conbuildmat.2016.06.022

Limestone	-	68.6	72.9
Bauxite (Bx)	-	9.2	-
Aluminium anodising sludge (AAS)*	-	9.2	18.5

*Dried at 100 °C for 24 h

161

162

163

164

165

166

167

168

169

170

171

172

173

174

175

176

177

178

179

180

160

The raw materials (100% passing 75 µm) were dried at 100 °C for 24 h, homogenised using a ball mill for 1 h (balls:powder mass ratio 1:5, 60 rpm) and then pelletised (moulded manually into spherical pellets with a moisture content of 30% and diameter ~1 cm). After drying in an oven (100 °C for 24 hours) the pellets were heated at 900 °C for 30 min and then sintered at 1250 °C for 30 min in a static laboratory muffle furnace with a heating rate of 5 °C/min, followed by quenching with forced air convection. The clinkers were then ball milled and sieved to 100% passing 45 µm. The particle size distributions of the ground clinkers were analysed using a laser granulometer 1180 (CILAS). Mineralogy was analysed by X-ray diffraction using a PANalytical Empyrean diffractometer with Cu K α (λ =1.5418 Å) radiation, a step size of 0.013°, 97.92 s count time per step (~30 min data collection per scan). Quantitative analysis was performed through Rietveld analysis using the X'Pert High Score Plus software (PANalytical), with goodness-of-fit calculated to be better than 3.3 and Weighted R profile maximum 7.3%. Structural data for alite [46], belite [47], ferrite [48], cubic ye'elimite [49], orthorhombic ye'elimite [50], ternesite [51], anydrite [52], and periclase [53] were used for refinement and quantification of the anhydrous crystalline phases. X-ray fluorescence data were collected using an Axios Advanced spectrometer (PANalytical) via standardless semiquantitative analysis. Loss on ignition was performed at 1050 °C for 1 h in air.

2.3. Tests conducted on pastes

182 Pastes using the three CSAB clinkers synthesised (CSAB-Ref; CSAB-Bx/AAS; and CSAB-AAS) were produced with a water/binder ratio of 0.45, following Chen and 183 184 Juenger [25] and Jewell et al. [54]. The hydration process of the CSAB clinkers was assessed by isothermal conduction calorimetry using a TAM Air calorimeter (TA 185 186 Instruments). The mixtures were hand mixed for 5 min and then placed into the calorimeter. The heat evolution was evaluated for 24 h at 23 °C. 187 188 The compressive strength development was assessed in 13 mm cubic paste samples, 189 cured under saturated limewater at 25 °C due to the high content of belite in the clinker. 190 The compressive strength was determined after 3, 7, and 28 of curing according to the 191 method proposed by Mehta and Gjorv [55], using a universal testing machine UH-F2000KN (Shimadzu) with a loading rate of 0.2 MPa/s. The results reported correspond 192 193 to the mean of four replicate samples tested for each formulation. 194 The hydrated samples were crushed, treated with isopropanol to prevent further 195 hydration, filtered, and stored in a sealed container until testing. The hydration products 196 were evaluated through: - X-ray diffraction (XRD), as described for the anhydrous clinker phases above. 197 198 - Thermogravimetric analysis using a Mettler Toledo TGA/TSO SDTA 851e, under a 199 flow rate of 40 mL/min of nitrogen and a heating rate of 10 °C/min up to 1000 °C. - Solid-state ²⁹Si MAS NMR; spectra were collected at 59.56 MHz on a Varian Unity 200 201 Inova 300 (7.05 T) spectrometer using a probe for 7.5 mm o.d. zirconia rotors and a 202 spinning speed of 5 kHz. The ²⁹Si MAS experiments employed a 90° pulse of duration 5 μs, a relaxation delay of 5 s and 14000 scans. Solid-state ²⁷Al MAS NMR spectra 203 204 were acquired at 104.198 MHz, using a Varian VNMRS 400 (9.4 T) spectrometer and 205 a probe for 4 mm o.d. zirconia rotors and a spinning speed of 14 kHz with a pulse Preprint of a paper published in *Construction and Building Materials*, 122(2016):373-383. Version of record is available at http://dx.doi.org/10.1016/j.conbuildmat.2016.06.022

width of 1 µs (approximately 25°), a relaxation delay of 0.2 s, and a minimum of 7000 scans. ²⁹Si and ²⁷Al chemical shifts are referenced to external samples of tetramethylsilane (TMS), and a 1.0 M aqueous solution of Al(NO₃)₃ respectively.

3. Results and Discussion

209

210

- 3.1. Characterisation of CSAB clinkers
- The chemical compositions, obtained by XRF, of the clinkers produced are shown in 211 212 Table 3. The contents of CaO, Al₂O₃, SO₃, and Fe₂O₃ in the CSAB clinkers after 213 sintering were similar for all samples, and the XRD phase quantification shows that the 214 clinkers were close to the target phase compositions (Table 4 and discussion below). 215 These results elucidate the effectiveness of the use of the Bogue method as modified by 216 Majling et al. [56] in designing CSAB clinkers using different raw materials. The slight 217 deviations can be attributed to the impurities contained in the mineral and waste 218 materials. The higher content of MgO of the clinkers produced with the alternative 219 alumina sources (CSAB-Bx/AAS and CSAB-AAS) can be attributed to the use of 220 limestone with an MgO content higher than 5 wt.% (Table 1). The content of Na₂O and 221 K₂O is also higher, especially for CSAB-AAS, due to the alkalis supplied by the AAS.
- Table 3. Chemical compositions of CSAB clinkers produced (wt.%).

Preprint of a paper published in *Construction and Building Materials*, 122(2016):373-383. Version of record is available at http://dx.doi.org/10.1016/j.conbuildmat.2016.06.022

Compound	CSAB-Ref	CSAB-Bx/AAS	CSAB-AAS	
CaO	48.9	49.8	51.2	
Al_2O_3	16.9	16.0	15.1	
${f SiO_2}$	16.8	11.1	9.7	
SO_3	12.4	10.9	12.1	
Fe_2O_3	3.7	3.7	3.3	
MgO	0.1	5.6	5.1	
Na_2O	0.4	0.4	0.8	
K_2O	0	0.7	0.7	
Cl	0.03	0.02	0.02	
TiO_2	0	0.40	0.1	
P_2O_5	0.02	0.1	0.1	
Other components	0.18	0.40	0.29	
LOI*	0.57	0.78	1.48	

*Loss on ignition at 1050 °C for 1 h.

The X-ray diffraction patterns of the anhydrous CSAB clinkers (Figure 1) and their corresponding results of Rietveld quantitative phase analysis (Table 4) show the presence of ye'elimite (both cubic and orthorhombic polymorphs, Ca₃Al₆O₁₂·CaSO₄, Powder Diffraction File (PDF) cards # 01-071-0969 and # 01-085-2210, respectively) and belite (Ca₂SiO₄; PDF# 01-086-0398). The absence of free lime indicates a complete conversion to the CSAB clinker phases, when either reagent-grade raw materials, natural (Bx), or waste materials (AAS) were used. Ternesite (Ca₅(SiO₄)₂(SO₄); PDF# 01-088-0812), anhydrite (CaSO₄; PDF#00-003-0162), a substituted aluminoferrite-type phase (brownmillerite-type structure, approximated for brevity as C₄AF), PDF# 01-087-1229) and alite (3CaO·SiO₂, PDF# 01-086-0402), were identified. Periclase (MgO, PDF# 00-003-0998) was observed only in the CSAB-Bx/AAS and CSAB-AAS clinkers. The formation of alite can be attributed in part to the presence of MgO in the limestone [57], which was only used for the synthesis of the CSAB-Bx/AAS and CSAB-AAS clinkers. Liu *et al.* [57] reported that the presence of a suitable amount of

239

240

241

242

243

244

245

246

247

248

249

250

251

252

253

254

255

256

257

258

259

260

MgO (>0.5%) can promote the formation of C₃S at lower temperatures and is beneficial for its coexistence with $C_4A_3\overline{S}$. The higher content of P_2O_5 in the raw meal mixes used for the production of CSAB-Bx/AAS and CSAB-AAS might have an effect on the synthesis of C_2S , C_3S and $C_4A_3\bar{S}$. The stabilization of β - C_2S has been identified, indicating that the clinkering and cooling processes were properly performed [58,59]. Traces of calcite (CaCO₃; PDF# 00-002-0623) are also identified, as a consequence of possible carbonation of the samples during storage and analysis. The percentages of the main clinker phases $(C_4A_3\overline{S}, C_2S)$ and $C_4AF)$ are very similar to the expected values from the Bogue-type calculations. The CSAB-Ref exhibited a higher amount of ye'elimite (the sum of the orthorhombic and cubic structures) than the other CSAB clinkers. However, as the content of AAS used in the production of CSAB increases, the ratio of orthorhombic to cubic ve'elimite is also higher. CSAB-Ref showed the lowest cubic-C₄A₃\overline{S} /orthorhombic-C₄A₃\overline{S} ratio (0.094) when compared to the CSAB clinkers derived from AAS (0.20 and 0.23 for CSAB-Bx/AAS and CSAB-AAS, respectively). Bullerjahn et al. [14] reported a higher content of cubic ye'elimite at the expense of the orthorhombic form with increasing Fe content. Although the differences in iron content between the clinkers CSAB-Ref and CSAB-Bx/AAS appear negligible, the crystallisation of the cubic polymorph might be promoted by the presence of foreign ions, including Na⁺, K⁺, Mg²⁺, and Ti⁴⁺, which are present in higher concentrations in CSAB-Bx/AAS clinker, Table 3. Hargis et al. (2014) [60] identified, using Rietveld refinements for cubic, orthorhombic, and tetragonal crystals, that the peak intensities and positions of the orthorhombic crystal structure best match pure $C_4A_3\bar{S}$

Table 4. Rietveld quantitative phase composition of the CSAB clinkers produced.

Values reported in mass percentages

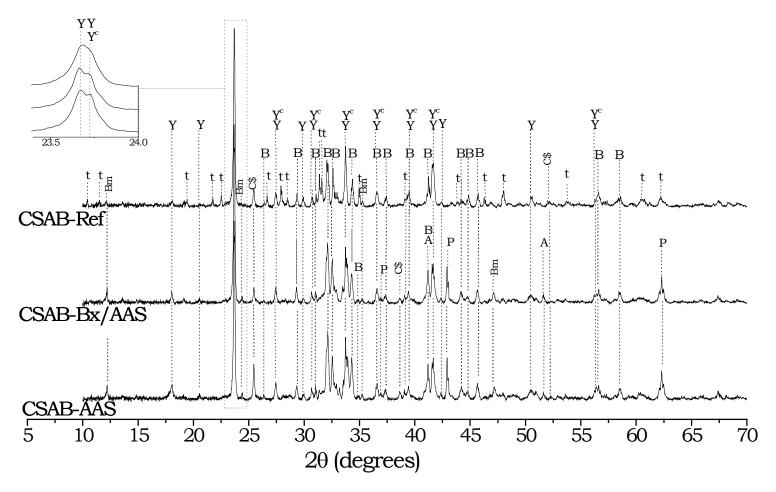
261

262

263 264

	CSAB-Ref	CSAB-Bx/AAS	CSAB-AAS			
Orthorhombic ye'elimite ($C_4A_3\overline{S}$)	37.0	25.5	28.8			
Cubic ye'elimite ($C_4A_3\overline{S}$)	3.5	5.3	6.7			
Total ye'elimite (cubic + orthorhombic)	40.5	30.8	35.5			
Belite (C ₂ S)	32.1	41.1	39.1			
Ternesite $(C_5S_2\overline{S})$	19.3					
Brownmillerite-type phases (C ₄ AF)	4.6	11.9	7.4			
Anhydrite ($C\overline{S}$)	3.5	2.0	4.0			
Alite (C_3S)		7.7	8.2			
Periclase (MgO)		6.5	5.9			
Agreement indices						
R expected - R_{exp} (%)	4.1	4.1	4.1			
Weighted R profile - R_{wp} (%)	7.3	6.0	6.4			
Goodness of fit $-\mathcal{X}^2 = \left[\frac{R_{wp}}{R_{exp}}\right]^2$	3.2	2.2	2.4			

*Loss on ignition at 1050 °C.



Y: orthorhombic ye'elimite; Y^c: cubic ye'elimite; B: belite; t: ternesite; Bm: brownmillerite; C\$: anhydrite; A: alite; P: periclase

265 266

267

Figure 1. X-ray diffractograms of anhydrous CSAB clinkers

269

270

271

272

273

274

275

276

277

278

279

280

281

282

283

A calcium sulfosilicate with a ternesite-type structure $(Ca_5(SiO_4)_2(SO_4); C_5S_2\overline{S})$ was identified only in CSAB-Ref, which also has the lowest C₄AF and β -C₂S contents. Ternesite is an intermediate phase generally present at temperatures between 1100 and 1180 °C during the crystallisation of belite in CSAB cements, whose formation is strongly affected by the content of SO₃, the presence of mineralisers (including phosphates or fluorides) and/or the cooling rate from 1250 to 800 °C [14,61]. Taking into account that quenching from ~1200 °C was applied after clinkerisation, and that the contents of SO₃ among the clinkers assessed here are similar, the sulfate supplied by the AAS (which is ~20%, Table 1) might have higher availability during the synthesis than the sulfate provided as anhydrite. The minor oxides (MgO, TiO₂, K₂O) supplied by the limestone, bauxite and AAS promoted the formation of alite in CSAB-Bx/AAS and CSAB-AAS. Ternesite formation occurred under conditions of the absence of such mineralizing elements and higher availability of SiO₂. The particle size distributions of the CSAB clinkers obtained after mechanical treatment do not exhibit significant differences, Figure 2.

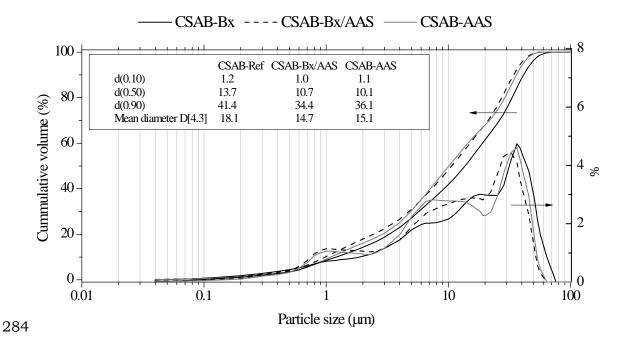


Figure 2. Particle size distributions of CSAB clinkers.

3.2. Phase evolution during hydration of CSAB clinkers

3.2.1. Isothermal calorimetry

The heat release profiles during the hydration of the clinkers show two distinct peaks (Figure 3); the first appears during the initial five minutes of reaction and the second is after 0.5-2 hours. CSAB-Ref showed a third peak after 8 h (Figure 3A), which is tentatively attributed to the formation of additional ettringite as hydration continues, but this was not observed for the other clinkers (Figure 3B,C).

The CSAB-Bx/AAS and CSAB-AAS clinkers show the highest heat release rate during initial hydration (~27 mW/g binder), 2 minutes after loading into the calorimeter (7 minutes after the start of mixing), followed by CSAB-Ref, although the data obtained during this very early period must be treated as semi-quantitative due to the requirement for stabilisation of the calorimeter after loading. The second peak located after ~1 h for CSAB-AAS is more intense (maximum heat evolution rate 31 mW/g binder) compared with the corresponding peak for CSAB-Bx/AAS, which is present at 40 min and with

301

302

303

304

305

306

307

308

309

310

311

312

313

314

315

lower intensity (maximum rate 12 mW/g binder). Considering that the clinkers showed similar particle size distributions (Figure 2), the effect of fineness on the differences identified in the hydration rates should be negligible. Thus, the heat evolution is likely to be dependent on clinker composition. The heat released during the first minutes is higher than for traditional OPC systems due to the higher content of rapidly soluble sulfates, and the fast dissolution of ye'elimite and other reactive phases when the particles come into contact with water [17]. Hargis et al. [60] reported that ye'elimite exhibits a relative low bulk modulus (~69 GPa), which can be attributed to its open aluminate framework as well as the high charges on the cation Ca²⁺ and anion SO₄²⁻ in intraframework sites. This increases its internal energy, and therefore its reactivity with water. The absence of gypsum from the CSAB cements contributes to its high reactivity and accelerates the point of maximum heat release. The second peak, also described as the main hydration peak, corresponds to the reaction of ye'elimite $(C_4A_3\bar{S})$, and also some C_4AF , with calcium sulfate to form ettringite ($C_6A\bar{S}_3H_{32}$) and amorphous aluminium hydroxide (AH₃) (Eq. 1 and 2) [17].

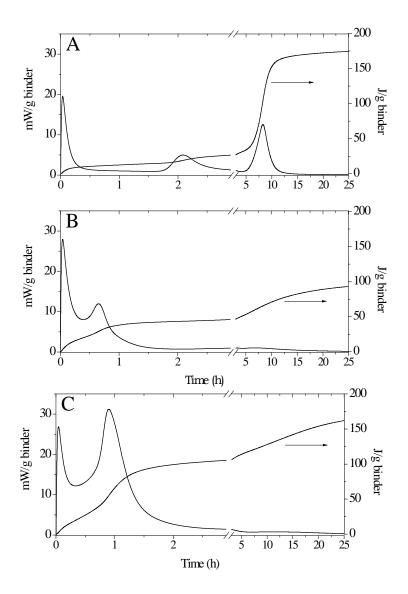


Figure 3. Isothermal calorimetry curves for clinker pastes. A. CSAB-Ref, B. CSAB-RBX/AAS, and C. CSAB-AAS. In each plot, the left-hand vertical axis shows the rate of heat release, and the right-hand vertical axis shows the cumulative heat release.

The different crystal structures identified for the ye'elimite polymorphs in each of the clinkers synthesised may also contribute to the differences in their kinetic behaviour. Cuesta *et al.* (2014) [20] assessed the reactivity of the polymorphs of synthetic ye'elimite, where the orthorhombic ye'elimite reacts more slowly than the cubic ye'elimite. Such behaviour is aligned with the results reported here, as the CSAB-AAS

327

328

329

330

331

332

333

334

335

336

337

338

339

340

341

342

343

344

345

346

347

348

349

showed the highest heat release in the first 4 h due to its higher cubic ye'elimite content (Table 4); a higher cubic/orthorhombic ye'elimite ratio is observed when AAS is used in the raw meal mixes. On this basis, the lower reactivity of CSAB-Ref (mainly at early age) cannot be attributed solely to the presence of ternesite in this clinker. Ternesite has been also identified as a secondary phase in CSAB clinkers [13,14,31,34,62,63], where contradictory results regarding its hydration behaviour are reported. Ternesite is often considered to decrease the setting rate of CSAB, potentially acting as an inert phase with very low reactivity degree [64–67]. However, the aluminium released during ye'elimite hydration has a strong influence on ternesite reactivity, as the dissolution rate of ternesite is affected by the presence of soluble sulfate sources ($C\bar{S}$ or $C\bar{S}H_2$) and the availability of Al(OH)₄ within the pore solution [14,31,68]. The evolution of heat during hydration of CSAB-Ref shows a second heat release up to 1.5 h, which is considerably delayed compared with the CSAB-Bx/AAS and CSAB-AAS clinkers, where this period only lasts around 25 min. Although the CSAB-Ref exhibited the lowest maximum heat release in the first two hours of reaction, its cumulative heat of hydration after 24 h was 172.3 J/g, which is higher by 48% and 11% than the corresponding data obtained for CSAB-Bx/AAs and CSAB-AAs, respectively (Figure 3B,C).

3.2.2. X-ray diffraction analysis of hydrated CSAB clinkers

Figure 4 shows the XRD pattern in a 2θ range between 6 and 25 degrees for the hydrated pastes up to 28 days of curing. As main crystalline hydration products in the CSAB pastes, ettringite (Ca₆Al₂(SO₄)₃(OH)₁₂·26H₂O; C₆A \bar{S}_3 H₃₂, PDF# 00-031-0251) and SO₄-AFm (Ca₄Al₂SO₁₀·12H₂O; PDF# 00-045-0158) were identified. At 28 days, the consumption of ye'elimite, as well as the presence of belite and AH₃ (which would

351

352

353

354

355

356

357

358

359

360

361

362

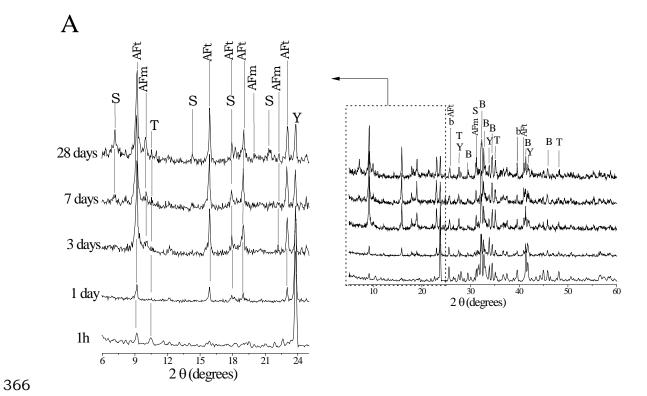
363

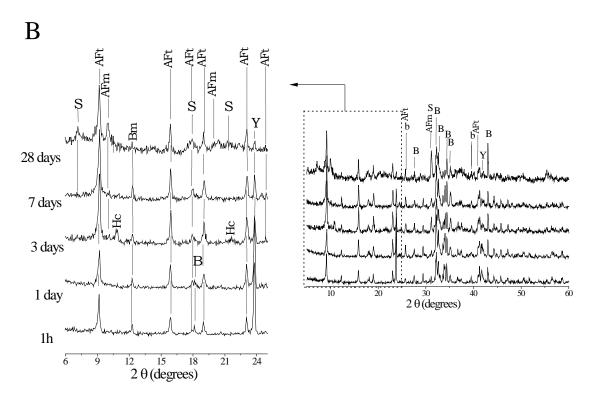
364

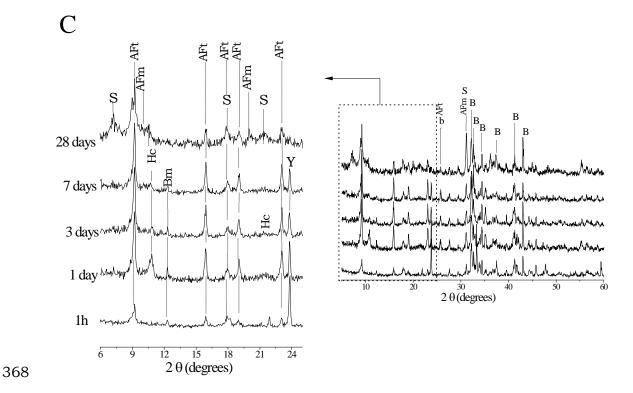
365

be present as an amorphous phase) lead to the crystallization of a strätlingite-type AFm phase (Ca₂Al₂SiO₇·8H₂O; PDF# 00-029-0285). Residual crystalline phases in nonhydrated CSAB clinker grains, such as ye'elimite, belite, and ternesite, were identified in the hydrated paste at all ages assessed. These results are in accordance with other reports where residual ye'elimite has been identified in hydrated pastes even after 360 days of curing [69]. The higher degree of consumption of ye'elimite during the hydration of CSAB-AAS than the other samples tested is evident from the XRD analysis (more evident in the data for 1 day samples, and related to the content of cubic ye'elimite which has high reactivity). These results are in good agreement with the fast dissolution of sulfate phases and subsequent ettringite precipitation identified through the higher heat release during the first minutes (Figure 3A). According to Chen and Juenger [24], and Jawed and Skalny [70], the dissolved alkali concentration during hydration could also increase for the CSAB-ASS and CSAB-Bx/ASS clinkers due to the release of Na⁺ and K⁺ from the reactive anhydrous phases, which increase the dissolution rate of aluminate phases (in particular $C_4A_3\overline{S}$) and the subsequent formation of ettringite and AH₃ phases.

Preprint of a paper published in *Construction and Building Materials*, 122(2016):373-383. Version of record is available at $\frac{\text{http://dx.doi.org/10.1016/j.conbuildmat.2016.06.022}}{\text{http://dx.doi.org/10.1016/j.conbuildmat.2016.06.022}}$







Y: ye'elimite; B: belite; T: ternesite; Bm: brownmillerite; AFt: ettringite; AFm: calcium monosulfoaluminate hydrate;

Hc: calcium hemicarboaluminate hydrate; S: strätlingite.

Figure 4. X-ray diffractograms of hydrated pastes up to 28 days of curing. A. CSAB-Ref; B. CSAB-Bx/AAS; and C. CSAB-AAS.

After ettringite formation is close to complete – the corresponding XRD peaks exhibit the highest intensity after 3 days of curing – AFm products start to form. Contrary to other reports [14,16,18,19], portlandite (CH), hydrogarnet and calcium silicate hydrate were not identified as hydrate products here. The presence of belite, which acts as a silica source, as well as the $C_4A_3\bar{S}$ and/or AH₃ as aluminium sources, can lead to the formation of strätlingite [71], for example according to the equation $C_2S + AH_3 + 5H \rightarrow C_2ASH_8$ [17]. As the hydration proceeds, calcium hemicarboaluminate hydrate $(Ca_4Al_2(OH)_{12}(OH)(CO_3)_{0.5} \cdot nH_2O; (CO_3,OH)-AFm, PDF # 00-036-0129)$ is formed from CSAB-Bx/AAS and CSAB-AAS clinkers after 3 days and 1 day of curing, respectively, but then was not identified at later ages. This suggests that the samples were taking up CO_2 from the ambient atmosphere, taking into account the slow kinetics

of dissolution of calcium carbonate [72], as well as the higher thermodynamic stability of (CO₃,OH)-AFm phases compared to monosulfate [73].

The low reactivity of belite contributes to the low silica availability in these binders during the early stages of reaction, and strätlingite is only detected after 7 days of curing. At later age, further formation of strätlingite is identified. This phase can exhibit low crystallinity, small crystal size and/or internal disorder during its crystallisation as evidenced by the broad XRD peaks observed (Figure 4), particularly for CSAB-AAS [74]. This higher degree of disorder can be attributed to the high affinity of strätlingite for alkali metal cations, which reduce the regularity of its structure, and so this is observed mainly for those clinkers with high contents of sodium and potassium [17]. Santacruz *et al* [75], reported that the microstructure of strätlingite can be also affected by dehydration when the sample is dried for characterisation. This slight drying damage changes the interlayer spacing, meaning that the main (003) peak can be broadened and shifted.

According to Bullerjahn *et al.* [14], the presence of ternesite reduces C₂S reactivity during the hydration of a belite calcium sulfoaluminate ferrite clinker. This is in good agreement with the results presented here, where the CSAB-Ref, which contained 16% ternesite, also showed lower formation of strätlingite than the other clinkers after 28 days of curing.

3.2.3. Thermogravimetry

The thermogravimetric analysis (Figure 5) shows a higher reactivity for $C\overline{S}AB$ -Bx/AAS than the other clinkers, as seen by the higher content of hydrated products formed. $C\overline{S}AB$ -Ref exhibited a total mass loss of ~20%, which is 19% less than that of CSAB-

Bx/AAS. The differential thermogravimetry (DTG) curves show a pronounced peak located at 110 °C corresponding to the loss of hydrate water from ettringite [76]. A second peak is identified at ~260 °C, associated with amorphous Al(OH)₃. The very similar position of this peak between CSAB-Bx/AAS and CSAB-Ref elucidates the similar environments of the bound water in these samples. According to Kuzel [77], the peak at 160 °C for the CSAB-Bx/AAS paste can be attributed to strätlingite, which exhibits three endothermic peaks, a minor peak at ~120 °C and main peaks at 165 and 220 °C. It is not possible to separately quantify the amount of ettringites and AFm-type phases, including strätlingite, from TGA as their temperatures of decomposition (30-180 °C) overlap [78]. The set of peaks located between 650 and 710 °C are attributed to decomposition of carbonates formed due to superficial carbonation of the samples.

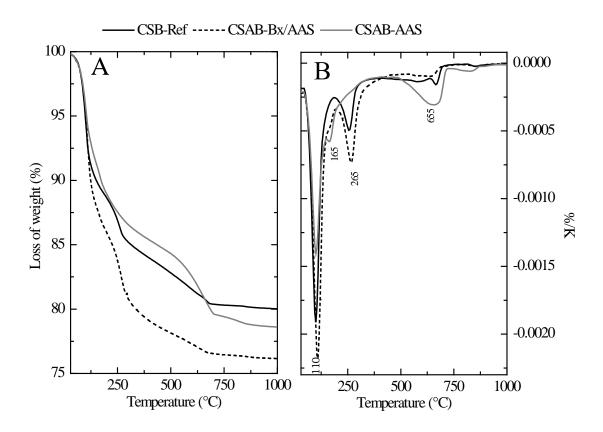


Figure 5. Thermogravimetric analysis for CSAB clinker hydration products after 28 days of curing.

3.2.4. Solid-state NMR spectroscopy

422

423

424

425

426

427

428

429

430

431

432

433

434

435

436

437

438

439

The ²⁷Al MAS NMR spectra for anhydrous clinkers and the pastes after 28 days of curing are shown in Figure 6. The clinkers show a wide band with two signals located at 50 – 80 ppm, corresponding to structurally distinct tetrahedrally coordinated Al sites. These signals can be attributed mainly to the ye'elimite, and any Al substituting for Si in alite or belite will also contribute to the downfield region of this resonance [79]. The Al present in the aluminoferrite phases identified by XRD does not contribute considerably to the ²⁷Al MAS NMR spectra due to the high concentration of Fe³⁺ present either in paramagnetic or antiferromagnetic form in this phase [80]. The effect of Fe³⁺ on the ²⁷Al MAS NMR spectra of CSAB clinkers assessed here is not yet well identified, especially due to the wide range of Al/Fe ratios present in the ferrite phases. The signal of Al^{IV} for CSAB-Ref clinker is broad with a maximum located at ~68 ppm, while the clinkers produced with alternative Al₂O₃ sources (CSAB-Bx/AAS and CSAB-AAS) show a more intense peak, which also has a shoulder located at ~60 ppm. The weak signal located at ~13 ppm for the clinkers can be attributed to the Al^{VI}, which is either present as a guest ion in the belite phase [79], or the partial pre-hydration of the ye'elimite through contact with atmospheric moisture.

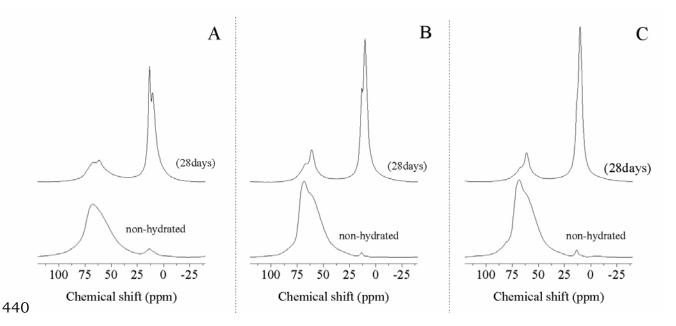


Figure 6. ²⁷Al MAS NMR spectra of anhydrous clinkers and CSAB pastes after 28 days of curing. A. CSAB-Ref; B. CSAB-Bx/AAS and C. CSAB-AAS.

The dissolution and subsequent hydration of reactive phases modify the molecular environment, and a more intense peak between 0 and 20 ppm is identified in the hydrated paste samples. The hydration reaction considerably reduces the signal attributed to Al^{IV}; instead, a narrower and very much intense Al^{VI} peak is obtained. This is associated with the ye'elimite dissolution and subsequent formation of ettringite whose octahedrally-coordinated Al is identified at ~13 ppm. The partially overlapping signal identified at ~10 ppm can be assigned to the AFm-type phases including strätlingite [81].

In the hydrated paste of CSAB-Bx/AAS, the peak attributed to the ettringite (~13 ppm) showed a lower intensity when compared to the AFm-type phases (~10 ppm), although these peaks do partially overlap. The hydration products of the clinkers produced with partial or total substitution of bauxite (CSAB-Bx/AAS and CSAB-AAS) showed more formation of AFm-type phases. This effect is more pronounced for samples produced

458

459

460

461

462

463

464

465

466

467

468

469

470

471

472

473

474

475

476

477

478

479

480

481

using a higher content of AAS. These results are consistent with the XRD data where a reduction in the ettringite content can also be identified after 28 days of curing (Figure 4C), as this is partially converted to monosulfate as the reaction progresses. The absence of a defined signal at ~4 ppm suggests the presence of at most a low concentration of AH₃ at 28 days, although this environment might be overlapped by the octahedrally Al coordinated sites of the AFm and AFt phases [82,83]. The aluminium in strätlingite is present in both IV-fold and VI-coordinations, but the presence of alkalis within the structure, mainly for the clinkers produced with AAS, reduces the Al^{IV}/Al^{VI} ratio [84]. The signal at 61 ppm for the pastes after 28 days of curing corresponds to the Al^{IV} environment within strätlingite, while its AlVI peak overlaps with those of the other AFm phases present [84]. Therefore, the higher intensity of the peak located at ~10 ppm for the hydrated CSAB-AAS clinkers is attributed to the higher degree of formation of AFm phases including strätlingite, consistent with the diffractograms shown in Figure 4. The presence of residual unreacted ye'elimite even after 28 days of curing is indicated by the lower but non-zero intensity of the main broad peak attributed to AlIV in this phase. Differences in this peak between samples indicate a greater extent of hydration for the CSAB-Bx/AAS and CSAB-AAS clinkers compared to CSAB-Ref. The ²⁹Si MAS NMR spectra for the anhydrous clinkers and their corresponding pastes at 28 days of curing are shown in Figure 7. The spectra for the anhydrous CSAB-Ref and CSAB-Bx/AAS exhibited a narrow resonance at -71 ppm relative to TMS (O⁰ sites) corresponding to the C₂S phase (Figure 7A and B), which is consistent with the XRD results. The CSAB-AAS clinker exhibited a broader peak with a maximum at -71 ppm along with a shoulder located at ~-74 ppm (Figure 7C). These features can be attributed to the tricalcium silicate as identified by XRD in Figure 1. This structure contains nine non-equivalent silicon sites, with overlapping resonances in a spectral range between -

482 66 and -77 ppm [85], although the presence of paramagnetic ions and different degrees of guest-ion incorporation (such as Mg²⁺, S⁶⁺, Al³⁺) modify the distribution of silicon-483 oxygen distances and broaden the ²⁹Si MAS NMR spectra [86]. The peak at -73 ppm in 484 CSAB–Ref (Figure 7A) can be attributed to the presence of ternesite [87]. 485 The ²⁹Si NMR spectra for every paste exhibited residual C₂S from the clinker 486 487 (resonance at -71 ppm), which is also consistent with the presence of belite in the XRD results. The highest consumption of C₂S is observed for CSAB-Bx/AAS followed by 488 489 CSAB-AAS. A significant reduction of the characteristic peak attributed to ternesite 490 corroborates its dissolution during hydration. The low content of alite in CSAB-491 Bx/AAS and CSAB-AAS could lead to the formation of a C-S-H-type phase with shortrange order, not identifiable by XRD. The silicate chains in this type of phase show ²⁹Si 492 chemical shifts of -80 to -90 ppm, mainly being present as Q¹, Q² and Q²(1Al) units. 493 494 Therefore, the weak broad signal around -87 ppm in the samples can be attributed to the 495 presence of both C-S-H and strätlingite [84], and there is a superposition of unresolved 496 signals from these Si environments. The high content of vacancies and/or substitutions 497 in the strätlingite structure tend to decrease the Si connectivity and a more disordered 498 structure can be obtained, which is coherent with the XRD results (Figure 4) showing a 499 broad main strätlingite peak consistent with structural disorder.

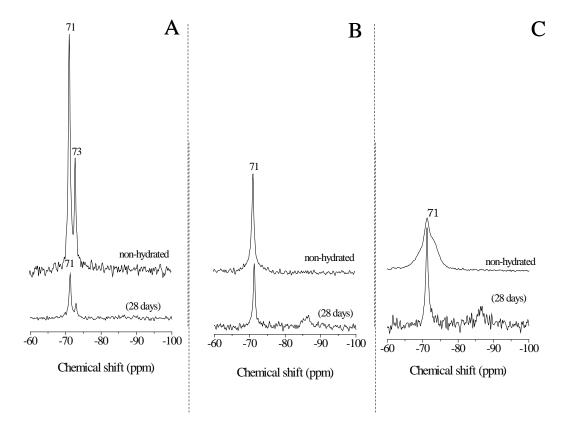


Figure 7. ²⁹Si MAS NMR spectra of anhydrous clinkers and CSAB pastes after 28 days of curing. A. CSAB-Ref; B. CSAB-Bx/AAS and C. CSAB-AAS. Note that the vertical scale for the 28-day cured material in C is exaggerated by a factor of ~2 to emphasise the formation of the new hydrate product peak.

3.2.5. Compressive strength

The results obtained for the mechanical performance of the hydrated pastes of each clinker at different ages of curing are shown in Figure 8. The compressive strengths achieved by the CSAB clinkers produced with the alternative alumina source show a marked difference, despite their similar chemical compositions (Table 3). At early age, CSAB-Bx/AAS shows a compressive strength up to ~32% lower than those of CSAB-AAS and CSAB-Ref. This higher mechanical performance for CSAB-Ref and CSAB-AAS at early age can be attributed to a greater initial extent of hydration, also shown by

the higher heat release during the first 24 hours of hydration. The clinkers produced with AAS (CSAB-Bx/AAS and CSAB-AAS) increase their compressive strength by ~70% from 1 day to 7 days of curing, leading to strength performance after 28 days which is considerably higher than that of CSAB-Ref. The growth in compressive strength is also higher with longer-term curing of CSAB-Bx/AAS, which can be attributed to the presence of a higher content of C₂S (see Table 3) contributing to long-term compressive strength development through the formation of strätlinglite [1,16].

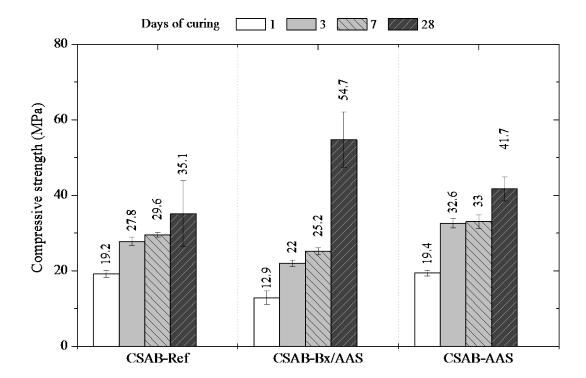


Figure 8. Compressive strength of CSAB clinker pastes up to 28 days of curing.

4. Conclusions

This study has demonstrated the potential valorisation of an aluminium anodising sludge – a waste from the aluminium processing industry – as aluminium source in the production of calcium sulfoaluminate-belite (CSAB) clinkers. Ye'elimite and belite

were the main phases formed in clinkerisation, with anhydrite and aluminoferrite-type phases identified as secondary phases. Ternesite was also identified in the reference CSAB clinker produced with mineral reagents, but not when the anodising sludge was used. The use of traditional raw materials (such as bauxite and limestone), as well as an alternative aluminium source has a strong effect on the clinkerisation process as a consequence of the high content of foreign ions, such as Na, K and Mg. As the content of aluminium anodising sludge increases, a higher content of alite is formed. The content of both cubic and orthorhombic ye'elimite is also influenced by the inclusion of aluminium anodising sludge. The ratio between these different polymorphs identified in each of the clinkers synthesised, and the presence of ternesite, appear to play an important role in determining the kinetics of hydration.

Ettringite and calcium monosulfoaluminate hydrate were identified as the main crystalline hydration products in all pastes studied. The presence of belite along with the remaining ye'elimite and/or newly formed amorphous aluminium hydroxide leads to the formation of strätlingite at later ages. These hydrated products, derived from the slightly higher content of belite in the clinkers based on aluminium anodising sludge, contributed to higher compressive strength at 28 days of curing when compared with the reference CSAB clinker.

5. Acknowledgements

This study was sponsored by *Conselho Nacional de Desenvolvimento Científico e Tecnológico* (CNPq) in Brazil and the Universidade Federal Rio Grande do Sul (UFRGS). The authors thank NORIE (*Núcleo Orientado para a Inovação da Edificação*), PANalytical, Escola Politecnica da Universidade de São Paulo (POLI-USP, Brasil), Laboratório da Microestructura e Ecoeficiência

- Preprint of a paper published in *Construction and Building Materials*, 122(2016):373-383. Version of record is available at http://dx.doi.org/10.1016/j.conbuildmat.2016.06.022
- 552 (LME) da Escola Politécnica da USP. The NMR spectra were collected using the EPSRC UK
- 553 National Solid-state NMR Service at Durham University. The participation of SAB and JLP
- was funded by a CNPq PVE Fellowship project and by the Royal Academy of Engineering via a
- Newton Fund grant, and the participation of EDR was funded by a CNPq BJT Fellowship
- 556 project.

557 6. References

- 558 [1] R. Yang, C.D. Lawrence, J.H. Sharp, Calcium sulfoaluminate cements—low-energy
- cements, special cements or what?, Adv. Cem. Res. 11 (1999) 3-13.
- doi:10.1680/adcr.1999.11.1.3.
- P.K. Mehta, Investigation on energy-savings cements, World Cem. Technol. 11 (1980)
- 562 pp 167–177.
- 563 [3] M.C.G. Juenger, F. Winnefeld, J.L. Provis, J.H. Ideker, Advances in alternative
- 564 cementitious binders, Cem. Concr. Res. 41 (2011) 1232–1243.
- doi:10.1016/j.cemconres.2010.11.012.
- 566 [4] F.P. Glasser, L. Zhang, High-performance cement matrices based on calcium
- sulfoaluminate-belite compositions, Cem. Concr. Res. 31 (2001) 1881–1886.
- 568 doi:10.1016/S0008-8846(01)00649-4.
- 569 [5] Ö. Andaç, F.P. Glasser, Microstructure and microchemistry of calcium sulfoaluminate,
- 570 Mater. Res. Soc. Symp. Proc. 370 (1995) 135–142.
- 571 [6] S. Sahu, J. Majling, Phase compatibility in the system CaO-SiO₂-Al₂O₃-Fe₂O₃-SO₃
- referred to sulphoaluminate belite cement clinker, Cem. Concr. Res. 23 (1993) 1331-
- 573 1339. doi:10.1016/0008-8846(93)90070-P.
- 574 [7] G. Álvarez-Pinazo, A. Cuesta, M. García-Maté, I. Santacruz, E.R. Losilla, A.G. De la
- Torre, et al., Rietveld quantitative phase analysis of ye'elimite-containing cements, Cem.
- 576 Concr. Res. 42 (2012) 960–971. doi:10.1016/j.cemconres.2012.03.018.
- 577 [8] I. Odler, Special Inorganic Cements, First Ed., Taylor and Francis Group, New York,

- 578 2000.
- 579 [9] Y. Pontikes, G.N. Angelopoulos, Bauxite residue in cement and cementitious
- applications: Current status and a possible way forward, Resour. Conserv. Recycl. 73
- 581 (2013) 53–63. doi:10.1016/j.resconrec.2013.01.005.
- 582 [10] E.M. Gartner, L. Guanshu, High belite-containing sulfoaluminous clinker, method for
- the production and the use thereof for preparing hydraulic binders, US20100132590 A1,
- 584 2006.
- 585 [11] R.J. Flatt, N. Roussel, C.R. Cheeseman, Concrete: An eco material that needs to be
- 586 improved, J. Eur. Ceram. Soc. 32 (2012) 2787–2798.
- 587 doi:10.1016/j.jeurceramsoc.2011.11.012.
- 588 [12] G. Álvarez-Pinazo, I. Santacruz, L. León-Reina, M. a G. Aranda, A.G. De La Torre,
- Hydration reactions and mechanical strength developments of iron-rich sulfobelite eco-
- 590 cements, Ind. Eng. Chem. Res. 52 (2013) 16606–16614. doi:10.1021/ie402484e.
- 591 [13] F. Bullerjahn, D. Schmitt, M. Ben Haha, B. Batog, M. Zajac, Calcium sulfoaluminate
- cement with ternesite, US20140230697 A1, 2014.
- 593 [14] F. Bullerjahn, D. Schmitt, M. Ben Haha, Effect of raw mix design and of clinkering
- process on the formation and mineralogical composition of (ternesite) belite calcium
- 595 sulphoaluminate ferrite clinker, Cem. Concr. Res. 59 (2014) 87–95.
- 596 doi:10.1016/j.cemconres.2014.02.004.
- 597 [15] F.P. Glasser, L. Zahng, Calculation of chemical water demand for hydration of calcium
- sulfoaluminate cement, J. Chinesse Ceram. Soc. 25 (2000) 4340–347.
- 599 [16] F.P. Glasser, L. Zhang, High-performance cement matrices based on calcium
- sulfoaluminate-belite compositions, Cem. Concr. Res. 31 (2001) 1881–1886.
- doi:10.1016/S0008-8846(01)00649-4.
- 602 [17] F. Winnefeld, B. Lothenbach, Hydration of calcium sulfoaluminate cements —
- Experimental findings and thermodynamic modelling, Cem. Concr. Res. 40 (2010)
- 604 1239–1247. doi:10.1016/j.cemconres.2009.08.014.
- 605 [18] M. Andac, F.P. Glasser, Pore solution composition of calcium sulfoaluminate cement,

- 606 Adv. Cem. Res. 11 (1999) 23–26.
- 607 [19] L. Zhang, F.P. Glasser, Hydration of calcium sulfoaluminate cement at less than 24 h,
- 608 Adv. Cem. Res. 14 (2002) 141–155.
- 609 [20] A. Cuesta, G. Álvarez-Pinazo, S.G. Sanfélix, I. Peral, M.A.G. Aranda, A.G. De la Torre,
- Hydration mechanisms of two polymorphs of synthetic ye'elimite, Cem. Concr. Res. 63
- 611 (2014) 127–136. doi:10.1016/j.cemconres.2014.05.010.
- 612 [21] P.-C. Aïtcin, S. Mindess, Binders for Durable and Sustainable Concrete, First Ed.,
- Taylor & Francis, New Yor, US, 2008.
- 614 [22] J. Péra, J. Ambroise, New applications of calcium sulfoaluminate cement, Cem. Concr.
- Res. 34 (2004) 671–676. doi:10.1016/j.cemconres.2003.10.019.
- 616 [23] S. Peysson, J. Péra, M. Chabannet, Immobilization of heavy metals by calcium
- 617 sulfoaluminate cement, Cem. Concr. Res. 35 (2005) 2261–2270.
- doi:10.1016/j.cemconres.2005.03.015.
- 619 [24] I.A. Chen, M.C.G. Juenger, Incorporation of coal combustion residuals into calcium
- sulfoaluminate-belite cement clinkers, Cem. Concr. Compos. 34 (2012) 893–902.
- doi:10.1016/j.cemconcomp.2012.04.006.
- 622 [25] I. a. Chen, M.C.G. Juenger, Synthesis and hydration of calcium sulfoaluminate-belite
- 623 cements with varied phase compositions, J. Mater. Sci. 46 (2011) 2568–2577.
- 624 doi:10.1007/s10853-010-5109-9.
- 625 [26] I. a. Chen, C.W. Hargis, M.C.G. Juenger, Understanding expansion in calcium
- sulfoaluminate-belite cements, Cem. Concr. Res. 42 (2012) 51–60.
- 627 doi:10.1016/j.cemconres.2011.07.010.
- 628 [27] G. Paul, E. Boccaleri, L. Buzzi, F. Canonico, D. Gastaldi, Cement and concrete research
- Friedel's salt formation in sulfoaluminate cements: A combined XRD and Al MAS
- 630 NMR study, Cem. Concr. Res. 67 (2015) 93–102. doi:10.1016/j.cemconres.2014.08.004.
- 631 [28] G.S. Li, E.M. Gartner, High-belite sulfoaluminate clinker: fabrication process and binder
- preparation, 04-51586 (publication 2873366), 2006.
- 633 [29] D. Rockwool, M. Gmbh, C. Ohg, D. Rockwool, Environmental product declaration,

- 634 ALIPRE-ALICEM. (2012) 1–12.
- http://www.italcementigroup.com/NR/rdonlyres/F8F160F5-D81B-4722-87BA-
- 636 1AD23200A1DA/0/EPD_Alipre_042013.pdf (accessed May 10, 2016).
- 637 [30] Lafarge, Aether ® lower carbon cements, (2015). http://www.aether-cement.eu/
- 638 (accessed January 1, 2015).
- 639 [31] W. Dienemann, D. Schmitt, F. Bullerjahn, M. Ben Haha, Belite calciumsulfoaluminate
- ternesite (BCT): A new low carbon clinker technology, in: 7th Int. VDZ Congr., VDZ
- Düsseldorf, 2013: pp. 1–19.
- 642 [32] U.S._Geological_Survey, Mineral commodity summaries: Bauxite and alumina,
- 643 Washington, D.C., 2015.
- 644 [33] P. Plunkert, Bauxite and alumina, US Geological Survey Minerals Yearbook (2007) 26-
- 645 27.
- 646 [34] J. Beretka, R. Cioffi, M. Marroccoli, G.L. Valenti, Energy-saving cements obtained from
- chemical gypsum and other industrial wastes, Waste Manag. 16 (1996) 231–235.
- 648 doi:10.1016/S0956-053X(96)00046-3.
- 649 [35] R. Cioffi, Environmental and technological effectiveness of a process for the
- stabilization of a galvanic sludge, J. Hazard. Mater. 89 (2002) 165–175.
- doi:10.1016/S0304-3894(01)00310-7.
- 652 [36] S. Sahu, J. Majling, Preparation of sulphoaluminate belite cement from fly ash, Cem.
- 653 Concr. Res. 24 (1994) 1065–1072. doi:10.1016/0008-8846(94)90030-2.
- 654 [37] P. Arjunan, M.R. Silsbee, Sulfoaluminate-belite cement from low-calcium fly ash and
- sulfur-rich and other industrial by-products, Cem. Concr. Res. 29 (1999) 1305–1311.
- doi:10.1016/S0008-8846(99)00072-1.
- 657 [38] I. Elkahadiri, A. Diouri, A. Boukhari, F. Puertas, T. Vázquez, Obtaining a
- 658 sulfoaluminate belite cement by industrial waste, Mater. Constr. 53 (2003) 57–69.
- 659 [39] Associação Brasileira de Normas Técnicas, ABNT NBR10004/2004: Classificção de
- Resíduos Sólidos (Solid waste Classification), 2004.
- 661 [40] M.J. Ribeiro, D.U. Tulyaganov, Recycling of Al-rich industrial sludge in refractory

- ceramic pressed bodies, Ceram. Int. 28 (2002) 319–326.
- 663 [41] J.M.F. Ferreira, S.M. Olhero, Al-rich sludge treatments towards recycling, J. Eur.
- 664 Ceram. Soc. 22 (2002) 2243–2249.
- 665 [42] A.R. Farinha, R. Mendes, M.T. Vieira, Production of sintered α-alumina by explosive
- compaction from low temperature calcinated aluminum-rich sludge, Waste and Biomass
- Valorization. 4 (2013) 627–633. doi:10.1007/s12649-012-9195-6.
- 668 [43] F. Raupp-Pereira, R.J. Ball, J. Rocha, J.A. Labrincha, G.C. Allen, New waste based
- clinkers: Belite and lime formulations, Cem. Concr. Res. 38 (2008) 511–521.
- doi:10.1016/j.cemconres.2007.11.008.
- 671 [44] F. Raupp-Pereira, D. Hotza, A.M. Segadães, J.A. Labrincha, Ceramic formulations
- prepared with industrial wastes and natural sub-products, Ceram. Int. 32 (2006) 173-
- 673 179. doi:10.1016/j.ceramint.2005.01.014.
- 674 [45] J. Majling, S. Sahu, M. Vlna, D.M. Roy, Relationship between raw mixture and
- mineralogical composition of sulphoaluminate belite clinkers in the system CaO-SiO₂-
- 676 Al₂O₃-Fe₂O₃-SO₃, Cem. Concr. Res. 23 (1993) 1351–1356. doi:10.1016/0008-
- 677 8846(93)90072-H.
- 678 [46] Y. Nishi, I. Maki, F. Takeuchi, Tricalcium silicate Ca₃O(SiO₄): The monoclinic
- superstructure, Zeitschrift Fur Krist. (1985) 297–314.
- 680 [47] K.H. Jost, R. Ziemer, B. Seydel, Redetermination of the Structure of β-dicalcium
- 681 silicate, Acta Crystallogr. B33 (1977) 1696–1700.
- 682 [48] G. Redhammer, G. Roth, G. Amthauer, G.J. Tippelt, Srebrodolskite structural
- variations in the brownmillerite series Ca₂(Fe₂-xAl_x)O₅, Am. Mineral. 89 (2004) 405–
- 684 420.
- 685 [49] W. Saalfeld, H. Depmeier, Yeelimite. Database_code_amcsd 0014178, Krist. Und Tech.
- 686 7 (1972) 229–233.
- 687 [50] C.H.L. Calos, A.K. Whittaker, R.L. Davis, N.J. Kennard, Structure of calcium aluminate
- sulfate Ca4Al6O16S, J. Solid State Chem. 119 (1995) 1-7. doi:10.1016/0022-
- 689 4596(95)80002-7.

- 690 [51] E. Iran, G.E. Hentschel, Tillmans, Ternesite, "Ca₅(SiO₄)₂SO₄, a new mineral from the
- Ettringer Bellerberg/Eifel, Germany". ocality: Ettringer Bellerberg volcano, Eifel,
- 692 Germany. Database code amcsd 0014638, Mineral. Petrol. 60 (1997) 121–132.
- 693 [52] R.B. Hawthorne, F.C. Ferguson, Anhydrous sulphates. Refinement of the crystal
- structure of anhydrite. Locality: Leopoldshall, East Germany. Database code amcsd
- 695 0005117, Can. Mineral. 13 (1975) 289–292.
- 696 [53] R.M. Hazen, Effects of temperature and pressure on the cell dimension and X-ray
- temperature factors of periclase. Database code_amcsd 0000501, Am. Mineral. 61
- 698 (1976) 266–271.
- 699 [54] R.B. Jewell, R.F. Rathbone, T.L. Robl, K.R. Henke, Fabrtication and testing of CSAB
- 700 cements in mortar and concrete that utilize circulating fluidized bed combustion
- byproducts, in: World Coal Ash, Lexington, KY, United States, 2009: pp. 1–17.
- 702 [55] P.K. Mehta, O.E. Gjtcrv, A new test for sulfate resistance of cements, J. Test. Eval. 2
- 703 (1974) 510–514.
- 704 [56] J. Majling, D.M. Roy, The potential of fly ash for cement manufacture, Am. Ceram. Soc.
- 705 Bull. (United States). 72 (1993).
- 706 [57] X. Liu, Y. Li, N. Zhang, Influence of MgO on the formation of Ca₃SiO₅ and
- 707 3CaO.3Al₂O₃.CaSO₄ minerals in alite sulphoaluminate cement, Cem. Concr. Res. 32
- 708 (2002) 1125–1129.
- 709 [58] Y. Li, X. Liu, S. Li, J. Hu, Influence of P₂O₅ on the formation and hydration properties
- 710 of C₄A₃S, Mater. Res. Innov. 4 (2001) 241–244. doi:10.1007/PL00010881.
- 711 [59] K.G. Kolovos, S. Tsivilis, G. Kakali, Study of clinker dopped with P and S compounds,
- 712 J. Therm. Anal. Calorim. 77 (2004) 759–766.
- 713 doi:10.1023/B:JTAN.0000041655.82776.09.
- 714 [60] C.W. Hargis, J. Moon, B. Lothenbach, F. Winnefeld, H.-R. Wenk, P.J.M. Monteiro,
- Calcium sulfoaluminate sodalite (Ca₄Al₆O₁₂SO₄) crystal structure evaluation and bulk
- 716 modulus determination, J. Am. Ceram. Soc. 97 (2014) 892–898. doi:10.1111/jace.12700.
- 717 [61] L. Kacimi, M. Cyr, P. Clastres, Synthesis of alpha'L-C₂S cement from fly-ash using the

- hydrothermal method at low temperature and atmospheric pressure., J. Hazard. Mater.
- 719 181 (2010) 593–601. doi:10.1016/j.jhazmat.2010.05.054.
- 720 [62] J. Beretka, B. de Vito, L. Santoro, N. Sherman, G.L. Valenti, Utilisation of industrial
- wastes and by-products for the synthesis of special cements, Resour. Conserv. Recycl. 9
- 722 (1993) 179–190. doi:10.1016/0921-3449(93)90002-W.
- 723 [63] J. Beretka, M. Marroccoli, N. Sherman, G.L. Valenti, The influence of C4A3\$ content
- and ratio on the performance of calcium sulfoaluminate-based cements, Cem. Concr.
- 725 Res. 26 (1996) 1673–1681. doi:10.1016/S0008-8846(96)00164-0.
- 726 [64] G. Belz, J. Beretka, M. Marroccoli, L. Santoro, N. Sherman, G.L. Valenti, Use of fly ash,
- blast furnace slag and chemical gypsum for the synthesis of calcium sulphoaluminate
- based cements, in: 5th Int. Conf. Fly Ash, Silica Fume, Slag, Nat. Pozzolans Concr.,
- 729 Milwaukee, WI, 1995: pp. 513–530.
- 730 [65] V. Makhmudova, M. Iskandarova, Y. Ivanova, G. Chernev, N. Ruziev, Synthesis and
- properties of sulphoferrite calcium clinkers and low temperature cements on their basis,
- 732 J. Univ. Chem. Technol. Metall. 46 (2011) 151–154.
- 733 [66] E. Viggh, N. Menad, B. Björkman, D. Adolfsson, Steelmaking slags as raw material for
- sulphoaluminate belite cement, Adv. Cem. Res. 19 (2007) 147–156.
- 735 doi:10.1680/adcr.2007.19.4.147.
- 736 [67] T.K. Tadzhiev, T.A. Atakuziev, F.K. Tadzhiev, Hardening of anhydrous calcium
- sulfoaluminate and sulfosilicate, UDC. 691 (1973) 1434–1437.
- 738 [68] W. Dienemann, F. Bullerjahn, M. Ben Haha, Belite-Calciumsulfoaluminate-ternesite
- 739 (BTC) a new low carbon clinker technology, Cem. Int. 11 (2013) 100–109.
- 740 [69] S. Berger, C.C.D. Coumes, P. Le Bescop, D. Damidot, Influence of a thermal cycle at
- early age on the hydration of calcium sulphoaluminate cements with variable gypsum
- 742 contents, Cem. Concr. Res. 41 (2011) 149–160. doi:10.1016/j.cemconres.2010.10.001.
- 743 [70] I. Jawed, J. Skalny, Alkalies in cement: A review, Cem. Concr. Res. 8 (1978) 37–51.
- 744 doi:10.1016/0008-8846(78)90056-X.
- 745 [71] Y. Fu, J.J. Beaudoin, J. Ding, Strätlingite formation in high-alumina cement zeolite

- 746 systems, Adv. Cem. Res. 7 (1995) 171–178. doi:10.1680/adcr.1995.7.28.171.
- 747 [72] C.W. Hargis, A. Telesca, P.J.M. Monteiro, Calcium sulfoaluminate (Ye'elimite)
- hydration in the presence of gypsum, calcite, and vaterite, Cem. Concr. Res. 65 (2014)
- 749 15–20. doi:10.1016/j.cemconres.2014.07.004.
- 750 [73] L. Pelletier-Chaignat, F. Winnefeld, B. Lothenbach, C.J. Müller, Beneficial use of
- limestone filler with calcium sulphoaluminate cement, Constr. Build. Mater. 26 (2012)
- 752 619–627. doi:10.1016/j.conbuildmat.2011.06.065.
- 753 [74] D.G. Evans, R.C.T. Slade, Structural aspects of layered double hydroxides, Struct. Bond.
- 754 119 (2006) 1–87. doi:10.1007/430_005.
- 755 [75] I. Santacruz, Á.G. De la Torre, G. Álvarez-Pinazo, A. Cabeza, A. Cuesta, J. Sanz, et al.,
- Structure of stratlingite and effect of hydration methodology on microstructure, Adv.
- 757 Cem. Res. 28 (2016) 13–22.
- 758 [76] M. V. Borrachero, J. Payá, M. Bonilla, J. Monzó, The use of thermogravimetric analysis
- technique for the characterization of construction materials, J. Therm. Anal. Calorim. 91
- 760 (2008) 503–509. doi:10.1007/s10973-006-7739-3.
- 761 [77] H.J. Kuzel, X-ray investigations of some complex calcium aluminate hydrates and
- related compounds, in: Tokyo (Ed.), V. Int. Symp. Chem. Cem., 1969: pp. 92–97.
- 763 [78] F. Winnefeld, A. Gruskovnjak, R. Figi, B. Lothenbach, U. Mäder, B. Münch, et al.,
- Quantification of hydration phases in supersulfated cements: review and new
- 765 approaches, Adv. Cem. Res. 23 (2011) 265–275. doi:10.1680/adcr.2011.23.6.265.
- 766 [79] J. Skibsted, H.J. Jakobsen, C. Hall, Direct observation of aluminium guest ions in the
- silicate phases of cement minerals by ²⁷Al MAS NMR spectroscopy, Jorunal Chem. Soc.
- 768 90 (1994) 2095–2098.
- 769 [80] J. Skibsted, H.J. Jakobsen, C. Hall, Quantitative aspects of ²⁷Al MAS NMR of calcium
- 770 aluminoferrites, Adv. Cem. Based Mater. 7 (1998) 57-59. doi:10.1016/S1065-
- 771 7355(97)00017-5.
- 772 [81] P. Colombet, A.R. Grimmer, P. Zanni, P. Sozzani, eds., Nuclear Magnetic Resonance
- 773 Spectroscopy of Cement-Based Materials, Springer Berlin / Heidelberg, Berlin, 1999.

774 G. Le Saout, E. Lécolier, A. Rivereau, H. Zanni, Chemical structure of cement aged at [82] 775 normal and elevated temperatures and pressures, Cem. Concr. Res. 36 (2006) 71–78. 776 doi:10.1016/j.cemconres.2004.09.018. [83] 777 A. Vyalikh, K. Zesewitz, U. Scheler, Hydrogen bonds and local symmetry in the crystal 778 structure of gibbsite., Magn. Reson. Chem. 48 (2010) 877-81. doi:10.1002/mrc.2682. 779 [84] S. Kwan, J. LaRosa, M.W. Grutzeck, ²⁹Si and ²⁷Al MASNMR study of strätlingite, J. Am. Ceram. Soc. 78 (1995) 1921–1926. doi:10.1111/j.1151-2916.1995.tb08910.x. 780 781 S.L. Poulsen, V. Kocaba, G. Le Saoût, H.J. Jakobsen, K.L. Scrivener, J. Skibsted, [85] Improved quantification of alite and belite in anhydrous Portland cements by ²⁹Si MAS 782 783 NMR: Effects of paramagnetic ions, Solid State Nucl. Magn. Reson. 36 (2009) 32-44. 784 doi:10.1016/j.ssnmr.2009.05.001. 785 H.F.W. Taylor, Cement Chemistry, Thomas Telford Publishing, London, 1997. [86] 786 L. Bonafous, C. Bessada, D. Massiot, J.P. Coutures, ²⁹Si MAS NMR study of dicalcium [87] 787 silicate: The structural influence of sulfate and alumina stabilizers, J. Am. Ceram. Soc. 788 78 (1995) 2603–2608.

789