

This is a repository copy of *How Do We Explain 'Autistic Traits' in European Upper Palaeolithic Art?*.

White Rose Research Online URL for this paper:

<https://eprints.whiterose.ac.uk/id/eprint/130207/>

Version: Accepted Version

Article:

Spikins, Penny orcid.org/0000-0002-9174-5168, Scott, Callum and Wright, Barry John Debenham orcid.org/0000-0002-8692-6001 (2018) How Do We Explain 'Autistic Traits' in European Upper Palaeolithic Art? *Open Archaeology*. pp. 263-279. ISSN: 2300-6560

<https://doi.org/10.1515/opar-2018-0016>

Reuse

This article is distributed under the terms of the Creative Commons Attribution-NonCommercial-NoDerivs (CC BY-NC-ND) licence. This licence only allows you to download this work and share it with others as long as you credit the authors, but you can't change the article in any way or use it commercially. More information and the full terms of the licence here: <https://creativecommons.org/licenses/>

Takedown

If you consider content in White Rose Research Online to be in breach of UK law, please notify us by emailing eprints@whiterose.ac.uk including the URL of the record and the reason for the withdrawal request.

1
2
3
4
5
6
7
8
9
10
11
12
13
14
15
16
17

**TITLE: How do we explain ‘autistic traits’ in European Upper
Palaeolithic art?**

RUNNING TITLE: ‘Autistic traits’ in European Upper Palaeolithic art

Abstract

Traits in Upper Palaeolithic art which are also seen in the work of talented artists with autism, including most obviously an exceptional realism, remain to be explained. However any association between the famously evocative animal depictions created in the European Upper Palaeolithic and what is commonly seen as a 'disorder' has always been contentious. Debate over these similarities has been heated, with explanations ranging from famous works of Upper Palaeolithic art having been created by individuals with autism spectrum conditions, to being influenced by such individuals, to being a product of the use of psychotropic drugs. Here we argue that 'autistic traits' in art, such as extreme realism, have been created by individuals with a cognitive extreme of local processing bias, or detail focus. The significance of local processing bias, which is found both as a feature of autism spectrum conditions and in artists with exceptional talent at realistic depiction who aren't autistic, has implications for our understanding of Upper Palaeolithic society in general, as well as of the roles played by individuals with autism spectrum conditions.

KEYWORDS: Upper Palaeolithic, Ice Age, prehistoric art, autism, autism spectrum condition, talent, local processing bias, exceptional realism, social influence

Introduction: 'Autistic traits' and European Upper Palaeolithic art

A long standing debate about the existence of 'autistic traits' in European Upper Palaeolithic art developed following observations by Humphrey (1998) that several key features seen in such art were also seen in the art of talented individuals with autism.

Humphrey (1998) based his observations on comparisons with the work of Nadia, a talented non-verbal child with autism. He pointed out that Nadia's exceptionally talented drawings shared with European Upper Palaeolithic parietal art *a focus on components rather than whole forms, superimposition of forms and remarkably detailed and accurate visual depiction of animals from memory*. Other research independently came to same conclusions when Kellman (1998) compared ice age art (specifically at Chauvet Cave) with the art of a precocious autistic artist, in this case Jamie, aged 7. Kellman similarly recognised many similar features between Jamie's art and that in the European Upper Palaeolithic – not only an *outstanding observational skill*, but also use of *perspective, foreshortening and a primary concern with vigorous outline to which colour and hue are secondary*.

The explanation for such similarities remained elusive. Humphrey speculated that similarities might have arisen through the cognitive effects of a shared lack of symbolic categories or words for things between non-verbal individuals with autism and people in the Upper Palaeolithic, a position hotly contested in responses (1998). Kellman attributed the similarities not to language but to common *ways of seeing* which remained to be fully understood (1998). Others suggested that individuals with autism spectrum conditions (ASC) themselves might have played some role in Upper Palaeolithic art. Trehin later attributed a key creative impetus for Upper Palaeolithic art in the creativity seen in talented artists with autism (Tréhin 2003). Spikins however suggested there was some influence of

autism on Upper Palaeolithic art (Spikins 2009), with talented individuals with autism potentially influencing other artists (Spikins, Wright 2016).

The debate over such traits became heated. Humphrey amended his perspective to suggest that psychotropic drugs may play a role in the similarities (Humphrey 2002) and forceful counter-arguments to the idea of any involvement of individuals with autism in Upper Palaeolithic art were put forward by Pickard et al. (2011) and Bednarik (2013, 2016). Pickard and colleagues argued that autism is a disorder, associated with social deficits which would prevent individuals from making such a contribution without modern medical and educational support. When such individuals sporadically appeared they would not benefit from the kinds of support needed to allow them to be influential or make a contribution. Bednarik (2013) added that any incorporation of vulnerable members of society occurred too late to have influenced Palaeolithic art, stating the individuals with autism would not have been socially tolerated or genetically included in palaeolithic societies, and their involvement was therefore a ‘fairy tale’ (Bednarik 2016). Pickard et al. (2011) ascribed the autistic traits seen in Upper Palaeolithic art to the influence of psychotropic drugs, whilst Bednarik (2013) ascribed the same traits to sensory deprivation and trance.

There are of course certain *differences* between European Upper Palaeolithic art and that of talented individuals with autism. Most notably there are differences in perspective, with talented autistic artists usually displaying foreshortening and Upper Palaeolithic animals typically shown with twisted perspective (ie a side view with elements such as ears and horns show partly from the front). Comparisons have also yet to be made to reveal similarities or differences in the sequences of production (as demonstrated by Fritz and Tomasello 2000; 2007 for Upper Palaeolithic art at Chauvet cave for example). Nonetheless explanations for the notable *similarities* between the famous depictions in Upper Palaeolithic art and those of exceptionally talented artists with autism -

that such art shows an understanding of perspective and foreshortening, a superimposition of forms, a focus on parts of forms and above all an *exceptional realism* (see example of lions from Chauvet Cave *figure 1*) - remain to be fully understood. Explanations remain hotly contested. Kellman (1998) and Humphrey (1998) focus their attention on similar perceptual or cognitive systems as potential explanations, Spikins (2009) focuses on a cultural influence of autism spectrum conditions, and Pickard et al. (2011) , Bednarik (2013) and latterly Humphrey (2002) focus on altered states of consciousness through sensory deprivation or psychotropic drugs influencing artistic skills.

[INSERT FIGURE 1 HERE]

A new interpretation

Here we argue that drug use cannot explain autistic traits in European Upper Palaeolithic art, and moreover individuals with autism spectrum conditions (ASC) were present and playing a role in Upper Palaeolithic societies. However, rather than individuals with ASC *per se*, we argue that individuals with a cognitive bias towards perceiving fine detail, those with extreme *local processing bias*, are key to the exceptionally talented realistic depiction and other ‘autistic traits’ seen in some of the most well known Upper Palaeolithic art. Local processing bias is common in autism but also seen in individuals without autism, with its influence also seen in other material culture of the period.

Psychotropic drugs, autistic traits and exceptional realism in art

It is certainly tempting to believe that we all have a latent talent at art which could be revealed through drug use. Psychotropic drugs, altered states of consciousness and even brain damage certainly change our sensory experience and how we think and act. Moreover it is entirely

reasonable to suggest that societies in the Palaeolithic *may* have used psychotropic drugs. Drug use is commonly reported ethnographically in hunter-gatherer contexts and moreover Guerra-Doce uses archaeological evidence to argue for widespread evidence of drug use in prehistoric societies post 8,000bp (2015). Even without drugs societies in the Palaeolithic may have attained altered states of consciousness through trance or sensory deprivation in ways that might affect their depictions.

Crucially however whilst drugs and changes to the brain can affect *artistic production* and *influence novel ideas* they do not increase *capacities for realistic depiction*.

Psychedelic drugs, such as LSD and mescaline for example, have attracted attention as being associated with changes in *creativity*. Psychedelic drugs do change sensory experience, and create changes in emotions and an expansion of an individual's sense of thought and identity (Sessa 2008, Schartner et al. 2017). Some of the largest studies were carried out in the late 1950s and 1960s for example. The largest study was one in which LSD sessions were facilitated for almost 1000 people between ages 18 and 81 in a long term series of experiments between 1954 and 1962, in which artistic output was recorded (De Rios, Janiger 2003). Artistic output was affected by the drug taking, becoming more expressionistic, and showing a sharpening of colour and greater freedom from accepted norms. Significantly however no improvement in realism or accuracy in depiction has ever been recorded in this or other studies (e.g. see Janiger & De Rios, 1989). Psychedelic drugs can change the nature of artistic output but in ways that move away from, rather than towards, exceptional realism.

Other promising contenders for drugs which might affect artistic production are dopaminergic drugs, such as those used to treat Parkinson's disease. There *have* been anecdotal accounts of individuals expressing artist talents after taking these (Zaidel 2015) and such cases might *appear* to suggest that

drugs can release artistic talent. Dopaminergic drugs and in certain cases brain damage (such as dementia) can have a disinhibitory effect, which increases risk taking across different domains, such as overspending, compulsive sexual thoughts and feelings and gambling and it isn't unusual for individuals to be motivated to produce art as part of this disinhibitory process. However these individuals overall show no particular talent (Canesi et al. 2012). The very rare cases of 'de novo' exceptional talent in realistic depiction appearing following drug use are at the levels of latent talent we would expect in a general population some of whom possessed a talent they had been inhibited from expressing (Zaidel 2015). As with 'de novo' compulsive singing caused by dopaminergic drugs (Bonvin et al. 2007), whether this increased 'creative output' stimulated by such drugs is pleasant and aesthetically pleasing is a product of the existing talent *before* the effect of drugs not the drugs themselves.

Drugs may influence motivations, and spur artistic production, however they do not make us talented artists (except perhaps in our own estimation). Zaidel comments:

'Obviously, artistic talent has to be in place to begin with, or else no amount of disinhibition, frontal lobe damage, or neurotransmitter imbalance would help artistically.' (Zaidel 2014:5)

The presence of individuals with autism in Upper Palaeolithic societies

Recent evidence has also demonstrated that individuals with autism *were* present in the European Upper Palaeolithic. Autism is not, as is often assumed, a recent phenomenon as the genes coding for autism have a long ancestry, dating to before the emergence of the hominin line. Autism is thus part of the shared ape genome (Marques-Bonet, Eichler 2009, Dumas et al. 2012) with autistic traits apparent in chimpanzees (Marrus et al. 2011, Faughn et al. 2015) and autism genes also found in other primates including macaques (Yoshida et al. 2016). These genes play a role in the 'evolvability'

or capacity to adapt of the ape and human genome (Gualtieri 2014). Whilst the genetics of autism are complex, and over 1000 genes are involved in the risk of ASC (Liu et al. 2014), autism is found cross-culturally at similar rates (around 1-4% of the population) (Wakabayashi et al. 2007) and autism runs in families (52.4% heritability) (Baron-Cohen et al. 1998, Gaugler et al. 2014, Huguet et al. 2016). Whilst we often perceive autism spectrum conditions to be a 'disorder' they are best seen as an extreme of personality variation (Robinson et al. 2016).

The genetics of autism have been subject to certain misunderstandings. Pickard et al. (2011) describe autism as *only* occurring spontaneously or 'de novo' in palaeolithic populations and being necessarily highly disabling. Autism can appear spontaneously and such cases are typically associated with autism with intellectual impairment and the most severe disability. However essentially autism *with* and *without* intellectual disability are caused by separate genetic mechanisms, with the former being less prevalent. This more 'severe' form of autism is caused by de novo mutations and CNVs (copy number variation) which may become inherited but only account for approximately 5% of the heritability of autism and 30% of diagnoses. In contrast to the conclusion presented by Pickard et.al (2011) most cases of autism spectrum conditions (about 70%) occur through inherited genetics and are typically cases without intellectual impairment, previously often termed Asperger Syndrome (Iossifov et al. 2014, Ronemus et al. 2014). Autism without intellectual disability is coded by common variants called single nucleotide polymorphisms (SNPs) that have been shown to be under positive selection and are not necessarily disabling (Warrier et al. 2016, Polimanti, Gelernter 2017). Potentially thousands of SNPs that increase risk are scattered throughout the genome, which are thought to act additively (Klei et al. 2012). They also account for an estimated 95% of the heritable aspect of ASC (Gaugler et al. 2014, Huguet et al. 2016).

188 The fact of positive selection of autism without intellectual disability (which is not necessarily
189 disabling) suggests that these genes bring advantages, leading to survival and procreation. Whilst
190 there are those who suggest this positive selection would not have been present in the paleolithic,
191 there are a number of arguments to suggest that it would. Firstly, the genetic evidence confirms that
192 individuals with autism *were* present in the Palaeolithic. Secondly evidence is growing that some
193 advantageous elements related to genes associated with autism have been subject to positive
194 selection (Warrier et al. 2016, Polimanti, Gelernter 2017). Thirdly the phenotypes of those who have
195 autism spectrum conditions without intellectual disability carry a number of strengths including
196 significant perceptual abilities and special skills (Meilleur et al, 2015) improved concentration, ability
197 to recognise patterns, and strong factual memory (Lorenz & Heinitz, 2014) all likely to be of benefit
198 in Upper Paleolithic environments (Spikins, Wright and Hodgson, 2015). Lastly, the final piece of the
199 jigsaw is that the community they live in needs to value them and it is precisely this time in history
200 where Thorpe (2016) argues that the presence of empathic behaviour and caring should be treated
201 in the light of current evidence as the null hypothesis. Archaeological interpretations can no longer
202 discount the influence of individuals with ASC in past societies. Indeed Spikins et al. (2016) have
203 argued for example that the incorporation of autism is explained through understanding that autism
204 spectrum conditions are not asocial, but *differently social*, with individuals with autism without
205 intellectual impairment potentially bringing important skills and fulfilling important roles in society in
206 the past, as in the present.

207

208 Does this mean that talented individuals with ASC created some of the most exceptional depictions
209 in European Upper Palaeolithic art? Not necessarily. Exceptional precocious talent in realistic
210 depiction, associated with other traits such as focus on detail or overlapping forms, is also, rarely,
211 seen outside of autism. 'Autistic traits' are thus something of a misnomer, with their explanation
212 rightly lying beyond an extreme focus on ASC themselves.

213

214 Our closer consideration of the cognitive factors behind exceptional realism and other traits of
215 autism such as overlapping forms and precise detail, alongside our detailed large scale population
216 survey, suggests that the explanation for ‘autistic traits’ in Upper Palaeolithic art lies in *local*
217 *processing bias* (and detail-focus). Local processing bias is a cognitive bias which is very common in
218 ASC, but also present in some individuals without the condition.

219

220 **The cognitive basis for ‘autistic traits’ in art**

221

222 **Insights from research into exceptional talent in realistic depiction**

223 ‘Natural talent’ has a significant role in abilities to create realistic art, and an essential role in
224 exceptional realism in particular. Of course, as with other fields, practice has an important effect on
225 drawing skill (Campitelli, Gobet 2011, Hambrick et al. 2014). However motivations to practice are
226 influenced by talent (Winner, Drake 2013) and most significantly where it comes to exceptional
227 talent at realistic depiction, practice is no match for innate talent. Most of us can attain a certain
228 level of drawing realism through modest ability, training and practice when there is time to carefully
229 observe. However differences between trained and ‘natural talent’ are still very much apparent
230 (Drake 2014). Spontaneous drawing from memory of those without exceptional natural talent will
231 lack realism whilst those who are naturally talented at realistic depiction can realistically and
232 accurately depict what they have seen with ease.

233

234 Exceptional talent is rare and is also usually evident in childhood (Drake et al. 2010, Drake & Winner
235 2013, Winner, Drake 2013, Drake 2014). In fact precocious artists begin to draw realistically by the
236 age of two, whilst even a year later typically children are still drawing only in abstractions and only
237 begin to draw three-dimensionally at around eight years old (Drake, Winner 2017).

238

239 Recent research on the basis for exceptional talent in realistic depiction has provided important
240 insights into what drives such talent. The *expression* of exceptional talents in realistic depiction
241 depends on a certain level of motor skills (Pring et al. 2010) as well as cultural support and
242 motivation (Winner, Drake 2013) but the underlying talent is based on a unique cognition. What
243 marks out individuals with a natural talent in realistic depiction as different is their abilities to
244 observe hidden forms and to segment a complex form mentally (Drake 2014). In effect they are
245 unusually able to *observe and mentally represent three-dimensional forms*. We take our
246 understanding of what we see for granted however we *interpret* forms in the world around us three-
247 dimensionally from what is presented to our visual field. Assuming normal vision and cognition we
248 can of course all see the world around us, and can find our way in three-dimensional space, however
249 the extent to which anyone does this by accurately observing and understanding forms rather than
250 constructing a generalised and coarse grain model varies. For this reason, if we are not naturally
251 talented at realistic depiction no drugs can make us spontaneously capable of producing realistic art
252 as the crucial element of realistic depiction lies *in years of what happens when we see* rather than
253 the moment of drawing itself.

254

255 In psychological terms people with a natural talent at realistic depiction share the perceptual-
256 cognitive trait of *local processing bias*. Talent at realistic drawing is determined by this trait
257 irrespective of gender, age, IQ or level of art instruction or practice (Drake et al. 2010, Winner &
258 Drake 2013, Drake 2014). The effect of how a local processing bias determines the realism of
259 drawings made by a child naturally talented in realistic depiction can be seen in figure 2. Child A (the
260 talented realist) has observed the ellipse of the top of the glass, and is able to mentally reconstruct
261 the shape of the corkscrew, such that their observation of detail and internal visual model leads to a

highly realistic depiction. Child B has neither observed this detail nor constructed a nuanced three-dimensional mental model of the objects (Drake 2014).

[INSERT FIGURE 2 HERE]

Local processing bias (also known as weak central coherence and detail focus) is measured through tests in abilities deciphering hidden forms, known as embedded figure tests (figure 3) and in reconstructing relationships between forms, known as block design test (figure 4) and is highly heritable (Happé et al. 2001; Briskman et al. 2001).

[INSERT FIGURE 3 HERE]

[INSERT FIGURE 4 HERE]

Navon (1977) and others have described the concept of global and local processing biases. When sensory stimuli (such as pictures) contain both global holistic information and details within them, we may be drawn to the overview or holistic information (global processing bias or global precedence) or we may be drawn initially to the detail within the picture (local processing bias). Whilst these are not mutually exclusive individuals may show a bias in one direction or another in the presence of differing stimuli and some of this is related to brain functioning. This is correlated with corpus callosum (CC) brain size, with the CC as the wiring relay station of the brain being a proxy for connectivity (Muller-Oehring et al, 2007).

Local processing bias, in effect ‘natural talent’ at observing and understanding forms is not only evident in many examples of Upper Palaeolithic art, such as the lions depicted at Chauvet Cave (*figure 1*) but also in other areas of Upper Palaeolithic material culture. Embedded figures are a frequent theme in mobiliary art for example, with overlapping forms often cleverly constructed

within a depiction (figure 5). Whilst many of us struggle to see these embedded figures before they are pointed out to us those with local processing bias can identify them easily. A remarkable understanding of three-dimensional relationships is also seen in figurines such as the 'lion headed man' figurine from Stadel Cave in south-west Germany (Conard 2003, Kind et al. 2014). Moreover European Upper Palaeolithic flintwork shows remarkable attention to precise form and detail (Sinclair 2015). Researchers in exceptional artist talent in realistic depiction also note the unusual similarity between the work of those with such talent today and that of Upper Palaeolithic artists (Drake, Winner 2017).

[INSERT FIGURE 5 HERE]

The effects of *our surroundings* as we develop on our abilities at realistic depiction are minor compared to the effects of innate local processing bias (or 'talent'). Modern hunter-gatherer populations and other non-industrialised or literate societies do show a measurable enhancement in some elements of observation over modern industrialised societies, for example particularly the capacity to be less influenced by optical illusions (Rozin 2010:64). However there is no unusual realism in the drawings of those modern hunter-gatherers who have been studied (Segall et al. 1966). Indeed the general tendency of hunter-gatherers taken as a group *as a whole* are not towards any more local processing style but a more global one, observing forms in terms of overall shapes rather than details (Uskul et al. 2008; Reyes-García et al. 2016), as seen in depictions of faces (Segall et al. 1966). This makes sense in that overall a quick visual and cognitive appraisal is the optimum strategy in a hunting and gathering context where immediate recognition of predators and prey are needed (Bentley, Deregowski 1987). This doesn't mean that local processing bias and attention to details rather than 'the whole' might not have carried advantages in certain specific environments in the past.

313

314 **The relationship between local processing bias and autism**

315 Some of the most famous examples of exceptional talent at realistic depiction are those of artists
316 who are also autistic, with Nadia being a particularly good example. This relationship only makes
317 sense when we understand elements of the cognitive basis for autism spectrum conditions. Local
318 processing bias is strongly associated with autism. There is good evidence that seeing the world
319 through a local processing bias or ‘not seeing the wood for the trees’ is a key feature of the
320 condition (Behrmann et al. 2006; Happé, Frith 2006), as well as a driver for many autistic talents
321 (Happe, Vital 2009). Global processing is not *impossible* for most individuals with ASC, but is more
322 difficult and demands effort (Koldewyn et al. 2013, Stevenson et al. 2016). A meta-analysis of visuo-
323 spatial performance tests in autism spectrum disorders shows superior performance in both
324 embedded figures testing and block design (Muth et al, 2014) and another meta-analysis suggests
325 slower global processing in ASD (Van der Hallen et al, 2015). It is suggested that these differences
326 are related to differences in brain connectivity (Belmonte et al, 2004) and that they profoundly
327 affect how different individuals interact with their material and social worlds. There is wide
328 heterogeneity, which is perhaps not surprising given both wide variability across the autism
329 spectrum in terms of symptomatology and intelligence, and also the presence of special isolated
330 skills in only three fifths of children with autism (Meilleur et al, 2015).

331

332 The influence of local processing bias is clear in the work of talented artists with autism. We can
333 recognise the same pattern of observation and cognitive reconstruction of three dimensional form in
334 the work of the talented autistic artist Stephen Wiltshire, who can draw all of New York from a
335 twenty minute helicopter ride, as we see in preciously realistic artist without autism (Wiltshire,
336 Casson 1987; Wiltshire 1989). Equally the contrast between Nadia’s drawings (referred to by
337 Humphrey (1998)) and those of a typical developing child without autism also illustrate Nadia’s

marked local processing bias. Thus the differences between the two share the same features as those observed between the two children with and without exceptional talent above (*figure 6*). Nadia's drawing is not a photographic representation of a scene, but she has observed the details of edges and forms when she saw a horse and rider, cognitively reconstructed a three-dimensional and detailed form from which she interpolates edges and thus the bounding lines which she draws. A typically developing child of the same age has however observed and mentally modelled a simpler representation of a horse and has drawn this (without for example the three-dimensional complexity needed to deal with overlapping legs). The complex mental representation of form associated with local processing bias is also even seen in the drawings of a child with Asperger Syndrome who is not a precociously talented artist but nonetheless shows the remarkable observation and three-dimensional understanding (*figure 7*) often seen in talented art of individuals with autism (Mottron and Belleville 1993).

[INSERT FIGURE 6 HERE]

[INSERT FIGURE 7 HERE]

Local processing bias is an explanation for some of the talents in other spheres which are associated with ASC, such as those in engineering domains for example (Happé et al. 2001; Briskman et al. 2001). Thus the cognitive skills inherent in talents in realistic depiction are shared with other careers and interests. Drake and Winner describe two children with exceptional talent at realistic depiction whose analytical understanding of natural forms seem to lead them to careers in natural science rather than art for example (Drake, Winner 2017). One of the authors (BW) who has run many groups with children on the autism spectrum has seen numerous children over the years with exceptional artistic talent go on to University or into careers in animation, art and a variety of other creative endeavours. Happé and Frith further argue that the advantages of an extreme cognitive

focus on detail to several realms make the persistence of individuals with local processing bias within the gene pool 'not hard to explain' (Happé, Frith 2006:16).

Local processing bias is a key element of autism, but is also seen in some individuals without ASC. Given the association with autism, it is not surprising that exceptional talents at realistic depiction are not unusual in those with Asperger Syndrome however. A conservative estimate of the percentages of such individuals with exceptional talent in realistic depiction is around 6% (Motttron et al. 2006) with recent research suggesting that the actual figure may be much times higher, with one large study suggested that 62% have special isolated skills (Meilleur et al. 2015). In our large scale study of over 1000 people carried out to better understand the relationship between perception, cognition, autism and artistic talent we found that individuals with a very high autism quotient (AQ) of 32 or above , which is taken as indicative of an autism spectrum condition within a population sample (Baron-Cohen et al. 2001) were statistically much more likely than neurotypical individuals (ie those with a lower AQ score) to have an interest in and experience of art outside of any school curriculumⁱ. Some element of autism thus may influence abilities or motivations to create art. We also found that the attention to detail score overall (in the autism and overall population) was also correlated with interest in and experience of artⁱⁱ. A local processing bias both enables a talent at realistic depiction and is associated with a heightened interest in depiction and motivation to draw.

Talents at realistic depiction are not particularly unusual within the autism spectrum population and are much rarer proportionately in the neurotypical population. In a study of 153 typically developing children who were 6-12 years old none showed a comparable level of skill for example (Drake, Winner 2013). Clearly the possibility that any individual with an exceptional talent in realistic depiction would also be given a modern diagnosis of autism would need to be researched, but is

likely to be reasonably high, even taking into account the low percentage of individuals with autism compared to the general population (*figure 8*)ⁱⁱⁱ. Naturally it is important to be cautious and to take into account the heterogeneity of genetic causes of autism (Rosti et al, 2014), the changes in autism diagnostic criteria over time (Volkmar & McPartland, 2014), lack of stability of individual diagnosis across time (Woolfenden et al, 2012; Ozonoff et al, 2015) which will all will affect interpretation of skill prevalence when comparing different population groups.

[INSERT FIGURE 8 HERE]

Perhaps more significantly outside of our modern diagnosis of ‘disorder’ which may not be a particularly helpful concept, individuals with exceptional talents in realistic depiction also commonly experience social traits associated with autism (Winner 2000). What are seen as three spheres of ‘deficits’ in autism - social impairment, communication impairment, and restricted and repetitive behaviours and interests - have a level of separate genetic control (Happé, Ronald 2008; Robinson et al. 2012) even though there are relationships between domains. Even outside of any diagnosis of autism a talent at realistic depiction is associated with a tendency towards sensory interests, and repetitive and compulsive behaviours (Drake et al. 2010, Robinson et al 2016). A *compulsion to draw*, driven by a primary sensory processing difference, may not always be socially popular with one’s peers but may nonetheless be an important factor in motivating exceptionally talented artists. Traits of autism can bring clearer disadvantages however and local processing bias tends to also be associated with some social deficits (Russell-Smith et al. 2012) and tendencies towards depression (de Fockert, Cooper 2014).

Exceptional talent comes at a price, whether that price fits our modern culturally defined definition of ‘autism’ or not.

413

414 **European Upper Palaeolithic art and ‘autistic traits’ in social context**

415

416 Undoubtedly social context had a significant role to play in how local processing bias became
417 expressed in talented works in realistic depiction in the European Upper Palaeolithic.

418

419 The social and cultural context influences the extent to which any natural talents in realistic
420 depiction would be held in high esteem. It is not uncommon for creative outputs that are not
421 directly functional to be held in high esteem in hunter-gatherer societies. Amongst the highly
422 egalitarian BaYaka for example those individuals who attain a level of prestige or status are those
423 with notable musical talent, with their music seen as vital to communal rituals (Lewis 2013). In some
424 contexts skills in realistic depiction will have been associated with a certain influence and prestige.
425 Zaidel for example notes that the Gola people regarded talented artists as special people, inspired by
426 unique forces (Dissanayake 2015 in Zaidel 2015). In other contexts however any extreme of local
427 processing bias (which might lead to talented realistic depiction) might bring no particular social gain
428 in terms of status or influence. Societies may either not create ‘art’ or create only highly symbolic
429 and non-realistic art. Bird-David for example demonstrates that an ideology of relatedness seen in
430 modern immediate return hunter-gatherers mitigates against the creation of figurative or
431 representational art as such art creates an ideologically problematic division between subject and
432 object (Bird-David 2006). Equally other societies place particular value on creating particularly highly
433 symbolised, engaging, creative or challenging art, which is not focused on realism (Morphy 2014).
434 The European Upper Palaeolithic may however have been a social context in which skills in realistic
435 depiction, and therefore local processing bias, were held in esteem, and any social deficits
436 supported, resulting both in the promotion of such talents and in the support of increased creation
437 of highly realistic and moving art images.

438

439 A certain *variation* in natural talent in the period, from which those who are more talented might be
440 drawn, is visible archaeologically. There is some evidence for ‘apprentices’ implying that skills
441 improved with practice (Rivero 2016). Nonetheless Fritz et al. (2015) illustrates the significance of
442 natural ability in comparison with experience. They compare two depictions on portable art objects
443 from the cave of La Vache -the first, a depiction of an aurochs, was created by someone skilled in the
444 technical process of engraving into bone, but with a poor drawing ability, whilst the second, a horse,
445 was created by someone with a natural drawing talent but poor technical ability at engraving into
446 bone (Fritz et al. 2015). They argue that ‘gifted’ individuals are likely to have been encouraged
447 especially if noticed at an early age.

448

449 Zaidel comments:

450 *‘Some individuals would have had more talent than others due to genetic variations in the*
451 *population, and those with more talent would have been entrusted with depicting ideas and the real*
452 *world.... Time was set aside for them and the rest of society provided support’..(Zaidel 2015:194)*

453

454 Other factors may also have coincided to place emphasis on local processing bias in the European
455 Upper Palaeolithic specifically. The ecological context can also play a role in encouraging local
456 processing bias for example. High latitude and cold environments (such as those in the European
457 Upper Palaeolithic) are challenging to survival with inherent unpredictability and risk. As such they
458 are good examples of contexts where technological skill is essential to survival, with precision,
459 reliability and complex design of hunting weapons necessary to avoid failure (Bleed 1986). It isn’t
460 difficult to see that the attention to detail, and engineering skill associated with local processing bias
461 may have been placed in high esteem in such contexts (Spikins et al. 2016; Spikins, Wright 2016).
462 Moreover the nature of hunting techniques, with an emphasis on finding and correctly identifying

prey at a distance from fragmented cues (Hodgson, Watson 2015) may also encourage a focus on fine details.

The integration of individuals with local processing bias, whether seen as important through technological or artistic talents, has a wider social and cultural significance. Spikins (2015) and Spikins et al. (2016) argue for the wider social significance of support for individuals with disabilities and vulnerabilities for example. In the case of those for whom local processing bias also brought with it traits of autism, compulsive behaviour patterns or certain social difficulties, emerging roles for their social and technical skills (Spikins et al. 2016) would explain the positive selection for autism genes through a balance of skills and deficits. This positive selection is not surprising as our cultural connotations of 'autism' might lead us to assume. Whilst some individuals with autism spectrum conditions today are severely disabled (particularly those with autism with intellectual impairment), a more usual pattern is that of individuals whose social abilities allow them to be fully integrated and whose particular cognitive strengths allow them to fulfil significant social and technical roles.

Conclusions

There is little question that amongst the corpus of European Upper Palaeolithic art there are many depictions, such as the frieze of lions at Chauvet Cave for example, which are the work of exceptionally talented artists. Rather than influenced by drug use, the similarities between such art and that of talented artists with autism are shown here to be a product of a cognitive condition - local processing bias - which brings with it exceptional abilities to observe and cognitively reconstruct forms. Local processing bias is common to those with exceptional talent in realistic depiction whether associated with an autism spectrum condition or not, and is a potentially significant area for future research.

488

489 'Autistic traits' in Upper Palaeolithic art do not necessarily signify the work of an individual
490 with autism. However, since local processing bias is common in autism and yet so rare in
491 neurotypical populations, it is inevitable that artists—who we might today characterise as
492 having an autism spectrum condition—played some role in the creation of some of the
493 exceptional art of the period. Nonetheless modern culturally constructed definitions of
494 health or disorder may not be particularly helpful in understanding the creation of Upper
495 Palaeolithic art. What is significant is that behind the most powerful and evocative images of
496 the Upper Palaeolithic lay a level of tolerance and understanding which allowed talents to
497 be encouraged and notable cognitive differences to be integrated and valued.

498

499

500

501 **Acknowledgements**

502

503 The first author would like to thank the John Templeton Foundation (Grant 59475) 'Hidden Depths:
504 the ancestry of our most human emotions', Tolerance theme, for support with research and writing
505 of this paper. We would also like to thank everyone who participated in our 'cognition, perception
506 and art' survey, and two anonymous reviewers for their helpful comments and suggestions.

507

508

509 **Abbreviations**

510

511 ASC: autism spectrum condition

512 SNP: single nucleotide polymorphism

513 CNV: copy number variation

References

- Baron-Cohen, Simon, Patrick Bolton, Sally Wheelwright, Victoria Scahill, Liz Short, Genevieve Mead & Alex Smith. 1998. Autism occurs more often in families of physicists, engineers, and mathematicians. *Autism: the international journal of research and practice* 2(3). 296–301. <http://citeseerx.ist.psu.edu/viewdoc/download?doi=10.1.1.178.132&rep=rep1&type=pdf>.
- Baron-Cohen, Simon, Sally Wheelwright, Richard Skinner, Joanne Martin & Emma Clubley. 2001. The Autism-Spectrum Quotient (AQ): Evidence from Asperger Syndrome/High-Functioning Autism, Males and Females, Scientists and Mathematicians. *Journal of autism and developmental disorders* 31(1). Kluwer Academic Publishers-Plenum Publishers. 5–17. doi:10.1023/A:1005653411471. <http://link.springer.com/article/10.1023/A:1005653411471> (8 August, 2016).
- Bednarik, Robert G. 2013. Brain Disorder and Rock Art. *Cambridge Archaeological Journal* 23(01). Cambridge University Press. 69–81. doi:10.1017/S095977431300005X. http://journals.cambridge.org/abstract_S095977431300005X (17 January, 2016).
- Bednarik, Robert G. 2016. *Myths about Rock Art*. Oxford, UK: Archaeopress. <https://market.android.com/details?id=book-QaZ9vgAACAAJ>.
- Behrmann, Marlene, Cibu Thomas & Kate Humphreys. 2006. Seeing it differently: visual processing in autism. *Trends in cognitive sciences* 10(6). Elsevier. 258–264. doi:10.1016/j.tics.2006.05.001. <http://dx.doi.org/10.1016/j.tics.2006.05.001>.
- Belmonte, M.K., Allen, G., Beckel-Mitchener, A., Boulanger, L.M., Carper, R.A. and Webb, S.J., 2004. Autism and abnormal development of brain connectivity. *Journal of Neuroscience*, 24(42), pp.9228–9231.
- Bentley, A. M. & J. B. Deregowski. 1987. Pictorial experience as a factor in the recognition of incomplete pictures. *Applied cognitive psychology* 1(3). John Wiley & Sons, Ltd. 209–216. doi:10.1002/acp.2350010306. <http://dx.doi.org/10.1002/acp.2350010306>.
- Bird-David, Nurit. 2006. Animistic epistemology: Why do some hunter-gatherers not depict animals? *Ethnos* 71(1). Taylor & Francis. 33–50. doi:10.1080/00141840600603152. <http://dx.doi.org/10.1080/00141840600603152>.
- Bleed, Peter. 1986. The Optimal Design of Hunting Weapons: Maintainability or Reliability. *American antiquity* 51(4). Society for American Archaeology. 737–747. doi:10.2307/280862. <http://www.jstor.org/stable/280862>.
- Bonvin, Christophe, Judit Horvath, Blaise Christe, Theodor Landis & Pierre R. Burkhard. 2007.

547 Compulsive singing: another aspect of punning in Parkinson's disease. *Annals of neurology*
548 62(5). 525–528. doi:10.1002/ana.21202. <http://dx.doi.org/10.1002/ana.21202>.

549 Briskman, J., U. Frith & F. Happé. 2001. Exploring the Cognitive Phenotype of Autism: Weak “Central
550 Coherence” in Parents and Siblings of Children with Autism: II. Real-life Skills and Preferences.
551 *Journal of child psychology and psychiatry, and allied disciplines* 42(3). Cambridge University
552 Press. 309–316. doi:10.1017/S0021963001006904.
553 [https://www.cambridge.org/core/journals/journal-of-child-psychology-and-psychiatry-and-](https://www.cambridge.org/core/journals/journal-of-child-psychology-and-psychiatry-and-allied-disciplines/article/exploring-the-cognitive-phenotype-of-autism-weak-central-coherence-in-parents-and-siblings-of-children-with-autism-ii-real-life-skills-and-preferences/EE3740E3E8EDB3693383C4E0DBC0E2EF)
554 [allied-disciplines/article/exploring-the-cognitive-phenotype-of-autism-weak-central-coherence-](https://www.cambridge.org/core/journals/journal-of-child-psychology-and-psychiatry-and-allied-disciplines/article/exploring-the-cognitive-phenotype-of-autism-weak-central-coherence-in-parents-and-siblings-of-children-with-autism-ii-real-life-skills-and-preferences/EE3740E3E8EDB3693383C4E0DBC0E2EF)
555 [in-parents-and-siblings-of-children-with-autism-ii-real-life-skills-and-](https://www.cambridge.org/core/journals/journal-of-child-psychology-and-psychiatry-and-allied-disciplines/article/exploring-the-cognitive-phenotype-of-autism-weak-central-coherence-in-parents-and-siblings-of-children-with-autism-ii-real-life-skills-and-preferences/EE3740E3E8EDB3693383C4E0DBC0E2EF)
556 [preferences/EE3740E3E8EDB3693383C4E0DBC0E2EF](https://www.cambridge.org/core/journals/journal-of-child-psychology-and-psychiatry-and-allied-disciplines/article/exploring-the-cognitive-phenotype-of-autism-weak-central-coherence-in-parents-and-siblings-of-children-with-autism-ii-real-life-skills-and-preferences/EE3740E3E8EDB3693383C4E0DBC0E2EF) (13 April, 2017).

557 Campitelli, Guillermo & Fernand Gobet. 2011. Deliberate Practice. *Current directions in psychological*
558 *science* 20(5). 280–285. doi:10.1177/0963721411421922.
559 <http://dx.doi.org/10.1177/0963721411421922>.

560 Canesi, M., M. L. Rusconi, I. U. Isaias & G. Pezzoli. 2012. Artistic productivity and creative thinking in
561 Parkinson's disease. *European journal of neurology: the official journal of the European*
562 *Federation of Neurological Societies* 19(3). Blackwell Publishing Ltd. 468–472.
563 doi:10.1111/j.1468-1331.2011.03546.x. <http://dx.doi.org/10.1111/j.1468-1331.2011.03546.x>.

564 Conard, Nicholas J. 2003. Palaeolithic ivory sculptures from southwestern Germany and the origins
565 of figurative art. *Nature* 426(6968). nature.com. 830–832. doi:10.1038/nature02186.
566 <http://dx.doi.org/10.1038/nature02186>.

567 De Rios, M. D. & O. Janiger. 2003. *LSD, spirituality, and the creative process: Based on the*
568 *groundbreaking research of Oscar Janiger, MD*. Maine USA: Park Street Press..

569 Dissanayake, Ellen. 2015. *What Is Art For?* University of Washington Press: Washington, USA

570 Drake, Jennifer E. 2014. Knowing how to look predicts the ability to draw realistically. *The British*
571 *journal of developmental psychology* 32(4). 397–414. doi:10.1111/bjdp.12048.
572 <http://dx.doi.org/10.1111/bjdp.12048>.

573 Drake, Jennifer E., Amanda Redash, Katelyn Coleman, Jennifer Haimson & Ellen Winner. 2010.
574 “Autistic” Local Processing Bias also Found in Children Gifted in Realistic Drawing. *Journal of*
575 *autism and developmental disorders* 40(6). Springer US. 762–773. doi:10.1007/s10803-009-
576 0923-0. <https://link.springer.com/article/10.1007/s10803-009-0923-0> (18 March, 2017).

577 Drake, Jennifer E. & Ellen Winner. 2013. Children gifted in drawing. *Gifted Education International*
578 29(2). 125–139. doi:10.1177/0261429412447708.
579 <http://dx.doi.org/10.1177/0261429412447708>.

580 Drake, Jennifer E. & Ellen Winner. 2017. Predicting Artistic Brilliance. *Scientific American* 26. Nature
581 Publishing Group. 12–18. doi:10.1038/scientificamericancreativity0317-12.
582 <http://dx.doi.org/10.1038/scientificamericancreativity0317-12> (8 April, 2017).

583 Faughn, Carley, Natasha Marrus, Jeremy Shuman, Stephen R. Ross, John N. Constantino, John R.
584 Pruett Jr & Daniel J. Povinelli. 2015. Brief Report: Chimpanzee Social Responsiveness Scale
585 (CSRS) Detects Individual Variation in Social Responsiveness for Captive Chimpanzees. *Journal of*
586 *autism and developmental disorders* 45(5). Springer. 1483–1488. doi:10.1007/s10803-014-
587 2273-9. <http://dx.doi.org/10.1007/s10803-014-2273-9>.

588 Fockert, Jan W. de & Andrew Cooper. 2014. Higher levels of depression are associated with reduced
589 global bias in visual processing. *Cognition & emotion* 28(3). 541–549.
590 doi:10.1080/02699931.2013.839939. <http://dx.doi.org/10.1080/02699931.2013.839939>.

591 Fritz, C., & Tosello, G. 2000. Observations Techniques Sur Le Panneau Des Chevaux de La Grotte
592 Chauvet (Ardèche): L'exemple Des Rhinocéros Affrontés. *INORA: International Newsletter on*
593 *Rock Art* 26. *Ministère de la Culture*:23–30.

594 Fritz, C., & Tosello, G. (2007). The hidden meaning of forms: methods of recording Paleolithic
595 parietal art. *Journal of Archaeological Method and Theory* 14(1), 48-80.

596 Fritz, Carole, Gilles Tosello & Margaret W. Conkey. 2015. Reflections on the Identities and Roles of
597 the Artists in European Paleolithic Societies. *Journal of Archaeological Method and Theory*
598 23(4). Springer US. 1307–1332. doi:10.1007/s10816-015-9265-8.
599 <http://link.springer.com/article/10.1007/s10816-015-9265-8> (3 January, 2017).

600 Gaugler, Trent, Lambertus Klei, Stephan J. Sanders, Corneliu A. Bodea, Arthur P. Goldberg, Ann B.
601 Lee, Milind Mahajan, et al. 2014. Most genetic risk for autism resides with common variation.
602 *Nature genetics* 46(8). 881–885. doi:10.1038/ng.3039. <http://dx.doi.org/10.1038/ng.3039>.

603 Gualtieri, C. Thomas. 2014. Autism and Schizophrenia Are Disorders of Evolvability. *Open journal of*
604 *medical psychology* 2014. Scientific Research Publishing. [http://file.scirp.org/Html/7-](http://file.scirp.org/Html/7-2250080_42577.htm)
605 2250080_42577.htm.

606 Guerra-Doce, Elisa. 2015. Psychoactive Substances in Prehistoric Times: Examining the
607 Archaeological Evidence. *Time and Mind* 8(1). 91–112. doi:10.1080/1751696X.2014.993244.
608 <http://www.tandfonline.com/doi/abs/10.1080/1751696X.2014.993244>.

609 Hambrick, David Z., Frederick L. Oswald, Erik M. Altmann, Elizabeth J. Meinz, Fernand Gobet &
610 Guillermo Campitelli. 2014. Deliberate practice: Is that all it takes to become an expert?
611 *Intelligence* 45. Elsevier. 34–45.
612 <http://www.sciencedirect.com/science/article/pii/S0160289613000421>.

613 Happé, F., U. Frith & J. Briskman. 2001. Exploring the Cognitive Phenotype of Autism: Weak “Central
614 Coherence” in Parents and Siblings of Children with Autism: I. Experimental Tests. *Journal of*
615 *child psychology and psychiatry, and allied disciplines* 42(3). Cambridge University Press. 299–
616 307. doi:10.1017/S0021963001006916. [https://www.cambridge.org/core/journals/journal-of-](https://www.cambridge.org/core/journals/journal-of-child-psychology-and-psychiatry-and-allied-disciplines/article/exploring-the-cognitive-phenotype-of-autism-weak-central-coherence-in-parents-and-siblings-of-children-with-autism-i-experimental-tests/E34CF2ADC47C9A5DE9781609C50DAAB0)
617 [child-psychology-and-psychiatry-and-allied-disciplines/article/exploring-the-cognitive-](https://www.cambridge.org/core/journals/journal-of-child-psychology-and-psychiatry-and-allied-disciplines/article/exploring-the-cognitive-phenotype-of-autism-weak-central-coherence-in-parents-and-siblings-of-children-with-autism-i-experimental-tests/E34CF2ADC47C9A5DE9781609C50DAAB0)
618 [phenotype-of-autism-weak-central-coherence-in-parents-and-siblings-of-children-with-autism-](https://www.cambridge.org/core/journals/journal-of-child-psychology-and-psychiatry-and-allied-disciplines/article/exploring-the-cognitive-phenotype-of-autism-weak-central-coherence-in-parents-and-siblings-of-children-with-autism-i-experimental-tests/E34CF2ADC47C9A5DE9781609C50DAAB0)
619 [i-experimental-tests/E34CF2ADC47C9A5DE9781609C50DAAB0](https://www.cambridge.org/core/journals/journal-of-child-psychology-and-psychiatry-and-allied-disciplines/article/exploring-the-cognitive-phenotype-of-autism-weak-central-coherence-in-parents-and-siblings-of-children-with-autism-i-experimental-tests/E34CF2ADC47C9A5DE9781609C50DAAB0) (13 April, 2017).

620 Happé, Francesca & Uta Frith. 2006. The weak coherence account: detail-focused cognitive style in
621 autism spectrum disorders. *Journal of autism and developmental disorders* 36(1). 5–25.
622 doi:10.1007/s10803-005-0039-0. <http://dx.doi.org/10.1007/s10803-005-0039-0>.

623 Happé, Francesca & Angelica Ronald. 2008. The “fractionable autism triad”: a review of evidence
624 from behavioural, genetic, cognitive and neural research. *Neuropsychology review* 18(4).
625 Springer. 287–304. doi:10.1007/s11065-008-9076-8. [http://dx.doi.org/10.1007/s11065-008-](http://dx.doi.org/10.1007/s11065-008-9076-8)
626 [9076-8](http://dx.doi.org/10.1007/s11065-008-9076-8).

627 Happe, F. & P. Vital. 2009. What aspects of autism predispose to talent? *Philosophical transactions of*
628 *the Royal Society of London. Series B, Biological sciences* 364(1522). 1369–1375.
629 doi:10.1098/rstb.2008.0332.
630 <http://rstb.royalsocietypublishing.org/cgi/doi/10.1098/rstb.2008.0332>.

631 Haworth, K. 2006. Upper Paleolithic art, autism, and cognitive style: Implications for the evolution of
632 language. *Semiotica*, 2006(162), 127-174.

633 Hodgson, Derek & Benjamin Watson. 2015. The visual brain and the early depiction of animals in
634 Europe and Southeast Asia. *World archaeology* 47(5). Routledge. 776–791.
635 doi:10.1080/00438243.2015.1074871.

636 Huguet, Guillaume, Marion Benabou & Thomas Bourgeron. 2016. The Genetics of Autism Spectrum
637 Disorders. In Paolo Sassone-Corsi & Yves Christen (eds.), *A Time for Metabolism and Hormones*,
638 101–129. (Research and Perspectives in Endocrine Interactions). Springer International
639 Publishing.

640 Humphrey, Nicholas. 1998. Cave Art, Autism, and the Evolution of the Human Mind. *Cambridge*
641 *Archaeological Journal* 8(02). Cambridge University Press. 165–191.
642 doi:10.1017/S0959774300001827.
643 http://journals.cambridge.org/abstract_S0959774300001827 (17 January, 2016).

644 Humphrey, Nicholas. 2002. Commentary on Michael Winkelman, “Shamanism and Cognitive
645 Evolution.” *Cambridge Archaeological Journal* 12(1). 91–93. doi:10.1017/S0959774302000045.

646 <http://philpapers.org/rec/HUMCOM>.

647 Muth, A., Hönekopp, J. and Falter, C.M., 2014. Visuo-spatial performance in autism: a meta-analysis.

648 *Journal of Autism and Developmental Disorders*, 44(12), pp.3245-3263.

649 Iossifov, Ivan, Brian J. O’Roak, Stephan J. Sanders, Michael Ronemus, Niklas Krumm, Dan Levy, Holly

650 A. Stessman, et al. 2014. The contribution of de novo coding mutations to autism spectrum

651 disorder. *Nature* 515(7526). 216–221. doi:10.1038/nature13908.

652 <http://dx.doi.org/10.1038/nature13908>.

653 Janiger, O. and De Rios, M.D., 1989. LSD and creativity. *Journal of psychoactive drugs* 21(1), pp.129-

654 134.

655 Kellman, Julia. 1998. Ice Age Art, Autism, and Vision: How We See/How We Draw. *Studies in Art*

656 *Education* 39(2). National Art Education Association. 117–131. doi:10.2307/1320464.

657 <http://www.jstor.org/stable/1320464>.

658 Kind, Claus-Joachim, Nicole Ebinger-Rist, Sibylle Wolf, Thomas Beutelspacher & Kurt Wehrberger.

659 2014. The smile of the Lion Man. Recent excavations in Stadel Cave (Baden-Württemberg,

660 southwestern Germany) and the restoration of the famous Upper Palaeolithic figurine. *Quartär*

661 61. academia.edu. 129–145.

662 http://www.academia.edu/download/41188807/Kind_et_al_LionMan_QU_61.pdf.

663 Klei, Lambertus, Stephan J. Sanders, Michael T. Murtha, Vanessa Hus, Jennifer K. Lowe, A. Jeremy

664 Willsey, Daniel Moreno-De-Luca, et al. 2012. Common genetic variants, acting additively, are a

665 major source of risk for autism. *Molecular autism* 3(1). 9. doi:10.1186/2040-2392-3-9.

666 <http://dx.doi.org/10.1186/2040-2392-3-9>.

667 Koldewyn, Kami, Yuhong V. Jiang, Sarah Weigelt & Nancy Kanwisher. 2013. Global/local processing in

668 autism: not a disability, but a disinclination. *Journal of autism and developmental disorders*

669 43(10). 2329–2340. doi:10.1007/s10803-013-1777-z. [http://dx.doi.org/10.1007/s10803-013-](http://dx.doi.org/10.1007/s10803-013-1777-z)

670 [1777-z](http://dx.doi.org/10.1007/s10803-013-1777-z).

671 Lewis, Jerome. 2013. A cross-cultural perspective on the significance of music and dance to culture

672 and society insight from BaYaka pygmies. In Michael A. Arbib (ed.), *Language, Music, and the*

673 *Brain*, 45–65. Cambridge, Massachusetts, USA: MIT Press.

674 Liu, Li, Jing Lei, Stephan J. Sanders, Arthur Jeremy Willsey, Yan Kou, Abdullah Ercument Cicek,

675 Lambertus Klei, et al. 2014. DAWN: a framework to identify autism genes and subnetworks

676 using gene expression and genetics. *Molecular autism* 5(1). 22. doi:10.1186/2040-2392-5-22.

677 <http://dx.doi.org/10.1186/2040-2392-5-22>.

678 Lorenz, T. and Heinitz, K., 2014. Aspergers–Different, Not Less: Occupational Strengths and Job

679 Interests of Individuals with Asperger's Syndrome. *PloS one*, 9(6), p.e100358.

680 Marques-Bonet, T. & E. E. Eichler. 2009. The evolution of human segmental duplications and the
681 core duplicon hypothesis. *Cold Spring Harbor symposia on quantitative biology* 74. 355–362.
682 doi:10.1101/sqb.2009.74.011. <http://dx.doi.org/10.1101/sqb.2009.74.011>.

683 Marrus, Natasha, Carley Faughn, Jeremy Shuman, Steve E. Petersen, John N. Constantino, Daniel J.
684 Povinelli & John R. Pruett Jr. 2011. Initial Description of a Quantitative, Cross-Species
685 (Chimpanzee–Human) Social Responsiveness Measure. *Journal of the American Academy of*
686 *Child and Adolescent Psychiatry* 50(5). 508–518. doi:10.1016/j.jaac.2011.01.009.
687 <http://www.sciencedirect.com/science/article/pii/S0890856711000566>.

688 Meilleur, Andrée-Anne S., Patricia Jelenic & Laurent Mottron. 2015. Prevalence of clinically and
689 empirically defined talents and strengths in autism. *Journal of autism and developmental*
690 *disorders* 45(5). 1354–1367. doi:10.1007/s10803-014-2296-2.
691 <http://dx.doi.org/10.1007/s10803-014-2296-2>.

692 Morphy, Howard. 2014. *Animals Into Art*. Abingdon, Uk: Routledge.

693 Mottron, L. and Belleville, S., 1993. A study of perceptual analysis in a high-level autistic subject with
694 exceptional graphic abilities. *Brain and cognition*, 23(2), pp.279-309.

695 Mottron, Laurent, Michelle Dawson, Isabelle Soulières, Benedicte Hubert & Jake Burack. 2006.
696 Enhanced perceptual functioning in autism: an update, and eight principles of autistic
697 perception. *Journal of autism and developmental disorders* 36(1). 27–43. doi:10.1007/s10803-
698 005-0040-7. <http://dx.doi.org/10.1007/s10803-005-0040-7>.

699 Müller-Oehring, E.M., Schulte, T., Raassi, C., Pfefferbaum, A. and Sullivan, E.V., 2007. Local–global
700 interference is modulated by age, sex and anterior corpus callosum size. *Brain Research*, 1142,
701 pp.189-205).

702 Muth, Anne, Johannes Hönekopp, and Christine M. Falter. 2014. Visuo-Spatial Performance in
703 Autism: A Meta-Analysis. *Journal of Autism and Developmental Disorders* 44 (12):3245–63.

704 Navon, D., 1977. Forest before trees: The precedence of global features in visual
705 perception. *Cognitive psychology* 9(3), pp.353-383.

706 Oksenberg, Nir, Laurie Stevison, Jeffrey D. Wall & Nadav Ahituv. 2013. Function and regulation of
707 AUTS2, a gene implicated in autism and human evolution. *PLoS genetics* 9(1). e1003221.
708 doi:10.1371/journal.pgen.1003221. <http://dx.doi.org/10.1371/journal.pgen.1003221>.

709 Ozonoff, S., Young, G.S., Landa, R.J., Brian, J., Bryson, S., Charman, T., Chawarska, K., Macari, S.L.,
710 Messinger, D., Stone, W.L. and Zwaigenbaum, L., 2015. Diagnostic stability in young children at
711 risk for autism spectrum disorder: a baby siblings research consortium study. *Journal of Child*

712 *Psychology and Psychiatry*, 56(9), pp.988-998.

713 Pickard, Catriona, Ben Pickard & Clive Bonsall. 2011. Autistic Spectrum Disorder in Prehistory.
 714 *Cambridge Archaeological Journal* 21(03). Cambridge University Press. 357–364.
 715 doi:10.1017/S0959774311000412.
 716 http://journals.cambridge.org/abstract_S0959774311000412 (28 June, 2016).

717 Polimanti, Renato & Joel Gelernter. 2017. Widespread signatures of positive selection in common
 718 risk alleles associated to autism spectrum disorder. *PLoS genetics* 13(2). e1006618.
 719 doi:10.1371/journal.pgen.1006618. <http://dx.doi.org/10.1371/journal.pgen.1006618>.

720 Pring, Linda, Nicola Ryder, Laura Crane & Beate Hermelin. 2010. Local and global processing in
 721 savant artists with autism. *Perception* 39(8). pec.sagepub.com. 1094–1103. doi:10.1068/p6674.
 722 <http://dx.doi.org/10.1068/p6674>.

723 Reyes-García, Victoria, Aili Pyhälä, Isabel Díaz-Reviriego, Romain Duda, Álvaro Fernández-Llamazares,
 724 Sandrine Gallois, Maximilien Guèze & Lucenteza Napitupulu. 2016. Schooling, Local Knowledge
 725 and Working Memory: A Study among Three Contemporary Hunter-Gatherer Societies. *PloS one*
 726 11(1). e0145265. doi:10.1371/journal.pone.0145265.
 727 <http://dx.doi.org/10.1371/journal.pone.0145265>.

728 Rivero, Olivia. 2016. Master and Apprentice: Evidence for Learning in Palaeolithic Portable Art.
 729 *Journal of Archaeological Science* 75 :89–100.

730 Robinson, E. B., B. St Pourcain, V. Anttila & J. A. Kosmicki. 2016. Genetic risk for autism spectrum
 731 disorders and neuropsychiatric variation in the general population. *Genetics*. [nature.com](http://www.nature.com/ng/journal/v48/n5/abs/ng.3529.html).
 732 <http://www.nature.com/ng/journal/v48/n5/abs/ng.3529.html>.

733 Robinson, Elise B., Karestan C. Koenen, Marie C. McCormick, Kerim Munir, Victoria Hallett, Francesca
 734 Happé, Robert Plomin & Angelica Ronald. 2012. A multivariate twin study of autistic traits in 12-
 735 year-olds: testing the fractionable autism triad hypothesis. *Behavior genetics* 42(2). Springer.
 736 245–255. doi:10.1007/s10519-011-9500-3. <http://dx.doi.org/10.1007/s10519-011-9500-3>.

737 Ronemus, Michael, Ivan Iossifov, Dan Levy & Michael Wigler. 2014. The role of de novo mutations in
 738 the genetics of autism spectrum disorders. *Nature reviews. Genetics* 15(2). 133–141.
 739 doi:10.1038/nrg3585. <http://dx.doi.org/10.1038/nrg3585>.

740 Rosti, R.O., Sadek, A.A., Vaux, K.K. and Gleeson, J.G., 2014. The genetic landscape of autism
 741 spectrum disorders. *Developmental Medicine & Child Neurology*, 56(1), pp.12-18.

742 Rozin, Paul. 2010. The weirdest people in the world are a harbinger of the future of the world. *The*
 743 *Behavioral and brain sciences* 33(2-3). Cambridge Univ Press. 108–109.
 744 http://journals.cambridge.org/article_S0140525X10000312.

- Russell-Smith, Suzanna N., Murray T. Maybery, Donna M. Bayliss & Adelln A. H. Sng. 2012. Support for a link between the local processing bias and social deficits in autism: an investigation of embedded figures test performance in non-clinical individuals. *Journal of autism and developmental disorders* 42(11). 2420–2430. doi:10.1007/s10803-012-1506-z. <http://dx.doi.org/10.1007/s10803-012-1506-z>.
- Schartner, Michael M., Robin L. Carhart-Harris, Adam B. Barrett, Anil K. Seth & Suresh D. Muthukumaraswamy. 2017. Increased spontaneous MEG signal diversity for psychoactive doses of ketamine, LSD and psilocybin. *Scientific reports* 7. 46421. doi:10.1038/srep46421. <http://dx.doi.org/10.1038/srep46421>.
- Segall, Marshall H., Donald Thomas Campbell & Melville Jean Herskovits. 1966. *The influence of culture on visual perception*. Indianapolis, USA: Bobbs-Merrill. <http://www.web.mit.edu/allanmc/www/socialperception14.pdf>.
- Sessa, B. 2008. Is it time to revisit the role of psychedelic drugs in enhancing human creativity? *Journal of psychopharmacology* 22(8). 821–827. doi:10.1177/0269881108091597. <http://dx.doi.org/10.1177/0269881108091597>.
- Sinclair, Anthony. 2015. All in a day's work? Early conflicts in expertise, life history and time management. In F. Coward, R. Hosfield, M. Pope & F. Wenban-Smith (ed.), *Settlement, Society and Cognition in Human Evolution*, 94–116. Cambridge, UK: Cambridge University Press.
- Spikins, Penny. 2009. Autism, the integrations of “difference” and the origins of modern human behaviour. *Cambridge Archaeological Journal* 19(02). Cambridge Univ Press. 179–201. http://journals.cambridge.org/abstract_S0959774309000262.
- Spikins, Penny. 2015. *How Compassion Made Us Human: The Evolutionary Origins of Tenderness, Trust and Morality*. Barnsley, UK: Pen and Sword.
- Spikins, Penny & Barry Wright. 2016. *The Prehistory of Autism*. Rounded Globe. <https://roundedglobe.com/books/9673edbf-0ba5-47b1-97bd-16ef244fd148/The%20Prehistory%20of%20Autism/>.
- Spikins, Penny, Barry Wright & Derek Hodgson. 2016. Are there alternative adaptive strategies to human pro-sociality? The role of collaborative morality in the emergence of personality variation and autistic traits. *Time and Mind* 9(4). 289–313. doi:10.1080/1751696X.2016.1244949. <http://dx.doi.org/10.1080/1751696X.2016.1244949>.
- Stevenson, Ryan A., Sol Z. Sun, Naomi Hazlett, Jonathan S. Cant, Morgan D. Barense & Susanne Ferber. 2016. Seeing the Forest and the Trees: Default Local Processing in Individuals with High Autistic Traits Does Not Come at the Expense of Global Attention. *Journal of autism and*

778 *developmental disorders*. doi:10.1007/s10803-016-2711-y. [http://dx.doi.org/10.1007/s10803-](http://dx.doi.org/10.1007/s10803-016-2711-y)
779 016-2711-y.

780 Thorpe, Nick. 2016. The Palaeolithic Compassion Debate—Alternative Projections of Modern-Day
781 Disability into the Distant Past. *Care in the Past: Archaeological and Interdisciplinary*
782 *Perspectives*. Oxbow Books: Oxford: 93.

783 Tréhin, P. 2003. Palaeolithic art and autistic savant syndrome. *Autism Europe Conference, Lisbon*
784 2003. Unpublished presentation.

785 Uskul, Ayse K., Shinobu Kitayama & Richard E. Nisbett. 2008. Ecocultural basis of cognition: farmers
786 and fishermen are more holistic than herders. *Proceedings of the National Academy of Sciences*
787 *of the United States of America* 105(25). 8552–8556. doi:10.1073/pnas.0803874105.
788 <http://dx.doi.org/10.1073/pnas.0803874105>.

789 Van der Hallen, R., Evers, K., Brewaeys, K., Van den Noortgate, W. and Wagemans, J., 2015. Global
790 processing takes time: A meta-analysis on local–global visual processing in ASD. *Psychological*
791 *Bulletin*, Vol 141(3), 549-573

792 Volkmar, F.R. and McPartland, J.C., 2014. From Kanner to DSM-5: autism as an evolving diagnostic
793 concept. *Annual review of clinical psychology*, 10, pp.193-212.

794 Wakabayashi, Akio, Simon Baron-Cohen, Tokio Uchiyama, Yuko Yoshida, Miho Kuroda & Sally
795 Wheelwright. 2007. Empathizing and systemizing in adults with and without autism spectrum
796 conditions: cross-cultural stability. *Journal of autism and developmental disorders* 37(10). 1823–
797 1832. doi:10.1007/s10803-006-0316-6. <http://dx.doi.org/10.1007/s10803-006-0316-6>.

798 Warriar, Varun, Richard A. I. Bethlehem, Daniel Geschwind & Simon Baron-Cohen. 2016. Genetic
799 overlap between educational attainment, schizophrenia and autism. *bioRxiv*.
800 doi:10.1101/093575. <http://biorxiv.org/content/early/2016/12/12/093575> (18 December,
801 2016).

802 Wiltshire, Stephen. 1989. *Cities*. London, UK: Dent.

803 Wiltshire, Stephen & Hugh Maxwell Sir Casson. 1987. *Drawings*. London, UK: Dent.

804 Winner, E. 2000. The origins and ends of giftedness. *The American psychologist* 55(1). 159–169.
805 <https://www.ncbi.nlm.nih.gov/pubmed/11392860>.

806 Winner, Ellen & Jennifer E. Drake. 2013. The rage to master: The decisive role of talent in the visual
807 arts. In Scott B Kaufman (ed.) *The complexity of greatness: Beyond talent or practice*. Oxford
808 University Press: Oxford. 333–366.

809 Woolfenden, S., Sarkozy, V., Ridley, G. and Williams, K., 2012. A systematic review of the diagnostic
810 stability of autism spectrum disorder. *Research in Autism Spectrum Disorders* 6(1), pp.345-354.

811 Yoshida, Kyoko, Yasuhiro Go, Itaru Kushima, Atsushi Toyoda, Asao Fujiyama, Hiroo Imai, Nobuhito
 812 Saito, Atsushi Iriki, Norio Ozaki & Masaki Isoda. 2016. Single-neuron and genetic correlates of
 813 autistic behavior in macaque. *Science Advances* 2(9). American Association for the
 814 Advancement of Science. e1600558. doi:10.1126/sciadv.1600558.
 815 <http://advances.sciencemag.org/content/2/9/e1600558> (26 September, 2016).
 816 Zaidel, Dahlia W. 2014. Creativity, brain, and art: biological and neurological considerations.
 817 *Frontiers in human neuroscience* 8. 389. doi:10.3389/fnhum.2014.00389.
 818 <http://dx.doi.org/10.3389/fnhum.2014.00389>.
 819 Zaidel, Dahlia W. 2015. *Neuropsychology of Art: Neurological, Cognitive, and Evolutionary*
 820 *Perspectives*. Psychology Press. Hove, UK.

Figure Legends

Figure 1. The frieze of lions at Chauvet Cave shows traits in common with the art of exceptionally talented individuals with autism, including exceptional realism, precise detail, a focus on parts rather than wholes and overlapping forms. Source:

[https://commons.wikimedia.org/wiki/File:Lions_painting,_Chauvet_Cave_\(museum_replica\).jpg](https://commons.wikimedia.org/wiki/File:Lions_painting,_Chauvet_Cave_(museum_replica).jpg)

Figure 2: Vase with flowers and corkscrew drawn by a child with precocious realism (A) and a child without a gift at realistic depiction (B), both at ten years old, with photograph of the vase and corkscrew (after Drake et al 2010, figure 4, with kind permission). Pencil drawings shown at higher contrast for clarity.

Figure 3. Example of an embedded figures test. Participants are asked to identify the figure on the left within the figure on the right.

Figure 4. Example of a block design test. Participants are asked to move the blocks on the right to create the pattern on the left.

Figure 5. Example of portable art showing embedded figures (or overlapping forms). A) Plaquette 662 from Montrastruc, dated c 11,000 bp, shows five ibex cleverly depicted in different orientations on the plaquette B) & C) Plaquette 691 from the same site and date shows 3 horses, which share a tail, hindquarters and a penis and have separate heads, overlying a reindeer (images and photographs courtesy of the British Museum). Each plaquette illustrates a talent at creating and interpreting embedded figures.

Figure 6: Drawing of a horse by Nadia (A) and by a typically developing child of the same age (B)

Figure 7: Drawing of a bike by a child with Asperger's Syndrome A) at 2 years and B) at aged 4-5 years. Though this child does not have precocious drawing ability both depictions show an high level

851 understanding of three-dimensional forms and how they relate to each other based on local
852 processing bias.

853

854 **Figure 8.** Distribution of detail-focus scores for general (red line, AQ is less than 32) and ASC (blue
855 line, AQ is 32 or higher) population, based on data from a large scale population study of 1062
856 participants. The ASC population is substantially smaller than the neurotypical population in the
857 general population (typically about 4% of the total). When adjusted for a natural population
858 representation of ASC our data showed that at least 1 in 3 individuals at the highest detail score
859 (highest level of local processing bias) would also have an ASC.

860

861


862

863 **Figures**
864
865



866
867 *Figure 1*
868
869
870

871
872



873
874

A)

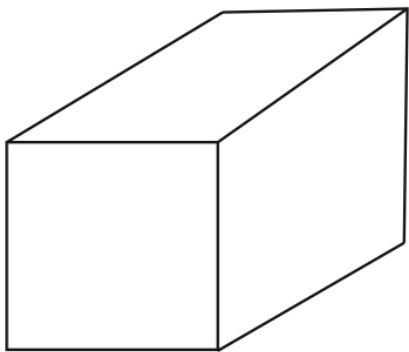
B)



875
876
877
878
879

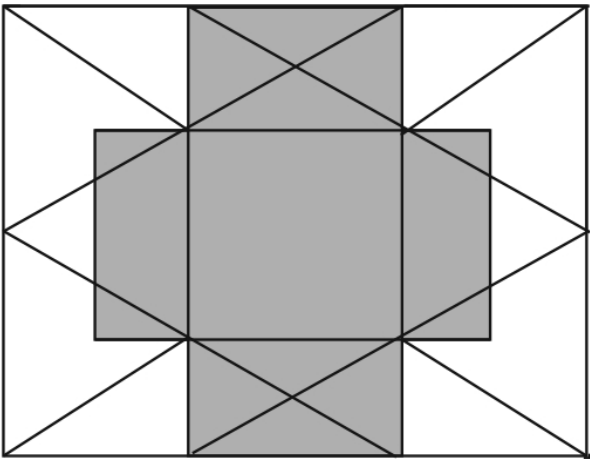
Figure 2

880
881

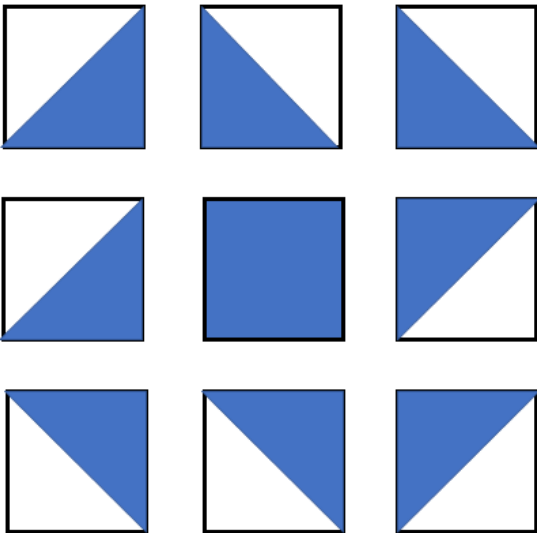


882
883
884
885

Figure 3

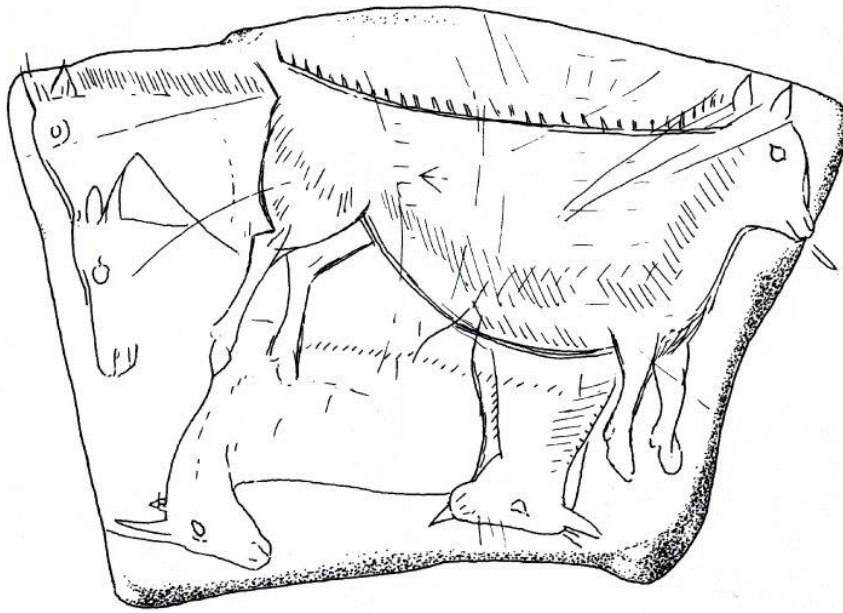


886
887
888



889
890 *Figure 4*
891
892

893
894
895
896

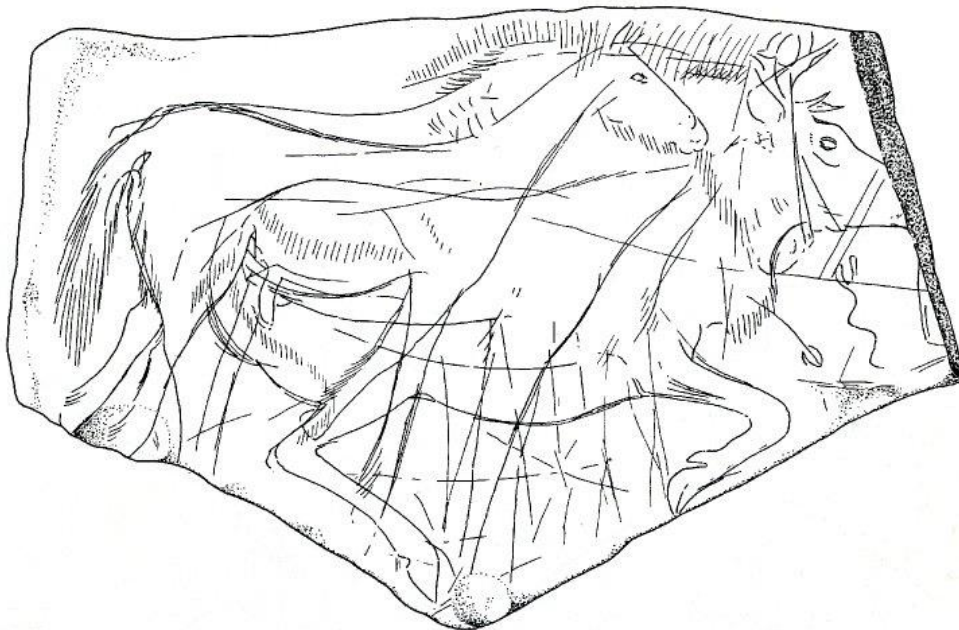


897
898 A)
899



900
901
902

B)



903
904
905
906


C)

Figure 5

907
908
909




910
911 A)
912 Figure 6
913
914




B)

915
916
917
918



A)



B)

Figure 7.

919
920
921
922
923

924
925

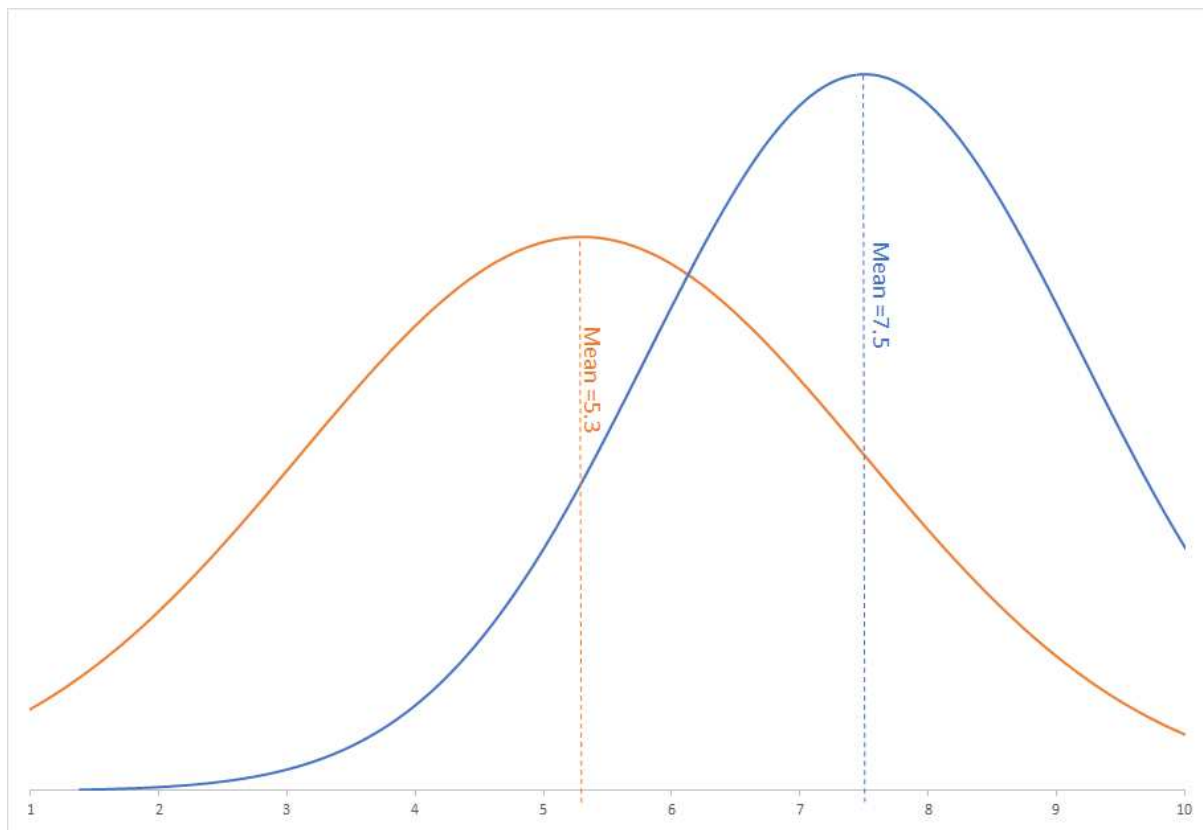


Figure 8

926
927
928
929
930
931

ⁱ Our online survey of the influence of perception and cognition on art sampled 1062 people, assessing their score on the Autism Quotient (AQ), a well tested measure of autistic traits. An AQ score of 32 or above shows a high probability of a diagnosis of autism, including when individuals are assessed by a clinician (Baron-Cohen et al. 2001). We here use the AQ=32 cutoff point for what we have termed the 'autism' sample (effectively the high AQ group), noting that this is statistically related to autism diagnosis (but not specific to individual cases). Participants came from students at York, the general population and a sample specifically from Autism Support Groups and the Autism Research Center and was distributed in the general population responding to a press release, via an open access ebook 'Autism in Prehistory' (Rounded Globe) and media engagement. Those within the range indicative of an autism spectrum condition were found to be more likely to have experience of art outside of the classroom (HR=31.79% N=302, LR=20.26% N=617, chi squared $P=0.000122$). Further, using analysis of variance (ANOVA) those with high experience of art were found to have a higher average AQ ($f=13.5$, $p<0.001$)

ⁱⁱ Experience of art is also associated with an attention to detail score greater than 8, 33.33% of those with a high experience of art (N=221) also showed high attention to detail, whereas only 21.32% of those with a limited experience of art (N=699) showed high attention to detail (chi squared $P=0.000368$). This association is found both within the autism sample (51.04% high experience of art N=96, 41.75% limited experience of art N=206. Approaching statistical significance chi squared $P=0.13$) and outside of the autism sample (16.00% high experience of art N=125, 10.57% limited experience of art N=492. approaching statistical significance chi squared $P=0.091$). Further, using ANOVA it has been found that those with high experience of art had a higher mean attention to detail score ($f=7.36$, $p=0.007$). In other words detail focus influences one's interest in and motivation to create art whether individuals would fit a diagnostic criteria for autism or not.

ⁱⁱⁱ The incidence of high detail focus alone in our study (before considering other influences on exceptional talent in realistic depiction such as the influence of motivation) was approximately four times as high in the population with an AQ indicative of autism than in the neurotypical population. The percentage of individuals with an AQ of 32 or above with a high detail focus score (8 out of 10 or higher in the AQ detail component) out of the total population with an AQ of 32 or above was approximately 4% (148 individuals out of 352). The percentage of individuals with an AQ less than 32 with a high detail score (8 out of 10 in the AQ detail component) out of the total population with an AQ of less than 32 was approximately 1% (81 individuals out of 710).