

This is a repository copy of Laser feedback interferometry with THz QCLs: A new technology for imaging and materials analysis.

White Rose Research Online URL for this paper: http://eprints.whiterose.ac.uk/115584/

Version: Accepted Version

Proceedings Paper:

Rakic, AD, Agnew, G, Qi, X et al. (15 more authors) (2016) Laser feedback interferometry with THz QCLs: A new technology for imaging and materials analysis. In: Proceedings of the 8th International Symposium on Ultrafast Phenomena and Terahertz Waves. The 8th International Symposium on Ultrafast Phenomena and Terahertz Waves, 10-12 Oct 2016, Congqing, China. Optical Society of America . ISBN 9781943580217

https://doi.org/10.1364/ISUPTW.2016.IW4A.1

© 2016 Optical Society of America. One print or electronic copy may be made for personal use only. Systematic reproduction and distribution, duplication of any material in this paper for a fee or for commercial purposes, or modifications of the content of this paper are prohibited.

Reuse

Unless indicated otherwise, fulltext items are protected by copyright with all rights reserved. The copyright exception in section 29 of the Copyright, Designs and Patents Act 1988 allows the making of a single copy solely for the purpose of non-commercial research or private study within the limits of fair dealing. The publisher or other rights-holder may allow further reproduction and re-use of this version - refer to the White Rose Research Online record for this item. Where records identify the publisher as the copyright holder, users can verify any specific terms of use on the publisher's website.

Takedown

If you consider content in White Rose Research Online to be in breach of UK law, please notify us by emailing eprints@whiterose.ac.uk including the URL of the record and the reason for the withdrawal request.



eprints@whiterose.ac.uk https://eprints.whiterose.ac.uk/

Laser Feedback Interferometry with THz QCLs: a new technology for imaging and materials analysis

Aleksandar D. Rakić,^{†1} Gary Agnew,¹ Xiaoqiong Qi,¹ Thomas Taimre,^{3,1} Andrew Grier,² Yah Leng Lim,¹ Karl Bertling,¹ Zoran Ikonić,² Alexander Valavanis,² Paul Dean,² Jonathan Cooper,² Suraj P. Khanna,² Mohammad Lachab,² Stephen J. Wilson, ¹ Edmund H. Linfield,² A. Giles Davies,² Paul Harrison,⁴ and Dragan Indjin²

¹School of Information Technology and Electrical Engineering, The University of Queensland, Brisbane, QLD 4072 Australia ²School of Electronic and Electrical Engineering, University of Leeds, Leeds LS2 9JT UK ³School of Mathematics and Physics, The University of Queensland, Brisbane, QLD 4072 Australia ⁴Materials and Engineering Research Institute, Sheffield Hallam University, Sheffield S1 1WB UK [†]Corresponding author: rakic@itee.uq.edu.au

Abstract: Considerable interest exists for sensing and imaging technologies in the terahertz (THz) spectral range, in particular for the interrogation of materials of an organic or biological nature. Development in THz quantum cascade lasers is seeing higher operating temperatures and peak output powers in pulsed mode, accentuating their place as the preferred source of coherent THz frequency radiation. Technological development of interferometric sensing schemes continues to take advantage of practical improvements in THz quantum cascade lasers. In this Summary, we give a brief overview of some recent developments in this regard.

OCIS codes: (140.5965) Semiconductor lasers, quantum cascade; (120.3180) Interferometry; (110.6795) Terahertz imaging.

1. Introduction

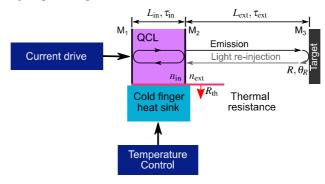
Laser feedback interferometry (LFI) with terahertz (THz) quantum cascade lasers (QCLs) is a coherent sensing technique [1, 2] proposed recently, well-suited to the development of compact sensing systems. The sensing technique relies on laser radiation being reflected back into the laser cavity from an external object, thus giving rise to measurable changes in the electronic and optical behavior of the laser. This physical phenomenon is frequently referred to as the "self-mixing" effect [3] and has been successfully applied to THz biomedical imaging, explosives detection, and THz radar imaging [4–8].

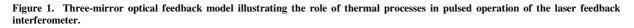
In all these implementations the THz QCL was operated in continuous-wave (cw) regime with lowfrequency modulation current superimposed on the dc bias in order to sweep the laser frequency. For this mode of operation, the laser remained in a series of steady-states. From the practical point of view, pulsed operation yields superior performance over short timescales compared with cw operation, owing to the lower internal Joule heating within the THz QCL. An advantage of short-pulse high-repetition-rate operation, unrelated to the device itself, is the rapid acquisition of information regarding the external object including its optical properties and shape. Indeed, pulsed THz QCLs have been demonstrated with operating temperatures as high as 200 K [9] and peak THz output powers in excess of 1 W [10].

In most LFI applications, laser frequency is continuously tuned to obtain the interferometric signal containing information about the target. In pulsed operation, due to thermal transients, this continuous frequency tuning can be obtained even for a simple rectangular current pulse. Temperature change affects laser operation in a number of ways, including altering the refractive index and the physical dimensions of the internal laser cavity [3], which in turn alter the lasing emission frequency. The changes in temperature influence carrier dynamics and thus the laser state over a wide range of timescales, from picosecond-scale electro-optical dynamics to microsecond-scale thermal modulation. The thermal transients and accompanying effects brought about by self-heating are far more prominent in these devices than in other types of laser, to the extent that they may be used as a tool for tuning QCLs [11].

However, the thermal time-constant of the device imposes a constraint on the maximum duration of the frequency sweep when relying solely on thermal processes to frequency-tune the laser. For a typical THz QCL this time-frame will be in the tens of microseconds and the frequency change with time will be non-linear. One consequence of this on the interferometric waveform is that it will have continuously changing period. This creates a challenge in predicting and interpreting LFI signals in this mode of operation. As we discussed recently, a realistic model combining the electro-optical and thermal properties of the laser with optical feedback effect is required [11]. The model was designed for an exemplar bound-to-continuum THz QCL [12, 13] operating at 2.59 THz. It

comprises two carrier rate equations, a photon equation and a phase equation for a single lasing mode, coupled to the thermal model. Feedback effects were included along the lines of the seminal model by Lang and Kobayashi [3]. Figure 1 shows the schematic explaining the geometry of the interferometer making explicit reference to thermal and feedback processes governing its pulsed operation.





2. Frequency Tuning and Self-Mixing Signal Response

Figure 2 shows the simulation output when the laser was driven by a simple square pulse for three different pulse durations: 2, 20, and 200 μ s, all for the drive current of 485 mA. We present the temporal evolution of the laser lattice temperature and the resulting change in the emission frequency of about 400 MHz [Fig. 2, (g)]. In the presence of optical feedback this frequency change results in variations in optical power [Fig. 2, (h)], the high frequency component of which we style the "self-mixing signal" [Fig. 2, (i)]. The results suggest that the practical constraint on pulse duration is of the order of several tens of microseconds. Practically the signal can be acquired not for the power variations, but the accompanying changes in the laser compliance voltage.

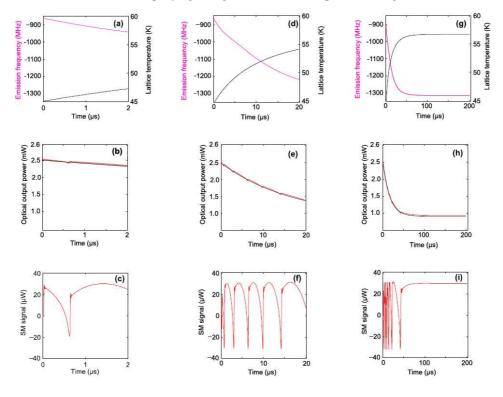


Figure 2. Self-mixing response to thermal modulation.

3. Extending the Frequency Tuning Range

In order to facilitate the identification of a material under test, probing of its optical properties at frequencies near unique spectral features can require a wider spectral range than is possible relying only on frequency-tuning as a result of thermal processes. One way to achieve this extended frequency tuning range is with a coupled-cavity (CC) THz QCL, where localized electrical heating in an optically coupled passive cavity permits selection from and stepping through several discrete lasing modes [14]. As a tunable THz emission source, CC THz QCLs can provide single-mode operation with electrically-controlled frequency tuning. A CC THz QCL is composed of two cavities separated by an air gap. Traditionally the active cavity is driven above the lasing threshold while the passive cavity is operated below threshold to control the dominant mode. However, by using the thermal heating effect induced by the driving pulses applied on the active cavity, both continuous frequency tuning and discrete mode hopping could be obtained to effectively probe the external target at a series of THz frequency bands. In order to identify a particular material, the geometry of the CC THz QCL structure can in principle be accurately designed and fabricated to permit lasing modes which target specific spectral features. An LFI system operating in pulsed mode and built around such a CC THz QCL will permit ultra-high-speed sensing for material identification, and if augmented by a fast-scanning mirror, effectively real-time THz image formation in a compact system.

Acknowledgements

This research was supported under Australian Research Council (ARC) Discovery Projects funding scheme (DP 160 103910), the Queensland Government's Advance Queensland programme, EPSRC, U.K. (Grants EP/J017671/1 and EP/J002356/1 and DTG award), the Royal Society (Wolfson Research Merit Awards WM110032 and WM150029), and the European Cooperation in Science and Technology (COST) (Action BM1205).

4. References

[1] Y. L. Lim, P. Dean, M. Nikolić, R. Kliese, S. P. Khanna, M. Lachab, A. Valavanis, D. Indjin, Z. Ikonić, P. Harrison, E. H. Linfield, A. G. Davies, S. J. Wilson, and A. D. Rakić, "Demonstration of a self-mixing displacement sensor based on terahertz quantum cascade lasers," Appl. Phys. Lett. **99**, 081108 (2011).

[2] F. P. Mezzapesa, M. Petruzzella, M. Dabbicco, H. E. Beere, D. A. Ritchie, M. S. Vitiello, and G. Scamarcio, "Continuous-wave reflection imaging using optical feedback interferometry in terahertz and mid-infrared quantum cascade lasers," IEEE Trans. Terahertz Sci. Technol. 4, 631–633 (2014)

[3] T. Taimre, M. Nikolić, K. Bertling, Y. L. Lim, T. Bosch, and A. D. Rakić, "Laser feedback interferometry: a tutorial on the self-mixing effect for coherent sensing," Adv. Opt. Photon. 7, 570–631 (2015).

[4] A. D. Rakić, T. Taimre, K. Bertling, Y. L. Lim, P. Dean, D. Indjin, Z. Ikonić, P. Harrison, A. Valavanis, S. P. Khanna, M. Lachab, S. J. Wilson, E. H. Linfield, and A. G. Davies, "Swept-frequency feedback interferometry using terahertz frequency QCLs: A method for imaging and materials analysis," Opt. Express 21, 22194–22205 (2013).

[5] Y. L. Lim, T. Taimre, K. Bertling, P. Dean, D. Indjin, A. Valavanis, S. P. Khanna, M. Lachab, H. Schaider, T. W. Prow, H. P. Soyer, S. J. Wilson, E. H. Linfield, A. G. Davies, and A. D. Rakić, "High-contrast coherent terahertz imaging of porcine tissue via swept-frequency feedback interferometry," Biomed. Opt. Express 5, 3981–3989 (2014).

[6] P. Dean, A. Valavanis, J. Keeley, K. Bertling, Y. L. Lim, R. Alhathlool, A. D. Burnett, L. H. Li, S. P. Khanna, D. Indjin, T. Taimre, A. D. Rakić, E. H. Linfield, and A. G. Davies, "Terahertz imaging using quantum cascade lasers - a review of systems and applications," J. Phys. D: Appl. Phys. 47, 374008 (2014).

[7] H. S. Lui, T. Taimre, K. Bertling, Y. L. Lim, P. Dean, S. P. Khanna, M. Lachab, A. Valavanis, D. Indjin, E. H. Linfield, A. G. Davies, and A. D. Rakić, "Terahertz inverse synthetic aperture radar imaging using self-mixing interferometry with a quantum cascade laser," Opt. Lett. **39**, 2629–2632 (2014).

[8] S. Han, K. Bertling, P. Dean, J. Keeley, A. D. Burnett, Y. L. Lim, S. P. Khanna, A. Valavanis, E. H. Linfield, A. G. Davies, D. Indjin, T. Taimre, and A. D. Rakić, "Laser feedback interferometry as a tool for analysis of granular materials at terahertz frequencies: Towards imaging and identification of plastic explosives," Sensors 16, 1–9 (2016).

[9] S. Fathololoumi, E. Dupont, C. W. I. Chan, Z. R. Wasilewski, S. R. Laframboise, D. Ban, A. Matyas, C. Jirauschek, Q. Hu, and H. C. Liu, "Terahertz quantum cascade lasers operating up to ~200 k with optimized oscillator strength and improved injection tunneling," Opt. Express **20**, 3866–3876 (2012).

[10] L. Li, L. Chen, J. Zhu, J. Freeman, P. Dean, A. Valavanis, A. G. Davies, and E. H. Linfield, "Terahertz quantum cascade lasers with >1 W output powers," Electron. Lett. **50**, 309–311 (2014).

[11] G. Agnew, A. Grier, T. Taimre, Y. Lim, K. Bertling, Z. Ikonić, A. Valavanis, P. Dean, J. Cooper, S. Khanna, M. Lachab, E. Linfield, A. Davies, P. Harrison, D. Indjin, and A. Rakić, "Model for a pulsed terahertz quantum cascade laser under optical feedback," Opt. Express 24, 20554–20570 (2016).

[12] S. Barbieri, J. Alton, H. E. Beere, J. Fowler, E. H. Linfield, and D. A. Ritchie, "2.9 THz quantum cascade lasers operating up to 70 K in continuous wave," Appl. Phys. Lett. 85, 1674 (2004).

[13] G. Agnew, A. Grier, T. Taimre, Y. L. Lim, M. Nikolić, A. Valavanis, J. Cooper, P. Dean, S. P. Khanna, M. Lachab, E. H. Linfield, A. G. Davies, P. Harrison, Z. Ikonić, D. Indjin, and A. D. Rakić, "Efficient prediction of terahertz quantum cascade laser dynamics from steady-state simulations," Appl. Phys. Lett. **106**, 161105 (2015).

[14] A. D. Rakić, G. Agnew, X. Qi, T. Taimre, Y. L. Lim, K. Bertling, S. Han, S. J. Wilson, A. Grier, I. Kundu, L. Li, A. Valavanis, P. Dean, Z. Ikonić, J. Cooper, S. P. Khanna, M. Lachab, E. H. Linfield, A. G. Davies, P. Harrison, and D. Indjin, "Terahertz Frequency Quantum Cascade Lasers: Optical Feedback Effects and Applications," Proc. 16th Int. Conf. Numerical Simulation Optoelectronic Devices (NUSOD '16), Jul., pp. 203–204.