AEROSOLS AND CLIMATE (O BOUCHER, SECTION EDITOR)



Aerosols in the Pre-industrial Atmosphere

Kenneth S. Carslaw¹ · Hamish Gordon¹ · Douglas S. Hamilton^{1,2} · Jill S. Johnson¹ · Leighton A. Regayre¹ · M. Yoshioka¹ · Kirsty J. Pringle¹

Published online: 11 March 2017

© The Author(s) 2017. This article is published with open access at Springerlink.com

Abstract

Purpose of Review We assess the current understanding of the state and behaviour of aerosols under pre-industrial conditions and the importance for climate.

Recent Findings Studies show that the magnitude of anthropogenic aerosol radiative forcing over the industrial period calculated by climate models is strongly affected by the abundance and properties of aerosols in the preindustrial atmosphere. The low concentration of aerosol particles under relatively pristine conditions means that global mean cloud albedo may have been twice as sensitive to changes in natural aerosol emissions under preindustrial conditions compared to present-day conditions.

This article is part of the Topical Collection on Aerosols and Climate

⊠ Kenneth S. Carslaw k.s.carslaw@leeds.ac.uk

Hamish Gordon h.gordon@leeds.ac.uk

Douglas S. Hamilton d.s.hamilton@leeds.ac.uk

Jill S. Johnson j.s.johnson@leeds.ac.uk

Leighton A. Regayre l.a.regayre@leeds.ac.uk

M. Yoshioka m.yoshioka@leeds.ac.uk

Kirsty J. Pringle k.j.pringle@leeds.ac.uk

School of Earth and Environment, University of Leeds, Leeds, UK

College of Agriculture and Life Sciences, Cornell University, Ithaca, New York, USA Consequently, the discovery of new aerosol formation processes and revisions to aerosol emissions have large effects on simulated historical aerosol radiative forcing. Summary We review what is known about the microphysical, chemical, and radiative properties of aerosols in the pre-industrial atmosphere and the processes that control them. Aerosol properties were controlled by a combination of natural emissions, modification of the natural emissions by human activities such as land-use change, and anthropogenic emissions from biofuel combustion and early industrial processes. Although aerosol concentrations were lower in the pre-industrial atmosphere than today, model simulations show that relatively high aerosol concentrations could have been maintained over continental regions due to biogenically controlled new particle formation and wildfires. Despite the importance of preindustrial aerosols for historical climate change, the relevant processes and emissions are given relatively little consideration in climate models, and there have been very few attempts to evaluate them. Consequently, we have very low confidence in the ability of models to simulate the aerosol conditions that form the baseline for historical climate simulations. Nevertheless, it is clear that the 1850s should be regarded as an early industrial reference period, and the aerosol forcing calculated from this period is smaller than the forcing since 1750. Improvements in historical reconstructions of natural and early anthropogenic emissions, exploitation of new Earth system models, and a deeper understanding and evaluation of the controlling processes are key aspects to reducing uncertainties in future.

Keywords Aerosol · Climate · Pollution · Biosphere · Radiative forcing · Climate sensitivity



Introduction

The radiative energy balance of the planet is sensitive to the amount, size, and chemical properties of atmospheric aerosol particles from natural [1, 2] and anthropogenic sources. Changes in anthropogenic emissions over the industrial period have significantly altered the abundance and properties of aerosols and caused a change in radiative energy balance, or radiative forcing, which is estimated to lie between near 0 and -2 W m^{-2} [3]. This large uncertainty in forcing significantly limits our understanding of historical climate change and the reliability with which we can make climate change projections [4, 5].

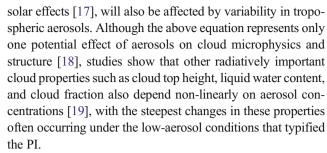
The abundance, properties, and distribution of aerosols in the pre-industrial (PI) atmosphere are important for climate for two reasons. Firstly, the PI is the reference period used in climate models for calculating the radiative forcing caused by anthropogenic activities, and uncertainty in the aerosol reference state substantially affects the magnitude of the calculated forcing [6, 7]. Secondly, it has been suggested that the global mean climate sensitivity may depend on the sea-surface temperature pattern [8–11], which to a large degree will be controlled by the very uncertain distribution of natural aerosols.

There is insufficient observational evidence to accurately define the state of atmospheric aerosols in the PI, so we mostly rely on estimates from global climate model simulations. With such a lack of observational constraint on models, it is important for simulations to be based on reliable information about aerosol and precursor gas emissions, as well as a comprehensive understanding of aerosol chemical and physical processes in the natural atmosphere.

The uncertainty in model simulations of PI aerosols may not make a large contribution to the calculated forcing uncertainty associated with aerosol-radiation interactions [3, 12] because the magnitude of the forcing depends approximately linearly on the aerosol load [13] (so the perturbation calculated by the model is not strongly dependent on the reference state). However, the radiative forcing caused by aerosol-induced changes in cloud albedo depends on fractional changes in cloud droplet number concentrations according to

$$\frac{\Delta A}{A} \approx \frac{\Delta N}{N} \frac{(1-A)}{3A}$$

where A is cloud albedo and N is droplet number concentration [14, 15]. The consequence of this dependence is that aerosol-cloud forcing over the industrial period is particularly sensitive to cloud droplet concentrations (and hence aerosol concentrations) under PI conditions when concentrations were low. The impact of this high sensitivity has been demonstrated in global models [6, 7, 16], showing up as a large sensitivity of anthropogenic radiative forcing to the emissions of natural aerosols and precursors. The high sensitivity also means that variations in PI climate, normally attributed to volcanic and



The high sensitivity of forcing to droplet and aerosol concentrations in the PI may explain why some climate models prescribe a minimum droplet concentration. This practice has a large effect on the calculated forcing [20] and will probably have a large bearing on the climate sensitivity of a model that is tuned to reproduce historical temperatures [21]. The practice of tuning models in this way shows that it is important to develop a fundamental understanding of PI aerosols so that we can build models based on a sound physical understanding.

Most interest currently focuses on the effect of aerosols on atmospheric radiation and warm clouds, but there are significant open questions about how ice-nucleating particles may have changed over the industrial period. Ice-nucleating particles are predominantly natural dusts, sea spray, and biological particles [22, 23], although anthropogenic material may contribute [24]. In general, ice-nucleating particle concentrations depend most strongly on the concentrations of large (>0.5 μ m) particles [25], which have changed less than smaller more numerous particles over the industrial period [26]. Our understanding of global ice-nucleating particles in terms of particular aerosol components is only just emerging, so we do not attempt to review the PI state of such particles here.

It is important to define what is meant by "pre-industrial" and how it relates to other commonly used reference periods in climate science [27]. The Industrial Revolution started in the UK around the 1780s [28], and the mid-1700s was a period of major changes in agriculture, industry, and population, which led to steep rises in pollutant emissions, albeit with large regional variations. However, the mid-1700s are not a reference for prehuman atmospheric conditions [29] because global population was already around 800 million, so land use will already have been modified by human activity [30], which will have affected natural emissions from vegetation and introduced aerosol pollution from biofuel combustion [31]. In fact, ice core records of air pollution predate the Industrial Revolution by centuries [32]. The 1850s are commonly used as the starting point for climate model simulations, probably because it marks the start of the instrumental temperature record [33]. However, by 1850, aerosol emissions were locally already significantly above 1750 levels, and 1850 is normally considered to be the start of the second Industrial Revolution. Oddly, 1750 has been used as the reference for climate model calculations



of radiative forcing in the context of IPCC [3], but 1850 is used as the reference for starting model simulations. The *Anthropocene* is another definition of global environmental change [34], but the current definition is not very relevant to aerosol pollution and radiative forcing.

The definition of pre-industrial affects the PI to present-day aerosol radiative forcing that is calculated. In one study, the aerosol-cloud radiative forcing was estimated to be -1.42 W m^{-2} with a 1750 reference and -1.30 W m^{-2} with an 1850 reference [6]. It was also shown that about 46% of the aerosol-cloud forcing uncertainty could be attributed to anthropogenic emissions with an 1850 reference but only 34% with a 1750 reference, showing that the small anthropogenic emissions in 1850 contribute to the uncertainty in the calculated forcing. The differences in emissions between 1750 and 1850 are likely to be an underestimate because they neglect many of the additional factors described in later sections of this review.

Very few studies have focused on simulating and evaluating the aerosol properties in the PI period. Climate models simulate PI aerosols as part of their historical simulations, usually using a common set of emissions for either 1750 [31] or in the period 1850–1870 [35]. However, even with common emissions, differences between the models result in a very large range of simulated PI aerosol states. This range is important because it affects the multi-model range of simulated aerosol-cloud forcings over the industrial period by 15–60% [7]. An estimate of the PI aerosol state is also required in studies that use satellite observations to estimate anthropogenic radiative forcing [36]. This approach relies on using observations of aerosol optical depth under present-day clean atmospheric conditions or making assumptions about how natural aerosols contribute to aerosol optical depth at different wavelengths, although the extrapolation back to PI conditions may be unreliable [37]. Furthermore, given the large spatio-temporal heterogeneity in PI aerosol abundance [38], it is not appropriate to define a single PI aerosol reference.

In this review, we describe recent developments in our understanding of aerosols in the PI atmosphere. Although stratospheric aerosols and perturbations to them are an important aspect of the planetary energy balance in the PI [17, 39], we focus on aerosols in the troposphere because of the rapid changes in our understanding of their properties. We summarise key developments in our understanding of the physical and chemical processes of relevance to natural PI-like environments as well as the remaining open questions. There is a lack of dedicated studies of PI aerosols from which the aerosol properties can be defined. We therefore include in our review our best assessment of global PI aerosol properties based on our own model simulations, which also includes an analysis of over 20 sources of uncertainty related to emissions as well as microphysical and chemical processes.

Measurements of Pre-industrial Aerosols

There are two ways to estimate the state of aerosols in the PI from measurements—either from analysis of aerosol chemical components in ice cores and sediments or by attempting to deduce the properties based on observations of the unpolluted present-day atmosphere. In this section, we briefly review these approaches and what they tell us about PI aerosols.

Some limited information about the abundance and seasonality of aerosols in the PI can be obtained from ice cores. The short atmospheric lifetime of aerosols means that ice core record changes in concentrations that are representative of small regions [40] or perhaps hemispheric scales if the aerosols were pervasive, such as in the Industrial Revolution [41–44]. Commonly analysed ice core aerosol components include black carbon, dust, sulphate, and salt ions (e.g. Ca, K, Na, Mg, and Cl). Some source identification is feasible by analysing other chemical species, such as levoglucosan as a tracer for biomass burning [45], methanesulfonic acid (MSA) for marine biogenic dimethyl sulphide emissions [46, 47], and electric conductivity measurements of acidity for volcanic activity [48, 49].

It is more difficult to estimate atmospheric aerosol concentrations from ice core records than non-reactive greenhouse gas concentrations, such as carbon dioxide, which can be measured directly as the gas mixing ratio inside trapped bubbles [50]. An estimate of PI atmospheric aerosol mass concentrations requires a lot more information, including the local water deposition rate. Furthermore, aerosol transport to remote locations is episodic and controlled by poorly understood chemical transformation and removal processes [51]. These factors make it difficult to relate aerosol concentrations in ice to those that existed in the PI atmosphere, especially since regional meteorology may have been different in the PI [40]. An additional fundamental limitation of ice core records is that they do not record several properties of aerosols most relevant to climate (notably number concentrations of cloud condensation nuclei and particle size distributions). Measurements of the size of insoluble aerosol particles using electron microscopy [52, 53] is a possibility for future studies of PI aerosols, but studies using these techniques are still rare in the literature.

Ice core records from Europe, Greenland, and Antarctica show that sea-salt deposition has remained fairly constant over the industrial period [40, 54, 55]. In contrast, MSA was regionally up to a factor two higher in the PI [40, 56, 57], which has been attributed to changes in Arctic sea-ice cover, greater biological productivity in the colder PI, and possibly changes in gas phase chemistry [40]. Such trends are not accounted for in emission inventories used in global models [31], but model simulations suggest that increases of dimethyl sulphide emissions by 50–100% would have a substantial effect on regional aerosols, clouds, and radiative forcing [6, 58, 59]. Ammonium



concentrations increased in the industrial period but with very different temporal changes, and there are multi-decadal variations in the PI that are most likely driven by natural processes [40]. Ice cores show higher black carbon aerosol concentrations from fires in the seventeenth to nineteenth centuries, peaking around the mid-nineteenth century [60, 61], a pattern also seen in the charcoal record [62, 63].

Very few modelling studies have attempted to reconstruct PI aerosols from ice core records. Most comparisons focus on longer timescales, such as those within the Paleoclimate Modelling Intercomparison Project [64]. Atmospheric dust concentrations have received the most attention [65, 66], with studies suggesting large changes in atmospheric dust in response to vegetation changes. Atmospheric black carbon concentrations have been compared with those inferred from a sediment core and deposited black carbon in snow at the D4 Greenland ice core site [67] and Hamilton et al. [68] compared northern hemisphere ice core black carbon concentrations with those from fire modelling simulations, suggesting that atmospheric concentrations of black carbon in the PI are strongly dependent on the assumptions made about fire emissions.

An alternative approach is to estimate PI aerosol properties using a model to identify present-day atmospheric conditions that resemble the PI. In terms of cloud condensation nuclei (CCN) concentrations, it is estimated that up to 12% of today's Earth's surface could be representative of the PI [38], with greater occurrences in single months (see Fig. 1). The occurrence of PI-like conditions for other aerosol properties is likely to be different. Most of the PI-like locations for CCN are marine and located in the southern hemisphere, but such regions also occur in some boreal regions. Currently, there is limited overlap of the identified pristine regions with the availability of aerosol measurements [69], especially in terrestrial environments. However, an analysis of baseline aerosol measurement stations in the Global Atmosphere Watch network [26] shows that aerosols over the remote islands of American Samoa and Amsterdam Island may still resemble PI conditions, which could provide opportunities to make PI-like aerosol and precursor gas measurements from established research facilities.

Clean background conditions are often identified in ambient measurements by filtering them to remove signatures of air pollution. Tracers of pollution include black carbon [70], carbon monoxide [71], and aerosol number concentrations [72, 73]. However, a wide range of threshold values is used: for example, black carbon concentrations in the range of 14.2 to 70 ng m⁻³ have been applied [70, 74–77]. Although such approaches can detect "clean air", none of these tracers is unique to air pollution (e.g. black carbon from natural fires) and it is incorrect to associate the cleanest air with natural conditions. In agreement with our previous study [38], we show below that some PI regions may have had quite high

aerosol concentrations. Therefore, it remains unclear how PI aerosol conditions can be detected just using measurements.

Aerosol Emissions in the Pre-industrial

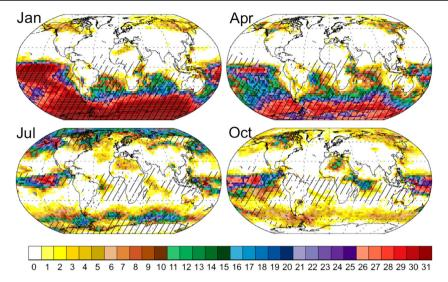
Aerosol emissions in the PI would have been influenced by three factors: (i) natural emissions and natural variability in these emissions; (ii) anthropogenic modification of natural emissions compared to present-day conditions caused by factors like climate change and modification of natural land cover by anthropogenic land-use change; and (iii) anthropogenic emissions, whether from pre-industrial domestic and agricultural practices (for a 1750 reference) or also including early industrial processes (for an 1850 reference).

Natural aerosol emissions, processes, and their coupling to the Earth system were reviewed in Carslaw et al. [2]. In that review, the potential effect of changes in emissions on 2100 climate was estimated, although we now know that natural emissions in the PI are also important for understanding historical climate [6]. Natural emissions include wind-blown sea spray, soil and desert dust, smoke particles from wildland fires, biogenic organic compounds that are oxidised to form secondary organic aerosol, and sulphate aerosol from various sulphur compounds emitted by volcanic activity and marine phytoplankton. All of these natural emissions show natural variability on a wide range of timescales as well as strong coupling to biogeochemical cycles [78], so we cannot assume they were the same in the PI as now, or the same in 1750 as in 1850. There is also large uncertainty in the emissions, which have been shown to significantly affect the PI aerosol concentrations and radiative forcing [16].

Human modification of natural land cover over the industrial period is known to affect aerosols, trace gases, and climate [79], but the magnitude of these changes already in the period 1750 to 1850 is not well understood. Current estimates of PI land-cover fractions [80, 81] range from very little human land use outside of Western Europe and Southeast Asia in the HYDE 3.1 land-use dataset [30] to extensive human land use across Eurasia, India, Southeast Asia, Central and Northeast America, and Africa in the KK10 dataset [82]. This uncertainty makes it difficult to define truly natural emissions. For example, recent fire modelling incorporating different land-cover scenarios estimates that CCN number concentrations could be a factor 1.6–2.7 times higher in the PI than previously thought [68], with important consequences for anthropogenic aerosol radiative forcing.

Anthropogenic emissions in the PI cannot be neglected. Biofuel combustion for cooking and heat was a large source of PI aerosol pollution in Asia and Europe, and by 1850, the emissions could have been as much as 41% of present-day levels [83]. Furthermore, up to half of the global black carbon burden could be from biofuel emissions from 1850 to 1890





Pristine days per month

Fig. 1 Identification of regions in which cloud condensation nucleus (CCN) concentrations at cloud base (~915 hPa) are similar in the present day and in the PI. *Colours* show the number of days per month on which PI and present-day CCN concentrations differ by no more than

 $\pm 20\%$. The *stippling* shows regions where the sensitivities of PI and present-day CCN to 28 model parameters are similar ($r^2 \ge 0.9$) in that grid cell. From Hamilton et al. [38]

[84]. Earlier, dirtier fuels also released more pollutants to the atmosphere than later more refined fuels, altering emission factors (grams pollutant per kilogram fuel burnt) over time [85].

Processes Controlling Pre-industrial Aerosols

The amount of aerosol in the PI atmosphere is clearly determined by the emissions. However, it is now realised that the behaviour of the PI aerosol system is likely to have been different to today in many regions. Therefore, we cannot predict climate-relevant aerosol properties in the PI based solely on relative emissions or chemical concentrations in ice cores. Global Earth system models with detailed treatments of aerosol microphysics and chemistry can help to define the aerosol properties [86–90].

A clear demonstration of how the aerosol system has changed is the study of Spracklen and Rap [91] who showed that the existence of anthropogenic aerosols in the northern hemisphere has halved the sensitivity of cloud albedo to changes in natural aerosol emissions. So, in the PI atmosphere, aerosols, clouds, and planetary radiation balance would have been much more sensitive to fluctuations in natural emissions than today.

Approximately half of today's CCN originate from new particle formation via gas-to-particle conversion or "nucleation", and up to 80% in some regions [92]. Nucleation is therefore a key process to include in Earth system models that aim to simulate PI aerosols. Rates of nucleation and subsequent condensational growth to CCN size will have been

different in the PI because they depend strongly on the concentrations of trace gases such as sulphuric acid and ammonia [93] as well as the surface area of existing aerosols, which scavenge condensing vapours and nuclei [94]. The fraction of nucleated particles that grow to CCN size will have been higher in some places (due to lower probability of loss) but lower in others (due to lower abundance of condensable vapours). At present, the relative effects of these factors are not completely understood even for the present-day atmosphere.

Based on our current understanding of nucleation, we can begin to build a picture of how PI aerosol processes differed from the present day. We know that nucleation is caused by extremely low volatility vapours such as sulphuric acid and highly oxidised organic compounds [93, 95-97], bases like amines and ammonia [93, 98, 99], and ions [93, 100]. The main factor controlling nucleation will be large changes in sulphuric acid vapour concentrations in polluted regions. Since anthropogenic sulphuric acid emissions are roughly constant over the year while biogenic emissions (of both organics and sulphur) are strongly peaked in summer, we speculate that PI aerosol likely had a stronger seasonal cycle in number concentration than the present day [97]. There is not yet enough information to determine how other trace gases and ions may have shaped PI aerosols. The second major factor is the lower sink of nucleating vapours in the PI. Gordon et al. [101] showed that this can allow nucleation of biogenic vapours [100] to increase substantially in the PI, providing a "nucleation buffering" mechanism that raises PI aerosol concentrations above the level that might be expected based on the generally lower emissions. A third factor is that the volatility of biogenic nucleating vapours depends on



which species were involved in the oxidation steps (ozone, OH, HO_2 , and NO_3) as well as the concentrations of NO_x (ref [102]), which have been strongly affected by anthropogenic activities [103, 104]. This will have affected not just nucleation but also all aerosol chemistry and trends [105].

Changes in the properties of aerosols cannot be considered separately from the changes they induce in clouds. Higher aerosol concentrations lead to smaller cloud droplets and a possible local- to regional-scale suppression of precipitation formation, which is the major loss process of aerosols [106, 107]. There is potential for a feedback in which enhanced aerosol removal in the clean PI further suppresses aerosol concentrations [108, 109], although many other factors need to be considered in regional cloud systems [18]. None of these processes has been explored in any depth in connection with the PI aerosol state.

What Did Pre-industrial Aerosols Look Like?

Global models provide the only way to estimate the microphysical properties of PI aerosols that are relevant to climate, although more could be done to evaluate some aspects of the models against measurements described earlier.

To provide some idea what global aerosols looked like and how uncertain they are, we have analysed a large set of model simulations of the HadGEMvn8.4 climate model [110] using 1850 emissions (so, according to the discussion above, the reference for many climate model simulations, but with a small amount of pollution that was not present in 1750). The simulations were run for a single year of 2008 meteorology so do not account for any poorly understood changes in meteorology since 1850. Natural emissions are the same as used in previous published studies [6, 31, 111]. The small anthropogenic emissions for 1850 were taken from the Atmospheric Chemistry and Climate Model Intercomparison Project [35]. Following the statistical approach described in previous studies [111, 112], an ensemble of 235 simulations was generated to sample 26 uncertainties in all the aerosol emissions and most of the processes. Then, for each output of interest in each model grid box, a statistical emulator model was constructed to define how the output varies with respect to the 26dimensional parameter uncertainty space, allowing a full histogram of the output uncertainty to be obtained given the parametric uncertainty of the model.

Figure 2 shows the global distribution of aerosol optical depth and several in situ aerosol properties in the boundary layer: CCN number concentrations, total particle number concentrations (particles larger than 3 nm diameter), and black carbon mass concentrations. We also show the uncertainty in these quantities (as the standard deviation) as well as the ratio to present-day conditions. These ratios are themselves uncertain because of the uncertainty in 1850 and present-day

aerosols, so we show examples of the ratio uncertainty in Fig. 3. Table 1 summarises average aerosol properties over selected marine and land regions, which are shown in Fig. 4.

One result of our simulations and earlier studies [38] is that PI aerosol concentrations over terrestrial regions were probably higher than those over the ocean. Some of the land/ocean contrast over Europe and eastern N America is due to early industrial emissions. However, comparison with Fig. 1 of ref. [38], which used 1750 emissions, shows that much of the elevated aerosol concentration over land is due to natural terrestrial aerosol sources [38], which will include wildfires and biogenically driven new particle formation in these simulations [97]. Our simulations therefore suggest that aerosol concentrations would not have been the same over land and ocean as has been assumed for pre-human environments [29]. And certainly by 1850, it is clear that early industrial activity over Europe and eastern North America will have significantly raised aerosol concentrations.

Over northern hemisphere ocean regions, CCN concentrations in 1850 were in the range 50–100 cm⁻³, with an uncertainty of 10–30 cm⁻³. These are about 50–70% of present-day concentrations. Over continental land regions, CCN concentrations peak at about 900 cm⁻³ in regions affected by fires and early industrial pollution, but most continental regions have concentrations in the range 100–300 cm⁻³ except in highlatitude boreal regions where they are lower. Asia stands out as a region in which PI CCN concentrations were considerably lower than today—typically 20–40% of present-day concentrations.

Figure 3 shows how uncertain the ratio of PI to present-day CCN concentrations is at a central N American location. The mean PI to present-day CCN ratio is about 0.5, but the lower and upper 95% confidence intervals lie at 0.35 and 0.75. This means that the uncertainty in the aerosol model has a very substantial effect on our ability to determine how much CCN concentrations have changed over the industrial period.

Black carbon mass concentrations are predicted to be much more similar in the PI and present day than is the case for CCN. Over much of the northern hemisphere, black carbon concentrations in the PI are estimated to be about 80% of present-day values but can exceed present-day values in locations with high early-industrial emissions. Black carbon concentrations also generally have higher uncertainty (a standard deviation about 50% of the mean), which reflects the large uncertainty in emissions. The ratio of PI to present-day concentrations is also more uncertain; for example, Fig. 3 shows that the 95% confidence intervals of the ratio lie at 0.55 and 0.95.

Figure 5 shows the vertical profile of total particle number concentration (all particles greater than 3 nm diameter) and of CCN concentrations for a few locations around the world. The striking feature of these profiles is that PI and present-day concentrations are very similar above about 4 km altitude.



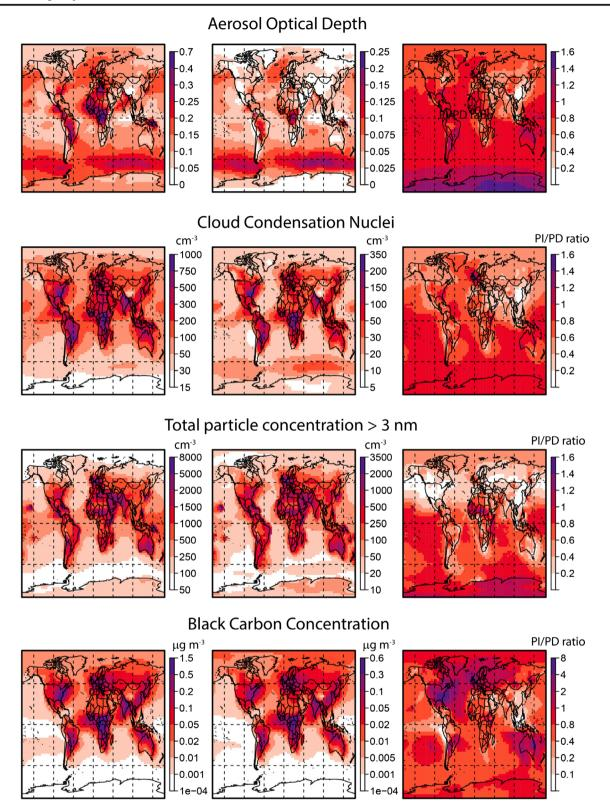


Fig. 2 Model calculations of annual mean pre-industrial (1850) aerosol properties: aerosol optical depth (550 nm), cloud condensation nucleus number concentrations at approximate cloud-base altitude of 890 hPa, total particle concentration for particles larger than 3 nm diameter at cloud base, and black carbon mass concentrations at cloud base. For

each variable, the *panel on the left* shows the mean value and the *central panel* shows the standard deviation, given the parametric uncertainty in the model. The *panel on the right* shows the ratio of the mean pre-industrial value to the mean present-day value



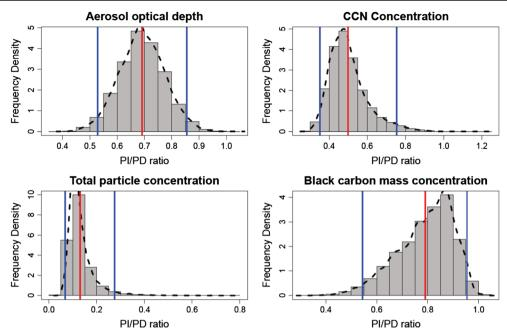


Fig. 3 Uncertainty in the ratio of PI to present-day (PD) aerosol properties in boreal Canada (see map in Fig. 4) caused by the parametric uncertainty in the aerosol model. Each plot shows a

histogram of the ratio PI/PD. Concentrations are for approximate cloudbase altitude of 890 hPa. The *red vertical line* is the mean of the distribution and the *blue lines* are the 95% confidence intervals

At these altitudes, almost all aerosols originate from nucleation [92], which, in these simulations, is a binary sulphuric acid-water mechanism [113] that produces present-day particle concentrations in good agreement with observations. The insensitivity of free tropospheric aerosols to changes in emissions since the PI is expected based on what we know about the buffering of CCN concentrations in nucleation-dominated environments, although the effects of other species like organic compounds and ammonia [93, 97] are yet to be determined.

Size distributions of aerosol change substantially between present-day and the PI (Fig. 6). Natural fire emissions are assumed to have a larger mode diameter than fossil fuel emissions, so there is a tendency towards smaller and more numerous particles in the present day than the PI. In Germany, this explains the downward shift in the diameter of the largest mode, but the nucleation mode is higher in the pre-industrial atmosphere, presumably due to the lower condensation sink. This is not true elsewhere, suggesting that the reduced

Table 1 Modelled aerosol properties in the PI and present day (PD): aerosol optical depth (AOD), CCN concentration at 0.2% supersaturation, concentration of particles larger than 3 nm diameter (N_3), and black carbon mass concentrations. The values are annual averages over the 11 regions in Fig. 4. The three columns give the mean, the standard deviation from the uncertainty in the model (σ), and the ratio of the PI to present-day (PI/PD)

	Region	AOD			$\mathrm{CCN}_{0.2\%}/\mathrm{cm}^{-3}$			N_3/cm^{-3}			Black carbon/ $\mu g \ m^{-3}$		
		Mean	σ	PI/PD	Mean	σ	PI/PD	Mean	σ	PI/PD	Mean	σ	PI/PD
R1	N Pacific Ocean (O)	0.16	0.06	0.73	71	18	0.55	184	45	0.22	0.01	0.01	0.50
R2	Pacific off California (O)	0.09	0.03	0.84	108	21	0.57	339	97	0.28	0.02	0.01	0.65
R3	E Canada (L)	0.10	0.03	0.64	122	32	0.53	250	92	0.26	0.06	0.03	1.35
R4	Pacific off S America (O)	0.09	0.03	0.94	93	17	0.65	373	99	0.75	0.004	0.002	0.29
R5	N Atlantic (O)	0.15	0.06	0.83	92	19	0.67	225	65	0.29	0.02	0.01	1.58
R6	N Atlantic off W Africa (O)	0.18	0.06	0.89	130	22	0.73	348	79	0.57	0.03	0.01	1.00
R7	Arctic Ocean (O)	0.14	0.05	0.78	88	23	0.60	192	74	0.38	0.03	0.02	1.25
R8	Europe	0.17	0.05	0.68	252	60	0.68	1116	547	0.33	0.15	0.08	1.45
R9	Atlantic off SW Africa (O)	0.14	0.05	0.76	170	34	0.72	352	65	0.65	0.09	0.05	0.53
R10	Indian Ocean (O)	0.17	0.05	0.53	368	74	0.41	1085	324	0.41	0.20	0.08	0.34
R11	China (L)	0.10	0.03	0.24	243	57	0.21	775	337	0.15	0.15	0.08	0.17



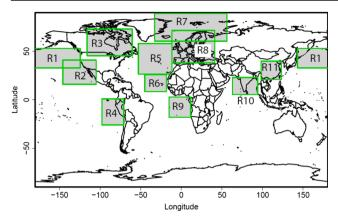


Fig. 4 Map of regions analysed in Table 1 and Fig. 7

condensation sink in the PI is accompanied by a reduction in condensable vapour concentrations.

Figure 7 shows how different model processes and emissions contribute to the uncertainty in pre-industrial aerosol optical depth (AOD), CCN, and total number concentration in the 11 regions in Fig. 4. This analysis provides some indication of where improved knowledge will help to reduce model uncertainty. Causes of uncertainty vary spatially, as we have previously seen for present-day properties [111]. For AOD, the sea-spray emissions are the largest source of uncertainty in nearly all regions and completely dominate the uncertainty for oceanic regions. For the land-based regions such as eastern Canada and Europe, the biomass-burning emissions, the assumed accumulation mode width, the biogenic secondary aerosol formation from volatile organic compounds (BVOC SOA), and the accumulation mode dry deposition velocity also make significant contributions to the preindustrial AOD uncertainty. Dust emissions make a relatively small contribution to AOD uncertainty (less than 10–15% of total uncertainty) in the regions we have examined.

For CCN, the contributions to uncertainty are much more spatially varied, with many parameters having a large effect in at least one region. Over many oceanic regions, the sea spray aerosol emissions are the largest contributor, and for land-based regions, it is the carbonaceous residential emissions, the carbonaceous biomass-burning emissions (and the assumed particle diameter) that have the largest effect. We also see that the accumulation mode dry deposition velocity scale factor is a large contributor to the uncertainty across all regions.

For the total particle number concentration, the main contributions to uncertainty are reasonably similar across the regions. The boundary layer nucleation rate coefficient is the most important factor in nearly all regions. Also, the pH of cloud droplets, the mode diameter of new sub-grid sulphate particles, the diameter of emitted biomass-burning particles, and the dimethyl sulphide emissions each show large contributions within individual regions.

The main contributors to uncertainty in the PI are not the same as those for present-day conditions (plots not shown, but earlier studies are not greatly different [111]). The implication is that efforts to reduce uncertainty in present-day aerosol models will not directly translate into a reduced uncertainty in models of PI aerosols.

Our understanding of aerosol emissions and processes is still changing rapidly. In order to improve models of PI aerosols, we need to improve our understanding of processes that we already know to be uncertain, as outlined above, but also identify new aerosol processes or emissions that may be deficient or incomplete. A good example of such a new process,

Fig. 5 Model calculations of preindustrial and present-day areaaveraged aerosol vertical profiles over China, India, central African biomass-burning area, the North Atlantic, central Europe, boreal Canada, and the South Atlantic. Annual means of the total particle concentration (particles larger than 3 nm diameter) and CCN. Concentrations are for ambient temperature and pressure

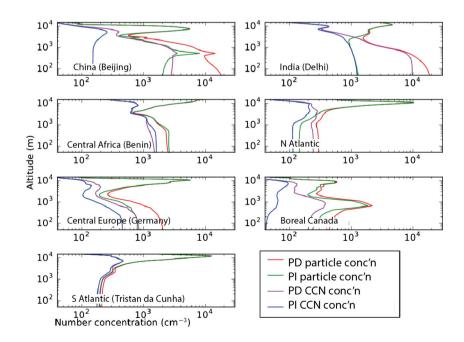
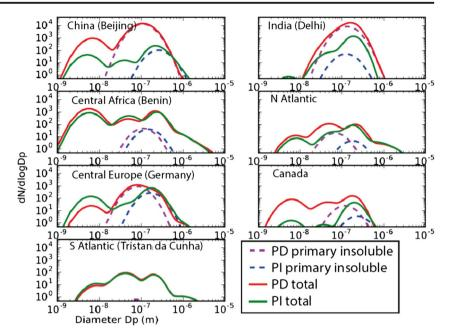




Fig. 6 Model calculations of preindustrial area-averaged annual mean aerosol size distribution for China, India, central African biomass-burning area, the North Atlantic, central Europe, boreal Canada, and the South Atlantic



not reflected in the model simulations above, is pure biogenic nucleation [100], which could increase PI CCN concentrations by 4–19% [101]. These changes are comparable to the standard deviations in CCN concentrations caused by 26 other processes and emissions so would constitute a significant

change to the model. Other nucleation mechanisms, like those involving iodine oxides [114–116], are also likely to have a larger relative effect on CCN in the PI atmosphere than today. A second example is the likelihood that emissions from fires in the PI were much higher than previously assumed [68].

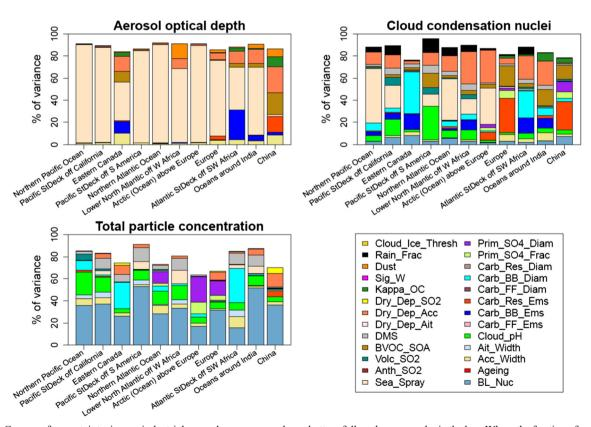


Fig. 7 Causes of uncertainty in pre-industrial annual mean aerosol optical depth, CCN number concentration, and total particle number concentrations for the regions shown in Fig. 4. The *colours* from top to

bottom follow the same order in the key. Where the fraction of variance is less than 100%, the remainder is caused by interactions between parameters



Again, this structural change to the model would increase CCN and black carbon concentrations by over a factor of two over some northern hemisphere regions. The net effect of such missing processes is yet to be explored, but based on these studies, we can expect it to have a substantial effect on calculated radiative forcings.

Open Questions and Future Research

The community needs to settle on a reliable and useful definition of "pre-industrial" aerosols. As we have described in this review, human activity was already perturbing the land and atmosphere from before the 1700s, and by 1850, early industrial emissions had already significantly affected aerosols in parts of the northern hemisphere, especially around the Atlantic. Many of the important factors affecting aerosols, as summarised in this review, are not considered in current climate model simulations, so it is not clear whether current definitions of pre-industrial are appropriate for aerosols [27]. Certainly, 1850 should be considered as "early industrial", and the pre-industrial to present-day aerosol forcing is slightly lower when 1850 is used compared to using 1750 [6]. Although early anthropogenic emissions were low, the PI aerosol system was very susceptible to small changes [6]. We need to understand better how early changes in land use and land cover affected emissions and how much the aerosol system was perturbed by early industrial emissions. The substantial spatial variability in these changes could be very important depending on how the emissions ultimately affect sensitive CCN concentrations in cloudy regions.

Natural aerosol emissions are a major source of uncertainty in PI aerosols [6], and we cannot assume they were the same as today because of natural variability and the effects of human activity on land use and natural processes. To improve models, we need to develop a fundamental understanding of natural Earth system processes that control the key emissions such as dimethyl sulphide, marine organic emissions, and fires. Earth system model developments are needed to explore the biogeochemical cycles involving aerosols [78] as well as the biosphere's response to climate change, which will have altered the emissions [2].

It is well understood that solar and volcanic radiative forcings were a major factor controlling PI climate variability [17]. However, variations in natural aerosols in the troposphere (such as through changes in fire emissions) should also be considered as a potential driver of climate variability in the PI because the aerosol-cloud system was more susceptible to small perturbations in emissions than it is today. To address this problem, we need to develop a much better understanding of variability in natural systems by building robust Earth system models.

There is a clear need to more fully explore the range of aerosol properties across multiple models because this has a direct bearing on the spread of multi-model ensembles in the Coupled Model Intercomparison Project (CMIP) that feeds into IPCC assessments. As shown by Wilcox et al. [7], there is scant information available on PI aerosols from CMIP5. The AerchemMIP project [117] provides an opportunity for such an analysis. It will also be important to establish the extent to which PI aerosol properties directly affect modelled aerosol-cloud forcings, or whether artificial restrictions on cloud drop concentrations [20] remove some of the sensitivity.

The lack of direct measurements of aerosol properties with global coverage and under different meteorological conditions makes models very reliant on a sound understanding of aerosol physical and chemical processes, which were probably different in the PI compared to today. Developments in all of these model components are needed. As shown by Gordon et al. [101], progress is being made in exploiting well-designed chamber measurements to understand the mechanism of particle nucleation under PI conditions. However, a much deeper knowledge of PI gas phase and aerosol chemistry is needed to refine our understanding of these and other aerosol processes.

There is scope to make more use of ice core records to evaluate Earth system models and extract new information about PI aerosol chemistry and distribution. This analysis is necessary because records suggest natural PI aerosols were not the same as today. We need more model analyses of existing data as well as novel ways of extracting more aerosol information from cores. A particular challenge will be to relate point measurements to regional aerosol emissions and processes [40].

The change in ice-nucleating particle concentrations and the effect on cloud glaciation and planetary radiative balance remain essentially completely open. Progress is being made by including species-specific ice-nucleating particles in global models [118–120] so that they can be simulated based on changing aerosol emissions. However, our overall understanding of ice-nucleating particles is still evolving [22, 23], and it is not known how the specific ice-active components may have been different in the PI.

In addition to understanding the properties of aerosols in the PI, we also need to understand how they interacted with clouds to affect cloud physical properties, precipitation, and planetary energy balance. In particular, we need to understand whether low aerosol concentrations in the PI affected aerosol removal and hence fed back on the aerosol number concentrations. These processes are currently poorly handled in most global models. Cloudy regions with aerosol number concentrations occasionally close to PI conditions can be found in today's atmosphere [38] and could be studied as analogues.

Finally, as our understanding of PI aerosols improves, we need to assess their effects on atmospheric dynamics and



climate sensitivity. It is known that monsoons and the position of the ITCZ respond to hemispheric-scale forcing from volcanic and anthropogenic aerosols [121, 122]. Changes in PI aerosols against a baseline of fairly low concentrations could have substantial regional radiative effects. These may affect the distribution of ocean heat during the spin up of climate models and thereby affect the whole historical simulation [39] and the model's climate sensitivity [8–10].

Conclusions

It is clear that progress is being made on understanding the state and behaviour of aerosols in the PI. However, at present, parts of the problem are being studied in isolation (e.g. nucleation [101]). Given the complex interactions in the aerosol system, the interactions of aerosols with clouds [18], and with the wider Earth system [2, 78], it is essential to build and evaluate more complete models with a focus on the PI. The current generation of Earth system models provides a good basis for such research. As we develop these models further, we need to be aware that the climate may be very sensitive to model errors [6], neglected processes [101], and emissions [68]. Improvement in the realism of the models may also require the inclusion of some complex physical and chemical processes, which will be difficult to verify against present-day measurements [101].

The study of PI aerosols has been a relatively neglected area of climate science, with most effort being directed to understanding historical changes since the PI era [104, 123] even though the starting point for these simulations has not been well defined [6, 7]. The development of more sophisticated models provides an opportunity to understand the PI aerosol system better, although the evaluation of the models will be very challenging.

Acknowledgements We are grateful for funding from the NERC GASSP project (NE/J024252/1), the National Centre for Atmospheric Science, the European Union BACCHUS project under Grant Agreement 603445 and CRESCENDO project under grant 641816. The model simulations and analysis were performed on ARC1 (the high-performance computing facilities at the University of Leeds), the ARCHER UK National Supercomputing Service (project allocation n02-FREEPPE and Archer Leadership Project allocation n02-CCPPE), and the JASMIN service. DSH and LAR would like to thank the Natural Environment Research Council and Met Office for funding their PhD projects. KSC is currently a Royal Society Wolfson Merit Award holder.

Compliance with Ethical Standards

Conflict of Interest On behalf of all authors, the corresponding author states that there is no conflict of interest.

Open Access This article is distributed under the terms of the Creative Commons Attribution 4.0 International License (http://creativecommons.org/licenses/by/4.0/), which permits unrestricted use, distribution, and reproduction in any medium, provided you give appropriate credit to the original author(s) and the source, provide a link to the Creative Commons license, and indicate if changes were made.



- Satheesha SK, Krishna MK. Radiative effects of natural aerosols: a review. Atmos Environ. 2005;39(11):2089–110.
- Carslaw KS, Boucher O, Spracklen DV, Mann GW, Rae JGL, Woodward S, et al. A review of natural aerosol interactions and feedbacks within the Earth system. Atmos Chem Phys. 2010;10: 1701–37.
- Boucher O, Randall D, Artaxo P, Bretherton C, Feingold G, Forster P, et al. Clouds and aerosols. In: Stocker TF, Qin D, Plattner G-K, Tignor M, Allen SK, Boschung J, Nauels A, Xia Y, Bex V, Midgley PM, editors. Climate change 2013: the physical science basis contribution of Working Group I to the Fifth Assessment Report of the Intergovernmental Panel on Climate Change. Cambridge, United Kingdom and New York, NY, USA: Cambridge University Press; 2013. p. 571.
- Andreae MO, Jones CD, Cox PM. Strong present-day aerosol cooling implies a hot future. Nature. 2005;435(7046):1187–90.
- Seinfeld JH, Bretherton C, Carslaw KS, Coe H, DeMott PJ, Dunlea EJ, et al. Improving our fundamental understanding of the role of aerosol-cloud interactions in the climate system. Proc Natl Acad Sci U S A. 2016;113(21):5781–90.
- Carslaw KS, Lee LA, Reddington CL, Pringle KJ, Rap A, Forster PM, et al. Large contribution of natural aerosols to uncertainty in indirect forcing. Nature. 2013;503(7474):67–71.
- Wilcox LJ, Highwood EJ, Booth BBB, Carslaw KS. Quantifying sources of inter-model diversity in the cloud albedo effect. Geophys Res Lett. 2015;42:1568–75.
- Andrews T, Gregory JM, Webb MJ. The dependence of radiative forcing and feedback on evolving patterns of surface temperature change in climate models. J Clim. 2015;28(4):1630–48.
- Gregory JM, Andrews T, Good P. The inconstancy of the transient climate response parameter under increasing CO2. Philos Trans A 2015;373
- Armour KC, Bitz CM, Roe GH. Time-varying climate sensitivity from regional feedbacks. J Clim. 2013;26(13):4518–34.
- Knutti R, Rugenstein MAA. Feedbacks, climate sensitivity and the limits of linear models. Philos Trans A. 2015;373.
- Haywood JM, Shine KP. The effect of anthropogenic sulfate and soot aerosol on the clear sky planetary radiation budget. Geophys Res Lett. 1995;22(5):603–6.
- Rap A, Scott CE, Spracklen DV, Bellouin N, Forster PM, Carslaw KS, et al. Natural aerosol direct and indirect radiative effects. Geophys Res Lett. 2013;40(12):3297–301.
- Twomey S. The influence of pollution of the shortwave albedo of clouds. J Atmos Sci. 1977;34:1149–52.
- Platnick S, Twomey S. Determining the susceptibility of cloud albedo to changes in droplet concentration with the advanced very high resolution radiometer. J Appl Meteorol. 1994;33:334–47.
- Schmidt A, Carslaw KS, Mann GW, Rap A, Pringle KJ, Spracklen DV, et al. Importance of tropospheric volcanic aerosol for indirect radiative forcing of climate. Atmos Chem Phys. 2012;12(16): 7321–39
- Shindell DT, Schmidt GA, Miller RL, Mann ME. Volcanic and solar forcing of climate change during the preindustrial era. J Clim. 2003;16:4094–107.
- Stevens B, Feingold G. Untangling aerosol effects on clouds and precipitation in a buffered system. Nature. 2009;461(7264):607– 13.
- Koren I, Dagan G, Altaratz O. From aerosol-limited to invigoration of warm convective clouds. Science (New York, NY). 2014;344(6188):1–5.
- Hoose C, Kristjánsson JE, Iversen T, Kirkevåg A, Seland Ø, Gettelman A. Constraining cloud droplet number concentration



- in GCMs suppresses the aerosol indirect effect. Geophys Res Lett. 2009;36(12):L12807.
- Hourdin F, Mauritsen T, Gettelman A, Golaz J-C, Balaji V, Duan Q, et al. The art and science of climate model tuning. Bulletin of the American Meteorological Society. 2016 Jul 29;BAMS–D–15– 00135.1.
- Hoose C, Möhler O. Heterogeneous ice nucleation on atmospheric aerosols: a review of results from laboratory experiments. Atmos Chem Phys. 2012;12(20):9817–54.
- Murray BJ, O'Sullivan D, Atkinson JD, Webb ME. Ice nucleation by particles immersed in supercooled cloud droplets. Chem Soc Rev. 2012;41(19):6519–54.
- Szyrmer W, Zawadzki I. Biogenic and anthropogenic sources of ice-forming nuclei: a review. Bull Am Meteorol Soc. 1997;78: 209–28.
- DeMott PJ, Prenni AJ, Liu X, Kreidenweis SM, Petters MD, Twohy CH, et al. Predicting global atmospheric ice nuclei distributions and their impacts on climate. Proc Natl Acad Sci U S A. 2010;107(25):11217–22.
- Hamilton DS. Natural aerosols and climate: understanding the unpolluted atmosphere to better understand the impacts of pollution. Weather. 2015;70(9):264–8.
- Hawkins E, Ortega P, Suckling E, Schurer A, Hegerl G, Jones P, et al. Estimating changes in global temperature since the preindustrial period. Bulletin of the American Meteorological Society. 2017 Jan 24;in press:BAMS–D–16–0007.1.
- Hobsbawm EJ. The age of revolution. London: Weidenfeld and Nicolson; 1962.
- Andreae MO. Aerosols before pollution. Science. 2007;315(5808):50-1.
- Goldewijk KK, Beusen A, Van Drecht G, De Vos M. The HYDE 3.1 spatially explicit database of human-induced global land-use change over the past 12,000 years. Glob Ecol Biogeogr. 2011;20(1):73–86.
- Dentener F, Kinne S, Bond T, Boucher O, Cofala J, Generoso S, et al. Emissions of primary aerosol and precursor gases in the years 2000 and 1750 prescribed data-sets for AeroCom. Atmos Chem Phys. 2006;6:4321–44.
- Uglietti C, Gabrielli P, Cooke CA, Vallelonga P, Thompson LG. Widespread pollution of the South American atmosphere predates the industrial revolution by 240 y. Proc Natl Acad Sci U S A. 2015;112(8):2349–54.
- Jones PD, New M, Parker DE, Martin S, Rigor IG. Surface air temperature and its changes over the past 150 years. Rev Geophys. 1999;37(2):173–99.
- Walker M, Gibbard P, Lowe J. Comment on "When did the Anthropocene begin? A mid-twentieth century boundary is stratigraphically optimal" by Jan Zalasiewicz et al. (2015), Quaternary International, 383, 196–203. Quat Int. 2015;383: 204–7.
- Lamarque J-F, Bond TC, Eyring V, Granier C, Heil A, Klimont Z, et al. Historical (1850–2000) gridded anthropogenic and biomass burning emissions of reactive gases and aerosols: methodology and application. Atmos Chem Phys. 2010;10(15):7017–39.
- Bellouin N, Quaas J, Morcrette J-J, Boucher O. Estimates of aerosol radiative forcing from the MACC re-analysis. Atmos Chem Phys. 2013;13(4):2045–62.
- Penner JE, Xu L, Wang M. Satellite methods underestimate indirect climate forcing by aerosols. Proc Natl Acad Sci U S A. 2011;108(33):13404

 –8.
- Hamilton DS, Lee LA, Pringle KJ, Reddington CL, Spracklen DV, Carslaw KS. Occurrence of pristine aerosol environments on a polluted planet. Proc Natl Acad Sci U S A. 2014;111(52): 18466–71.
- Gregory JM, Bi D, Collier MA, Dix MR, Hirst AC, Hu A, et al. Climate models without preindustrial volcanic forcing

- underestimate historical ocean thermal expansion. Geophys Res Lett. 2013;40(8):1600–4.
- Beaudon E, Moore JC, Martma T, Pohjola VA, Van De Wal RSW, Kohler J, et al. Lomonosovfonna and Holtedahlfonna ice cores reveal east—west disparities of the Spitsbergen environment since AD 1700. J Glaciol. 2013;59(218):1069–83.
- Doscher A, Gaggeler HW, Schotterer U, Schwikowski MI. A 130 years deposition record of sulfate, nitrate and chloride from a highalpine glacier. Water Air Soil Pollut. 1995;85:603–9.
- 42. Schwikowski M, Doscher A, Gaggeler HW, Schotterer U. Anthropogenic versus natural sources of atmospheric sulphate from an alpine ice core. Tellus Ser B Chem Phys Meteorol. 1999;51(5):938–51.
- Fischer H, Wagenbach D, Kipfstuhl J. Sulfate and nitrate firm concentrations on the Greenland ice sheet: 1. Large-scale geographical deposition changes. J Geophys Res. 1998;103(D17): 21,927–34.
- Dixon D, Mayewski PA, Kaspari S, Kreutz K, Hamilton GS, Maasch K, et al. A 200-year sulfate record from sixteen Antarctic ice cores and associations with southern ocean sea ice extent. Ann Glaciol. 2005;41(1):155–66.
- Simoneit BRT, Schauer JJ, Nolte CG, Oros DR, Elias VO, Fraser MP, et al. Levoglucosan, a tracer for cellulose in biomass burning and atmospheric particles. Atmos Environ. 1999;33:173–82.
- Legrand M, Pasteur EC. Methane sulfonic acid to non-sea-salt surfate ratio in coastal Antarctic aerosol and surface snow. J Geophys Res. 1998;103:10991–1006.
- Mulvaney R, Pasteur EC, Peel DA, Saltzman ES, Whung P-Y. The ratio of MSA to non-sea-salt sulphate in Antarctic peninsula ice cores. Tellus B, 1992;44(4):295–303.
- Taylor K, Alley R, Fiacco J, Grootes P, Lamorey G, Mayewski P, et al. Ice-core dating and chetnistry by direct-current electrical conductivity. J Glaciol. 1992;38(130):325–32.
- Hammer CU. Acidity of polar ice cores in relation to absolute dating, past volcanism, and radio-echoes. J Glaciol. 1980;25(93): 359–72.
- Friedli H, Lötscher H, Oeschger H, Siegenthaler U, Stauffer B. Ice core record of the 13C/12C ratio of atmospheric CO2 in the past two centuries. Nature. 1986;324(6094):237–8.
- Browse J, Carslaw KS, Arnold SR, Pringle K, Boucher O. The scavenging processes controlling the seasonal cycle in Arctic sulphate and black carbon aerosol. Atmos Chem Phys. 2012;12(15): 6775–98.
- Ellis A, Edwards R, Saunders M, Chakrabarty RK, Subramanian R, Van Riessen A, et al. Characterizing black carbon in rain and ice cores using coupled tangential flow filtration and transmission electron microscopy. Atmospheric Measurement Techniques. 2015;8(9):3959–69.
- Murr LE, Esquivel EV, Bang JJ, De la Rosa G, Gardea-Torresdey JL. Chemistry and nanoparticulate compositions of a 10,000 yearold ice core melt water. Water Res. 2004;38(19):4282–96.
- Mahowald NM, Lamarque JF, Tie XX, Wolff E. Sea-salt aerosol response to climate change: last glacial maximum, preindustrial, and doubled carbon dioxide climates. Journal of Geophysical Research Atmospheres. 2006;111(5):1–11.
- De Angelis M, Steffensen JP, Legrand M, Clausen H, Hammer C. Primary aerosol (sea salt and soil dust) deposited in Greenland ice during the last climatic cycle: comparison with east Antarctic records. Journal of Geophysical Research: Oceans. 1997;102(C12): 26681–898.
- Whung PY, Saltzman ES, Spencer MJ, Mayewski PA, Gundestrup N. Two-hundred-year record of biogenic sulfur in a south Greenland ice core (20D). J Geophys Res. 1994;99(D1):1147–56.
- Legrand M, Hammer C, De Angelis M, Savarino J, Delmas R, Clausen H, et al. Sulfur-containing species (methanesulfonate and SO4) over the last climatic cycle in the Greenland Ice Core Project



- (central Greenland) ice core. Journal of Geophysical Research: Oceans. 1997;102(C12):26663–79.
- Korhonen H, Carslaw KS, Spracklen DV, Mann GW, Woodhouse MT. Influence of oceanic dimethyl sulfide emissions on cloud condensation nuclei concentrations and seasonality over the remote Southern Hemisphere oceans: a global model study. J Geophys Res. 2008;113(D15):D15204.
- Woodhouse MT, Mann GW, Carslaw KS, Boucher O. Sensitivity of cloud condensation nuclei to regional changes in dimethylsulphide emissions. Atmos Chem Phys. 2013;13(5):2723–33.
- Rubino M, D'Onofrio A, Seki O, Bendle JA. Ice-core records of biomass burning. The Anthropocene Review. 2015;3(2):140–62.
- Wang Z, Chappellaz J, Park K, Mak JE. Large variations in Southern Hemisphere biomass burning during the last 650 years. Science (New York, NY). 2010;330(6011):1663–6.
- Marlon JR, Kelly R, Daniau A-L, Vannière B, Power MJ, Bartlein P, et al. Reconstructions of biomass burning from sediment charcoal records to improve data-model comparisons. Biogeosciences. 2016;13(22):3225–44.
- Marlon JR, Bartlein PJ, Carcaillet C, Gavin DG, Harrison SP, Higuera PE, et al. Climate and human influences on global biomass burning over the past two millennia. Nat Geosci. 2008;1(10): 697–702.
- Braconnot P, Harrison SP, Kageyama M, Bartlein PJ, Masson-Delmotte V, Abe-Ouchi A, et al. Evaluation of climate models using palaeoclimatic data. Nat Clim Chang. 2012;2(6):417–24.
- Mahowald NM, Muhs DR, Levis S, Rasch PJ, Yoshioka M, Zender CS, et al. Change in atmospheric mineral aerosols in response to climate: last glacial period, preindustrial, modern, and doubled carbon dioxide climates. J Geophys Res. 2006;111: D10202.
- Sudarchikova N, Mikolajewicz U, Timmreck C, O'Donnell D, Schurgers G, Sein D, et al. Modelling of mineral dust for interglacial and glacial climate conditions with a focus on Antarctica. Clim Past. 2015;11(5):765–79.
- Skeie RB, Berntsen T, Myhre G, Pedersen CA, Ström J, Gerland S, et al. Black carbon in the atmosphere and snow, from preindustrial times until present. Atmos Chem Phys. 2011;11(14): 6809–36.
- Hamilton DS, Hantson S, Scott CE, Kaplan JO, Pringle KJ, Nieradzik LP, et al. Anthropogenic aerosol radiative forcing highly sensitive to pre-industrial fire emissions. Submitted. 2016;
- Reddington CL, Carslaw KS, Stier P, Schutgens N, Coe H, Liu D, et al. The Global Aerosol Synthesis and Science Project (GASSP): measurements and modelling to reduce uncertainty. Bulletin of the American Meteorological Society. 2016;submitted.
- O'Dowd C, Ceburnis D, Ovadnevaite J, Vaishya A, Rinaldi M, Facchini MC. Do anthropogenic, continental or coastal aerosol sources impact on a marine aerosol signature at Mace Head? Atmos Chem Phys. 2014;14(19):10687–704.
- Clarke A, Kapustin V. Hemispheric aerosol vertical profiles: anthropogenic impacts on optical depth and cloud nuclei. Science (New York, NY). 2010;329(5998):1488–92.
- 72. Heintzenberg J, Bigg EK. Tropospheric transport of trace substances in the southern hemisphere. Tellus B. 1990;42:355–63.
- Fiebig M, Hirdman D, Lunder CR, Ogren JA, Solberg S, Stohl A, et al. Annual cycle of Antarctic baseline aerosol: controlled by photooxidation-limited aerosol formation. Atmos Chem Phys. 2014;14(6):3083–93.
- Yoon YJ, Ceburnis D, Cavalli F, Jourdan O, Putaud JP, Facchini MC, et al. Seasonal characteristics of the physicochemical properties of North Atlantic marine atmospheric aerosols. J Geophys Res. 2007;112(D4):D04206.
- Cooke WF, Jennings SG, Spain TG. Black carbon measurements at Mace Head, 1989-1996. J Geophys Res. 1997;102(D21): 25339–46.

- Cavalli F, Facchini MC, Decesari S, Mircea M, Emblico L, Fuzzi S, et al. Advances in characterization of size-resolved organic matter in marine aerosol over the North Atlantic. Journal of Geophysical Research D: Atmospheres. 2004;109(24):1–14.
- Pohl K, Cantwell M, Herckes P, Lohmann R. Black carbon concentrations and sources in the marine boundary layer of the tropical Atlantic Ocean using four methodologies. Atmos Chem Phys. 2014;14(14):7431–43.
- Mahowald N. Aerosol indirect effect on biogeochemical cycles and climate. Science. 2011;4(7):794–6.
- Heald CL, Spracklen DV. Land use change impacts on air quality and climate. Chem Rev. 2015;115(10):4476–96.
- Ellis EC, Klein Goldewijk K, Siebert S, Lightman D, Ramankutty N. Anthropogenic transformation of the biomes, 1700 to 2000. Glob Ecol Biogeogr. 2010;19:589–606.
- Ellis EC, Kaplan JO, Fuller DQ, Vavrus S, Klein Goldewijk K, Verburg PH. Used planet: a global history. Proc Natl Acad Sci U S A. 2013;110(20):7978–85.
- Kaplan JO, Krumhardt KM, Ellis EC, Ruddiman WF, Lemmen C, Klein GK. Holocene carbon emissions as a result of anthropogenic land cover change. The Holocene. 2010;21(5):775–91.
- Fernandes SD, Trautmann NM, Streets DG, Roden CA, Bond TC. Global biofuel use, 1850-2000. Global Biogeochem Cycles. 2007 30:21(2).
- 84. Bond TC, Bhardwaj E, Dong R, Jogani R, Jung S, Roden C, et al. Historical emissions of black and organic carbon aerosol from energy-related combustion, 1850-2000. Global Biogeochem Cycles. 2007; 30:21(2).
- Junker C, Liousse C. A global emission inventory of carbonaceous aerosol from historic records of fossil fuel and biofuel consumption for the period. Atmos Chem Phys. 2008;8:1195–207.
- Spracklen DV, Pringle KJ, Carslaw KS, Chipperfield MP, Mann GW. A global off-line model of size-resolved aerosol microphysics: I. Model development and prediction of aerosol properties. Atmos Chem Phys. 2005;5:2227–52.
- Yu F, Luo G, Bates TS, Anderson B, Clarke A, Kapustin V, et al. Spatial distributions of particle number concentrations in the global troposphere: simulations, observations, and implications for nucleation mechanisms. J Geophys Res. 2010;115(D17):D17205.
- Ghan SJ, Schwartz SE. Aerosol properties and processes: a path from field and laboratory measurements to global climate models. Bull Am Meteorol Soc. 2007;88(7):1059–83.
- Adams PJ, Seinfeld JH. Predicting global aerosol size distributions in general circulation models. J Geophys Res. 2002;107(D19): 4370.
- Stier P, Feichter J, Kinne S, Kloster S, Vignati E, Wilson J, et al. The aerosol-climate model ECHAM5-HAM. Atmos Chem Phys. 2005;5:1125–56.
- Spracklen DV, Rap A. Natural aerosol-climate feedbacks suppressed by anthropogenic aerosol. Geophys Res Lett. 2013;40(19):5316–9.
- Merikanto J, Spracklen DV, Mann GW, Pickering SJ, Carslaw KS. Impact of nucleation on global CCN. Atmos Chem Phys. 2009;9: 8601–16.
- Kirkby J, Curtius J, Almeida J, Dunne E, Duplissy J, Ehrhart S, et al. Role of sulphuric acid, ammonia and galactic cosmic rays in atmospheric aerosol nucleation. Nature. 2011;476(7361):429–33.
- Pierce JR, Adams PJ. Efficiency of cloud condensation nuclei formation from ultrafine particles. Atmos Chem Phys. 2007;7: 1367–79
- Benson DR, Young L-H, Kameel FR, Lee S-H. Laboratorymeasured nucleation rates of sulfuric acid and water binary homogeneous nucleation from the SO2 + OH reaction. Geophys Res Lett. 2008;35(11):L11801.
- Metzger A, Verheggen B, Dommen J, Duplissy J, Prevot ASH, Weingartner E, et al. Evidence for the role of organics in aerosol



- particle formation under atmospheric conditions. Proc Natl Acad Sci U S A. 2010;107(15):6646–51.
- Riccobono F, Schobesberger S, Scott CE, Dommen J, Ortega IK, Rondo L, et al. Oxidation products of biogenic emissions contribute to nucleation of atmospheric particles. Science. 2014;344:12– 5.
- Almeida J, Schobesberger S, Kürten A, Ortega IK, Kupiainen-Määttä O, Praplan AP, et al. Molecular understanding of sulphuric acid-amine particle nucleation in the atmosphere. Nature. 2013;502(7471):359–63.
- Chen M, Titcombe M, Jiang J, Jen C, Kuang C, Fischer ML, et al. Acid-base chemical reaction model for nucleation rates in the polluted atmospheric boundary layer. Proc Natl Acad Sci U S A. 2012;109(46):18713–8.
- Kirkby J, Duplissy J, Sengupta K, Frege C, Gordon H, Williamson C, et al. Ion-induced nucleation of pure biogenic particles. Nature. 2016;533(7604):521–6.
- 101. Gordon H, Sengupta K, Rap A, Duplissy J, Frege C, Williamson C. Reduced anthropogenic aerosol radiative forcing caused by biogenic new particle formation. Proceedings of the National Academy of Sciences of the United States of America. 2016;In press.
- 102. Jokinen T, Berndt T, Makkonen R, Kerminen V-M, Junninen H, Paasonen P, et al. Production of extremely low volatile organic compounds from biogenic emissions: measured yields and atmospheric implications. Proc Natl Acad Sci U S A. 2015;112(23): 7123–8.
- 103. Naik V, Voulgarakis A, Fiore AM, Horowitz LW, Lamarque J-F, Lin M, et al. Preindustrial to present-day changes in tropospheric hydroxyl radical and methane lifetime from the Atmospheric Chemistry and Climate Model Intercomparison Project (ACCMIP). Atmos Chem Phys. 2013;13(10):5277–98.
- 104. Young PJ, Archibald AT, Bowman KW, Lamarque J-F, Naik V, Stevenson DS, et al. Pre-industrial to end 21st century projections of tropospheric ozone from the Atmospheric Chemistry and Climate Model Intercomparison Project (ACCMIP). Atmos Chem Phys. 2013;13(4):2063–90.
- Tsigaridis K, Krol M, Dentener FJ, Balkanski Y, Lathiere J, Metzger S, et al. Change in global aerosol composition since preindustrial times. Atmos Chem Phys. 2006;6:5143–62.
- Ferek RJ, Garrett T, Hobbs PV, Strader S, Johnson D, Taylor JP, et al. Drizzle suppression in ship tracks. J Atmos Sci. 2000;57: 2707–28.
- Rosenfeld D. Suppression of rain and snow by urban and industrial air pollution. Science. 2000;287:1793–6.
- Baker MB, Charlson RJ. Bistability of CCN concentrations and thermodynamics in the cloud-topped boundary layer. Nature. 1990;345:142–4.
- 109. Berner AH, Bretherton CS, Wood R, Muhlbauer A. Marine boundary layer cloud regimes and POC formation in a CRM coupled to a bulk aerosol scheme. Atmos Chem Phys. 2013;13(24):12549–72.

- 110. Yoshioka M, Regayre L, Pringle KJ, Mann GW, Sexton DMH, Johnson CE, et al. Perturbed parameter ensembles of the HadGEM-UKCA composition-climate model to explore aerosol and radiative forcing uncertainty. Journal of Advances in Earth Systems. 2016;in-prep.
- Lee LA, Pringle KJ, Reddington CL, Mann GW, Stier P, Spracklen DV, et al. The magnitude and causes of uncertainty in global model simulations of cloud condensation nuclei. Atmos Chem Phys. 2013;13(17):8879–914.
- Lee LA, Carslaw KS, Pringle KJ, Mann GW, Spracklen DV. Emulation of a complex global aerosol model to quantify sensitivity to uncertain parameters. Atmos Chem Phys. 2011;11(23): 12253–73.
- Vehkamäki H, Kulmala M, Napari I, Lehtinen KEJ, Timmreck C, Noppel M, et al. An improved parameterization for sulfuric acid water nucleation rates for tropospheric and stratospheric conditions. J Geophys Res. 2002;107(D22):4622.
- O'Dowd CD, Jimenez JL, Bahreini R, Flagan RC, Seinfeld JH, Hameri J, et al. Marine aerosol formation from biogenic iodine emissions. Nature. 2002;417:632–6.
- Hoffmann T, O'Dowd CD, Seinfeld JH. Iodine oxide homogeneous nucleation: an explanation for coastal new particle production. Geophys Res Lett. 2001;28(10):1949–52.
- Sipilä M, Sarnela N, Jokinen T, Henschel H, Junninen H, Kontkanen J, et al. Molecular-scale evidence of aerosol particle formation via sequential addition of HIO3. Nature. 2016;31:4–6.
- Collins WJ, Lamarque J-F, Schulz M, Boucher O, Eyring V, Hegglin MI, et al. AerChemMIP: quantifying the effects of chemistry and aerosols in CMIP6. Geoscientific Model Development Discussions. 2016:(Julv):1–28.
- Hoose C, Kristjánsson JE, Chen J-P, Hazra A. A classical-theorybased parameterization of heterogeneous ice nucleation by mineral dust, soot, and biological particles in a global climate model. J Atmos Sci. 2010:67(8):2483–503.
- Wilson TW, Ladino LA, Alpert PA, Breckels MN, Brooks IM, Browse J, et al. A marine biogenic source of atmospheric icenucleating particles. Nature. 2015;525(7568):234–8.
- Atkinson JD, Murray BJ, Woodhouse MT, Whale TF, Baustian KJ, Carslaw KS, et al. The importance of feldspar for ice nucleation by mineral dust in mixed-phase clouds. Nature. 2013;498(7454):355–8.
- Ridley HE, Asmerom Y, Baldini JUL, Breitenbach SFM, Aquino VV, Prufer KM, et al. Aerosol forcing of the position of the intertropical convergence zone since AD 1550. Nat Geosci. 2015;8: 195–200
- Bollasina MA, Ming Y, Ramaswamy V. Anthropogenic aerosols and the summer monsoon. Science. 2011;334:502–5.
- 123. Lamarque J-F, Shindell DT, Josse B, Young PJ, Cionni I, Eyring V, et al. The Atmospheric Chemistry and Climate Model Intercomparison Project (ACCMIP): overview and description of models, simulations and climate diagnostics. Geosci Model Dev. 2013;6(1):179–206.

