COMMENTARY



∂ OPEN ACCESS

Rapid compensatory evolution promotes the survival of conjugative plasmids

Ellie Harrison^a, Calvin Dytham^a, James P. J. Hall^a, David Guymer^a, Andrew J. Spiers^b, Steve Paterson^c, and Michael A. Brockhurst^a

^aDepartment of Biology, University of York, York, UK; ^bSIMBIOS Center, Abertay University, Dundee, UK; ^cInstitute of Integrative Biology, University of Liverpool, Liverpool, UK

ABSTRACT

Conjugative plasmids play a vital role in bacterial adaptation through horizontal gene transfer. Explaining how plasmids persist in host populations however is difficult, given the high costs often associated with plasmid carriage. Compensatory evolution to ameliorate this cost can rescue plasmids from extinction. In a recently published study we showed that compensatory evolution repeatedly targeted the same bacterial regulatory system, GacA/GacS, in populations of plasmid-carrying bacteria evolving across a range of selective environments. Mutations in these genes arose rapidly and completely eliminated the cost of plasmid carriage. Here we extend our analysis using an individual based model to explore the dynamics of compensatory evolution in this system. We show that mutations which ameliorate the cost of plasmid carriage can prevent both the loss of plasmids from the population and the fixation of accessory traits on the bacterial chromosome. We discuss how dependent the outcome of compensatory evolution is on the strength and availability of such mutations and the rate at which beneficial accessory traits integrate on the host chromosome.

ARTICLE HISTORY

Received 3 December 2015 Revised 8 April 2016 Accepted 12 April 2016

KEYWORDS

compensatory adaptation; experimental evolution; horizontal gene transfer; individual based model; transposition

Introduction

Conjugative plasmids are vehicles for horizontal gene transfer, a key process in bacterial adaptation.¹ The existence of conjugative plasmids however presents a paradox.² Plasmid acquisition is often costly to the bacterial host as plasmids rely on host resources for their own replication, may disrupt host regulation, or have toxic effects on the cell, for instance through protein misfolding.³ Parasitic plasmids, which confer no benefit to their hosts, should therefore be lost from the population through purifying selection. By contrast, where plasmids carry useful accessory genes, positive selection may stabilize the plasmid in the population in the short term,⁴ but movement of accessory genes on to the bacterial chromosome breaks the linkage between plasmids and the trait under selection and thus the plasmid can be lost.⁵ Long-term selection experiments have demonstrated that evolution can help to solve this

plasmid paradox. Conjugative plasmids can persist in experimental bacterial populations due to compensatory adaptation: mutations, whether occurring on the bacterial chromosome, the plasmid, or both,⁶⁻ ¹⁶ which reduce the cost of plasmid carriage and thus the strength of purifying selection can prolong plasmid survival. In a recent study we examined the dynamics of compensatory evolution across the continuum from parasitism to mutualism.¹⁷ The megaplasmid pQBR103 carries a mercury resistance cassette, mer, itself carried on a transposon, which allows the bacteria to convert toxic mercuric ions, Hg(II), into less harmful elemental mercury. In the absence of Hg(II) however, plasmid carriage reduces the fitness of the host by \sim 25%. Plasmid containing bacteria were experimentally evolved under 6 Hg(II) concentrations: from no Hg(II), where the plasmid is purely parasitic, to high levels of Hg(II) where the relationship is mutualistic.

CONTACT Ellie Harrison Sellie.harrison@york.ac.uk Department of Biology, University of York, Wentworth Way, Heslington, York, North Yorkshire YO10 5DD, UK.

Comment on: Harrison E, et al. Parallel Compensatory Evolution Stabilizes Plasmids across the Parasitism-Mutualism Continuum. Current Biology, 2015, 25(15): 2034–2039; http://dx.doi.org/10.1016/j.cub.2015.06.024

B Supplemental data for this article can be accessed on the publisher's website.

^{© 2016} Ellie Harrison, Calvin Dytham, James P. J. Hall, David Guymer, Andrew J. Spiers, Steve Paterson, and Michael A. Brockhurst. Published with license by Taylor & Francis. This is an Open Access article distributed under the terms of the Creative Commons Attribution License (http://creativecommons.org/licenses/by/3.0/), which permits unrestricted use, distribution, and reproduction in any medium, provided the original work is properly cited. The moral rights of the named author(s) have been asserted.

Counter to theoretical predictions, plasmids were maintained for over 450 generations across all environments, despite the potential for rapid plasmid loss in the absence of Hg(II) and transposition of the mer transposon onto the chromosome accompanied by plasmid loss under Hg(II) selection. Genome sequencing of evolved plasmid-containing clones revealed that mutations were exclusive to the bacterial chromosome. No mutations were found on evolved plasmids, with the exception of hypermutator strains that had acquired mutations in their mismatch repair pathway, and one clone with a transposon duplication. On the bacterial chromosome however we observed highly parallel evolution of the bacterial GacA/GacS 2-component response regulator. Excluding hypermutators, \sim 80% of sequenced clones carried mutations in either gacA or gacS, with several clones sharing the exact nucleotide change and thus exhibiting parallelism at both the locus and nucleotide levels. In contrast, no gacA or gacS mutations were observed in plasmid-free control clones. Tracking the frequency of a subset of these gacA and gacS mutations through time revealed that they arose early and rapidly invaded the plasmidcontaining fraction of the population (Fig. 1). Knockout strains of these 2 genes confirmed that loss of GacA/GacS function completely ameliorated the cost of plasmid carriage.

Finally we examined the impact of plasmid acquisition and compensatory evolution on gene regulation. In the ancestral strain, plasmid carriage resulted in the up-regulation of ~17% of the bacterial genome, including many genes associated with protein production processes, such as ribosome biogenesis and protein folding. These data indicate that plasmid carriage places a strong translational burden on the ancestral host, driving greater investment in the machinery of protein production. Following compensatory evolution, however, bacterial gene expression resembled the plasmid-free ancestor, suggesting that *gacA/gacS* mutations had relieved this translational burden.

The GacA/GacS system positively regulates the translation of a suite of bacterial secondary metabolites and secretions.¹⁸ The exact mechanism linking these mutations with the amelioration of the cost of pQBR103 carriage remains unclear. Loss of GacA/GacS function reduces the overall translation load of the cell by leaving in place repression of a large number of bacterial genes. In addition gene expression analysis revealed that ~17% of plasmid genes were

also down-regulated following compensatory evolution. Thus amelioration may be due to a general reduction in translation load on the cell and/or from specific down-regulation of plasmid genes, for instance those encoding cytotoxic misfolded proteins.³

Our study demonstrates the capacity for compensatory evolution to rescue a costly plasmid from extinction across a broad range of environments. Importantly, plasmids were maintained despite the early appearance of genotypes predicted to outcompete plasmid-carriers, specifically, plasmid free cells rapidly arose in the absence of mercury, and genotypes with chromosomal mer that had lost the plasmid arose in all Hg(II) environments. These genotypes were detectable at the first sampling point in 16 out of 36 populations despite relatively low resolution of sampling, unlikely to detect genotypes at frequencies below 10%. Thus by reducing purifying selection acting on the plasmid backbone, compensatory mutations were able to hinder the spread of these alternative genotypes and preserve the mobility of mercury resistance genes which may otherwise become lost or rendered non-conjugative on the bacterial chromosome.

How much can we generalize these findings across bacteria-plasmid systems?

In the study described, compensatory evolution was characterized by highly repeatable, rapid evolution of a global bacterial regulator, GacA/GacS. Knockout mutants demonstrate that loss of function in either gene is able to completely ameliorate the cost of the plasmid allowing strong selection on single mutations. In addition, evidence from Pseudomonas sp. PCL1171 suggests that gacA/gacS loci may in fact have elevated mutation rates in pseudomonads, estimated to be ~ 100 times that of the genome-wide mutation rate.¹⁹ The large fitness effects and high mutation rate at these loci helps to explain the high-level of parallelism observed across replicates and environments in our experiment. To explore how dependent the outcome of our evolution experiment is on the nature of these compensatory mutations we produced an individual based model (IBM) capable of capturing the dynamics of amelioration, plasmid prevalence and transposon capture by the chromosome. The IBM is adapted from Harrison et al 2015²⁰ and parameterized, where possible, using estimates taken from the empirical system. We first investigated the

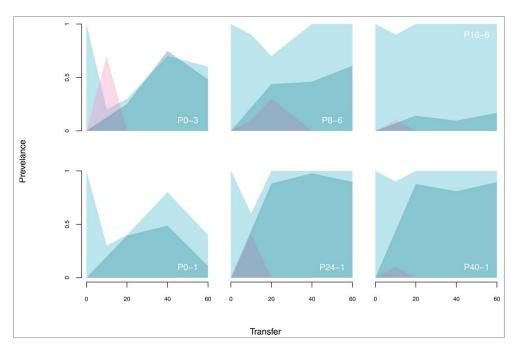


Figure 1. Dynamics of compensatory evolution in the empirical system. The frequency of the *gacA* or *gacS* mutation appearing in 6 of the 36 independently evolving populations was determined by allele frequency tracking. Shading indicates the prevalence of plasmid containing (blue) and chromosomal *mer* genotypes (red) and the frequency of amelioration mutations (dark blue). Population names are shown as 'mercury treatment' – 'replicate number'.

importance of the degree of amelioration. In the absence of Hg(II) selection, complete (100%) amelioration of the cost of carriage was required for plasmid survival in the population (Fig. 2). Where mutations reduced the cost of plasmid carriage by only 99%, plasmid loss was slowed but not halted suggesting that the balance between the underlying processes of plasmid loss via segregation and plasmid gain by conjugation is such that very slight purifying selection acting on plasmid carriage leads to a net decline in plasmid prevalence.

We next investigated the impact of mutation rate on the outcome of bacteria-plasmid dynamics. As observed in our empirical system, complete compensatory mutations were able to rescue plasmids from extinction even in the absence of positive selection for the plasmid (Fig. 3). However under these conditions (i.e. in the absence of Hg(II) selection) this outcome was strongly dependent on a high mutation rate. At mutation rates equivalent to estimates for the *gacA/ gacS* loci ($\sim 5 \times 10^{-5}$) compensatory mutations arose in time to stabilize plasmid prevalence before the plasmid could be lost from the population. At lower mutation rates however the plasmid was generally lost before compensatory mutations were able to arise and invade (Supp figure).

In the presence of Hg(II) toxicity, positive selection for the mer operon maintained plasmids in the population in the short-term but, in the absence of compensatory mutations, plasmid carriers were ultimately out competed by plasmid free, mer carrying individuals, which do not pay the cost of plasmid carriage (Fig. 3). Our model suggests that by ameliorating the cost of plasmid carriage and thus negating the benefit of chromosomal mer acquisition, compensatory evolution can block this process. Where amelioration was allowed, compensatory mutations became fixed in almost all iterations of the IBM across a broad range of parameters before chromosomal mer genotypes became established. Only under conditions where the rate of transposition was relatively high $(5 \times 10^{-5})^{21}$ and amelioration mutation rate low (5×10^{-7}) were chromosomal mer genotypes able to become established in the population (Fig. 3). This disparity can be understood as the advantage of chromosomal mer capture is only gained once the plasmid is lost, making it a 2-step process and thus less likely than transposition events alone.

Toward resolving the plasmid paradox

The persistence of plasmids in bacterial populations has been challenging to explain because, while

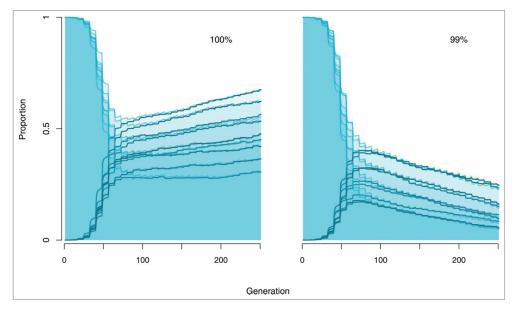


Figure 2. Effect of the degree of amelioration on the dynamics of compensatory evolution in the absence of positive selection. Each plot shows 9 individual iterations of the IBM with the proportion of plasmid carrying genotypes shown in light blue with shading, and the frequency of the amelioration allele shown in dark blue. The degree to which the amelioration mutation reduced the cost of the plasmid was varied from 100% (left) to 99% (right). Mutations which completely ameliorate the cost of the plasmid were able to rescue plasmids from extinction, while mutations which merely reduce it slowed but did not prevent plasmid loss.

mechanisms to increase plasmid stability are widespread, they are far from universal¹⁶ and rarely sufficient to prevent plasmid loss given the costs of plasmid carriage. Recent experimental data and our model show that rapid compensatory evolution is key to understanding this puzzle, allowing plasmids to be maintained in the long-term by alleviating purifying selection acting on the plasmid. As demonstrated by our simulation model the long-term fate of plasmids in bacterial populations ultimately comes down to a

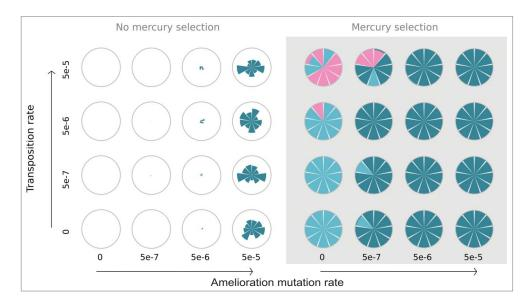


Figure 3. The impact of amelioration and transposition rate on the outcome of the IBM. Models were run across a range of amelioration mutation (x axis) and transposition (y axis) rates in the presence (right panel) and absence (left panel) of mercury selection. Nine individual iterations of the IBM were run for each combination of parameters. The composition of each population after 251 generations of the IBM is represented by each sector of a circle. Shading shows the proportion of plasmid-carrying genotypes (blue), compensatory mutations (dark blue) and plasmid-free, transposon-carrying (red) genotypes.

race between competing processes; plasmid loss, the capture of accessory genes by the bacterial chromosome and the appearance of compensatory mutations. By slowing the rate of plasmid loss, stability mechanisms (such as toxin/antitoxin systems²²), high conjugation rates (for instance promoted by structured environments²³) or low initial cost of plasmid carriage will increase the probability of compensatory evolution occurring in time to rescue plasmids in the population.

Our model also highlights the role for positive selection acting on plasmid-borne traits in expanding the conditions under which compensatory evolution is likely to occur. As plasmid loss is contingent first on the movement of accessory genes onto the bacterial chromosome the resulting delay allows even rare amelioration mutations to appear and spread within the plasmid population. Indeed even very transient positive selection, by increasing plasmid population size, can facilitate the establishment of compensatory mutations and stabilization of initially costly plasmids in bacterial populations.¹⁶

In the absence of positive selection however, we find that the conditions for plasmid maintenance are surprisingly stringent; amelioration mutations must have both large fitness effects and occur at a high rate in order to stabilize plasmids in bacterial populations. That such large-effect, high-frequency mutations appeared in our experimental system may therefore merely be good fortune, but it is possible that such mutations are more readily available than might be expected. At present we have a limited understanding of what causes the costs of plasmid carriage and thus it is hard to predict which mutations might be available to ameliorate their cost. Recent evidence however suggests that, in addition to more general costs of plasmid maintenance (i.e., in competing with the chromosome for cellular resources), plasmid costs are frequently associated with specific, acute maladaptations, for instance strong epistatic interactions between bacterial and plasmid bound genes allowing single mutations to have large fitness effects.²⁴ It is notable that a number of experimental evolution studies report that compensatory adaptation is often associated with the bacterial chromosome.^{6,7,16,17} As illustrated by the gacA/gacS mutations observed in our empirical study, bacterial genomes can be highly flexible. The GacA/GacS system has been suggested to act as a contingency loci for environmental adaptation, where high mutation rates allow for phenotypic switching by mutation and reversion.²⁵ Such evolutionary control of regulatory systems may be equally important for dealing with perturbations to the intracellular environment caused by HGT as for adapting to changes to the external environment.

Future directions

To understand the dynamics of plasmids in bacterial populations we must therefore view bacteriaplasmid associations through both an ecological and evolutionary lens. While the initial invasion of plasmids into bacterial populations may be dependent on the specifics of the bacteria x plasmid x environment interaction, compensatory evolution allows plasmids to be stably maintained in the absence of positive selection, preserving a reservoir of mobile accessory genes and allowing potential for adaptation by horizontal gene transfer. The implications of these evolutionary changes for bacterial and plasmid populations are a rich subject for future investigations. As yet we know very little about the types of mechanisms that underlie the costs of plasmid carriage and consequently the avenues to their amelioration. Do compensatory mutations lead to tradeoffs in bacterial fitness in other environments, as might be expected in the case of the GacA/GacS loci? Are these adaptations specific to the coevolving bacteria-plasmid association? Or do compensatory mutations in the host ameliorate the cost of other plasmids in the community, producing more generalist hosts? Understanding what consequences compensatory evolution might have for both bacteria and plasmids will therefore be key in understanding the persistence of plasmids in natural microbial communities.

Disclosure of potential conflicts of interest

No potential conflicts of interest were disclosed.

Funding

This work was supported by funding from the European Research Council under the European Union's Seventh Framework Program awarded to MAB (FP7/2007-2013)/ ERC grant (StG-2012-311490ed to MAB) and a Standard Grant from the Natural Environment Research Council UK awarded to MAB, SP and AJS (NE/H005080).

References

- Norman A, Hansen LH, Sorensen SJ. Conjugative plasmids: vessels of the communal gene pool. Philos Trans R Soc BBiol Sci 2009; 364:2275-89; PMID:19571247; http:// dx.doi.org/10.1098/rstb.2009.0037
- [2] Harrison E, Brockhurst MA. Plasmid-mediated horizontal gene transfer is a coevolutionary process. Trends Microbiol 2012; 20:262-7; PMID:22564249; http://dx.doi. org/10.1016/j.tim.2012.04.003
- Baltrus DA. Exploring the costs of horizontal gene transfer. Trends Ecol Evol 2013; 28:489-95; PMID:23706556; http://dx.doi.org/10.1016/j.tree.2013.04.002
- [4] Stewart FM, Levin BR. Population Biology of Bacterial Plasmids - A Priori conditions for the existance of conjugationally transmitted factors. Genetics 1977; 87:209-28; PMID:17248761
- [5] Bergstrom CT, Lipsitch M, Levin BR. Natural selection, infectious transfer and the existence conditions for bacterial plasmids. Genetics 2000; 155:1505-19; PMID:10924453
- Bouma JE, Lenski RE. Evolution of a bacteria plasmid association. Nature 1988; 335:351-2; PMID:3047585; http://dx.doi.org/10.1038/335351a0
- [7] Dahlberg C, Chao L. Amelioration of the cost of conjugative plasmid carriage in Eschericha coli K12. Genetics 2003; 165:1641-9; PMID:14704155
- [8] De Gelder L, Williams JJ, Ponciano JM, Sota M, Top EM. Adaptive plasmid evolution results in host-range expansion of a broad-host-range plasmid. Genetics 2008; 178:2179-90; PMID:18430943; http://dx.doi.org/10.1534/ genetics.107.084475
- [9] Heuer H, Fox RE, Top EM. Frequent conjugative transfer accelerates adaptation of a broad-host-range plasmid to an unfavorable Pseudomonas putida host. FEMS Microbiol Ecol 2007; 59:738-48; PMID:17059480; http://dx.doi. org/10.1111/j.1574-6941.2006.00223.x
- [10] Modi RI, Adams J. Coevolution in Bacterial Plasmid Populations. Evolution 1991; 45:656-67; http://dx.doi. org/10.2307/2409918
- [11] Modi RI, Castilla LH, Puskasrozsa S, Helling RB, Adams J. Genetic changes accompanying increased fitness in evolving populations of *Escherichic coli*. Genetics 1992; 130:241-9; PMID:1311694
- [12] Modi RI, Wilke CM, Rosenzweig RF, Adams J. Plasmid macro evolution - selection of deletions during adaptation in a nutrient-limited environment. Genetica 1991; 84:195-202; PMID:1769564; http://dx.doi.org/10.1007/ BF00127247
- [13] Subbiah M, Top EM, Shah DH, Call DR. Selection Pressure Required for Long-Term Persistence of bla(CMY-2)-Positive IncA/C Plasmids. Appl Environ Microbiol

2011; 77:4486-93; PMID:21602382; http://dx.doi.org/ 10.1128/AEM.02788-10

- [14] Turner PE, Cooper VS, Lenski RE. Tradeoff between horizontal and vertical modes of transmission in bacterial plasmids. Evolution 1998; 52:315-29; http://dx.doi.org/ 10.2307/2411070
- [15] Haft RJF, Mittler JE, Traxler B. Competition favours reduced cost of plasmids to host bacteria. Isme Journal 2009; 3:761-9; PMID:19340086; http://dx.doi.org/ 10.1038/ismej.2009.22
- [16] San Millan A, Pena-Miller R, Toll-Riera M, Halbert ZV, McLean AR, Cooper BS, MacLean RC. Positive selection and compensatory adaptation interact to stabilize nontransmissible plasmids. Nat Commun 2014; 5:5208; PMID:25302567; http://dx.doi.org/10.1038/ncomms6208
- [17] Harrison E, Guymer D, Spiers AJ, Paterson S, Brockhurst MA. Parallel compensatory evolution stabilizes plasmids across the parasitism-mutualism continuum. Curr Biol 2015; 25(15):2034-9; PMID:26190075
- [18] Cheng X, de Bruijn I, van der Voort M, Loper JE, Raaijmakers JM. The Gac regulon of Pseudomonas fluorescens SBW25. Environ Microbiol Reports 2013; 5:608-19; PMID:23864577; http://dx.doi.org/10.1111/1758-2229.12061
- [19] van den Broek D, Chin-A-Woeng TFC, Bloemberg GV, Lugtenberg BJJ. Molecular nature of spontaneous modifications in gacS which cause colony phase variation in Pseudomonas sp strain PCL1171. J Bacteriol 2005; 187:593-600; PMID:15629930; http://dx.doi.org/10.1128/ JB.187.2.593-600.2005
- [20] Harrison E, Wood AJ, Dytham C, Pitchford JW, Truman J, Spiers AJ, Paterson S, Brockhurst1 MA. Bacteriophages limit the existence conditions for conjugative plasmids. mBio 2015; 6(3):e00586; PMID:26037122
- [21] Sousa A, Bourgard C, Wahl LM, Gordo I. Rates of transposition in Escherichia coli. Biol Lett 2013; 9:20130838; PMID:24307531; http://dx.doi.org/10.1098/rsbl.2013.0838
- [22] Gerdes K, Christensen SK, Lobner-Olesen A. Prokaryotic toxin-antitoxin stress response loci. Nat Rev Microbiol 2005; 3:371-82; PMID:15864262; http://dx.doi.org/ 10.1038/nrmicro1147
- [23] Hausner M, Wuertz S. High rates of conjugation in bacterial biofilms as determined by quantitative in situ analysis. Appl Environ Microbiol 1999; 65:3710-3; PMID:10427070
- [24] San Millan A, Toll-Riera M, Qi Q, MacLean RC. Interactions between horizontally acquired genes create a fitness cost in Pseudomonas aeruginosa. Nat Commun 2015; 6:6845; PMID:25897488; http://dx.doi.org/10.1038/ncomms7845
- [25] Moxon ER, Rainey PB, Nowak MA, Lenski RE. Adaptive evolution of highly mutable loci in pathogenic bacteria. Curr Biol 1994; 4:24-33; PMID:7922307; http://dx.doi. org/10.1016/S0960-9822(00)00005-1