

This is a repository copy of *The dependency of twist-bend nematic liquid crystals on molecular structure::a progression from dimers to trimers, oligomers and polymers.*

White Rose Research Online URL for this paper:

<https://eprints.whiterose.ac.uk/id/eprint/104709/>

Version: Published Version

Article:

Mandle, Richard orcid.org/0000-0001-9816-9661 (2016) The dependency of twist-bend nematic liquid crystals on molecular structure::a progression from dimers to trimers, oligomers and polymers. *Soft Matter*. pp. 1-19. ISSN: 1744-683X

<https://doi.org/10.1039/c6sm01772j>

Reuse

This article is distributed under the terms of the Creative Commons Attribution (CC BY) licence. This licence allows you to distribute, remix, tweak, and build upon the work, even commercially, as long as you credit the authors for the original work. More information and the full terms of the licence here:

<https://creativecommons.org/licenses/>

Takedown

If you consider content in White Rose Research Online to be in breach of UK law, please notify us by emailing eprints@whiterose.ac.uk including the URL of the record and the reason for the withdrawal request.



Cite this: DOI: 10.1039/c6sm01772j

Received 2nd August 2016,
Accepted 24th August 2016

DOI: 10.1039/c6sm01772j

www.rsc.org/softmatter

The dependency of twist-bend nematic liquid crystals on molecular structure: a progression from dimers to trimers, oligomers and polymers

Richard J. Mandle

This article gives an overview on recent developments concerning the twist-bend nematic phase. The twist-bend nematic phase has been discussed as the missing link between the uniaxial nematic mesophase (N) and the helical chiral nematic phase (N*). After an introduction discussing the key physical properties of the N_{TB} phase and the methods used to identify the twist-bend nematic mesophase this review focuses on structure property relationships and molecular features that govern the incidence of this phase.

1. Introduction

“Liquid crystal” is an umbrella term for a group of partially ordered, sometimes fluid, states of matter that exists in addition to the three ‘common’ states of matter, these being the solid, liquid and gaseous states. In addition to being the presently dominant display technology various liquid-crystalline (LC) mesophases are formed by DNA,^{1–6} carbohydrates and lipids,^{7–9} and peptides.^{10–12} Liquid-crystalline phases also occur on length scales beyond those of molecular dimensions, with mesophases being formed by (for example) suspensions of viral particles.^{13–15}

The uniaxial nematic phase is the simplest LC phase and possesses only an average orientational ordering of the molecules along a preferred direction (the director). The addition of chirality to a nematic LC, either through changes to molecular structure or *via* the addition of a supplementary chiral dopant to the host nematic phase, leads to the formation of a helical superstructure in the nematic phase (denoted N*, chiral nematic or cholesteric). For both bent-core liquid crystals and liquid-crystalline dimers an additional possibility exists; this being the formation of a mesophase with a helical local structure and thus locally chiral, formed by materials that are themselves achiral. Such a mesophase, termed the twist-bend nematic (N_{TB}, Fig. 1) was predicted by Dozov¹⁶ to be formed by bent molecules and was later confirmed experimentally.¹⁷ This mesophase has been described as the “structural link” between the uniaxial nematic phase and the helical chiral nematic mesophase.¹⁸ It is well known that N_{TB} phase is exhibited by both bent-core¹⁹ and liquid-crystalline dimers,¹⁷ however, no examples of twist-bend mesophases in rod-like (calamitic) liquid-crystalline materials are known and it is presently an

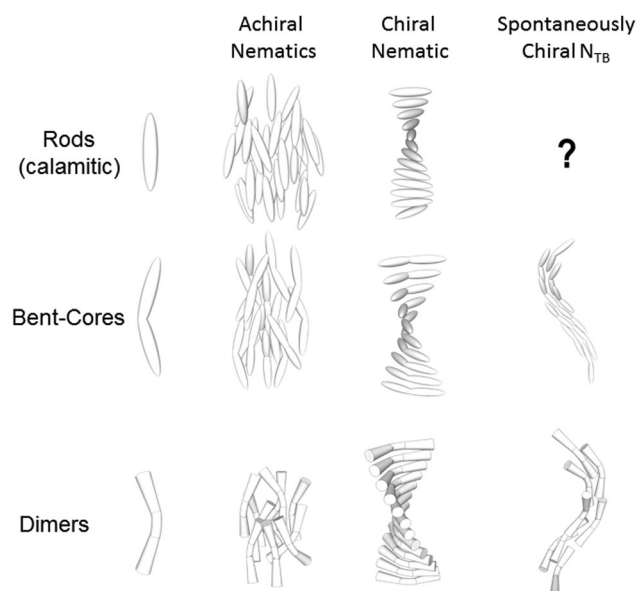


Fig. 1 General molecular structures of rod-like, bent-core and dimer liquid crystals along with cartoon depictions of the achiral nematic (N), chiral nematic (N*) and spontaneously chiral N_{TB} mesophases exhibited by these general structures.

open question whether or not such molecular structures can exhibit this unique mesophase.

Questions and reports concerning spontaneous breaking of mirror symmetry are of fundamental importance to a wide range of scientific disciplines,^{20–29} and so the formation of helical, chiral, nanoscale structures in liquid-crystalline bent-core compounds,^{30–32} dimers^{33–36} and trimers^{27,37–39} has prompted extensive study. When formed from a racemates or molecules lacking stereogenic centre it is the chirality that results from conformers that leads to the spontaneous breaking

Department of Chemistry, University of York, York, YO10 5DD, UK.
E-mail: richard.mandle@york.ac.uk

of mirror symmetry in the N_{TB} phase. For each chiral conformer there exists its mirror image, which has the opposite sign of chirality and, in the absence of a biasing chiral dopant or environment, there exists equal probabilities of each of these and thus the bulk structure is achiral.³⁴ Despite a number of theoretical treatments^{16,36,40–43} and comparative studies between experiment and theory,^{44–46} a general and comprehensive structure property relationship remains elusive to date, aside from the widely acknowledged requirement for a ‘bent’ molecular shape.⁴⁷

2. Mesophase structure, physical properties and identification

The pitch length of the helical structure of the N_{TB} phase is on the order of several nanometres and has been measured directly by freeze-fracture transmission electron microscopy (FFTEM, Fig. 2)^{18,19,48,49} and resonant carbon K-edge small angle X-ray scattering (SAXS)⁵⁰ as well as indirectly, with measurement of the electroclinic effect⁵¹ and ^2H NMR spectroscopy³³ revealing the presence of an extremely short (*i.e.* several nanometers) helical pitch (P_{TB}). In the case of resonant SAXS experiments the ability to measure the P_{TB} *in situ* has allowed the temperature dependence of the pitch to be determined quantitatively for the first time.⁵⁰ It is unfortunate that to date these techniques have only been applied to a small number of molecules, and so it is unknown how P_{TB} varies with molecular structure.




Fig. 2 Comparison of the FFTEM image of CB7CB in the nematic phase quenched at 105 °C (A) and the N_{TB} phase quenched at 95 °C (B). The scale bar corresponds to 100 nm. Reproduced from ref. 48, used with permission of the National Academy of Sciences of the United States of America, copyright 2013.

Table 1 Transition temperatures (°C) for the CB n CB series^{17,56,64–66}

<chem>N#Cc1ccc(cc1)-c2ccc(cc2)Cn(Cc3ccc(cc3)C#N)</chem>								
No	Name	n	Cr	N_{TB}	N	Iso		
1	CB6CB	6	• 183	—	• 230	•		
2	CB7CB	7	• 102	• 104.5	• 116	•		
3	CB8CB	8	• 175.0	—	• 195.9	•		
4	CB9CB	9	• 83.0	• 105	• 119.8	•		
5	CB10CB	10	• ^a	—	• 174.1	•		
6	CB11CB	11	• 99.9	• 108.6	• 125.5	•		

^a The melting point of CB10CB was not reported.

The conical angle has been determined for CB7CB (2, Table 2) using birefringence measurements,⁵² ^2H NMR spectroscopy on CB7CB- d_4 , ^{129}Xe NMR on CB7CB saturated with xenon and CB7CB doped with 8CB- d_2 as a spin probe.⁵³ As the conical angle remains less than the magic angle the N_{TB} phase is optically uniaxial with positive birefringence; this has also been demonstrated by conoscopy.⁵⁴ The orientational order parameters $\langle P_2 \rangle$ and $\langle P_4 \rangle$ for the CB n CB series (where n is 7, 8, 9 or 11, see Table 1), as determined by polarised Raman spectroscopy (PRS),⁵⁵ are significantly higher for the dimer CB8CB (3), with even spacer parity, than for the odd parity dimers CB7CB, CB9CB and CB11CB (2, 4 and 6 respectively). Values determined by PRS for both odd- and even-parity dimers are in good agreement with those obtained previously by NMR using anthracene- d_{10} as a spin probe.⁵⁶ Measurement of the dielectric permittivities of materials exhibiting the twist-bend nematic can provide values of the elastic constants, the conical ‘tilt’ angle in the N_{TB} phase and in some cases order parameter data for both pure compounds and mixtures.^{57–61} Studies on the rheology of the twist-bend nematic phase of KA (0.2), a six component mixture of odd-parity bimesogens for which a pitch length of 10.5 nm was determined by FFTEM,^{58,62} reveal that the N_{TB} phase is strongly shear thinning. At low shear stress (<1 Pa) the viscosity of the N_{TB} phase was found to be 1000 times larger than that of the nematic phase in the same material, however, at higher shear stress (>10 Pa) the viscosity drops two orders of magnitude as the helical axis reorients due to shear-induced alignment.⁶³

Although supported by a significant body of experimental evidence this view of the local structure has also been disputed, with some experimental evidence interpreted to be counter the helical model. Specifically a ^2H NMR experiment was interpreted as showing that a helix is not present in the N_{TB}/N_X phase.⁶⁷ Similar periodic length scales exist in the solid state of CB9CB (4) as those measured by FFTEM, with suggestions that the measured pitch may be due to surface freezing.⁶⁸ In the model proposed by Dozov¹⁶ the spontaneous twist-bend deformation of the nematic director is a consequence of the bend elastic constant K_{33} falling below zero, conversely, experimental studies have shown that this is not the case for CB7CB.⁶⁹ Most recently, the observation of direct isotropic liquid to N_{TB} phases has provided a further challenge to future theoretical treatments.^{70,71} Presently, it seems that experimental evidence

supports the heliconical model as the best descriptor of the local structure of the twist-bend mesophase.

Deuterium NMR spectroscopy is a powerful tool for the study of the N_{TB} phase; the use of a suitably deuterated prochiral mesogen or solute as a spin probe (e.g. anthracene- d_{10} ,⁵⁶ 8CB- d_2 ⁷²) allows the rapid distinction between the uniaxial nematic and the heliconical twist-bend nematic phases as follows. In the isotropic liquid the deuterium NMR spectrum of a pro-chiral methylene ($-CD_2-$) is a singlet, in a uniaxial nematic phase the same deuterium environment is a quadrupolar doublet, however, as a consequence of the local chirality results the twist-bend nematic phase these two deuterons are no longer equivalent and so two quadrupolar doublets are observed. Example spectra are given in Fig. 3.

The optical textures of the twist-bend nematic phase are both distinctive and sufficiently different from other mesophases that

they can be used for preliminary assignment. Typical optical textures obtained for the N_{TB} phase on cooling from the *schlieren* texture of the nematic phase are presented in Fig. 4; immediately below the phase transition the birefringent regions of what was the *schlieren* texture in the nematic become blocky, further cooling yields significant changes in the birefringence. More detailed discussion of the optical textures of the N_{TB} phase can be found elsewhere.^{66,73} The ability to draw freestanding films of the twist-bend nematic indicates that this mesophase has structural periodicity (Fig. 5).⁶⁶

Calorimetric studies of the nematic to twist-bend nematic phase transition reveal it to be weakly first order and close to tricritical.^{17,59,60,66,74} In non-resonant small angle X-ray scattering experiments the pattern obtained for the twist-bend nematic phase is similar to that of the nematic phase; only diffuse scattering in both the wide and small angle regions as both the

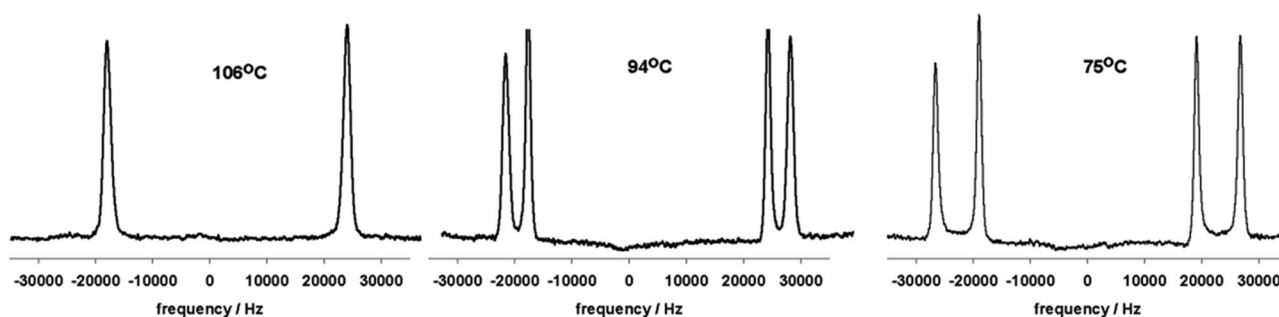


Fig. 3 2H NMR spectra of 8CB- d_2 dissolved in CB7CB and recorded in the nematic (106 °C, 46.0 MHz) and twist-bend nematic (94 °C and 75 °C, 61.4 MHz). Adapted with permission from ref. 72. Copyright American Chemical Society 2012.

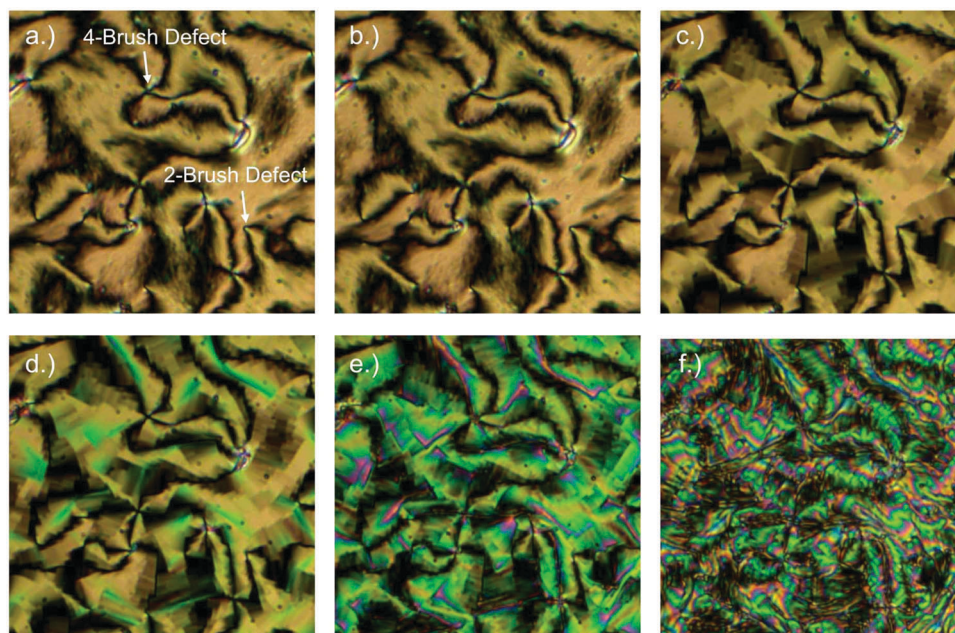


Fig. 4 Polarized optical micrographs of CB11CB showing the textures observed for (a) the nematic phase at 107 °C; (b) the nematic phase at 106.8 °C; (c) the nematic to N_{TB} transition at 106.5 °C; (d) the N_{TB} phase at 106.2 °C; (e) the N_{TB} phase at 105 °C and; (f) the N_{TB} phase at 100.7 °C. The textures were obtained for a specimen contained in a 9 μm cell treated to give homeotropic alignment. Reproduced from ref. 66 with permission of the Royal Society of Chemistry.




Fig. 5 Photomicrograph of a free standing film of CB11CB drawn over a 1.5 mm aperture in an aluminium plate, with an exposure time of 500 milliseconds. Reproduced from ref. 66 with permission of the Royal Society of Chemistry.

N and N_{TB} phases lack electron density modulation, despite the spatial periodicity present in the latter.^{17,19,48,49,75–81} SAXS patterns obtained for CB11CB (**6**) with Cu K α radiation ($\lambda = 0.154$ nm) for a magnetically aligned (field of ≈ 0.6 T at sample position) sample in the nematic (110 °C) and the twist-bend nematic (99 °C) are given in Fig. 6, using an experimental setup that has been described previously.⁷⁶ Although non-resonant SAXS experiments are not diagnostic for the local structure of the twist-bend nematic phase, they are a useful tool for distinguishing between the N_{TB} and smectic phases, in which diffuse layers of spacing d_L lead to sharp scattering at $Q \sim \frac{2\pi}{d_L}$. As noted by Zhu *et al.*, non-resonant SAXS experiments should be able to distinguish between the twist-bend and splay-bend nematic phases.⁵⁰ For materials suspected of exhibiting a twist-bend nematic phase the construction of phase diagrams with twist-bend nematic materials (such as the CB n CB compounds) has proved to be a useful way of demonstrating unequivocally that novel materials exhibit this state of matter.^{17,44,59,76,81–84}

The potential for stimuli-responsive behaviour in twist-bend nematic materials, as well as other LC phases with helical structures, has the potential to yield novel display technologies utilising switchable reflection,^{85–87} as well as in producing defined nanostructures that can be used for photonic applications.^{88–90}

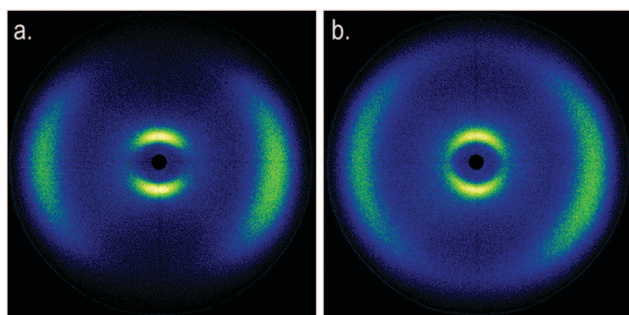


Fig. 6 Two-dimensional small-angle X-ray scattering patterns obtained for a magnetically aligned sample of CB11CB (**6**) in the nematic phase at 110 °C (a) and the N_{TB} phase at 99 °C (b). The synthesis of CB11CB (**6**) and the experimental setup used is described in ref. 66 and 76.

3. Molecular structure and the N_{TB} phase

As with all mesophases the occurrence of the twist-bend nematic phase in a bulk material has its origin in molecular structure, and since the identification of the lower temperature nematic phase exhibited by CB7CB (**2**) by Cestari *et al.* as the twist-bend nematic phase there has been a resurgence of interest in the structure property relationships of liquid-crystalline dimers.¹⁷ We can subdivide the structure of a liquid crystal dimer into sub sections (Fig. 7) as follows. Firstly, there are two mesogenic units that are comprised of rigid, cyclic ring structures (such as phenyl, hetroaryl, cyclohexyl, bicyclooctyl) and these may or may not contain either lateral substituents and/or ring-to-ring link groups such as esters,⁸³ imines,^{91,92} azo groups,^{54,93} and such. In terms of the choice of terminal group there are examples of polar,⁸³ apolar⁷⁶ and mixed polar/apolar units being employed.^{94,95} The mesogenic units are attached to a spacer which, in the context of the N_{TB} phase, is almost always a hydrocarbon of odd parity. The chemical nature of the linking group between the mesogenic units and the spacer is also important, with methylene linking groups being dominant but a large and significant number of imine,^{91,92} ether,^{79,82} ester^{54,96} (and combinations thereof) being known. Lastly, the N_{TB} phase is known to exist in trimers^{49,97} and tetramers,⁷⁷ and although no such reports have been made to date, it seems highly probable that this phase will also be observed in higher oligomers.

A 'bent' molecular shape is a prerequisite for a material to exhibit the twist-bend nematic phase and this is most commonly achieved by using a spacer of odd parity, although as will be discussed, exceptions exist to this rule where even parity spacers are used and the molecular bend is provided by some other structural unit. When the spacer parity is odd then the material is bent; conversely an even spacer parity affords a near linear material and thus for simple dimers there is a strong even effect due to the significantly different shape; this is well

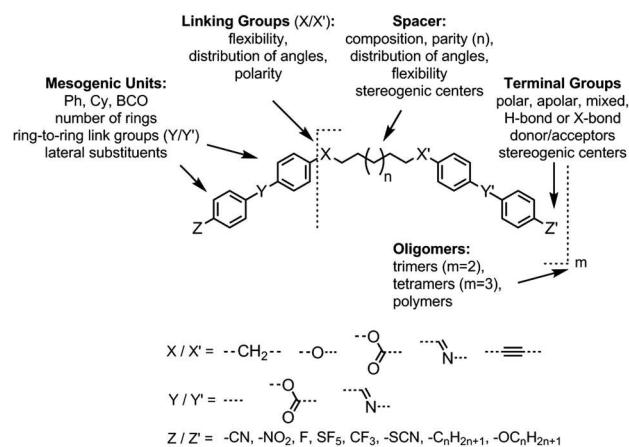


Fig. 7 General structure of materials that exhibit the twist-bend nematic phase and possible variations to molecular structure leading from simple bimesogens to more complex oligomeric structures.

illustrated by comparison of the properties of the CB n CB series of materials (1–6, Table 1). Replacement of both of the methylene linking groups with esters and ethers leads to loss of the N_{TB} phase, however the resulting materials still exhibit the nematic phase.^{81,98}

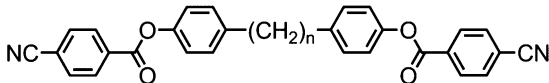
3.1. Methylene linked dimers

Dimers containing two 4''-alkyl-2',3'-difluoroterphenyl mesogenic units joined by either a heptamethylene or undecamethylene spacer were also found to exhibit the twist-bend nematic phase (Table 2), with 7 being one of only a handful of materials exhibiting a twist-bend to smectic phase transition.⁹⁹ Compound 8 was found to exhibit a linear (polar) microsecond optical response to applied electric fields, with domains of opposite handedness exhibiting opposite responses when confined in planar cells. One possible interpretation of this phenomenon was noted by the authors as being a 'very short helical pitch'.⁸⁴

As depicted in Fig. 7 it is possible to include ring-to-ring linking units in the mesogenic units, resulting in predictable changes to the shape and polarity of the resulting material. Concerning the *N*-phenylbenzidine dimers reported by Henderson *et al.* (Table 3), materials with terminal cyano, methoxy or ethoxy groups and a central pentamethylene spacer (10–12) exhibit nematic and N_{TB} phases (identified as Sm in ref. 101).¹⁰² In a similar vein to the CB n CB compounds, analogous dimers with even spacer parity (13–14) are solely nematogenic and exhibit large increases in clearing point relative to the odd parity materials.¹⁰¹

As with the CB n CB series of materials the even-parity members of the PCB n PCB series (16, 18; Table 4) were found to have significantly higher melting and clearing points than the odd-parity materials (15, 17, 19, Table 4). However, whereas the odd-parity materials exhibit the twist-bend nematic phase

Table 4 Transition temperatures (°C) for the PCB n PCB series.⁸³ Monotropic phase transitions are presented in parenthesis

									
No	Name	N	Cr	N _{TB}		N		Iso	
15	PCB7PCB	7	•	149.0	(• 120.0	•	139.0)	•	•
16	PCB8PCB	8	•	195.3	—	•	212.4	•	•
17	PCB9PCB	9	•	157.6	(• 114.5	•	146.6)	•	•
18	PCB10PCB	10	•	193.4	—	(•	187.2)	•	•
19	PCB11PCB	11	•	157.6	(• 113.9	•	143.8)	•	•

the even-parity homologues lack the requisite bent shape and thus do not exhibit this phase. Additionally the even-parity materials, as a consequence of their anticipated linear shape, have significantly higher melting and clearing points than the odd-parity materials. The identity of the N_{TB} phase of compounds 15, 17 and 19 was confirmed by miscibility with CB11CB.⁸³

Reversal of the ester linking units of 17 affords compound 20 (Table 5), which has marginally reduced N_{TB}–N and N–Iso transition temperatures. The positioning of a lateral fluoro group in either the 2- or 3-positions of the outermost ring leads to reduced clearing points and N–N_{TB} transition temperatures (in the case of 21 it occurs simultaneously with crystallisation at around 75 °C). The use of a 'three-ring' mesogenic unit (23) as opposed to a two ring unit (7) leads to significant increases to the N_{TB}–N transition temperature as well as a 180 °C increase in the clearing point; this indicates that the aspect ratio of the mesogenic units (*i.e.* length to breadth ratio) of the dimer can significantly change the thermal behaviour of the material, as was demonstrated with compounds 17 and 20.

Table 2 Transition temperatures (°C) for methylene linked, alkyl terminated 2',3'-difluoroterphenyl dimers.^{75,84,100} Monotropic phase transitions are presented in parenthesis

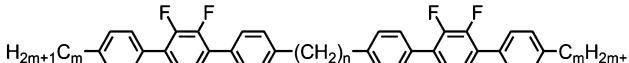
									
No	Name	<i>n</i>	<i>m</i>	Cr	Sm _x	N _{TB}		N	
7	n/a	5	7	•	101	(• 75.4)	•	128.7	• 157.5
8	'M2'	3	11	•	94	—	•	124.9	• 180.0
9	'M3'	5	11	•	85	—	•	123.0	• 170.0

Table 3 Transition temperatures (°C) of the *N*-phenylbenzidine dimers (10–14).^{101,102} Monotropic phase transitions are presented in parenthesis

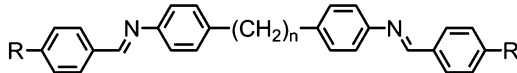
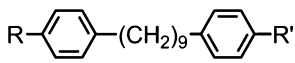
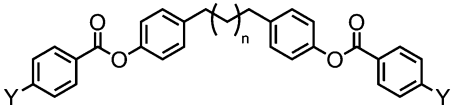
									
No	Name	R	N	Cr	N _{TB}		N		Iso
10	CN5CN	–CN	5	•	147	(• 113	•	125)	•
11	1O-5-O1	–OCH ₃	5	•	123	(• 83	•	86)	•
12	2O-5-O2	–OC ₂ H ₅	5	•	130	(• 106	•	107)	•
13	1O-6-O1	–OCH ₃	6	•	140	—	•	214	•
14	2O-6-O2	–OC ₂ H ₅	6	•	134	—	•	223	•

Table 5 Transition temperatures (°C) of nonamethylene linked dimers with varied mesogenic unit composition.⁸³ Monotropic phase transitions are presented in parenthesis

									
No	Name	R	Cr	N _{TB}		N		Iso	
4	CB9CB	NC-C6H4-...	•	83	•	105	•	119.8	•
17	PCB9PCB	NC-C6H4-CO-O-...	•	157.6	(• 114.5	•	146.6)	•	•
20	CPB9CPB	NC-C6H4-O-CO-...	•	125.2	(• 95.0)	•	138.4	•	•
21	n/a	NC-C6H3(F)-CO-O-...	•	108.4	(• — ^a	•	97.8)	•	•
22	n/a	NC-C6H3(F)-CO-O-...	•	150.0	(• 108.6	•	128.5)	•	•
23	n/a	NC-C6H4-C6H4-CO-O-...	•	165.5	•	179.6	•	324.0	•

^a The N_{TB} phase could be observed with rapid uncontrolled cooling, however this precludes accurate determination of the transition temperature.

Table 6 Transition temperatures (°C) of methylene linked dimers with various polar terminal groups.⁸³ Monotropic phase transitions are presented in parenthesis



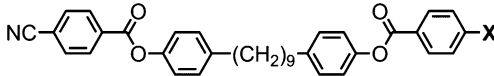
No.	Y	n	Cr	N _{TB}	N	I
15	CN	5	•	149	(• 120.0 • 139.0)	•
17	CN	7	•	157.6	(• 114.5 • 146.6)	•
24	F	5	•	91.5	—	•
25	F	7	•	97.6	—	•
26	CF ₃	5	•	114.9	—	•
27	CF ₃	7	•	102.4	—	•
28	SCN	5	•	105.1	(• 103.3)	•
29	SCN	7	•	97.7	• 103.7	•
30	NO ₂	5	•	113.3	—	•
31	NO ₂	7	•	105.4	(• 97.8)	•
32	SF ₅	5	•	126.5	—	•
33	SF ₅	7	•	123.0	—	•

The effect of polar terminal groups on the N_{TB} was also explored by Goodby *et al.*, who synthesised a number of methylene-linked dimers consisting of a heptamethylene or nonamethylene spacer, two phenyl benzoate mesogenic units and one of six polar terminal groups; cyano (7, 9), fluoro (24, 25), trifluoromethyl (26, 27), isothiocyanate (28, 29), nitro (30, 31) and pentafluorosulfanyl (32, 33). Many of these materials were non mesogenic (see Table 6), although the compounds featuring CN and SCN terminal groups exhibited both nematic and N_{TB} phases. Comparing the compounds in Tables 5 and 6 it was noted that the neither the incidence nor thermal stability of the twist-bend nematic phase depends on the dipole moment.⁴⁵

In unsymmetrical liquid-crystalline bimesogens with varying polar terminal units it was found that functional groups that are normally detrimental to mesophase stability (such as CF₃, SF₅) could be incorporated into the molecular structure, with the resulting material still retaining the nematic and twist-bend phases (Table 7). When studied by SAXS no significant differences in the obtained patterns were observed between the symmetrical material 7 and unsymmetrical compounds such as 35, with the diffuse small-angle scattering peak being approximately one half of the all *trans* molecular length and therefore indicating that the two distinct polar groups are not segregated in either the nematic or nematic twist-bend phases.

Ahmed *et al.* reported several unsymmetrical bimesogens (Table 8), several of which were found to exhibit the twist-bend nematic phase. Ahmed *et al.* suggested that the position of polar groups (*i.e.* lateral, terminal or absent) is not critical for the formation of the N_{TB} phase, as was also suggested earlier.⁴⁵ As shown in Table 8, there is a marked increase in clearing points with increasing aspect ratio, whilst reducing the symmetry of the molecule was found to lead to lower melting points. The replacement of a single phenyl ring in CB9CB with thiophene (to afford 39) leads to a small drop in both the clearing point and N–N_{TB} transition temperature, presumably

Table 7 The transition temperatures (°C) of unsymmetrical bimesogens possessing various polar terminal units. Transitions in parenthesis are monotropic, *i.e.* they occur below the melting point of the material⁹⁵



No.	X	Cr	N _{TB}	N	Iso
7	–CN	•	157.6	(• 114.5 • 146.6)	•
34	–SCN	•	95.6	• 100.0	•
35	–NO ₂	•	115.4	(• 100.5)	•
36	–F	•	86.2	(• 78.2)	•
37	–CF ₃	•	110.0	(• 69.6 • 78.3)	•
38	–SF ₅	•	102.2	(• 61.1 • 72.8)	•

due to the non-linearity of a 2,5-disubstituted thiophene unit. Compound 46 exhibits a transition from the N_{TB} phase into an as yet unidentified, highly ordered smectic (Sm_x) mesophase.

In 'polar' dimers and bimesogens, *i.e.* materials exhibiting well-defined polar terminal or lateral substituents (such as cyano, nitro, fluoro groups *etc.*), the N_{TB} phase does not appear to exhibit any dependency on the molecular dipole moment.^{83,94,103,104} For unrelated materials with similar clearing points the N–N_{TB} transition temperatures are, apparently, almost identical; for example compounds 22 and 29, 45 and 46.

Moving now to materials lacking polar functional groups in either the terminal or lateral positions of the mesogenic units, the nonamethylene linked phenyl 4-pentylbenzoate dimer 47 was found to exhibit both nematic and twist-bend nematic mesophases, although both were monotropic. Replacement of the outermost phenyl ring of 47 (Table 9) with *trans* cyclohexyl affords a small increase in melting point and a large increase in clearing point, however the N_{TB} phase is lost. Replacement of the phenyl ring with [2,2,2]bicyclooctane (BCO, 49) again affords an increase in clearing point, analogous to the behaviour of calamitic materials,¹⁰⁵ however in this case the material still exhibits the N_{TB} phase with an accompanying increase in thermal stability of over 30 °C.

Turning now to analogues of 47 with varying terminal chain length, the melting points, N_{TB}–N and N–Iso transition temperatures do not show significant variation aside from a small odd–even effect. All phase transitions are monotropic, and in the case of 53 and 55 recrystallisation occurs directly from the isotropic liquid due to the short range of supercooling.

Incorporating an alkoxy terminal chain *in lieu* of an alkyl (Table 11) leads to increased melting points, but also significant increases in the N–I and N–N_{TB} transition temperatures to the point where 58, 59 and 60 exhibit enantiotropic N_{TB} phases. Compound 60 exhibits a transition from the N_{TB} phase into an anticlinic smectic C phase – this is the only known example of this phase transition that is currently known. The associated enthalpy, as measured by differential scanning calorimetry, of the SmC_A–N_{TB} transition of 60 is an order of magnitude larger than the N_{TB}–N phase transition. Study of 60 by small angle X-ray scattering reveals that at the phase transition the correlation length increases from roughly 5.5 nm in the N_{TB} phase to 27 nm in the SmC_A phase. The SmC_A phase has an average layer

Table 8 Transition temperatures (°C) for the nonamethylene linked dimers reported by Ahmed *et al.*⁹⁴ Monotropic phase transitions are presented in parenthesis

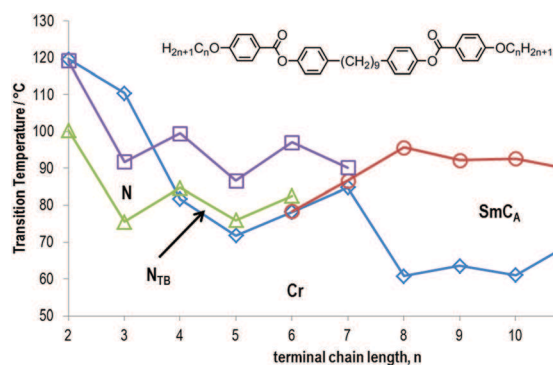
$\text{R}-\text{C}_6\text{H}_4-(\text{CH}_2)_9-\text{C}_6\text{H}_4-\text{R}'$													
No.	R	R'	Cr	Sm _x	SmA	N _{TB}	N	I					
4			•	83.0	—	—	—	•	105	•	119.8	•	
39			•	90.4	—	—	—	(•	89.5)	•	101.1	•	
40			•	40.6	—	—	—	(•	38.3)	•	43.8	•	
41			•	81.9	—	—	—	—	—	•	85.8	•	
42			•	56.3	—	—	—	(•	54.9)	•	62.7	•	
43			•	89.7	—	—	—	(•	53.9)	•	114.7	•	
44			•	47.4	•	62.2	•	71.6	—	—	81.3	•	
45			•	78.2	—	—	—	•	86.4	•	105.5	•	
46			•	69.5	(•	61.7)	—	•	82.8	•	103.4	•	

Table 9 Transition temperatures (°C) reported for compounds **47–49**.⁷⁶ Monotropic phase transitions are presented in parenthesis

$\text{R}-\text{O}-\text{C}_6\text{H}_4-(\text{CH}_2)_9-\text{C}_6\text{H}_4-\text{O}-\text{R}$						
No	R	Cr	N _{TB}	N	Iso	
47		•	72.8	(•	58.8	•
48		•	82.9	—	—	•
49		•	67.2	•	89.4	•

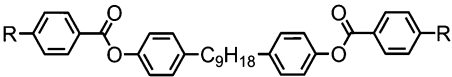
spacing equal to 0.5 molecular lengths, and thus is extensively intercalated. The C₇ homologue (**61**) exhibits a nematic to SmC_A transition, whilst at a terminal chain length of C₈ (**62**) or greater neither the nematic nor N_{TB} phase are observed, instead a direct isotropic to anticlinic smectic C transition occurs (Fig. 8).

As was reported for compounds **22** and **23** the incorporation of one or two lateral fluoro group in either the 2- or 3-positions of the outermost ring leads to reduced clearing points and N–N_{TB} transition temperatures; in the case of compound **67** the material does not exhibit the twist-bend nematic phase (Table 12). Compound **65** exhibits a direct isotropic to smectic C_A phase transition, however, incorporating a methyl or methoxy group in the 2-position of the outermost ring (to afford **68** and **69** respectively) disrupts the packing that leads to the SmC_A phase

**Fig. 8** Plot of transition temperatures (°C) as a function of the length of the terminal alkoxy chain for compounds **56–65**.⁴⁹

and the materials instead exhibit nematic and twist-bend nematic mesophases, albeit with significantly (> 50 °C) reduced clearing points. The steric footprint of fluorine is much smaller than that of a methyl or methoxy group, and so when it is used as a lateral substituent the depression in clearing point is not as pronounced and the Iso–SmC_A phase transition is retained.

Increasing the aspect ratio of the phenyl 4-alkylbenzoate dimers (Table 10) to afford the phenyl 4-alkylbiphenyl-4'-carboxylate materials (Table 13) leads to significant increases in both clearing and melting points, with shorter homologues (**71** and **72**) exhibiting nematic and N_{TB} mesophases, with longer homologues (**73** and **74**) exhibit an anticlinic

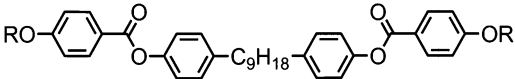
Table 10 Transition temperatures (°C) reported for compounds **47** and **50–55**.⁷⁶ Monotropic phase transitions are presented in parenthesis


No	R	Cr	N _{TB}	N	Iso
50	C ₂ H ₅	•	66.8	(• 48.4 • 57.2)	•
51	C ₃ H ₇	•	77.6	(• 59.5 • 67.1)	•
52	C ₄ H ₉	•	67.3	(• 46.2 • 51.0)	•
47	C ₅ H ₁₁	•	72.8	(• 58.8 • 66.2)	•
53	C ₆ H ₁₃	•	74.4	—	•
54	C ₇ H ₁₅	•	67.6	(• 61.7)	•
55	C ₈ H ₁₇	•	66.2	—	•

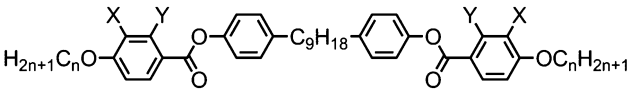
smectic C phase. Compound **72**, with terminal propyl chains, exhibits a nematic to unknown-smectic mesophase transition, whereas **74** exhibits an additional monotropic smectic B phase.^{76,78,106}

The behaviour of the phenyl 4-alkylbiphenyl-4'-carboxylate materials (Table 13) is largely mirrored by the analogous phenyl *trans* 4-(4-alkylcyclohexyl)benzoate dimers (Table 14), with the ethyl- and propyl-terminated materials (**75** and **76**) exhibiting both nematic and N_{TB} mesophases, and the butyl- and pentyl-terminated homologues exhibiting nematic and SmC_A phases (**77** and **78**). However, the *trans*, *trans* 4-(4-alkylcyclohexyl)cyclohexylcarboxylate dimers (Table 15) differ significantly in terms of their liquid-crystalline behaviour; all materials (**79–82**) exhibit nematic and smectic B mesophases, with butyl and pentyl terminated derivatives also exhibiting additional smectic phases.

When studied by small-angle X-ray scattering, the various smectic phases of **71–82** were found to be intercalated, that is, the layer spacing is roughly one half of the all *trans* molecular length regardless of the mesophase.¹⁰⁶ Comparing the behaviour of **71–82**. The N_{TB} phase becomes less stable in comparison to intercalated smectic phases (both SmC_A and SmB) as the proportionality of σ to π -bonded structure is increased, mirroring the trends seen for conventional calamitic materials.¹⁰⁷

Table 11 Transition temperatures (°C) of phenyl 4-alkoxybenzoate dimers with a nonamethylene spacer **56–65**.⁷⁶ Monotropic phase transitions are presented in parenthesis


No	R	Cr	SmC _A	N _{TB}	N	Iso
56	C ₂ H ₅	•	119.6	—	(• 100.4 • 119.2)	•
57	C ₃ H ₇	•	110.4	—	(• 75.5 • 91.8)	•
58	C ₄ H ₉	•	83.3	—	• 84.7 • 99.5	•
59	C ₅ H ₁₁	•	71.8	—	• 76.0 • 86.6	•
60	C ₆ H ₁₃	•	78.2	• 78.4	• 85.2 • 97.1	•
61	C ₇ H ₁₅	•	84.8	• 86.6	—	• 90.2 •
62	C ₈ H ₁₇	•	60.8	• 95.7	—	•
63	C ₉ H ₁₉	•	63.5	• 92.2	—	•
64	C ₁₀ H ₂₁	•	61.0	• 92.6	—	•
65	C ₁₂ H ₂₅	•	78.5	• 86.6	—	•

Table 12 Transition temperatures (°C) reported for compounds **56**, **65–70**.⁷⁶ Monotropic phase transitions are presented in parenthesis


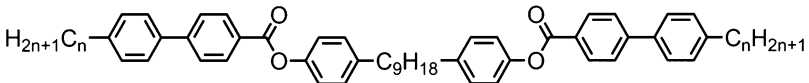
No	n	X	Y	Cr	SmC _A	N _{TB}	N	Iso
56	2	H	H	• 119.6	—	—	(• 100.4 • 119.2)	•
66	2	H	F	• 102.0	—	—	(• 84.5 • 101.9)	•
67	2	F	F	• 111.4	—	—	(• 97.9)	•
65	12	H	H	• 78.5	• 86.6	—	—	•
68	12	H	CH ₃	• 61.5	—	—	(• 28.7 • 33.3)	•
69	12	H	OCH ₃	• 60.3	—	—	(• 25.7 • 30.8)	•
70	12	H	F	• 66.7	• 76.0	—	—	•

3.2. Dimers with other linking groups

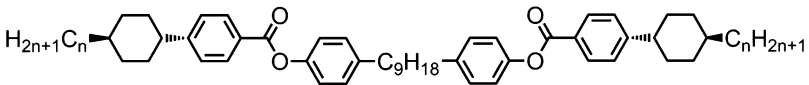
3.2.1. Ether-linked dimers. There had been some suggestion initially that perhaps, due to differences in conformation and elastic constants when compared to methylene linked materials,^{36,102} dimers and bimesogens with ether linking groups could not exhibit the N_{TB} phase. Certainly the replacement of methylene linking groups with ethers has an impact on the distribution of conformers and elastic constants,¹⁰⁸ however, the first ether-linked twist-bend materials were reported^{59,79,82} soon after the observation of the twist-bend phase in ad-mixtures of methylene and ether linked bimesogens.⁶²

As shown in Table 16, and depending on the parity of the central spacer as well as the terminal chain length, the so-called FBO₉ODFCB_m materials exhibit twist-bend or smectic A mesophases, the latter being identified as the subtype A₂ by SAXS and the N_{TB} phase being identified unequivocally by miscibility studies with CB11CB.⁷⁹ Compound **85** remains the only example to date of a material exhibiting a twist-bend nematic to smectic A phase transition, with this polymorphism being extremely sensitive to even small changes in molecular structure; any increase or decrease in the length of the terminal chain results in the loss of the N_{TB} phase. In all cases, replacement of the 4-fluorobiphenyl mesogenic unit with a 4-cyanobiphenyl and several fluorinated biphenyls was found to suppress the formation of both the 'X' and SmA₂ phases exhibited by **85** (Table 17). However, in all cases the nematic phase was retained, while all but **90** and **91** still exhibit the N_{TB} phase.^{79,82}

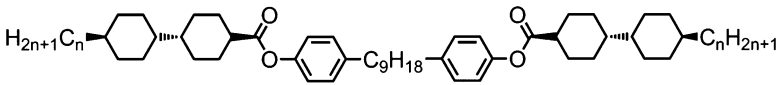
Sebastián *et al.* presented a thorough reinvestigation into **95** (FFO₉OCB) and demonstrated that this material exhibits a twist-bend nematic phase, which had not been reported in previous works concerning this material.^{59,109,110} Analysis of the dielectric behaviour of **95** according to the model of Stocchero *et al.*¹¹¹ suggests that the molecules are almost entirely (94% at T_{N-I}, 98% at T_{N-I} – 45 °C) in their all *trans* conformation. The octamethylene homologue **96** (FFO₈OCB) exhibits significantly higher melting and clearing points and does not exhibit the N_{TB} phase,¹¹² similar behaviour can be seen for even members of the CB_nCB series. Later, the analogous **97** (FFO₁₁OCB) was also found to exhibit a twist-bend nematic phase,⁷⁹ with the transition temperatures being only marginally different to the nonamethylene material initially reported by Sebastián *et al.* It is possible, if not

Table 13 Transition temperatures (°C) of the phenyl biphenylcarboxylate dimers **71–74**.^{76,78,106} Monotropic phase transitions are presented in parenthesis


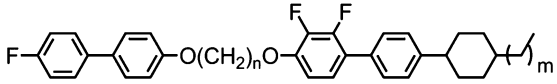
No	<i>n</i>	Cr	B	SmC _A	Sm _X	N _{TB}	N	Iso
71	2	•	153.0	—	—	—	•	241.4 •
72	3	•	129.3	—	—	•	•	244.9 •
73	3	•	117.3	—	172.8	—	•	228.1 •
74	4	•	128.0	(• 106.1)	191.7	—	•	226.1 •

Table 14 Transition temperatures (°C) of the phenyl phenylcyclohexylcarboxylate dimers **75–78**.^{76,106} Monotropic phase transitions are presented in parenthesis


No	<i>n</i>	Cr	B	SmC _A	N _{TB}	N	Iso
75	2	•	126.1	—	—	•	214.4 •
76	3	•	125.5	—	—	•	233.6 •
77	3	•	108.6	(• 96.2)	149.3	•	228.3 •
78	4	•	94.8	•	171.7	•	226.3 •

Table 15 Transition temperatures (°C) of the phenyl bicyclohexylcarboxylate dimers **79–82**.^{76,106}


No	<i>n</i>	Cr	B	SmC _A	SmA	N	Iso
79	2	•	69.0	•	—	•	254.2 •
80	3	•	77.0	•	—	•	232.2 •
81	3	•	82.9	•	—	•	245.3 •
82	4	•	85.5	•	202.8	•	243.3 •

Table 16 Transition temperatures (°C) of compounds **83–88** (FBO-*n*ODFCBm), illustrating the influence of the parity of the spacer and the terminal chain.^{79,82} Monotropic phase transitions are presented in parenthesis


No	<i>n</i>	<i>m</i>	Cr	Sm _X	SmA ₂	N _{TB}	N	Iso
83	9	2	•	92.9	—	—	(• 28.4)	• 167.2 •
84	11	1	•	76.1 (•	57.1	•	67.0)	• 148.3 •
85	11	2	•	79.8 (•	58.3	•	66.7	• 162.1 •
86	11	3	•	74.1 (•	73.6)	•	91.9	• 159.6 •
87	11	4	•	74.2 (•	61.5	•	80.4)	• 158.6 •
88	12	2	•	108.7	—	—	(• 99.9)	• 158.2 •

probable, that other members of the FFO_{*n*}OCB series of materials will be found to exhibit the N_{TB} phase (Table 18).¹¹³

Replacement of the 2,4'-difluorobiphenyl unit employed in **97** (FFO11OCB) with other fluorinated biphenyls (Table 19) has some impact on the transition temperatures, with all but **101** exhibiting the nematic and nematic twist-bend phases. Clearly there are a significant number of combinations of mesogenic

unit and spacer length that can give rise to the twist-bend phase in ether-linked materials.

3.2.2. Imine linked dimers. Šepelj *et al.* presented a series of 4-alkoxybenzoylsalicylaldehyde dimers in (Table 20) with two members found to exhibit a nematic/nematic phase transition.⁹¹ This nematic/nematic phase transition was identified as being a columnar nematic mesophase in the original work; however, it is possible that this mesophase is actually the N_{TB} phase. The presented optical textures for the salicylaldehyde dimers are certainly in keeping with twist-bend nematic; however, this is a speculative result and not a definitive conclusion and merits further study.

Šepelj *et al.* later reported a homologous series of symmetrical, imine-linked phenyl 4-alkoxybenzoate dimers (Table 21), the majority of which exhibited the columnar-like B6' mesophase. Compounds **114** (5-4) and **120** (7-4), which have the shortest terminal alkoxy chains in the series, also exhibit an additional nematic phase, with **120** exhibiting a nematic to nematic (termed N_X in ref. 92) transition. Ivšić *et al.* revisited compound **120** and identified the lower temperature nematic phase as the N_{TB} phase,¹⁰⁴ although on the basis of a ¹H-¹H

Table 17 Transition temperatures (°C), of ether linked bimesogens with various mesogenic units. Monotropic phase transitions are presented in parenthesis^{79,82}

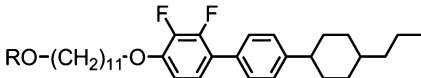
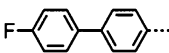
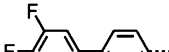

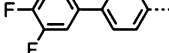
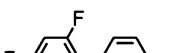
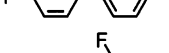
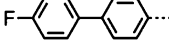
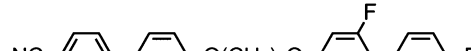
												
No.	R=	Cr	'X'		SmA ₂		N _{TB}		N		Iso	
85		•	79.8	(•	58.3	•	66.7	•	68.4)	•	162.1	•
89		•	37.9	—	—	—	—	•	61.7	•	160.0	•
90		•	75.3	—	—	(•	74.7)	—	—	•	133.1	•
91		•	98.4	—	—	—	—	—	—	•	144.0	•
92		•	62.8	—	—	—	—	(•	28.4)	•	143.1	•
93		•	82.2	—	—	—	—	(•	45.3)	•	144.6	•
94		•	83.5	—	—	—	—	(•	83.3)	•	190.1	•

Table 18 Transition temperatures (°C) reported for compounds **95** (FFO8OCB), **96** (FFO9OCB), and **97** (FFO11OCB).^{59,79,112} Monotropic phase transitions are presented in parenthesis

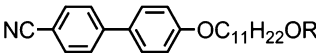
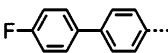
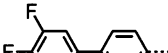
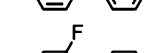
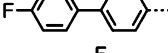
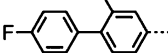
								
No	Name	n	Cr	N_{TB}		N		Iso
95	FFO8OCB	8	•	123	—	—	•	147
96	FFO9OCB	9	•	72.5	(•	49.9	•)	112.4
97	FFO11OCB	11	•	72.8	(•	46.7	•)	111.1

NOESY experiment they suggest an alternate structural model for this phase featuring local domains of *syn* packed dimers. The identification of the N_{TB} phase in compounds **114** and **120** supports the idea that the lower-temperature nematic phase exhibited by the structurally similar materials in Table 20 is the N_{TB} rather than a columnar nematic phase.

Incorporation of a naphthyl unit in place of the outermost phenyl ring of the materials presented in Tables 20 and 21 affords **126–129** (Table 22). In all cases the clearing points and melting points have increased relative to the parent phenyl materials as a consequence of the now increased aspect ratio of the individual mesogenic units. Only one material (**128**) was found to exhibit the twist-bend nematic phase, with others exhibiting B₆ and rectangular columnar mesophases. Materials with even spacer parity (*i.e.* $m = 6$, $m = 8$) were also prepared and found to exhibit both modulated and intercalated smectic A and C mesophases.

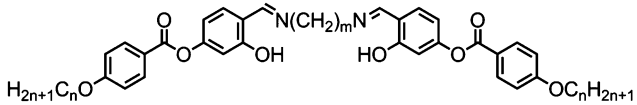
Knowing that shorter terminal chains favour nematic and N_{TB} mesophases Dawood *et al.* reported the synthesis

Table 19 Transition temperatures (°C) reported for compounds **98–101**.⁷⁹ Monotropic phase transitions are presented in parenthesis

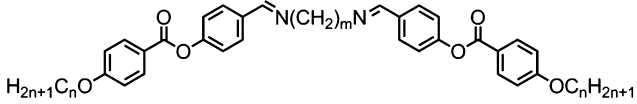
									
No.	R	Cr	N _{TB}		N		Iso		
98		•	86.7	(•	77.7)	•	131.7	•	
99		•	68.7	(•	47.9)	•	111.1	•	
97		•	85.6	(•	65.4)	•	110.4	•	
100		•	72.8	(•	46.7)	•	111.1	•	
101		•	93.4	—	—	•	107.2	•	

and characterisation of five symmetrical, imine linked phenyl 4-ethoxybenzoate dimers with varying central spacer length (Table 23). The homologue with the shortest central spacer (**130**, 2O-3-O2) exhibits a direct isotropic to twist-bend nematic phase transition, this being the first observation of this transition in a pure compound, which had first been observed in a binary mixture.⁷⁰

Three symmetrical dimers with cyanobiphenyl mesogenic units and imine linking groups have been reported. For these compounds there are sizable increases in the melting

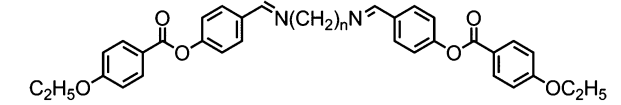
Table 20 Transition temperatures (°C) of salicylaldimine dimers with odd spacer parity.⁹¹ Monotropic phase transitions are presented in parenthesis


No	Name	<i>n</i>	<i>m</i>	Cr	<i>M_X</i>	Col _{rec}	<i>N_{col}</i>	<i>N</i>	Iso
102	5-4	4	5	•	106	—	—	(• 102)	•
103	5-6	6	5	•	113	—	—	(• 87 • 97)	•
104	5-8	8	5	•	103	—	(• 99)	(• 102)	•
105	5-10	10	5	•	105	—	•	111	—
106	5-12	12	5	•	107	—	•	116	—
107	5-14	14	5	•	105	•	114	120	—
108	7-4	4	7	•	119	—	—	• 121	•
109	7-6	6	7	•	98	—	—	(• 93) • 113	•
110	7-8	8	7	•	103	—	—	• 110	•
111	7-10	10	7	•	97	—	•	106	—
112	7-12	12	7	•	100	—	•	112	—
113	7-14	14	7	•	99	—	•	117	—

Table 21 Transition temperatures (°C) of imine-linked phenyl 4-alkoxybenzoate dimers (**114–125**).^{92,103,104} Monotropic phase transitions are presented in parenthesis


No	Name	<i>n</i>	<i>m</i>	Cr	<i>B6'</i>	<i>N_{TB}</i>	<i>N</i>	Iso
114	5-4	4	5	•	114.0 (• 99.1	—	—	• 102.0) •
115	5-6	6	5	•	123.5 (• 116.9)	—	—	•
116	5-8	8	5	•	94.2 • 121.0	—	—	•
117	5-10	10	5	•	88.5 • 109.5	—	—	•
118	5-12	12	5	•	96.2 • 96.1	—	—	•
119	5-14	14	5	•	101.2	—	—	•
120	7-4	4	7	•	112.2 (• 84.4	• 96.6)	• 115.0	•
121	7-6	6	7	•	96.4 • 114.7	—	—	•
122	7-8	8	7	•	111.2 • 119.5	—	—	•
123	7-10	10	7	•	100.1 • 110.1	—	—	•
124	7-12	12	7	•	90.9 • 99.3	—	—	•
125	7-14	14	7	•	73.3	—	—	•

point, clearing point and N-*N_{TB}* transition temperature when compared to the analogous CB*n*CB materials can be directly attributed to the change in conformational distribution that results from the incorporation of an imine (Table 24).^{104,106,115}

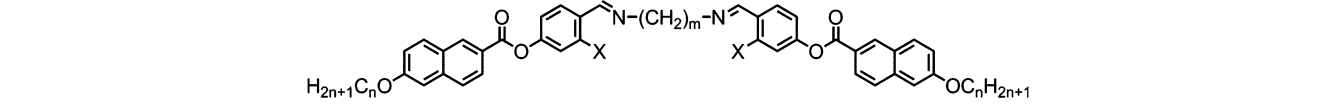
Table 23 Transitions of the 2O-*n*-O2 materials (**130–134**) reported by Dawood *et al.*⁷¹ Monotropic phase transitions are presented in parenthesis


No	Name	<i>n</i>	Cr	<i>N_{TB}</i>	<i>N</i>	Iso
130	2O-3-O2	3	•	143.8 (• 87.4)	—	•
131	2O-5-O2	5	•	119.0 (• 93.9	• 112.3)	•
132	2O-7-O2	7	•	95.2 • 104.3	• 128.4	•
133	2O-9-O2	9	•	93.2 • 102.6	• 131.3	•
134	2O-11-O2	1	•	96.0 • 103.4	• 131.6	•

3.2.3. Dimers with mixed linking groups. Examples of both methylene- and ether-linked dimers that exhibit the *N_{TB}* phase are known, and so it is perhaps unsurprising that mixed ether-methylene linked systems have also been found to form the *N_{TB}* phase. Recently Paterson *et al.* reported **138** (CB6OABOBu) which, exhibits both nematic and twist-bend nematic mesophases when the azo group is in its *trans* geometry. Irradiation of the material in the twist-bend nematic phase with UV light (365 nm) leads to isomerisation of the azo linking group and an isothermal transition to the nematic phase occurs (Fig. 9).⁸⁰

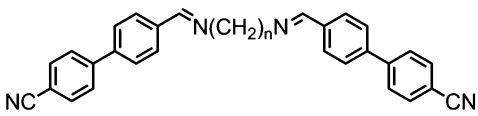
Replacement of a single methylene unit in CB7CB to afford **139** (CB6OCB) or CB9CB to afford **140** (CB8OCB) leads to significant increases in both melting and clearing points, with a small increase in the nematic to twist-bend nematic transition temperature (Table 25). For **139** the helical pitch was measured to be 8.9 nm by FFTEM, which is close to the structurally related CB7CB (~8 nm),¹¹⁶ however for **140** such data has not been reported. For both materials the clearing points and nematic to *N_{TB}* transition temperatures are essentially identical.

A dimethylene group has some degree of flexibility whereas an alkyne is rigid and the replacement of the first two methylene units of compounds **139** and **140** with an alkyne affords compounds **141** and **142** respectively (Fig. 10), the latter having significantly increased melting points compared to those of the parent dimethylene materials. For **141** the clearing point and N-*N_{TB}* transition temperature are significantly reduced when compared to **139**, while for **142** there is only a marginally reduced N-*N_{TB}* transition temperature with the clearing point being essentially identical to that of **140**. The large difference in the N-*N_{TB}* transition temperatures of compounds **141** and **142**,

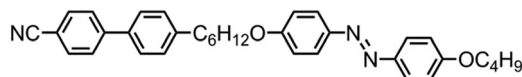
Table 22 Transition temperatures (°C) of the imine linked naphthyl-based dimers (**126–129**).¹¹⁴ Monotropic phase transitions are presented in parenthesis


No	Name	<i>n</i>	<i>m</i>	X	Cr	Col _R	<i>B₆</i>	<i>N_{TB}</i>	<i>N</i>	Iso
126	NB_7-8	8	7	H	•	120	—	• 167	—	•
127	NB_7-12	12	7	H	•	118	—	• 128	—	•
128	NS_7-8	8	7	OH	•	116	—	• 125	• 159	•
129	NS_7-12	12	7	OH	•	110	• 114	—	• 145	•

Table 24 Transition temperatures (°C) of imine linked cyanobiphenyl dimers (**135–137**).^{104,106,115} Monotropic phase transitions are presented in parenthesis



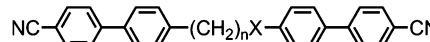
No	Name	<i>n</i>	Cr	<i>N</i> _{col}	<i>N</i>	Iso
135	CBI-5-ICB	5	•	140.8	•	138.7
136	CBI-7-ICB	7	•	117	•	149
137	CBI-9-ICB	9	•	113	•	153



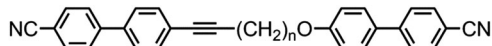
138: Cr 104.8 *N*_{TB}105.5 *N* 152.7

Fig. 9 The molecular structure and transition temperature of **138** (CB6OABOBu), reported by Paterson *et al.*⁸⁰

Table 25 Transition temperatures (°C) of the CB*n*OCB dimers **139** and **140**.^{115,116} Monotropic phase transitions are presented in parenthesis



No.	Name	<i>n</i>	X	Cr	<i>N</i> _{TB}	<i>N</i>	Iso
2	CB7CB	6	–CH ₂ –	•	102	•	116
139	CB6OCB	6	–O–	•	100	•	153
4	CB9CB	8	–CH ₂ –	•	83.0	•	119.8
140	CB8OCB	8	–O–	•	110.6	(• 109.9)	153.3



141: *n* = 4, Cr 132.8 (*N*_{TB} 92.0) *N* 142.8 Iso

142: *n* = 6, Cr 137.1 (*N*_{TB} 102.0) *N* 153.6 Iso

Fig. 10 The molecular structure and transition temperature of compounds **141** (CBCC4OCB)¹¹⁷ and **142** (CBCC6OCB).¹¹⁵ Phase transitions are presented in parenthesis are monotropic.

which is not present in the analogous **139** and **140**, indicates that the flexibility of the spacer is significant – the inflexible alkyne occupying a greater proportion of the spacer length in **141** than in **142**. This apparent sensitivity of the twist-bend nematic phase

to the flexibility of the spacer supports the observation that the *N*_{TB} phase is relatively common in mesogenic dimers and relatively rare in bent-core liquid crystals, the latter being typically regarded as rigid.³¹

3.3. Bent core systems

A series of asymmetric, rigid bent-core materials with a central phenyl piperazine group were prepared by Schroder *et al.*,¹¹⁸ with shorter homologues exhibiting a nematic–nematic phase transition. Later, compound **145** was revisited and the second nematic phase identified as being the *N*_{TB} phase, the helical pitch (*P*_{TB}) was measured by FFTEM to be 14 nm – larger than CB7CB, but still extremely short.¹⁹ Based on this it seems likely that the lower temperature nematic phase exhibited by compounds **143** and **144** is also the *N*_{TB} phase. To date these, along with compound **153** (Fig. 11), are the only known examples of bent-core materials that exhibit the twist-bend nematic phase, although others have been suggested previously (Table 26).¹¹⁹

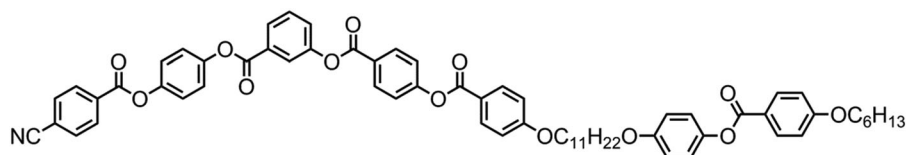
Tamba *et al.* reported a hybrid, ether-linked bent-core/calamitic dimer that exhibited the twist-bend nematic phase as well as an unidentified ‘*M*₂’ mesophase.¹²⁰ While variants featuring other spacer lengths (trimethylenoxy or hexamethylenoxy) or a dodecyloxy terminal chain *in lieu* of the nitrile unit employed in **153** were still liquid-crystalline, these no longer exhibit the twist-bend nematic phase.

3.4. Chiral systems

Several unsymmetrical, ester-linked cholesterol/*N*-phenyl-4-alkylbenzidine bimesogens with odd-spacer parity were found to form nematic and twist-bend nematic phases, with even-parity homologues being solely nematogenic (*i.e.* they only exhibit a nematic phase) or exhibiting an additional smectic A phase.

The mesophase behaviour of compounds **154–161** is more complex than depicted in Table 27; while on heating the materials exhibit chiral nematic phases on cooling blue phases are seen instead, leading to direct BP–*N*_{TB} phase transitions. In the case of compound **161** a total of six distinct phase transitions are seen by DSC over a 2 °C temperature range at the *N**–*N*_{TB} phase transition (Fig. 12). The *N*_{TB} pitch length of **154** was measured by AFM and reported to be 50 nm; significantly larger than that reported for CB7CB, but despite this difference in pitch, these two materials were found to be miscible at all concentrations.^{54,96}

In general, azo linked materials (Table 28) have lower melting points than the analogous imine linked materials



153: Cr 136 (*M*₂ 109 *N*_{TB}115) *N* 145 Iso

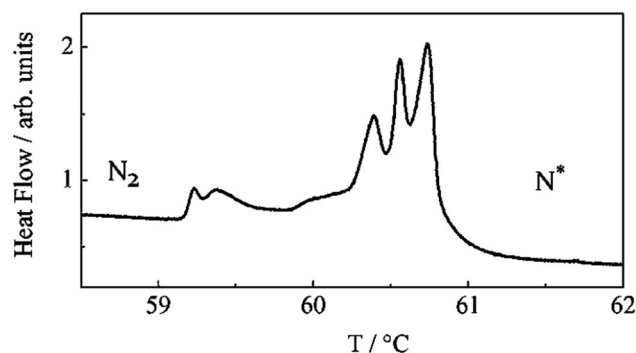
Fig. 11 Chemical structure and transition temperatures of the hybrid bent-core/calamitic dimer reported by Tamba *et al.*¹²⁰ Phase transitions are presented in parenthesis are monotropic.

Table 26 Transition temperatures (°C) of compounds **143–152**.^{19,118} Monotropic phase transitions are presented in parenthesis

No	<i>n</i>	Cr	SmCP	Col _x	<i>N_x/N_{TB}</i>	N	Iso
143	4	•	201	—	—	(• 193)	• 212
144	5	•	187	—	—	(• 172)	• 192
145	6	•	176	—	(• 157)	(• 169)	• 188
146	7	•	169	—	—	—	• 186
147	8	•	177	• 180	—	—	• 180.5
148	9	•	167	• 185	—	—	•
149	10	•	162	• 191	—	—	•
150	11	•	161	• 194	—	—	•
151	12	•	165	• 201	—	—	•
152	16	•	142	• 193	—	—	•

(e.g. **156/165**, **158/168**, **159/169** and **161/170**), while the clearing points and N–N_{TB} transitions remain approximately the same. In the case of compound **170** a transition from the nematic into an unknown smectic mesophase (Sm_x) was reported, whereas the parent imine material exhibits a twist-bend nematic phase. The photochemical behaviour of these materials was not commented upon; however, it would appear reasonable to speculate that the photo-isomerisable azo linkage will result in a isothermal twist-bend nematic phase transition.⁸⁰

Archibald *et al.* constructed a binary phase diagram between the dimer **58** and the chiral dopant BDH1281 (Fig. 13), at and above a dopant concentration of 5.5 wt% a direct isotropic to N_{TB} phase transition was observed.⁴³ Additionally at and above 5.2 wt% of BDH1281 a transition from the twist-bend nematic

**Fig. 12** High-resolution DSC thermogram for **161**, showing multiple phase transitions between the N* and N₂ (N_{TB}) mesophases. Reproduced from ref. 96 with permission of the Royal Society of Chemistry.**Table 27** Transition temperatures (°) of the ester linked, unsymmetrical bimesogens (**154–164**) reported by Zep *et al.* and Gorecka *et al.*^{54,96} Monotropic phase transitions are presented in parenthesis

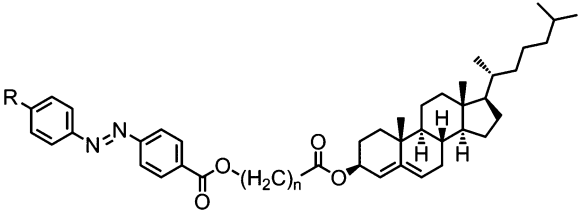
No	Name	<i>n</i>	<i>m</i>	Cr	SmA	N _{TB}	N*	Iso
154	SB 1/3	3	1	•	112.3	—	(• 55.1 • 67.7)	•
155	SB 1/4	4	1	•	127.9	• 146.9	—	• 191.8
156	SB 1/5	5	1	•	92.5	—	(• 67.9) • 102.3	•
157	SB 1/6	6	1	•	152.3	(• 120.0)	—	• 158.4
158	SB 1/7	7	1	•	83.0	—	(• 75.7) • 110.8	•
159	SB 1/9	9	1	•	81.2	—	(• 75.7) • 113.6	•
160	SB 1/10	10	1	•	82.7	—	—	• 137.5
161	SB 1/15	15	1	•	62.9	—	(• 63.2) • 107.9	•
162	SB 2/5	5	2	•	74.0	—	(• 60.6) • 93.6	•
163	SB 3/5	5	3	•	77.5	—	(• 62.2) • 98.8	•
164	SB 4/5	5	4	•	44.2	• 71.9	—	• 99.3

to a lower temperature mesophase lacking lamellar order (hence N_x) was also observed; the possibility of this mesophase being a splay-bend nematic was hinted at, but this is speculative and lacking experimental confirmation presently, perhaps by small angle or grazing incidence X-ray scattering as suggested by Zhu.⁵⁰ The dopant/dimer mixtures also exhibit an apparent phase transition between two isotropic liquids which was postulated to be due to the formation of supermolecular aggregates.⁷⁰ Mixtures containing below 5.5 wt% of the chiral dopant exhibit wide temperature range (> 5 °C) blue phases in analogy to those reported previously for mixtures of bimesogens and the dopant BDH1281 (Table 29).¹²¹

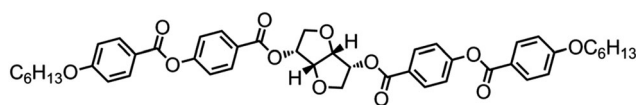
3.5. Oligomers: trimers and tetramers

Liquid-crystalline trimers are aptly named, being molecular entities comprised of three interconnected mesogenic units.^{122,123} The manner of the attachment need not be linear,¹²⁴ and the mesogenic units are not strictly limited to rod-like groups.¹²⁵ Liquid-crystalline tetramers can be defined as discrete molecules containing four interconnected mesogenic units. Whereas there

Table 28 Transition temperatures (°) of the ester linked, unsymmetrical bimesogens (**165–170**) reported by Gorecka *et al.*⁵⁴ Monotropic phase transitions are presented in parenthesis



No	Name	n	R	Cr	Sm _x	N _{TB}	N	Iso
165	Azo 1/5	5	-CH ₃	• 83.4	—	—	(• 67.1) • 105.5	•
166	Azo O1/5	5	-OCH ₃	• 84.3	—	—	(• 80.8) • 124.9	•
167	Azo O2/5	5	-OC ₂ H ₅	• 107.0 (• 97.6)	—	—	• 134.4	•
168	Azo 1/7	7	-CH ₃	• 63.9	—	—	• 74.0 • 111.5	•
169	Azo 1/9	9	-CH ₃	• 69.6	—	—	• 75.8 • 113.6	•
170	Azo 1/15	15	-CH ₃	• 60.5 (• 60.3)	—	—	• 100.3	•



Cr 141.7 (SmA 137.6) Iso

Fig. 13 Molecular structure and transition temperatures (°C) of the dihydro-D-glucitol derived chiral dopant (BDH1281) used by Archibald *et al.*⁷⁰ Monotropic phase transitions are presented in parenthesis.

are numerous examples of liquid-crystalline trimers, relatively few tetramers have been reported.^{126–129} Linear higher oligomers pose synthetic challenges, chiefly as efficient chromatographic purification is challenging, however some examples of pentamers exist.^{130,131}

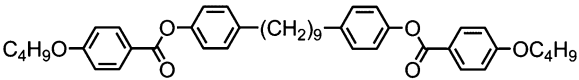
In the context of the twist-bend nematic phase relatively few oligomeric materials are known to exhibit this state of matter. The hydrogen-bonded trimer formed spontaneously by **172** (CB6OBA, Table 30) was the first trimeric twist-bend nematogen to be reported; the analogue with even spacer parity, **171**,

(CB5OBA) does not exhibit the twist-bend nematic phase. As the carboxylic acid group contains both a hydrogen bond donor and acceptor both 'open' and 'closed' H-bonded structures are possible. Variable temperature FT-IR has been used to examine the dynamic equilibrium that exists between free acid, 'open' dimers with one H-bond and 'closed' dimers with two H-bonds.^{93,132}

As far as we are aware, the hybrid calamitic/bent core trimer **173** (Table 31) is only the second example of a twist-bend nematic material where the prerequisite bent shape arises not from a flexible spacer but rather a rigid unit (the other being **145**). Values of the orientational order parameters $\langle P_2 \rangle$ and $\langle P_4 \rangle$ of **173** were determined by SAXS using the method of Davidson,¹³³ which is incidentally known to be flawed,¹³⁴ with the behaviour as a function of temperature across both the nematic and twist-bend nematic phases being to be consistent with those later obtained by PRS by Zhang *et al.* for the CBnCB materials.⁵⁵ The *d*-spacing of the diffuse small angle peak in both the nematic and N_{TB} phases was approximately one third of the molecular length, indicating that both phases are intercalated. The pitch of the N_{TB} phase of **173** was determined by FFTEM according to the method used by Chen *et al.*,⁴⁸ giving a value of ~19 nm which corresponds to approximately four molecular lengths.⁴⁹ When one of the cyanobiphenyl units is replaced with a decyloxy chain the resulting material exhibits nematic and biaxial smectic A mesophases, but not the twist-bend nematic.¹³⁵

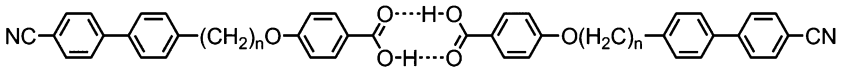
The symmetrical, linear trimer **174** (Table 32) exhibits nematic and twist-bend nematic mesophases, as does the related tetrameric compound **176** (T₄, Table 33).^{77,95} When studied by SAXS the diffuse small angle scattering peak observed in both the nematic and N_{TB} phases occurs at roughly 0.33 molecular lengths for **174** and 0.25 molecular lengths for **176** (58.0 Å and 62.8 Å respectively),⁹⁵ confirming that for both materials the lower temperature mesophase is not lamellar but nematic as well as demonstrating that the mesophases are extensively intercalated, as was reported by Wang *et al.* for the trimer **173**.⁴⁹ The associated enthalpy of the N_{TB}-N

Table 29 Transition temperatures (°C) of binary mixtures of compound **58** (structure above) and the chiral dopant BDH1281 (Fig. 13)⁷⁰

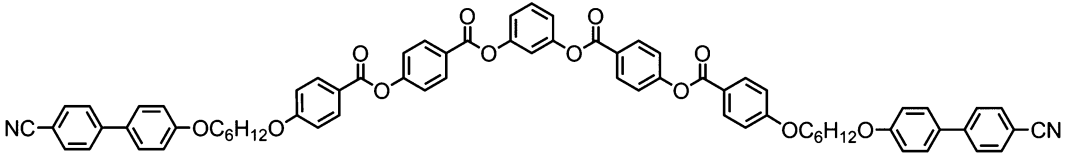


Wt% BDH1281	Cr	N _x	N _{TB}	N*	BPIII	Iso ₁	Iso ₂
0 ^a	•	83.3	—	—	• 84.7	• 99.5	—
0.6	•	80.9	—	—	• 82.2	• 83.4	• 95.3
2.1	•	80.5	—	—	• 82.4	• 82.5	• 95.3
4.7	•	79.5	—	—	• 82.1	• 82.3	• 91.6
5.2	•	79.5	(• 62.1)	•	83.5	• 83.6	• 92.7
5.4	•	79.5	(• 66.1)	•	83.3	• 83.4	• 88.6
5.5	•	79.4	(• 67.2)	•	83.2	—	—
6.5	•	79.3	(• 66.4)	•	83.4	—	—
7.1	•	79.4	(• 67.2)	•	82.3	—	—
8.4	•	79.1	(• 68.3)	•	81.9	—	—
9.8	•	79.2	(• 69.6)	•	79.2	—	—

^a Note, the nematic phase exhibited in the absence of a chiral dopant is achiral. Monotropic phase transitions are presented in parenthesis.

Table 30 Transition temperatures (°C) of the hydrogen-bonded trimers **171** (CB5OCB, linear) and **172** (CB6OBA, bent).⁹⁷ Monotropic phase transitions are presented in parenthesis


No	Name	<i>n</i>	Cr		<i>N</i> _{TB}		N		Iso
171	CB5OBA	5	•	196	—	—	•	209	•
172	CB6OCB	6	•	160	(•	159)	•	197	•

Table 31 Transition temperatures (°C) of the hybrid calamitic/bent core trimer **173**


No	Cr		<i>N</i> _{TB}		N		Iso
173	•	^a	•	80	•	238	•

^a A melting point was not reported, although the sample is described as being a solid in the text.⁴⁹

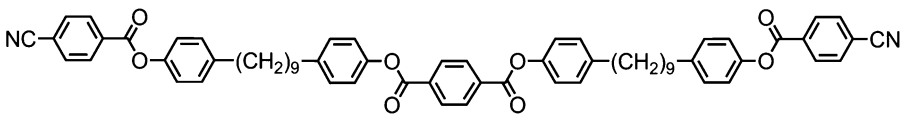
transition is typically much smaller than the N-Iso transition, and this is also observed for the trimer **175**. In the case of the tetramer **176** the associated enthalpy of the *N*_{TB}–N transition is somewhat larger than that of the clearing point, with both transitions being strongly first-order.

The tetramer **177** was also found to exhibit nematic and twist-bend nematic mesophases. Unlike **176** this material lacks strongly polar terminal groups, instead having butoxy chains, while the spacers used are slightly shorter (C₇ vs. C₉). Additionally the two ‘central’ mesogenic units have different aspect ratios to the ‘outer’ units. When studied by SAXS, as with other oligomeric twist-bend materials, the diffuse small angle scattering peak that corresponds to the molecular length is approximately 1/4th of the molecular length, demonstrating that both the nematic and *N*_{TB} phases are extensively intercalated, while

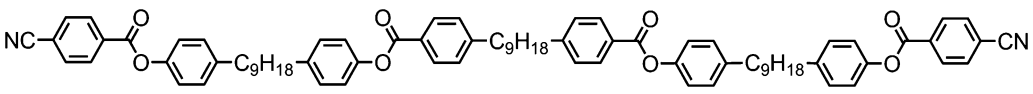
the lack of sharp peaks confirms the two mesophases are not lamellar. It seems reasonable to conclude that many combinations of terminal chain length, central spacer length and mesogenic unit composition will give rise to the twist-bend nematic phase in oligomeric materials (Table 34).

4. Summary and outlook

The experimental observation of the predicted twist-bend nematic phase has led to a renewed interest in liquid-crystalline dimers. The number of materials known to exhibit a twist-bend nematic phase has increased significantly since the experimental discovery of this state of matter, with around 90 materials, many of which were prepared by the materials

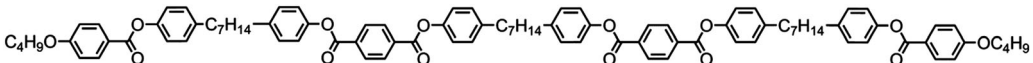
Table 32 Transition temperatures (°C) of the trimer **174**⁹⁵


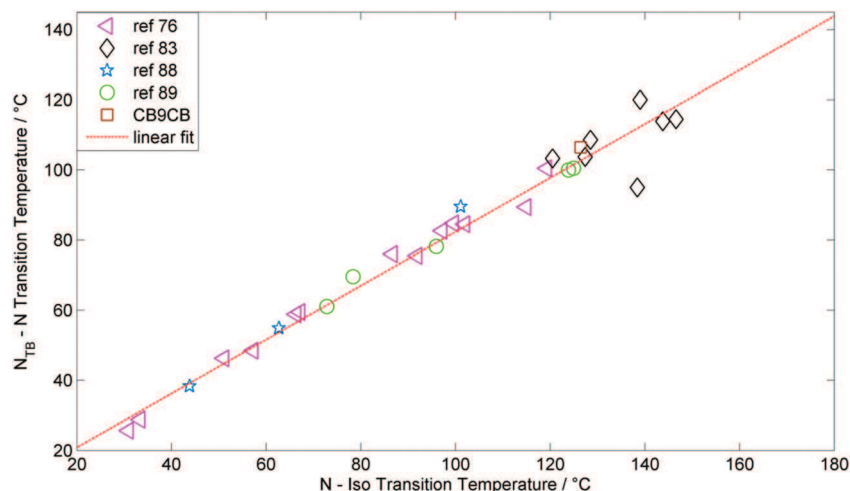
No	Cr		<i>N</i> _{TB}		N		Iso
174	•	146.5	•	164.2	•	210.3	•

Table 33 Transition temperatures (°C) of the tetramer **176** (T4₉)^{77,95}


No	Name	Cr		<i>N</i> _{TB}		N		Iso
176	T4 ₉	•	113.6	•	127.7	•	141.5	•

Table 34 Transition temperatures (°C) of the tetramer **177** (4O₇)¹³⁶

								
No	Name	Cr	N _{TB}		N		Iso	
177	4O ₇	•	153.4	•	173.5	•	193.2	•

**Fig. 14** Plot of the nematic to isotropic transition temperature (°C) versus the twist-bend nematic to nematic transition temperature (°C) for dimers and bimesogens with 'two-ring' mesogenic units and nonamethylene spacer. The R^2 value of the linear fit is 0.975. Data was taken from ref. 55, 76, 83, 94 and 95.

group at York, now known to exhibit this mesophase. Several examples of twist-bend nematic phases formed by lower oligomers (trimers and tetramers), and there is every reason to believe that examples of higher oligomers and polymers that generate the N_{TB} phase will be found. Indeed, the lower temperature nematic phase observed in copolymers exhibiting a nematic–nematic phase transition has been suggested to be a twist-bend nematic phase.¹³⁷ The synthesis of the tetramer **177** is performed in such a way that the individual mesogenic units are installed one-by-one, meaning that the synthesis of higher oligomers of analogous molecular structure may be achievable. A general and definitive structure property relationship remains elusive; however, a gross bent molecular shape is seemingly required and the molecular flexibility appears important as well. The incidence of the twist-bend nematic phase is not especially dependent on combinations of functional groups *etc.*, provided the prerequisite bent shape is satisfied.

The largest sub-group to exhibit the twist-bend nematic phase are methylene linked with a nonamethylene spacer and mesogenic units constructed of two rigid cyclic units, with around 40 materials known in total. For these materials that there is linear relationship between the N–I transition temperature (T_{N-I}) and the N_{TB}–N transition temperature ($T_{N-N_{TB}}$, plot given in Fig. 14). This plot contains materials having both polar and non-polar terminal groups as well as both symmetric and unsymmetrical dimers. It must also be noted that in the case of materials having terminal alkyl/alkoxy chains the length of

these groups has, apparently, no significant influence on the relationship between T_{N-I} and $T_{N-N_{TB}}$. Analogous materials with different spacer lengths or different aspect ratios for the individual mesogenic units yield different slopes, however the linear relationship is retained. In essence, the temperature at which the nematic or twist-bend nematic phase transition occurs are dependent on one another and are therefore somewhat independent of molecular structure, *i.e.* the exact values of each phase transition depend on the chemical makeup of a given material but the relationship between these transitions does not.

Transitions from the twist-bend nematic to smectic phases are rare, although examples exist, and it is worth speculating as to whether or not re-entrant N_{TB} phases can exist; examples of both re-entrant nematic and re-entrant smectic phases in dimers have been reported,^{138,139} but to date such behaviour has not been observed for the N_{TB} phase.

Acknowledgements

I would like to thank Professor John Goodby FRS, Dr Edward Davis, Dr Stephen Cowling, Dr Mark Sims and Mr Craig Archbold for many useful discussions concerning dimers and oligomers in the context of the N_{TB} phase, as well as for assistance in preparing this article. I would also like to extend this gratitude to my current and former students, namely

Constantin Voll, Sam Lobato, Dan Lewis, Phillip Foeller, Jess Andrews, Frank Simpson and Matthew Stevens, for undertaking projects work on dimers and twist-bend nematics.

References

- 1 A. C. Neville and B. M. Luke, *J. Cell Sci.*, 1971, **8**, 93–109.
- 2 Y. M. Yevdokimov, S. G. Skuridin and V. I. Salyanov, *Liq. Cryst.*, 1988, **3**, 1443–1459.
- 3 F. Livolant, A. M. Levelut, J. Doucet and J. P. Benoit, *Nature*, 1989, **339**, 724–726.
- 4 F. P. Booy, W. W. Newcomb, B. L. Trus, J. C. Brown, T. S. Baker and A. C. Steven, *Cell*, 1991, **64**, 1007–1015.
- 5 Z. Reich, E. J. Wachtel and A. Minsky, *Science*, 1994, **264**, 1460–1463.
- 6 S. Mangelot, A. Leforestier, D. Durand and F. Livolant, *J. Mol. Biol.*, 2003, **333**, 907–916.
- 7 P. Bault, P. Gode, G. Goethals, J. W. Goodby, J. A. Haley, S. M. Kelly, G. H. Mehl, G. Ronco and P. Villa, *Liq. Cryst.*, 1998, **25**, 31–45.
- 8 J. W. Goodby, *Liq. Cryst.*, 2006, **33**, 1229–1237.
- 9 R. Xu, F. Ali-Rachedi, N. M. Xavier, S. Chambert, F. Ferkous, Y. Queneau, S. J. Cowling, E. J. Davis and J. W. Goodby, *Org. Biomol. Chem.*, 2015, **13**, 783–792.
- 10 J. Watanabe, Y. Fukuda, R. Gehani and I. Uematsu, *Macromolecules*, 1984, **17**, 1004–1009.
- 11 J. Watanabe, H. Ono, I. Uematsu and A. Abe, *Macromolecules*, 1985, **18**, 2141–2148.
- 12 E. Iizuka, S. Inoue, K. Hanabusa and H. Shirai, *Mol. Cryst. Liq. Cryst.*, 1987, **149**, 61–77.
- 13 S. Fraden, G. Maret, D. L. D. Caspar and R. B. Meyer, *Phys. Rev. Lett.*, 1989, **63**, 2068–2071.
- 14 S. Fraden, G. Maret and D. L. D. Caspar, *Phys. Rev. E: Stat. Phys., Plasmas, Fluids, Relat. Interdiscip. Top.*, 1993, **48**, 2816–2837.
- 15 S. Zhou, A. Sokolov, O. D. Lavrentovich and I. S. Aranson, *Proc. Natl. Acad. Sci. U. S. A.*, 2014, **111**, 1265–1270.
- 16 I. Dozov, *Europhys. Lett.*, 2001, **56**, 247–253.
- 17 M. Cestari, S. Diez-Berart, D. A. Dunmur, A. Ferrarini, M. R. de la Fuente, D. J. B. Jackson, D. O. Lopez, G. R. Luckhurst, M. A. Perez-Jubindo, R. M. Richardson, J. Salud, B. A. Timimi and H. Zimmermann, *Phys. Rev. E: Stat., Nonlinear, Soft Matter Phys.*, 2011, **84**, 031704.
- 18 V. Borshch, Y. K. Kim, J. Xiang, M. Gao, A. Jakli, V. P. Panov, J. K. Vij, C. T. Imrie, M. G. Tamba, G. H. Mehl and O. D. Lavrentovich, *Nat. Commun.*, 2013, **4**, 1–8.
- 19 D. Chen, M. Nakata, R. F. Shao, M. R. Tuchband, M. Shuai, U. Baumeister, W. Weissflog, D. M. Walba, M. A. Glaser, J. E. MacLennan and N. A. Clark, *Phys. Rev. E: Stat., Nonlinear, Soft Matter Phys.*, 2014, **89**, 022506.
- 20 K. Soai, T. Shibata, H. Morioka and K. Choji, *Nature*, 1995, **378**, 767–768.
- 21 V. Avetisov and V. Goldanskii, *Proc. Natl. Acad. Sci. U. S. A.*, 1996, **93**, 11435–11442.
- 22 S. J. Sowerby, W. M. Heckl and G. B. Petersen, *J. Mol. Evol.*, 1996, **43**, 419–424.
- 23 M. Bolli, R. Micura and A. Eschenmoser, *Chem. Biol.*, 1997, **4**, 309–320.
- 24 J. Bailey, A. Chrysostomou, J. H. Hough, T. M. Gledhill, A. McCall, S. Clark, F. Menard and M. Tamura, *Science*, 1998, **281**, 672–674.
- 25 C. Viedma, *Astrobiology*, 2007, **7**, 312–319.
- 26 M. Alaasar, M. Prehm and C. Tschierske, *Chem. – Eur. J.*, 2016, **22**, 6583–6597.
- 27 H. Sasaki, Y. Takanishi, J. Yamamoto and A. Yoshizawa, *Soft Matter*, 2016, **12**, 3331–3339.
- 28 J. Sniechowska, P. Paluch, G. Bujacz, M. Gorecki, J. Frelek, D. T. Gryko and M. J. Potrzebowski, *CrystEngComm*, 2016, **18**, 3561–3565.
- 29 C. Tschierske and G. Ungar, *ChemPhysChem*, 2016, **17**, 9–26.
- 30 D. R. Link, G. Natale, R. Shao, J. E. MacLennan, N. A. Clark, E. Korblova and D. M. Walba, *Science*, 1997, **278**, 1924–1927.
- 31 R. A. Reddy and C. Tschierske, *J. Mater. Chem.*, 2006, **16**, 907–961.
- 32 H. Takezoe and Y. Takanishi, *Jpn. J. Appl. Phys., Part 1*, 2006, **45**, 597–625.
- 33 L. Beguin, J. W. Emsley, M. Lelli, A. Lesage, G. R. Luckhurst, B. A. Timimi and H. Zimmermann, *J. Phys. Chem. B*, 2012, **116**, 10407.
- 34 J. W. Emsley, M. Lelli, A. Lesage and G. R. Luckhurst, *J. Phys. Chem. B*, 2013, **117**, 6547–6557.
- 35 J. W. Emsley, P. Lesot, G. R. Luckhurst, A. Meddour and D. Merlet, *Phys. Rev. E: Stat., Nonlinear, Soft Matter Phys.*, 2013, **87**, 040501.
- 36 C. Greco, G. R. Luckhurst and A. Ferrarini, *Phys. Chem. Chem. Phys.*, 2013, **15**, 14961–14965.
- 37 H. Takezoe, *Top. Curr. Chem.*, 2012, **318**, 303–330.
- 38 A. Yoshizawa, Y. Kato, H. Sasaki, Y. Takanishi and J. Yamamoto, *Soft Matter*, 2015, **11**, 8827–8833.
- 39 A. Yoshizawa, Y. Kato, H. Sasaki, Y. Takanishi and J. Yamamoto, *J. Phys. Chem. B*, 2016, **120**, 4843–4851.
- 40 C. Greco, G. R. Luckhurst and A. Ferrarini, *Soft Matter*, 2014, **10**, 9318–9323.
- 41 C. Greco and A. Ferrarini, *Phys. Rev. Lett.*, 2015, **115**, 147801.
- 42 C. Meyer and I. Dozov, *Soft Matter*, 2016, **12**, 574–580.
- 43 A. G. Vanakaras and D. J. Photinos, *Soft Matter*, 2016, **12**, 2208–2220.
- 44 D. O. Lopez, B. Robles-Hernandez, J. Salud, M. R. de la Fuente, N. Sebastian, S. Diez-Berart, X. Jaen, D. A. Dunmur and G. R. Luckhurst, *Phys. Chem. Chem. Phys.*, 2016, **18**, 4394–4404.
- 45 K. S. Krishnamurthy, P. Kumar, N. B. Palakurthy, C. V. Yelamaggad and E. G. Virga, *Soft Matter*, 2016, **12**, 4967–4978.
- 46 S. A. Pardaev, S. M. Shamid, M. G. Tamba, C. Welch, G. H. Mehl, J. T. Gleeson, D. W. Allender, J. V. Selinger, B. Elluman, A. Jakli and S. Sprunt, *Soft Matter*, 2016, **12**, 4472–4482.
- 47 C. T. Imrie and P. A. Henderson, *Chem. Soc. Rev.*, 2007, **36**, 2096–2124.

- 48 D. Chen, J. H. Porada, J. B. Hooper, A. Klitnick, Y. Q. Shen, M. R. Tuchband, E. Korblova, D. Bedrov, D. M. Walba, M. A. Glaser, J. E. MacLennan and N. A. Clark, *Proc. Natl. Acad. Sci. U. S. A.*, 2013, **110**, 15931–15936.
- 49 Y. Wang, G. Singh, D. M. Agra-Kooijman, M. Gao, H. K. Bisoyi, C. M. Xue, M. R. Fisch, S. Kumar and Q. Li, *CrystEngComm*, 2015, **17**, 2778–2782.
- 50 C. H. Zhu, M. R. Tuchband, A. Young, M. Shuai, A. Scarbrough, D. M. Walba, J. E. MacLennan, C. Wang, A. Hexemer and N. A. Clark, *Phys. Rev. Lett.*, 2016, **116**, 147803.
- 51 C. Meyer, G. R. Luckhurst and I. Dozov, *Phys. Rev. Lett.*, 2013, **111**, 067801.
- 52 C. Meyer, G. R. Luckhurst and I. Dozov, *J. Mater. Chem. C*, 2015, **3**, 318–328.
- 53 J. P. Jokisaari, G. R. Luckhurst, B. A. Timimi, J. F. Zhu and H. Zimmermann, *Liq. Cryst.*, 2015, **42**, 708–721.
- 54 E. Gorecka, N. Vaupotic, A. Zep, D. Pociecha, J. Yoshioka, J. Yamamoto and H. Takezoe, *Angew. Chem., Int. Ed.*, 2015, **54**, 10155–10159.
- 55 Z. P. Zhang, V. P. Panov, M. Nagaraj, R. J. Mandle, J. W. Goodby, G. R. Luckhurst, J. C. Jones and H. F. Gleeson, *J. Mater. Chem. C*, 2015, **3**, 10007–10016.
- 56 P. J. Barnes, A. G. Douglass, S. K. Heeks and G. R. Luckhurst, *Liq. Cryst.*, 1993, **13**, 603–613.
- 57 D. O. Lopez, N. Sebastian, M. R. de la Fuente, J. C. Martinez-Garcia, J. Salud, M. A. Perez-Jubindo, S. Diez-Berart, D. A. Dunmur and G. R. Luckhurst, *J. Chem. Phys.*, 2012, **137**, 034502.
- 58 R. R. R. de Almeida, C. Zhang, O. Parri, S. N. Sprunt and A. Jakli, *Liq. Cryst.*, 2014, **41**, 1661–1667.
- 59 N. Sebastian, D. O. Lopez, B. Robles-Hernandez, M. R. de la Fuente, J. Salud, M. A. Perez-Jubindo, D. A. Dunmur, G. R. Luckhurst and D. J. B. Jackson, *Phys. Chem. Chem. Phys.*, 2014, **16**, 21391–21406.
- 60 B. Robles-Hernandez, N. Sebastian, M. R. de la Fuente, D. O. Lopez, S. Diez-Berart, J. Salud, M. B. Ros, D. A. Dunmur, G. R. Luckhurst and B. A. Timimi, *Phys. Rev. E: Stat., Nonlinear, Soft Matter Phys.*, 2015, **92**, 062505.
- 61 S. Parthasarathi, D. S. Rao, N. B. Palakurthy, C. V. Yelamaggad and S. Krishna Prasad, *J. Phys. Chem. B*, 2016, **120**, 5056–5062.
- 62 K. Adlem, M. Copic, G. R. Luckhurst, A. Mertelj, O. Parri, R. M. Richardson, B. D. Snow, B. A. Timimi, R. P. Tuffin and D. Wilkes, *Phys. Rev. E: Stat., Nonlinear, Soft Matter Phys.*, 2013, **88**, 022503.
- 63 S. M. Salili, C. Kim, S. Sprunt, J. T. Gleeson, O. Parri and A. Jakli, *RSC Adv.*, 2014, **4**, 57419–57423.
- 64 J. W. Emsley, G. R. Luckhurst and G. N. Shilstone, *Mol. Phys.*, 1984, **53**, 1023–1028.
- 65 J. W. Emsley, G. R. Luckhurst, G. N. Shilstone and I. Sage, *Mol. Cryst. Liq. Cryst.*, 1984, **102**, 223–233.
- 66 R. J. Mandle, E. J. Davis, C. T. Archbold, S. J. Cowling and J. W. Goodby, *J. Mater. Chem. C*, 2014, **2**, 556–566.
- 67 A. Hoffmann, A. G. Vanakaras, A. Kohlmeier, G. H. Mehl and D. J. Photinos, *Soft Matter*, 2015, **11**, 850–855.
- 68 E. Gorecka, M. Salamonczyk, A. Zep, D. Pociecha, C. Welch, Z. Ahmed and G. H. Mehl, *Liq. Cryst.*, 2015, **42**, 1–7.
- 69 C. J. Yun, M. R. Vengatesan, J. K. Vij and J. K. Song, *Appl. Phys. Lett.*, 2015, **106**, 173102.
- 70 C. T. Archbold, E. J. Davis, R. J. Mandle, S. J. Cowling and J. W. Goodby, *Soft Matter*, 2015, **11**, 7547–7557.
- 71 A. A. Dawood, M. C. Grossel, G. R. Luckhurst, R. M. Richardson, B. A. Timimi, N. J. Wells and Y. Z. Yousif, *Liq. Cryst.*, 2016, **43**, 2–12.
- 72 L. Beguin, J. W. Emsley, M. Lelli, A. Lesage, G. R. Luckhurst, B. A. Timimi and H. Zimmermann, *J. Phys. Chem. B*, 2012, **116**, 7940–7951.
- 73 V. P. Panov, M. C. M. Varney, I. I. Smalyukh, J. K. Vij, M. G. Tamba and G. H. Mehl, *Mol. Cryst. Liq. Cryst.*, 2015, **611**, 180–185.
- 74 C. S. P. Tripathi, P. Losada-Perez, C. Glorieux, A. Kohlmeier, M. G. Tamba, G. H. Mehl and J. Leys, *Phys. Rev. E: Stat., Nonlinear, Soft Matter Phys.*, 2011, **84**, 041707.
- 75 V. P. Panov, M. Nagaraj, J. K. Vij, Y. P. Panarin, A. Kohlmeier, M. G. Tamba, R. A. Lewis and G. H. Mehl, *Phys. Rev. Lett.*, 2010, **105**, 167801.
- 76 R. J. Mandle, E. J. Davis, C. T. Archbold, C. C. A. Voll, J. L. Andrews, S. J. Cowling and J. W. Goodby, *Chem. – Eur. J.*, 2015, **21**, 8158–8167.
- 77 R. J. Mandle and J. W. Goodby, *ChemPhysChem*, 2016, **17**, 967–970.
- 78 R. J. Mandle and J. W. Goodby, *Soft Matter*, 2016, **12**, 1436–1443.
- 79 R. J. Mandle, C. C. A. Voll, D. J. Lewis and J. W. Goodby, *Liq. Cryst.*, 2016, **43**, 13–21.
- 80 D. A. Paterson, J. Xiang, G. Singh, R. Walker, D. M. Agra-Kooijman, A. Martinez-Felipe, M. Gan, J. M. D. Storey, S. Kumar, O. D. Lavrentovich and C. T. Imrie, *J. Am. Chem. Soc.*, 2016, **138**, 5283–5289.
- 81 E. Ramou, Z. Ahmed, C. Welch, P. K. Karahaliou and G. H. Mehl, *Soft Matter*, 2016, **12**, 888–899.
- 82 R. J. Mandle, E. J. Davis, S. A. Lobato, C. C. A. Voll, S. J. Cowling and J. W. Goodby, *Phys. Chem. Chem. Phys.*, 2014, **16**, 6907–6915.
- 83 R. J. Mandle, E. J. Davis, C. C. A. Voll, C. T. Archbold, J. W. Goodby and S. J. Cowling, *Liq. Cryst.*, 2015, **42**, 688–703.
- 84 V. P. Panov, R. Balachandran, M. Nagaraj, J. K. Vij, M. G. Tamba, A. Kohlmeier and G. H. Mehl, *Appl. Phys. Lett.*, 2011, **99**, 261903.
- 85 M. Mathews, R. S. Zola, D.-k. Yang and Q. Li, *J. Mater. Chem.*, 2011, **21**, 2098–2103.
- 86 J. Xiang, Y. Li, Q. Li, D. A. Paterson, J. M. D. Storey, C. T. Imrie and O. D. Lavrentovich, *Adv. Mater.*, 2015, **27**, 3014–3018.
- 87 Y. Wang, Z.-g. Zheng, H. K. Bisoyi, K. G. Gutierrez-Cuevas, L. Wang, R. S. Zola and Q. Li, *Mater. Horiz.*, 2016, **3**, 442–446.
- 88 H. K. Bisoyi and Q. Li, *Acc. Chem. Res.*, 2014, **47**, 3184–3195.
- 89 L. Wang and Q. Li, *Adv. Funct. Mater.*, 2016, **26**, 10–28.
- 90 Z.-g. Zheng, Y. Li, H. K. Bisoyi, L. Wang, T. J. Bunning and Q. Li, *Nature*, 2016, **531**, 352–356.

- 91 M. Sepelj, A. Lesac, U. Baumeister, S. Diele, D. W. Bruce and Z. Hamersak, *Chem. Mater.*, 2006, **18**, 2050–2058.
- 92 M. Sepelj, A. Lesac, U. Baumeister, S. Diele, H. L. Nguyen and D. W. Bruce, *J. Mater. Chem.*, 2007, **17**, 1154–1165.
- 93 D. A. Paterson, A. Martinez-Felipe, S. M. Jansze, A. T. M. Marcelis, J. M. D. Storey and C. T. Imrie, *Liq. Cryst.*, 2015, **42**, 928–939.
- 94 Z. Ahmed, C. Welch and G. H. Mehl, *RSC Adv.*, 2015, **5**, 93513–93521.
- 95 R. J. Mandle and J. W. Goodby, *RSC Adv.*, 2016, **6**, 34885–34893.
- 96 A. Zep, S. Aya, K. Aihara, K. Ema, D. Pociecha, K. Madrak, P. Bernatowicz, H. Takezoe and E. Gorecka, *J. Mater. Chem. C*, 2013, **1**, 46–49.
- 97 S. M. Jansze, A. Martinez-Felipe, J. M. D. Storey, A. T. M. Marcelis and C. T. Imrie, *Angew. Chem., Int. Ed.*, 2015, **54**, 643–646.
- 98 Z. B. Lu, P. A. Henderson, B. J. A. Paterson and C. T. Imrie, *Liq. Cryst.*, 2014, **41**, 471–483.
- 99 M. G. Tamba, S. M. Salili, C. Zhang, A. Jakli, G. H. Mehl, R. Stannarius and A. Eremin, *RSC Adv.*, 2015, **5**, 11207–11211.
- 100 N. Sebastian, M. G. Tamba, R. Stannarius, M. R. de la Fuente, M. Salamonczyk, G. Cukrov, J. Gleeson, S. Sprunt, A. Jakli, C. Welch, Z. Ahmed, G. H. Mehl and A. Eremin, *Phys. Chem. Chem. Phys.*, 2016, DOI: 10.1039/c6cp03899a.
- 101 P. A. Henderson, O. Niemeyer and C. T. Imrie, *Liq. Cryst.*, 2001, **28**, 463–472.
- 102 P. A. Henderson and C. T. Imrie, *Liq. Cryst.*, 2011, **38**, 1407–1414.
- 103 T. Ivsic, M. Vinkovic, U. Baumeister, A. Mikleusevic and A. Lesac, *Soft Matter*, 2015, **11**, 6716.
- 104 T. Ivsic, M. Vinkovic, U. Baumeister, A. Mikleusevic and A. Lesac, *RSC Adv.*, 2016, **6**, 5000–5007.
- 105 K. J. Toyne, in *Thermotropic Liquid Crystals*, ed. G. W. Gray, Wiley, 1987, vol. 1, pp. 22–63.
- 106 R. J. Mandle and J. W. Goodby, *Chemistry*, 2016, **22**, 9366–9374.
- 107 J. W. Goodby, E. J. Davis, R. J. Mandle and S. J. Cowling, *Isr. J. Chem.*, 2012, **52**, 863–880.
- 108 M. Cestari, E. Frezza, A. Ferrarini and G. R. Luckhurst, *J. Mater. Chem.*, 2011, **21**, 12303–12308.
- 109 S. M. Morris, M. J. Clarke, A. E. Blatch and H. J. Coles, *Phys. Rev. E: Stat., Nonlinear, Soft Matter Phys.*, 2007, **75**, 041701.
- 110 K. L. Atkinson, S. M. Morris, M. M. Qasim, F. Castles, D. J. Gardiner, P. J. W. Hands, S. S. Choi, W. S. Kim and H. J. Coles, *Phys. Chem. Chem. Phys.*, 2012, **14**, 16377–16385.
- 111 M. Stocchero, A. Ferrarini, G. J. Moro, D. A. Dunmur and G. R. Luckhurst, *J. Chem. Phys.*, 2004, **121**, 8079–8097.
- 112 K. L. Atkinson, S. M. Morris, F. Castles, M. M. Qasim, D. J. Gardiner and H. J. Coles, *Phys. Rev. E: Stat., Nonlinear, Soft Matter Phys.*, 2012, **85**, 012701.
- 113 H. J. Coles, M. J. Clarke, S. M. Morris, B. J. Broughton and A. E. Blatch, *J. Appl. Phys.*, 2006, **99**, 034104.
- 114 M. Sepelj, U. Baumeister, T. Ivsic and A. Lesac, *J. Phys. Chem. B*, 2013, **117**, 8918–8929.
- 115 R. Mandle and J. W. Goodby, presented in part at the BLCS conference, Edinburgh, UK, 21/3/2016, 2016.
- 116 C. T. Imrie, D. A. Paterson, M. Gao, Y.-K. Kim, A. Jamali, K. Finley, D. O. Lopez, S. Diez-Berart, J. Salud, G. R. Luckhurst, O. D. Lavrentovich, J. M. D. Storey, M. R. de la Fuente, A. Ferrarini, C. Greco, H. Zimmermann, B. Timimi and B. Robles-Hernandez, *Soft Matter*, 2016, DOI: 10.1039/C6SM00537C.
- 117 F. R. Simpson and R. J. Mandle, unpublished results, 2016.
- 118 M. W. Schroder, S. Diele, G. Pelzl, U. Dunemann, H. Kresse and W. Weissflog, *J. Mater. Chem.*, 2003, **13**, 1877–1882.
- 119 V. Gortz, C. Southern, N. W. Roberts, H. F. Gleeson and J. W. Goodby, *Soft Matter*, 2009, **5**, 463–471.
- 120 M. G. Tamba, U. Baumeister, G. Pelzl and W. Weissflog, *Ferroelectrics*, 2014, **468**, 52–76.
- 121 H. J. Coles and M. N. Pivnenko, *Nature*, 2005, **436**, 997–1000.
- 122 P. Keller, *Mol. Cryst. Liq. Cryst.*, 1985, **123**, 247–256.
- 123 C. T. Imrie and G. R. Luckhurst, *J. Mater. Chem.*, 1998, **8**, 1339–1343.
- 124 J. Andersch, S. Diele, D. Lose and C. Tschierske, *Liq. Cryst.*, 1996, **21**, 103–113.
- 125 W. Kreuder, H. Ringsdorf, O. Herrmannschonherr and J. H. Wendorff, *Angew. Chem., Int. Ed. Engl.*, 1987, **26**, 1249–1252.
- 126 A. C. Griffin, S. L. Sullivan and W. E. Hughes, *Liq. Cryst.*, 1989, **4**, 677–684.
- 127 C. T. Imrie, D. Stewart, C. Remy, D. W. Christie, I. W. Hamley and R. Harding, *J. Mater. Chem.*, 1999, **9**, 2321–2325.
- 128 C. V. Yelamaggad, S. A. Nagamani, U. S. Hiremath, D. S. S. Rao and S. K. Prasad, *Liq. Cryst.*, 2002, **29**, 231–236.
- 129 P. A. Henderson and C. T. Imrie, *Macromolecules*, 2005, **38**, 3307–3311.
- 130 C. V. Yelamaggad, A. S. Achalkumar, D. S. S. Rao and S. K. Prasad, *Org. Lett.*, 2007, **9**, 2641–2644.
- 131 A. Yoshizawa, *J. Mater. Chem.*, 2008, **18**, 2877–2889.
- 132 A. Martinez-Felipe and C. T. Imrie, *J. Mol. Struct.*, 2015, **1100**, 429–437.
- 133 P. Davidson, D. Petermann and A. M. Levelut, *J. Phys. II*, 1995, **5**, 113–131.
- 134 T. T. Mills, G. E. S. Toombes, S. Tristram-Nagle, D. M. Smilgies, G. W. Feigenson and J. F. Nagle, *Biophys. J.*, 2008, **95**, 669–681.
- 135 Y. Wang, H. G. Yoon, H. K. Bisoyi, S. Kumar and Q. Li, *J. Mater. Chem.*, 2012, **22**, 20363–20367.
- 136 M. R. J. Simpson F., 2016, unpublished results.
- 137 G. Ungar, V. Percec and M. Zuber, *Macromolecules*, 1992, **25**, 75–80.
- 138 C. V. Yelamaggad, V. P. Tamilenth, D. S. S. Rao, G. G. Nair and S. K. Prasad, *J. Mater. Chem.*, 2009, **19**, 2906–2908.
- 139 R. Prabhu and C. V. Yelamaggad, *J. Phys. Chem. B*, 2015, **119**, 11935–11952.