# Graham Farrell, Nick Tilley, and Andromachi Tseloni

# Why the Crime Drop?

#### ABSTRACT

The "crime drop" is the most important criminological phenomenon of modern times. In North America, Europe, and Australasia, many common crimes have fallen by half or more since the early 1990s, albeit with variation in the specifics. Seventeen explanations are examined here including demographics, policing, imprisonment, drug markets, and lead poisoning. Pioneering research relevant only to the United States now appears, with the benefit of hindsight, somewhat parochial. Sixteen of the 17 hypotheses fail one or more of four evidence-based standardized tests on which they are assessed. The one that passes is the security hypothesis, underpinned by crime opportunity theories. Here there is strong evidence that vehicle theft fell because of more and better security, and mounting evidence that improved security was critical in reducing burglary and other acquisitive crime. Many crime types are interrelated, while most criminal careers are dominated by property crime, so removing these volume crimes might be expected to reduce violence.

#### I. Introduction

Truth is stranger than fiction. Twenty-five years ago, had anyone the audacity to suggest that crime would soon embark on a steep and prolonged decline in most advanced countries, he or she would have been laughed out of the room. It was unthinkable! Hence while it is popular

Electronically published October 1, 2014

Graham Farrell is a professor at Simon Fraser University, Nick Tilley is a professor at University College London, and Andromachi Tseloni is a professor in the Department of Social Sciences at Loughborough University. They thank Gloria Layock, Louise Grove, Becky Thompson, Jen Mailley, and Laura Garius for collaboration; Michael Planty and Jennifer Truman for National Crime Victimization Survey data; Martin Andresen, Ron Clarke, Jan van Dijk, Chris Kershaw, and Martin Killias for sage advice; and the Economic and Social Research Council for grants RES-000-22-2386 and ES/K003771/1.

@ 2014 by The University of Chicago. All rights reserved. 0192-3234/2014/0043-0006\$10.00 to start essays such as this by pillorying those criminologists who predicted crime's incessant rise, it is rarely acknowledged that such views were almost universally held. This essay will not make predictions. It will, however, provide theory and evidence to help explain why crime has declined and conclude with policy recommendations for sustaining the crime decline and extending it to crimes that are currently increasing, such as Internet-related crime, smartphone theft, and other iCrime.<sup>1</sup>

Has crime really declined? Where, by how much, and with what variation? This is the topic of Section II that follows. There is emerging scientific consensus regarding the existence of an international crime drop, with remaining debate focusing on the specifics. The most reliable sources of information are victim surveys, particularly the national surveys of England and Wales, France, the Netherlands, and the United States, all of which find many types of common or street crimes, such as assault, burglary, and car crimes, to have declined dramatically since the 1990s. National sources are buttressed by the International Crime Victims Survey, the only methodologically standardized general victim survey, and it indicates the international nature of crime's decline. While supplementary sources including policerecorded crime data, health data, and insurance data are each individually less reliable, the extent of supporting evidence they provide is rather overwhelming: the likelihood that so many different sources in different places point in the same direction by chance is infinitesimally small. There is variation in when, by how much, and which crime types have fallen, but such variation around the mean is to be expected in the real world and adds to overall credibility. An overview of this evidence is given in the first section of this essay, but there is no real diversion from the general theme: crime has declined in many advanced countries, though sometimes with considerable variation in the timing and trajectory.

Why has crime declined? This is the subject of Section III of this essay. Seventeen hypotheses are examined. Much of the pioneering research focused on declining violence in the United States, exemplified by the landmark collection of studies edited by Blumstein and Wallman (2000). This seems to form a natural "phase 1" of research

<sup>&</sup>lt;sup>1</sup> Roman and Chalfin (2007) use the term "iCrime" to refer to theft of attractive electronic goods such as phones, computer laptops and tablets, GPS satellite navigation systems, and the like.

that was highly innovative and informative but that has been rather superseded by the emergence of what is here characterized as phase 2 crime drop research: growing recognition of the international nature of the crime drop and the importance of declining property crime. Explanations proposing that crime fell because of particular characteristics of the United States now appear somewhat parochial. The clearest evidence for this comes from Canada, which has similar crime trends and strong socioeconomic and cultural links but significantly different policies in many of the areas where explanation has been sought. The suggestions that crime fell because of legalized abortion or a decline in lead poisoning of children appear unable to account for the fact that offending rates fell among other age groups, not just those born in the 1970s who reached peak offending ages in the early 1990s. The demographics hypothesis suggests that crime rates fell because of an aging population. This and many other hypotheses suggest that crime fell because of a decline or relative decline in either the number or motivation of offenders, and such hypotheses seem unable to explain why some crime types, such as phone theft and e-crimes, have increased when others have fallen.

Some criticisms apply to more than one hypothesis, and these are identified and used as a series of "tests" to determine if any hypothesis passes each one. Of research to date it is concluded that only the security hypothesis passes each test. This hypothesis suggests that crime fell because of a reduction in crime opportunities caused by improved security, and this is the focus of Section IV of this essay. There is strong empirical support for the security hypothesis from independent research into the drop in car theft in four countries, which suggests that it was caused by improved vehicle security, particularly electronic immobilizers and central deadlocking systems. There is also mounting evidence that household burglary fell because of improved household security. It is suggested that while further research is needed, declines in several other crime types, including shoplifting and some types of robbery, may also have occurred because of improved security as business began to realize the cost of high crime rates. The link is made to criminal career research, which finds that most criminal careers are dominated by property crime and that property crimes are often the debut crimes that begin a criminal career. If security improvements have reduced the volume of property crimes, it is suggested that this may have caused the less prevalent violent crimes to decline also, because much violence would likely be linked with acquisitive crime in some way.

This essay concludes that the security hypothesis, nested in the theoretical framework of crime opportunity theory, rational choice, and routine activities, offers the most likely explanation for why crime has declined in many countries. On the basis of this conclusion, the main policy implication is that designing-out crime should be given far greater prominence: Government and police should seek to encourage both the public and private sectors to reduce the emission of crime opportunities. This is likely to require a mix of regulation and market-based incentives and policing to reemphasize crime prevention as its primary mission and to give a far greater emphasis to problem-solving approaches.

Here is a summary of the structure of this essay. Section II examines the extent and nature of the crime drop. Section III assesses 17 hypotheses that have been offered to explain the crime drop and finds 16 largely wanting. Section IV focuses on the the security hypothesis. It reviews strong evidence from independent research in multiple countries that greatly improved security-caused property crime and acquisitive crime to fall and that, since they are so prominent, it is possible that they triggered the fall in violence by various routes. Section V offers conclusions and recommendations.

The term "crime drop" is used in this essay in the same sense that it is used in much of the literature. It is a portmanteau term that identifies broad similarities in downward crime trends since the early 1990s while acknowledging significant variation in their timing, extent, and nature. Global or international crime trends remain rather elusive because of data limitations. Reasonable generalizations can nonetheless be made. Just as local crime patterns vary within countries' broad general national trends, so too can individual countries' patterns be expected to vary within broad international trends.

#### II. Extent and Nature of the Crime Drop

This section gives an overview of key trends and data sources. The importance of this section is that the evidence it provides underpins the assessment of the various explanations for the crime drop that have been offered that are the subject of Section III that follows.

This section shows that there is extensive evidence from multiple

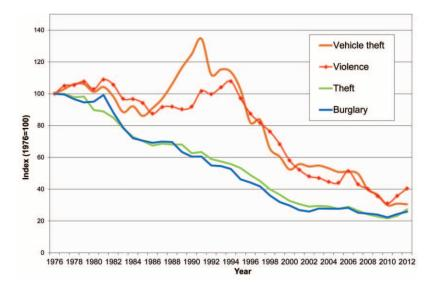


FIG. 1.—National Crime Victimization Survey crime rates 1976–2012 indexed to 100 in 1976. Source: Bureau of Justice Statistics.

independent sources and methodologies that indicates that crime has fallen substantially in many countries in recent years. It thereby demonstrates that the crime drop is not an artifact of statistics or method.

#### A. The United States

Figures 1 and 2 show trends based on the National Crime Victimization Survey (NCVS) and Uniform Crime Reports (UCR), respectively. Homicide, sexual violence, robberies, and assault rates declined rapidly from the early 1990s. While there has been some flattening of the trend from around the turn of the century, the crime drop has continued for two decades. By 2011, violence in the United States had fallen 70 percent since 1993 according to the NCVS (Truman and Planty 2012). Household burglary and larceny theft also fell over this period but had been in decline longer. Between 1973 and 1995, burglary fell by half and theft by 43 percent (Rand, Lynch, and Cantor 1997), trends that continued: burglary fell 56 percent between 1994 and 2011 (Hardison Walters et al. 2013). Figure 2 suggests a strong



Fig. 2.—UCR violent crime (including homicide) and motor vehicle theft rates per 100,000 population, United States, 1960–2012. Source: Uniform Crime Reports.

relationship between car theft rates and rates of violence with a 2-year lag.<sup>2</sup>

#### B. Canada

There is a remarkable similarity between the UCR of Canada and those of the United States. These are held to be the best comparative source for present purposes. The reason is that while Canada conducts a national victimization survey every 5 years, its findings relating to crime trends have been significantly questioned and contradict the findings of all other sources that crime has been declining in a fashion similar to the United States. The Canadian national crime survey is conducted as part of a more general social survey by one part of Statistics Canada while its findings seem to have been openly contradicted by the Canadian Centre for Justice Statistics that is also part of Statistics Canada (see Farrell and Brantingham [2013] for further details;

<sup>&</sup>lt;sup>2</sup> The Pearson correlation coefficient between auto theft and violent crime rates from 1960 to 2012 for the UCR is a remarkable .89 (and with a 2-year lag on auto theft it rises to .92) and .88 for the NCVS covering 1976–2005 as shown in fig. 2.

see also Greenspan and Doob 2011), and so Canada's UCR data are preferred here.

Figure 3 shows a panel of comparative crime trends for the United States and Canada for roughly similar crime types. Each chart is indexed to 100 in 1962 to facilitate comparison of the trends. This shows that trends in the homicide rates are very similar over time even though the per capita homicide rate in the United States is significantly higher.

A visual inspection of figure 3 suggests, and as others including Ouimet (2002), Zimring (2006), and Mishra and Lalumiere (2009) have concluded, that there is a strong relationship between crime trends in Canada and the United States. Burglary in the United States appears to fall earlier than in Canada. Car theft in Canada falls rather later than in the United States, and this seems likely to reflect differences in the timing of the introduction of improved vehicle security, an issue discussed at length later in this essay. Yet it is despite these differences that the strong similarities in crime trends in the two countries are apparent.<sup>3</sup>

### C. England and Wales

The United Kingdom has data of good quality. The Crime Survey for England and Wales (CSEW; formerly the British Crime Survey) has been conducted since 1982. It identifies a crime drop with timing similar to that of the United States. Again following around three decades of increasing crime in the post–World War II period, the household crime rate peaked in 1993 and the personal crime rate in 1995 (fig. 4).<sup>4</sup> By 2012, relative to those peaks, all household crime had fallen 64 percent and all violent crime by 56 percent.<sup>5</sup> Figure 4, panel *B*, shows the rates indexed to 100 at the first survey sweep of 1981 to allow a clearer comparison of change. It demonstrates the similarity in

<sup>&</sup>lt;sup>3</sup> Owing to a definitional difference, the comparison of rates of rape in the United States to sexual assault in Canada is not included here, but the chart was broadly similar in nature to the others with a correlation coefficient of .81.

<sup>&</sup>lt;sup>4</sup> The CSEW category of "all household crime" covers vandalism, burglary, vehicle-related theft, and bicycle theft, and "all personal crime" covers theft from the person, other theft of personal property, assault (wounding, assaults with and without injury), and robbery. Unfortunately, the CSEW does not cover 1994, so the year in which crime peaked in England and Wales remains undetermined.

<sup>&</sup>lt;sup>5</sup> From 2001 the CSEW coverage changes from a calendar year to be more akin to a financial year. For simplicity this essay refers to the main year, so that, e.g., when the CSEW refers to 2012/13, here we refer to 2012. This is less cumbersome for readers, and the same practice is used in chart labels.

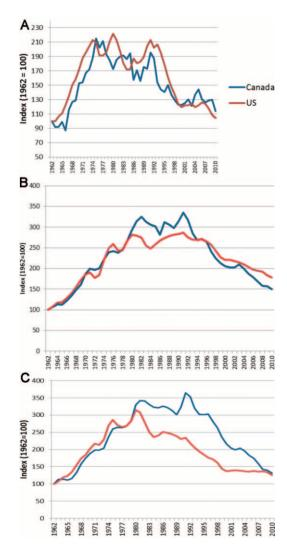


FIG. 3.—Uniform Crime Report data for Canada and the United States, 1962–2010, indexed to 100 in 1962. Source: Statistics Canada; Bureau of Justice Statistics. *A*, Homicide; *B*, theft; *C*, burglary.

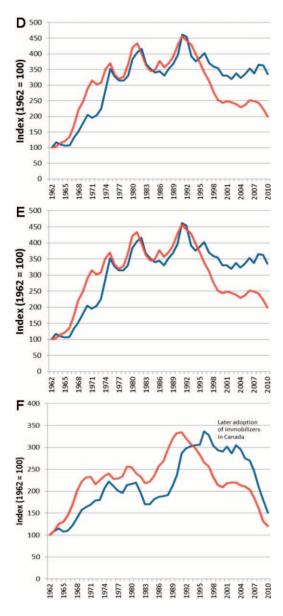


Fig. 3 (continued).—Uniform Crime Report data for Canada and the United States, 1962—2010, indexed to 100 in 1962. Source: Statistics Canada; Bureau of Justice Statistics. D, Robbery; E, assault; F, vehicle theft.

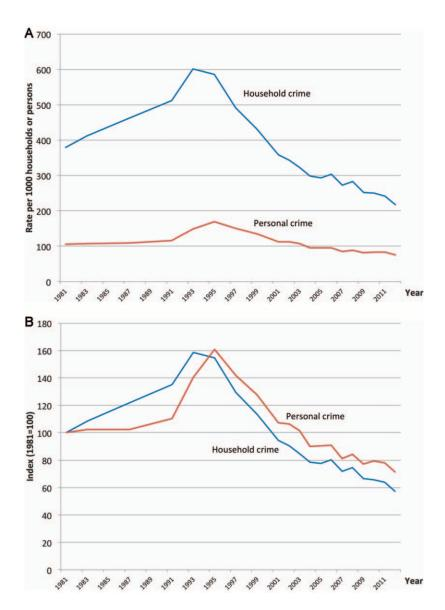


Fig. 4.—Household crime and personal crime, England and Wales, 1981–2012. A, Rates per 1,000 households or persons. B, Rates indexed to 100 in 1981. Source: Crime Survey for England and Wales.

the "crime drop" with the fall in household crimes including motor vehicle crime slightly preceding that of personal crime. The homicide rate is an anomaly in England and Wales. Unlike most other crime types, it continued to rise through the 1990s to a peak in 2002, after which it fell by half over the subsequent decade (Office of National Statistics 2014).

#### D. Australia and New Zealand

Australia and New Zealand have conducted national victimization surveys infrequently, so that information is supplemented from other sources, particularly police-recorded crime, to derive trends. Mayhew (2012) provides the authoritative review of the range of data sources and previous studies of crime trends in these countries. She concludes in relation to property crime that "the pattern of falling property crime in many industrialized countries in the last two decades or so is mirrored, then, in Australia and New Zealand. The timing of the 'turn' in property crime seemed to be around 2001 in Australia according to police figures. In New Zealand, it was about a decade before—more in line with other countries" (p. 98). In relation to violent crime, "in other countries, the picture for violent crime has been more mixed, although there is evidence of some stabilization in some countries. This seems to apply to Australia in the last decade and to New Zealand at least in the previous one" (p. 98).

Among prior studies, Morgan and Clare (2007) focused on household burglary in Western Australia while suggesting that trends were generally similar for other states. Following national burglary rate increases of 150 percent between 1973/74 and 1991/92, Western Australia experienced further increases of a quarter from 1993 to 1995 then fell by half between 1995 and 2005. This meant that the overall rate emerged a third lower in 2005, with Morgan and Clare suggesting that the decline was similar elsewhere in Australia.

From 2001, vehicle theft in Australia plummeted, falling around three-quarters over the next decade. Police-recorded crime data for car theft are generally held to be more reliable than most because incidents are reported for insurance purposes. Kriven and Ziersch's influential (2007) study examined the early years of this decline and links it strongly to improved vehicle security. In particular, and consistent with the work of Brown and Thomas (2003) and Brown (2004) in the United Kingdom, they find an aging of stolen vehicles, which would

be expected when newer cars are more difficult to steal (see also Laycock [2004] and Webb [2005] in relation to the United Kingdom).

#### E. The International Crime Victimization Survey

The International Crime Victimization Survey (ICVS) is the only cross-national methodologically standardized general victim survey. It has smaller national sample sizes and hence larger standard errors than most national surveys. It has been conducted in 1988, 1992, 1996, 2000, 2004–5, and for six countries for 2010 (with the 2010 data supplemented by some complementary studies based on the ICVS method; see van Dijk 2013). This gives a spread covering more than two decades but for a maximum of six data points, making short-term variation less easy to specify. The ICVS reveals a crime drop that is broadly similar to what has been discussed so far but for a far wider set of countries. As an independent source, it further buttresses the evidence of widespread crime declines.

Aebi and Linde (2012) suggest that there is no "general" crime drop in Europe because of a variation between countries. Few would disagree that there is variation between countries or that there is variation within countries and across crime types. Whether or not that means it can be termed a general crime drop is a different issue. Their analysis uses police records of crime, police records of suspects, and court conviction statistics; while the multiple sources are useful, these data sources are not as appropriate for cross-national and over-time comparisons as the multiple survey sources examined by van Dijk and Tseloni (2012). Killias and Lanfranconi (2012) suggest, mainly with data from police and insurers, that Switzerland is the exception to the crime drop rule, though that conclusion is not borne out by the ICVS, which shows declines in most crime types in Switzerland (van Dijk et al. 2007). Overall, the preponderance of evidence seems to suggest that it is reasonable to refer to a general crime drop in Europe.

#### F. Evidence Relating to Violence against Women and Children

The nation-state has been the main unit of analysis so far, with particular crime types and groups discussed in that context. This subsection highlights key crime types or studies that tend to be excluded from such analysis or are often less comprehensively measured by some of the large-scale victim surveys.

With respect to violence against women, Kangaspunta and Haen

Marshall (2012) review data sources and measurement issues relating to trends in different countries. The methodological issues are myriad because of the hidden nature of violence against women. Despite those issues, they conclude that "[there are] some similarities in the violence against women trends: in all surveyed Western countries, partner violence is decreasing. Also, homicides against women are decreasing in nearly all countries, with the exception of Finland where the trend is stable" (p. 126). These positive findings were tempered by far more negative findings for violence against women in non-Western countries in particular. In a brief discussion of explanations, the authors suggest that declining violence against women in Western societies could be due to greater gender equality, improved resource availability, and changing relational lifestyles (p. 128). This hypothesis may warrant further close examination but is not discussed in detail elsewhere in this essay because there are not, to our knowledge, any existing attempts at empirical evaluation.

Finkelhor and Jones (2012) review evidence from different sources relating to trends in sexual abuse and physical abuse of children in the United States. The study was conducted because official sources, particularly the child protection system data, had been questioned, and so this review compared such sources to self-report surveys. Our summary of their findings, shown as table 1, gives very brief coverage of a lot of information and methodological issues that are covered in detail in the original studies and by Finkelhor and Jones (2004, 2006). The conclusion of Finkelhor and Jones is worth repeating at length:

There is fairly consistent and convergent evidence from a variety of sources pointing to large declines in sexual abuse from 1992 to 2010. The idea that child protection system data is a misleading indicator on this trend is contradicted by the fact that the decline shows up in other sources that do not rely on CPS. The NIS [National Incident Study] study is particularly important because it uses consistent criteria across time, and confirms the child protection system trends. The self-report surveys are also very important because they represent victim testimony itself. It seems unlikely that, in the face of more public attention to sexual abuse and decreasing stigma, youth would be more reluctant to disclose in surveys. In fact one study shows greater reporting of sexual abuse to the authorities, but that the evidence relating to physical abuse is

 ${\bf TABLE\ 1}$  Abuse of Children, United States: Summary of Change in Crime Rates

Source	Definition	Period	Rate Change (%)
	A. Sexual Abuse		
National Child Abuse and Neglect Data System	Substantiated sexual abuse	1990–2010	-62
National Incident Study	Sexual abuse	1993-2005	-47
Federal Bureau of Investigation	Forcible rape	1990-2010	-35
National Crime Victimization Survey	Sexual assault against ages 12-17	1993-2008	-69
Minnesota School Survey	Sexual abuse	1992-2010	-29
National Survey of Family Growth	Statutory rape	1995-2008	-39
National Survey of Children Exposed to Violence	Sexual victimization	2003-8	-16
National Survey of Adolescents	Sexual assault—girls	1995-2005	-13 (NS)
	Sexual assault—boys	1995–2005	+9 (NS)
	B. Physical Abuse		
National Child Abuse and Neglect Data System	Substantiated physical abuse	1990–2009	-56
National Incidence Study	Physical abuse	1993-2005	-29

Child maltreatment fatalities ("majority are neglect and not physical abuse")	1993–2007	+46
Homicide—children 0-17	1997-2007	-43
Homicide—children 0-5	1997-2007	-26
Children < age 1	1997-2009	+10.9
Children 1–18 admissions	1997-2009	-9.1
Children age < 6	2000-2009	+.79
Children < age 1 (brain injury)	2000-2009	+3
Physical abuse by caregivers	2003-8	
Physical abuse	1995-2005	-6  (NS)
Physical abuse	1992-2010	-20
Ages 12–17—simple assault	1992-2010	-59
Ages 12-17—aggravated assault	1992–2010	-69
	are neglect and not physical abuse") Homicide—children 0–17 Homicide—children 0–5 Children < age 1 Children 1–18 admissions Children age < 6 Children < age 1 (brain injury) Physical abuse by caregivers Physical abuse Physical abuse Ages 12–17—simple assault	are neglect and not physical abuse")  Homicide—children 0–17 1997–2007  Homicide—children 0–5 1997–2007  Children < age 1 1997–2009  Children 1–18 admissions 1997–2009  Children age < 6 2000–2009  Children < age 1 (brain injury) 2000–2009  Physical abuse by caregivers 2003–8  Physical abuse 1995–2005  Physical abuse 1992–2010  Ages 12–17—simple assault 1992–2010

SOURCE.—Finklehor and Jones (2012).

NOTE.—NS indicates findings that were not statistically significant.

less clear and sometimes conflicting. (Finkelhor and Jones 2012, p. 3)

Finkelhor and Jones (2012, p. 3) conclude that the evidence of a decline in sexual abuse of children "is about as well established as crime trends can be in contemporary social science," which means that the evidence is compelling. Their review of trends in the physical abuse of children is slightly less conclusive, finding greater variation in the trends identified by different data sources (panel B of table 1). However, they conclude that the preponderance of evidence suggests that physical abuse of children has also declined, with the most methodologically rigorous evidence coming from the NIS: "The strongest evidence that overall physical abuse has declined is the evidence from the NIS. This study was specifically designed to monitor rates and it is unique in its use of exactly consistent criteria across time points" (p. 5).

#### G. Conclusion

This section painted a broad-brush picture of the nature of recent crime trends. It suggests that there is compelling evidence for the following conclusions:

- There has been a significant and prolonged "crime drop" in many industrialized nations.
- The extent and nature of the crime drop appear to be more similar between more similar countries (in Canada and the United States, e.g., there are marked similarities).
- The extent of the evidence means that the likelihood that crime drops in different countries are a coincidence is vanishingly small, which implies a causal link.
- These crime drops were generally preceded by several decades of rapidly rising crime.

While many common crimes have decreased, some, such as crimes facilitated by the Internet and theft of phones and similar electronic products, have increased. These conclusions are the basis for the assessment of explanations for the crime drop in Section III that follows.

# III. Proposed Explanations

This section examines the competing explanations for the crime drop. The focus is those hypotheses that have been given some attention in the academic literature. The extent of supporting evidence varies by hypothesis, and some attempt is made to address this in what follows.

Each hypothesis is subjected to four evidence-based tests founded on the conclusions of the preceding section. It is proposed that each test must be passed for a hypothesis to be considered potentially viable. However, passing the four tests is considered a necessary but not a sufficient condition for a viable explanation of why crime has declined. The tests are straightforward, and variations on existing evaluation criteria. Part of their value lies in sidestepping many of the methodological dogfights in which some hypotheses appeared to be mired.

The assessment that follows finds that 16 of the 17 hypotheses fail one or more of the four tests. This is often in addition to other criticisms that have been leveled against them. The hypothesis that passes the tests is the security hypothesis. That hypothesis is covered only briefly in this section because it is the focus of Section IV of this essay. A summary of the results of applying the four tests to the hypotheses is given in table 3 below, but it is discussed at the end of this section.

## A. The Identification of Crime Drop Hypotheses

The literature does not uniformly refer to a "crime drop" by that or a similar term and so, while it is hoped that the list of hypotheses in table 2 is comprehensive, others may exist. However, the four tests outlined here can be applied elsewhere.

Seventeen hypotheses are listed in table 2 with a brief description of each. Some potential hypotheses are not included here if they are largely speculative, that is, without supporting evidence, or if they lack a clear preventive mechanism or a reasonable chance of withstanding further scrutiny. For example, Farrell et al. (2010) speculated on what might be termed a "Jeffreys effect": the possibility that DNA finger-printing, which began in the 1980s but spread most rapidly in advanced countries in the early 1990s and gained a lot of media attention, could have introduced a broad deterrent effect. Since there is not, to our knowledge, any further research on this issue, it is not included in table 2 even though, strictly speaking, it could still attract further research.

Some crime drop studies that provide useful insight are not included in table 2 if they do not offer a distinct causal hypothesis. This includes

TABLE 2 Crime Drop Hypotheses

Hypothesis	Summary	
1. Strong economy	General economic improvement reduced crime	
2. Concealed weapons laws	More concealed weapons increased deter- rence	
3. Capital punishment	Increased use of death penalty induced greater deterrence	
4. Gun control laws	Gun control reduced crime due to gun control laws	
5. Imprisonment	Increased imprisonment reduced crime via incapacitation and deterrence	
6. Policing strategies	Better preventive policing reduced crime (i.e., Compstat and its progeny)	
7. More police	Police staff increased, so crime fell	
8. Legalization of abortion	Abortions in 1970s meant fewer at-risk adolescents in 1990s	
9. Immigration	Immigrants commit less crime and promote social control in inner cities	
10. Consumer confidence	Strong economy shifts consumers away from stolen secondhand goods	
11. Declining hard-drug markets	Decline in hard-drug markets reduced re- lated violence and property crime	
12. Lead poisoning	Lead damaged children's brains in 1950s on, causing crime wave from 1960s when they reached adolescence; then cleaner air from 1970s caused crime drop of 1990s	
13. Changing demographics	Aging population means proportionally fewe young offenders and victims, so crime rates fall	
14. Civilizing process	Institutional control weakened in 1960s, causing crime increase, then strengthened in 1990s, causing crime drop	
15. Improved security	Improved quality and quantity of security reduced crime opportunities	
16. The Internet	Attractive displacement of offenders to e-crimes and changed lifestyles of victims	
17. Phone guardianship	Portable phones spread rapidly in 1990s and provide guardianship	

some empirical studies with important findings. Thus Mishra and Lalumiere's (2009) examination of how many types of declining risky behavior (such as accidents at work or in cars, sexual behavior including teen pregnancy and sexually transmitted diseases, and substance use including alcohol, tobacco, and marijuana) correlate with the decline in crime is insightful and informative but does not constitute a distinct

hypothesis. Similarly, studies showing that the crime decline is disproportionately concentrated in high-crime areas relative to others (Weisburd et al. 2004; Curman, Andresen, and Brantingham 2014; Ignatans and Pease, forthcoming) and the fact that crime declines are disproportionately experienced for repeat victimization against the same targets (Thorpe 2007; Britton et al. 2012; Farrell and Pease 2014) are not explanations per se. In each of these cases, however, it would be expected that a viable hypothesis should be consistent with these findings, and while this is not included here as a separate requirement or "test," each warrants consideration in that respect. The ordering and terminology of the table are based on that of Farrell (2013). For simplicity in cross-referencing, the sections below use the numberings assigned in table 2.

#### B. Four Tests for a Theory of the Crime Drop

The four tests are first outlined here. Clarification of the origins and specifics of each test should emerge from what follows. The tests, with brief justification for each that should become clearer as the tests are applied to the hypotheses, are described briefly here.

1. *The Cross-National Test*. Can the hypothesis be applied to different countries (e.g., to Canada for hypotheses developed for the United States)?

The basis for this test is the earlier conclusions that a crime drop has occurred in multiple countries and that this cannot be a coincidence. Marc Ouimet's comparative studies of crime in Canada and the United States identified not only strong correlations between the crime rates in these two counties but also key implications for crime drop research. He observes that

crime trends in Canada are very similar to those observed in the U.S. The quest for a general explanation should therefore focus on changes that have affected both countries. . . . If changes in the use of incarceration is to be invoked as an explanation, it would have to be shown why it worked in the U.S. but not in Canada. In terms of policing, contrary to the U.S., Canada has not increased the pro rata number of police officers . . . [and] there has been no move toward more aggressive policing as was observed in many U.S. cities. (Ouimet 2002, p. 46)

Zimring, shortly before publication of his book *The Great American Crime Decline*, declared his epiphany as follows:

Closer inspection showed that the timing of the Canadian decline (1991–2000) fit perfectly with the timing of the declining in the United States. The extraordinary similarity of these trends in breadth, magnitude, and timing suggested that whatever was driving the decline in the United States was also operating in Canada. . . . But . . . Canada in the 1990s didn't increase its imprisonment, didn't hire more police per 100,000 population, and didn't have anything close to the economic boom we enjoyed south of the border. (2006, p. 619)

Others have made similar observations outside of North America. Van Dijk et al. (2007) and Rosenfeld and Messner (2009), for example, both observed that crime drops in Europe cannot be due to policy or legislation in the United States. Dills, Miron, and Summers (2008) similarly conclude that we "know little about the empirically relevant determinants of crime. This conclusion applies both to policy variables like arrest rates or capital punishment and to indirect factors such as abortion or gun laws. The reason is that even hypotheses that find some support in U.S. data for recent decades are inconsistent with data over longer horizons or across countries. Thus, these hypotheses are less persuasive than a focus on recent U.S. evidence might suggest" (p. 3).

Hindsight is 20/20, and the preference here is to celebrate the pioneering nature of crime drop research focused on the United States while noting the general dearth of research elsewhere until rather later (Ouimet being among the honorable exceptions). However, the key point is that the evidence suggests that a hypothesis should be applicable in different countries to warrant serious consideration, and any that does not, without appropriate justification, should be considered suspect. This is the basis for what is here termed the cross-national test.

2. *The Prior Crime Increase Test.* Is the hypothesis consistent, or at least not in contradiction, with the fact that crime was previously generally increasing for several decades?

The basis for this test is the earlier conclusion that, prior to the crime drop, crime in most advanced countries had been rising in previous decades: it is fair to say that there is scientific consensus on this

issue. The extent and duration of crime increases varied, as with crime's more recent decline, and some evidence relating to some of the prior crime increase was touched on earlier in this essay. In short, any explanation for why crime has declined should not be in contradiction with the fact that crime was previously rapidly increasing. This may sound rather obvious and straightforward, but as the discussion of hypotheses below suggests, it is a test that is failed surprisingly often.

3. The e-Crimes and Phone Theft Test. Is the hypothesis consistent, or at least not in contradiction, with the fact that some crime types have been increasing while many have fallen?

The basis for this test is the fact that some types or subtypes of crime have increased during the "crime drop" when many crime types have decreased. The United Kingdom appears to have been ahead of the game in collating national crime survey data on phone theft since the 1990s and police data, at least for metropolitan London, since the early 2000s after the establishment of the National Mobile Phone Crime Unit. Mayhew and Harrington's (2001) landmark study shows how phone theft increased in the 1990s in Britain. Yet it is now increasingly recognized that phone theft and robbery, and theft of similar portable electronic products including laptops and tablet computers, have been increasing in many countries. It was observed that "in 2013, 3.1 million people [in the United States] reported their smartphones stolen, up from 1.6 in 2012. More people are misplacing their smartphones, too; last year, 1.4 million Americans lost their smartphones, up from 1.2 million in 2012" (Lowe 2014; reporting information from Consumer Reports [2014]) and "mobile device theft costs consumers \$30,000,000,000 [\$30 billion] each year according to the Federal Communications Commission" (Smartphone Theft Prevention Act of 2014 [HR 4065]). There is also strong evidence that e-crimes of various sorts relating to the Internet have increased in recent years. Clarke and Newman (2006), for example, examined e-commerce crime.

These increases in some crime subtypes run against the grain of the "crime drop." What is here termed the "e-crimes and phone theft test" is consequently straightforward. It proposes that any hypothesis should be consistent with this fact, or at least not contradict it. Again, this may sound obvious when viewed in isolation, but many of the crime drop hypotheses focus primarily on change in the number or motivation of potential offenders. If crime fell as a result of a change in demographics, abortion, or lead poisoning, which primarily reduced

the number or motivation of offenders, then it might reasonably be expected that this would reduce all types of crime similarly. This is particularly true when it comes to phone thefts and robbery, which have increased. Theft and robbery have declined overall, but, because of phone thefts and robbery, perhaps less than other types of crime.

4. *The Variable Trajectories Test.* Is the hypothesis compatible, or at least not in contradiction, with variation in the timing, trajectory, and composition of crime falls both between countries and between crime types?

The basis for this test is the earlier evidence-based conclusion that there has been significant variation between and within countries in the nature of the crime drop. While the cross-national test implied an emphasis on the broad similarity in the fact that crime has declined significantly in different countries, the present test emphasizes differences within that picture. For instance, homicide in the United Kingdom did not begin its steep decline until considerably after the drop in most other crime types examined here. Likewise, in the United States, the NCVS identifies burglary and theft as having been in decline for around two decades before the major decline in auto theft and violence began. Similarly, there were significant differences in the timing of the crime drop in Australia and between the trends in property and violent crime in both Australia and New Zealand. Hence within the overall "crime drop," there are a range of significant differences. The variable trajectories test proposes that any explanation of the crime drop must be compatible with, or at least not in contradiction of, this evidence.

#### C. Review of Hypotheses

This subsection examines the 17 hypotheses in turn. Its sequence follows that of the listing of hypotheses in tables 2 and 3.

Hypotheses 1–4: Strong Economy, Concealed Weapons Laws, Capital Punishment, and Gun Control Laws. It has been suggested that crime fell because economies in the 1990s were growing rapidly, that laws allowing concealed weapons generated deterrence and guardianship, that the application of the death penalty deterred crime, and that stricter gun control laws meant that weapons were less freely available for use in crime.

Those four hypotheses are, on the basis of previous research, taken to be falsified. They were dismissed in two key reviews of crime drop research, being either formally discarded on the basis of the evidence offered in Levitt (2004) or implicitly dismissed by their absence from consideration in the review of Blumstein and Rosenfeld (2008).

For symmetry these hypotheses will be considered in relation to the other four tests, though it is not coincidental that they largely fail them. Many advanced countries had strong economies in the 1990s, and so that hypothesis is taken to pass the cross-national test. However, concealed weapons laws, increased use of the death penalty, and weak gun control laws are largely particular to the United States among advanced countries. They fail the cross-national test because legislation specific to that country is not responsible for reducing crime in the range of other countries experiencing the crime drop.

The basis for the original proposals that concealed weapons laws, capital punishment, and gun control laws may have caused the crime drop was that there appeared to be some fit in their timing. That is, although they may have subsequently been proved otherwise, they appeared to have some initial fit with the prior crime increase test. However, they do not appear consistent with the fact that some crime types have increased and fail the e-crime and phone theft test. Likewise, they all offer little by means of explaining differences in the timing of the crime drop between crime types or in the timing and trajectories between countries, and so they fail the variable trajectories test.

Hypothesis 5: Imprisonment. The possibility that increased imprisonment caused the crime drop is a hypothesis developed in relation to the United States. However, a recent National Research Council report notes that "over the four decades when incarceration rates steadily rose, U.S. crime rates showed no clear trend: the rate of violent crime rose, then fell, rose again, then declined sharply" (2014, p. 3). It concludes that "the increase in incarceration may have caused a decrease in crime, but the magnitude of the reduction is highly uncertain and the results of most studies suggest it was unlikely to have been large" (p. 4). This differs from some earlier findings, perhaps most notably the work of Spelman (2000), which suggested that a quarter of the crime drop in the United States was due to increased use of imprisonment.

Cross-national comparative analysis sheds useful light on the imprisonment hypothesis. Zimring's critique relating to neighboring Canada, where imprisonment policy is very different, cited earlier, was telling. According to van Dijk et al.,

Prison populations have since the early nineties gone up in many EU countries but not consistently so. Between 1995 and 2000 rates went down, for example, in Sweden, France, Poland and Finland (European Sourcebook, 2003). Sentencing policies in Europe as a whole are considerably less punitive than in the USA (Farrington, Langan, and Tonry, 2004) and yet crime is falling just as steeply in Europe as it is in the USA. No relationship between the severity of sentencing of countries and trends in national levels of crime is therefore in evidence. (Van Dijk et al. 2007, p. 23)

Rosenfeld and Messner (2009) add weight to this conclusion with their comparative analysis of European and American imprisonment rates, finding no significant relationship. Hence, it is fair to conclude that the imprisonment hypothesis fails the cross-national comparative test and thereby, via comparison with Canada in particular, also further impugns the hypothesis in relation to the United States. Further, the major increases in imprisonment that occurred in the United States before the crime drop occurred suggest that the imprisonment hypothesis fails what is here termed the prior crime increase test. Likewise, if imprisonment caused crime to drop, it is not apparent why phone theft or e-crimes would increase when other crimes fell, or how it might account for variation in the timing and trajectory of crime trends in different countries, and so it fails the third and fourth tests. Overall, there is little evidence that imprisonment played much, if any, role in the crime drop even in the United States, and no evidence that it played a role in most other countries experiencing a crime drop.

Hypotheses 6 and 7: Policing Strategies and More Police. Eck and Maguire's (2000) review of police numbers and policing strategy concludes that there is no real evidence supporting the notion that policing caused the crime drop. This is consistent with Bowling's (1999) study of New York City. However, a key role for policing in New York City has been claimed (Kelling and Sousa 2001), though while Zimring (2012) suggests that policing was a cause of the crime drop, he does not appear to identify the precise mechanism by which it is meant to have occurred. Ouimet (2002) summarizes the critical issues: "The main problem with the policing explanation is that innovative police practices such as gun patrols (stop and frisk) or Compstat type systems had been implemented after the crime rate had already begun declining. Moreover, the rate of crime dropped in cities that had not experienced major changes in policing" (p. 39). Note that this does not

mean that policing strategies cannot affect crime. There is clear evidence that they can in some instances, particularly when resources are focused where crime is concentrated, and especially by use of problemoriented policing focused on repeat victimization (Grove et al. 2012) or target crime hot spots (Braga, Papachristos, and Hureau 2012). Similarly, there is also evidence that increased police numbers may reduce the crime rate (Lin 2009). However, this is a different issue and does not overcome the timing problem noted above.

Both policing hypotheses also fail the cross-national test because other countries did not experience the increases in police numbers, or changes in strategies, that were proposed as causal for the United States. Similarly, if policing had induced the drop in many types of street crime, this could reasonably be expected to similarly have an impact on phone theft, and so it fails the fourth test. Neither policing hypothesis appears compatible with the variations in the timing and trajectory of declines in crime exhibited between countries and crime types, and so they fail the fourth test.

Hypothesis 8: Legalization of Abortion. Donohue and Levitt (2001) proposed that the legalization of abortion in the United States in 1973 was a cause of the crime drop. They argued that legalized abortion reduced the number of births of children who would otherwise be most at risk of becoming offenders in their teenage years. The evidence and methodology of this work have been revised and updated and remain significantly disputed, most notably by Joyce (2009, 2011). In particular, it is not clear that Cook and Laub's (2002, p. 23) criticism has been addressed. They concluded that "the timing of the downturn is simply wrong for legalized abortion to be the driving force" of the crime drop. They argue that the age cohorts that would experience reduced offending do not coincide with the timing of the crime drop. Thus Cook and Laub suggest that the crime drop must be due to period effects, that is, something changed at around the time that crime dropped rather than many years earlier. This is a significant criticism that also applies to the lead poisoning hypothesis addressed later in this essay. The point is reiterated by Blumstein and Rosenfeld (2008) in their review for the National Research Council. They conclude that "the important omitted variables in the initial analysis and the replications showing no significant effect suggest that any such effect [of this hypothesis] is likely to be quite small" (p. 27).

Once again, cross-national comparative analysis sheds significant fur-

ther light on the validity of this hypothesis. An in-depth analysis of abortion rates and crime in the United Kingdom (Kahane, Paton, and Simmons 2008) could identify no evidence to support the hypothesis in that country, and Zimring (2007) suggests that this is true elsewhere. Dills, Miron, and Summers (2008) compare homicide rate trends from around 20 countries to the timing of abortion legalization laws. They conclude that "while the data from some countries are consistent with the [abortion legalization] hypothesis (e.g. Canada, France, Italy), several countries' data show the opposite correlation (e.g. Denmark, Finland, Hungary, Poland). In other cases crime was falling before legalization and does not decline any more quickly (20 years) after legalization (e.g. Japan, Norway)" (p. 17). Hence the hypothesis appears to fail the cross-national test. It can be taken to pass the prior crime increase test for present purposes since the purported fit with the timing of the crime drop is its key feature. However, it fails the phone theft and e-crimes test because, if abortion reduced crime across such a wide range of crime types, it is unclear why it would not also affect these crime types (phone theft in particular). Similarly, the timing of its effect would be expected to be somewhat uniform, and so it cannot account for the variations detailed in relation to the variable trajectories test even within the United States, where burglary and theft had been declining for significantly longer than violent crime. Overall, the preponderance of evidence suggests that the abortion hypothesis contributes little, if anything, to explanations of crime's decline.

Hypothesis 9: Immigration. The notion that immigration might have induced the crime drop appears to have been floated in a news article by Sampson (2006) and furthered in Sampson (2008). In a more extensive empirical examination of the immigration hypothesis, Stowell et al. (2009) claim that it accounts for 6 percent of the crime drop.

For present purposes, and in the absence of evidence to the contrary, it is assumed that other countries have had immigration experiences with an effect similar to that of the United States, and so it is taken to pass the cross-national test. However, that assumption requires closer examination in further study because the nature of immigration in other countries is likely to be rather different in terms of both volume and the origins of immigrants. Unless the effect is the same for immigrants of all origins, which does not seem to be a proposition of studies focused on the United States, then it is quite possible that this hypothesis fails the cross-national test.



FIG. 5.—Number of persons naturalized annually in the United States (plus exponential trend line with  $R^2 = .88$ ). Source: Department of Homeland Security, *Yearbook of Immigration Statistics* 2013, table 20.

Just as it was suggested that policing strategies can reduce crime but do not appear to have caused the crime drop, so it is possible that immigration may reduce crime in some instances but not account for the crime drop. There does seem to be evidence that immigration can reduce crime (see Martinez and Mehlman-Orozco 2013), but the evidence that immigration caused the crime drop appears less persuasive. In particular, while immigration in the United States may have increased in the 1990s, it was also increasing prior to the 1990s, when crime was increasing rapidly. This suggests that this hypothesis fails the prior crime increase test. Figure 5 shows the number of persons naturalized annually in the United States between 1960 and 2013. The significant increase in the 1990s is clear, though uneven, and it does not track (inversely) the decline in crime in any clear fashion. Perhaps more importantly, the trend in immigration prior to the 1990s, using naturalization as the proxy here, was also upward when crime was increasing. Why, if immigration reduces crime, was crime increasing so rapidly for several decades previously? It may suggest that while immigration may have increased more rapidly in the 1990s in the United

States, the relationship with rapidly decreasing crime may be somewhat spurious. At the very least this issue may warrant further examination. Aspects of two other key studies seem to lend weight to this suspicion: perhaps tellingly, Sampson's analysis (2008; see chart on p. 29) begins in 1990 and uses a 3-year average to iron out the large annual variation in immigration, while Stowell et al.'s (2009) pooled time-series analysis appears to consider the crime and immigration relationship only after 1994.

If immigration caused the crime drop, then it is unclear why it would affect differentially phone theft or e-crime, and so it fails the phone theft and e-crimes test. Similarly, it does not appear to accommodate the variable trajectories of crime in different countries and for different crime types, and so it fails the fourth test. Hence while we despise the xenophobia that immigration seems to bring out in some sections of society, immigration seems unlikely to underpin much, if any, of the crime drop.

Hypothesis 10: Consumer Confidence and Price Inflation. Rosenfeld (2009) and Rosenfeld and Messner (2009) proposed the consumer confidence hypothesis as the cause of the decline in violence in the United States. They suggested that consumer confidence increased when the economy was strong in the 1990s, causing consumers to move away from purchasing in secondhand markets that support the stolen goods trade, the converse being true when consumer confidence was less strong. They hypothesized that this reduction in property crimes moved offenders away from risky activity more generally such that it also caused the reduction in violence. However, the trend in violence is tracked rather better by auto theft than by an aggregate set of property crimes (as fig. 2 implies), and so the evidence underpinning the hypothesis is questionable. It also seems that since the global economic downturn in 2008-9 when consumer confidence has declined, the crime drop has continued, thereby appearing to falsify this hypothesis. Consumer confidence in many other countries may not have been as strong as that in the United States in the 1990s but can be taken to be moving in the same direction for present purposes, such that the hypothesis passes the cross-national test. However, while economies were particularly strong in the 1990s, they were also strong for significant periods prior to that when crime was increasing rapidly in the post-World War II period, and so the hypothesis does not pass the prior crime increase test. Similarly, the hypothesis does not appear to

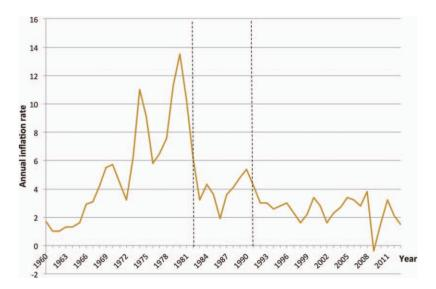


FIG. 6.—Annual inflation rate, United States, 1960–2013. Source: US inflation calculator, http://www.usinflationcalculator.com/inflation/historical-inflation-rates, accessed June 4, 2014.

offer an explanation for why some crimes increased when many decreased or for the variation in the crime drop between countries and crime types, and so it fails the third and fourth tests.

In a further iteration of the work, Rosenfeld (2013) proposed that crime is linked to inflation via a mechanism similar to the purchasing of stolen goods. Inflation rates are suggested to have declined across several countries studied, and they remained low when crime also remained low during the global economic downturn. The essence of the supporting evidence for hypothesis 10 is that "as inflation rates began to fall in the early 1990s, so did crime rates in both Europe and the United States" (p. 2). Data from 1982 onward are analyzed, and the annual change in consumer prices for eight nations is compared to that of homicide, robbery, and burglary, with some possible correlation evident. A limitation of the research is identified as follows: "the empirical base for the current findings is limited by and large to a period of falling inflation and crime rates. It would have been desirable to broaden temporal coverage to capture the equally precipitous rise in prices and crime that began in the 1960s" (p. 21). It is possible to overcome this limitation, at least for the United States. Figure 6 shows the annual inflation rate for the United States for 1960-2013.

In addition to the trend in inflation, two vertical lines have been added to figure 6. The first indicates 1982, which is the start date for the analysis underpinning the inflation hypothesis. The second indicates 1991, which is when the violent crime drop is typically identified as beginning in the United States. The inflation rate does appear to be higher, on average, between 1982 and 1990 than it was after 1990. However, the annual inflation rate before 1982 is telling. The chart suggests that, for the United States at least, a possible correlation between inflation and crime that may exist in recent years is likely spurious: inflation fell dramatically from 1980, which was a decade or more before violent crime fell. By this analysis the "crime and inflation" hypothesis appears to fail the prior crime increase test, and the implication is that, as with the consumer confidence hypothesis, it may be founded on a somewhat selective analysis.

Hypothesis 11: Waning Illicit Drug Markets. The waning crack market hypothesis appeared a strong contender in the United States (e.g., Blumstein and Wallman 2006; Blumstein and Rosenfeld 2008). A waning illicit heroin market has been suggested to account for a quarter or more of the crime drop in Europe (Morgan 2014). Use of these drugs increased in the 1980s, then declined in the 1990s, and so cannot account for the similar crime trends before and after. If improved security (discussed below) made acquisitive crimes harder to commit, this may have induced declines in the hard-drug markets. It is also unclear why phone theft and e-crimes would increase if most other types of crime fell as a result of the waning illicit drug market, and so it fails the third test. In addition, it is unclear how a declining crack market could explain variable trajectories in different countries and crime types, and so it fails the variable trajectories test.

Hypothesis 12: Lead Poisoning. Lead is a poison that can damage the brain of humans when ingested, with children particularly susceptible. From this foundation, Nevin's (2000) study in the United States posited that lead poisoning of children led to violent crime when they became adolescents. His work was extended by Stretesky and Lynch (2001, 2004) to include property crime (see also Reyes 2007, 2012). The evidence suggests that, with a 22-year delay, there is a strong aggregate correlation between lead exposure and the rates of some crime types. Following environmental laws requiring cleaner air and the removal of lead from petroleum gasoline in particular, this poisoning declined, and so, goes the theory, did crime 22 years or so later. A

recent statement examining only lead compared to assault rates summarizes the lead hypothesis as holding "that present period rates of adult violence are associated with spatial and temporal variation in childhood [lead] exposure, linked together by the behavioral and cognitive mechanisms of impulsivity, aggressivity, and depressed IQ" (Mielke and Zahran 2012, p. 49). Nevin (2007) extended the analysis to a series of developed countries where lead appeared to correlate with crime many years later, such that the hypothesis can be said to pass the cross-national test.

As with abortion legalization, Cook and Laub (2002) define the lead poisoning hypothesis as a "cohort explanation" for the crime drop. Its effect should be produced primarily on the cohort that reaches adolescence at the time when crime begins to fall. They offer evidence showing that the crime drop was not experienced solely as the product of a single cohort, but that the range of age cohorts of offenders, including older offenders, experienced a reduction in offending rates at this time. Similarly, in their review for the National Research Council, Blumstein and Rosenfeld (2008) also seem to dismiss the lead poisoning hypothesis, suggesting that "there is a clear similarity between time trends in environmental lead levels and violent crime rates lagged by 23 years. But demographic trends—the arrival and waning of the baby boom generation from the high crime ages—coincided roughly with the arrival and departure of leaded gasoline, and so the apparent effect of exposure to lead on crime rates may be confounded with demographic change" (p. 27).

Dills, Miron, and Summers (2008) apply a longer-term version of what is here termed the prior crime increase test. They identify multiple measures of lead exposure for the United States dating from 1910 and conclude that "all proxies for lead increased dramatically from around 1910 through 1970. If the lead hypothesis is correct, then crime should have displayed a measurable increase between 1925 and 1985. The U.S. murder rate, however, decreased between the 1930s and 1950s. The murder rate does rise from the 1960s through the mid-1970s, but much unexplained variation remains between the mid-1970s and mid-1980s" (p. 16).

The prior crime increase test identifies a further issue, which is that lead poisoning is really a hypothesis of why crime increased before the fall. It is a theory of the crime drop only in its absence. Hence the hypothesis appears to claim to explain all major trends in crime over

the last 50 years or so. In so doing it implies that routine activity theory does not offer the compelling explanation for the post–World War II crime increases, as most convincingly argued by Cohen and Felson (1979).

The lead poisoning hypothesis also appears incompatible with recent increases in phone thefts and robbery as well as Internet-related crime. Why would they experience such large increases at a time when the hypothesis suggests that the number of motivated offenders is sharply declining? Hence the hypothesis seems to fail the phone theft and ecrimes test. In addition, the lead poisoning hypothesis appears to fail the variable trajectories test. It is unclear how it would explain some within-country variations. Violent and property crimes fall simultaneously in some countries but at different times or at different rates in others. If the cause of both really is lead poisoning, then the patterns ought to be similar. Yet if the lead hypothesis applies only to violent crime, as implied by the omission of property crime by some studies, then how would it explain the drop in property crime? As a specific example, why would auto theft in the United States fall before violent crime? And why would homicide in England and Wales begin to plummet only several years after the decline in many other types of common crime including other types of violence? Hence while some of the correlations between levels of lead in the air and some crime rates a couple of decades later are quite compelling, the overall evidence implies that these may be spurious and that while lead is clearly a nasty poison, it does not seem to explain the crime drop.

Hypothesis 13: Changing Demographics. It is well known that most advanced countries are experiencing an aging population. Hence the fact that it is easily understood may be the basis for a popular belief that demographic change induced the crime drop. If the population is aging, then the proportion of younger people who constitute those most at risk as both victims and offenders will decline and so too will per capita crime rates.

In their review for the National Research Council, Blumstein and Rosenfeld (2008) give the demographics hypothesis short shrift, observing that "during the sharp crime drop of the 1990s, age composition changes were trending in the wrong direction: the number of 18-year-olds in the U.S. population was increasing while crime rates were declining for other reasons" (p. 20). This contradicts some earlier studies, perhaps most notably that by Fox (2000), which suggested that

demographic change accounted for perhaps 10–15 percent of the crime drop. Hence the demographics hypothesis is included here but is likely to account for a small proportion of the crime drop at most. It passes the cross-national test since aging is occurring in many advanced countries and for present purposes is assumed to pass the prior crime increase test, though the turning point and rate of change in crime seem too sharp to be due to demographics.

If demographic change caused rates of crime to change, then it would not be expected that rates of some particular types of theft, notably phone theft, as well as fraud and other crime conducted via the Internet, would increase, and so it fails the phone theft and e-crimes test. In addition, since demographic change might be expected to affect crime types somewhat uniformly within a country, it does not appear to account for within-country variations across crime types and so fails the fourth test.

Hypothesis 14: The Civilizing Process. The "civilizing process hypothesis" is derived from the work of Norbert Elias ([1939] 2000). Elias's study is not about crime as we are discussing it here. The book's focus is largely feudalism and medievalism. Its 45 chapters cover, among other things, developments in each of going to the bathroom, blowing one's nose, spitting, and behavior in the bedroom. A ninepage chapter on "Changes in Aggressiveness" is mainly about the joys of battle and hunting and is closely followed by "The Life of a Knight." The index notes two references to violence: "The civilizing process does not follow a straight line. . . . But if we consider the movement over large time spans, we see clearly how the compulsions arising directly from the threat of weapons and physical force have gradually diminished, and how those forms of dependency which lead to the regulation of the affects in the form of self-control, gradually increased" (p. 157). The reference to "large time spans" is telling. It refers to a very gradual change over the centuries rather than to rapid change over the course of a few years, which is our focus here. More specifically, there is no identified mechanism in Elias's work that could explain the recent changes in crime.

Eisner (2008) gives Elias's work a criminological voice by linking it to evidence of declining violence over the centuries. Yet Eisner is skeptical about applying the civilizing process to the post-1990 crime drop, noting problems: "not the least of which is whether such a theoretical

perspective could be moved beyond the level of speculation and be subjected to more rigorous empirical tests" (p. 312).

LaFree (1999), Rosenfeld (2000), and Ouimet (2002) have suggested that the civilizing process may have a role to play in explaining the current crime drop. More recently, and drawing on Eisner's studies of violence trends over the centuries, Pinker (2011) addresses the issue. Pinker's focus is on violence but also primarily the multiple-century time spans that concern Elias and Eisner. However, the book does discuss the recent crime drop, focusing on the United States, and proposes mechanisms of change similar to those suggested by LaFree: "It is possible that the recent declines in crime were related to the renewed legitimacy of three traditional, and the growing support for three newer, social institutions during the last decade of the twentieth century. Declining crime rates in the 1990s may have been produced by increasing trust in political institutions, increasing economic wellbeing, and growing institutionalization of alternatives to the traditional two parent American family. Increasing support for criminal justice, welfare, and educational institutions in the 1990s has also put downward pressure on crime rates" (1998, p. 1367).

Two issues are critical here. First, the mechanism by which the civilizing process occurs is extremely general—a notion that society improved by a wide variety of means—and so the way in which this is meant to have caused such a rapid and substantial decline in crime rates as detailed here is extremely unclear. Notions of "increasing trust" and "increasing support" in institutions are vague at best in terms of how they might reduce a range of types of crime ranging from property crimes to homicide, child sexual abuse, and intimate partner violence. For instance, one of Pinker's indicators of social improvement is the rate of increase in mentions of rights issues in literature in recent decades, despite the fact that these do not even really track changes in crime. Second, insofar as a mechanism can be identified, the brief section of the Pinker book on the recent crime drop provides no real evidence to support its assertion that institutional social control over the population declined in the 1960s (causing the crime rate to triple or more) and that it strengthened in such a way that caused the crime drop. On the other hand, if we interpret the civilizing hypothesis as so general that it means "something positive happened to society in the 1990s," then nobody could disagree, but it becomes sufficiently vague that it cannot be considered a scientific hypothesis. Hence, and in line with Eisner's suggestion as quoted above, the inclusion of this as a hypothesis here is generous.

The civilizing process could be assumed to have occurred crossnationally, though the specifics of the human rights issues were likely different in the United States than in Europe and elsewhere. Similarly, in the absence of evidence to the contrary, the timing of improvements in institutional trust and support by offenders cannot be said not to coincide with prior increases in crime. However, this hypothesis fails both the e-crime and phone theft test and the variable trajectories test. If society has civilized so rapidly that homicide fell by half in a decade or so in some instances, then this is seriously contradicted by increased theft and robbery of mobile phones and the range of Internet-related crime. Similarly, if a civilizing process has occurred so rapidly and broadly, then why are there some quite significant anomalies both within countries and between countries? These are the primary reasons why this review concludes that the civilizing process offers little prospect of explaining the recent crime drops. In a 2000 study on US homicide rates, Rosenfeld is unable to identify an explanation and reverts to the civilizing process as a potential catchall hypothesis. Yet his skepticism is evident, and he brilliantly captures its vagueness: "If church is the last refuge of scoundrels, 'culture' is the final recourse of social scientists in search of explanations when existing economic, social and political theories have been exhausted" (2000, p. 157).

Hypothesis 15: Improved Security. Did improvements in the quality and quantity of security induce the crime drop? There is strong evaluation evidence from studies covering Australia, England and Wales, the Netherlands, and the United States finding that improved vehicle security (particularly electronic immobilizers and central deadlocks) caused dramatic declines in vehicle crime (Kriven and Ziersch 2007; Farrell et al. 2011; Farrell, Tseloni, and Tilley 2011; Fujita and Maxfield 2012; Brown 2013; van Ours and Vollaard 2013). There is also mounting evidence from the ICVS and from studies relating to England and Wales that improved household security caused the decline in household burglary (van Dijk et al. 2007; Tilley, Farrell, and Clarke 2014), which fits with a range of studies identifying household security as effective (see Tseloni et al. 2014). Hence this hypothesis passes the cross-national test. In each instance, the timing of the spread of security coincides with the start of the crime drop, and so it passes the prior crime increase test.

The security hypothesis is located within the crime opportunity theoretical framework, which suggests that the opportunities are crime specific. This framework means that it is theoretically compatible for some crime types to increase (as opportunities for those crimes increase) at the same time as other crimes decrease (as opportunities for those crimes decrease). Hence since valuable phones and the Internet offered new and enticing crime opportunities, those crimes increased, and this is compatible with the fact that security improvements induced declines in other types of crime. Hence, unlike most other hypotheses, this passes the phone theft and e-crimes test. In a similar vein, since opportunities and the spread of security occurred at different times in different places and in relation to different crime types, this hypothesis is compatible with the fact that there is variation in the timing and trajectory of the crime drop between countries and with the fact that there is variation between crime types within countries. Hence the hypothesis passes the variable trajectory test.

This hypothesis passes each of the four tests and is the only one that does so. It is examined in more detail in Section IV.

Hypothesis 16: The Internet-Induced Changes in Lifestyles. "The Internet" is included because although there have been few studies, there is some prima facie reason to suggest that its rapid increase coincides with the rapid decrease in crime, such that "the rise in the use of the internet has very roughly coincided with falls in crime (in 1995 use of the internet was not widespread). As it became more popular, it may have helped to occupy young people's time when they may otherwise have turned to crime. It also provides more opportunity for online crime which is not as easily quantifiable at present as traditional crime types" (Office of National Statistics 2013, p. 7). There is also the suggestion that "lifestyle and routine activity changes, plus perceptions, may have a larger explanatory role in relation to other crime types. The rise of the Internet has roughly coincided with the declines in crimes that get measured in traditional victimisation surveys, and took place sooner in the US. Coincidence? Perhaps the huge criminal opportunities presented by the Internet sucked some offenders away from traditional street crimes into online offending that is less routinely or easily recorded" (Farrell et al. 2008, p. 21).

For present purposes, the Internet began with its public release by America Online in 1994, but the crime drop began, at least in the United States, in 1991, with crime falling dramatically there in the first few years. This makes it implausible that the Internet caused the crime drop. Further, the spread of the Internet was most tardy in the least affluent areas and comprised dial-up connections (remember the screech?) and often pay-per-minute connections for many years. Any significant effect on the lifestyles of potential offenders and victims could have taken effect significantly only after the precipitous crime declines began. This review has not been able to identify a peer-reviewed study of the role of the Internet in the crime drop, but its importance is such that it receives attention in relation to most things and so is deemed worthy of brief discussion. At most, it is conceivable that the Internet has induced lifestyle changes for both potential offenders and potential victims (with consequent impacts on guardianship if everyone stayed home more) that have had a subsequent consolidation effect significantly after the crime drop began.

Hypothesis 17: Phone Guardianship. The final hypothesis included here is that the rapid spread of mobile cell phones occurred around the time that crime was falling, which may have a causal connection if phones enhanced personal guardianship (Farrell et al. 2010; Klick, MacDonald, and Stratmann 2012; Orrick and Piquero 2013). Orrick and Piquero examine the correlation between mobile cell phone ownership and both property and violent crime in the United States. They conclude, "In sum, the relationship of cell phone ownership to the property crime rate between 1984 and 2009 indicates a negative, significant association . . . but virtually no relationship between cell phone ownership and violent crime" (p. 8). This seems counterintuitive insofar as, if mobile phones reduce crime via guardianship, we might expect any effect to be mainly on personal crime because phones are carried on the person. Hence while Orrick and Piquero acknowledge that an association does not identify causation, the nature and existence of that causation remains to be established. This suggests that the research to date does not really provide supporting evidence other than some correlation and some general argument, while it also reveals some inconsistencies. Overall this tends to suggest that phone guardianship is unlikely to prove to be a major contributor to the crime drop and that the supporting evidence to date is somewhat less than compelling.

#### D. Discussion and Conclusions

The tests utilized here are imperfect as formal evaluation criteria. They are better framed as broad guidelines that add some clarity with

TABLE 3 Findings from Four Tests

-	Test			
Hypothesis	Cross- National	Prior Crime Increase	E-Crime and Phone Theft	Variable Trajectories
1. Strong economy	<b>√</b>	X	X	X
2. Concealed weapons law	X	✓	X	X
3. Capital punishment	X	, _	X	X
4. Gun control laws	X	✓	X	X
5. Imprisonment	X	X	X	X
6. Policing strategies	X	✓	X	X
7. More police	X	✓	X	X
8. Legalization of abortion	X	✓	X	X
9. Immigration	✓	X	X	X
<ol><li>Consumer confidence</li></ol>	✓	X	X	X
11. Waning hard-drugs market	X	✓	X	X
12. Lead poisoning	✓	✓	X	X
13. Changing demographics	✓	✓	X	X
14. Civilizing process	✓	✓	X	X
15. Improved security	✓	✓	✓	_
16. The Internet	✓	✓	X	X
17. Phone guardianship	$\checkmark$	$\checkmark$	$\checkmark$	X

Note.— $\sqrt{}$  = pass; X = fail.

respect to key issues. Each relates to evaluation issues more generally, and many published assessments include elements of some of the tests. Nevertheless, the tests add value through facilitating some standardization of assessment criteria and allowing the wood to be seen from the trees.

As summarized in table 3, one hypothesis fails all four tests, 10 hypotheses fail three, four fail two, and one fails only one but lacked basic evidence (phone guardianship). Most of the failures were accompanied by a range of other criticisms, some rather damaging. One hypothesis passes the four tests, and that is the security hypothesis. While the tests are proposed as necessary criteria for a valid theory of the crime drop, they are not deemed sufficient, and so the security hypothesis is examined in the next section.

### IV. The Security Hypothesis

This section examines the security hypothesis. The most extensive supporting evidence to date relates to car theft, which is tackled first, followed by burglary of dwellings. The role that improved security may have played in reducing other crime types is then addressed. This is followed by an explanation and preliminary supporting evidence relat-

ing to how reductions in property crime, which accounts for most crime and the bulk of crime in criminal careers, may have also caused reductions in violent crimes of various types.

# A. The Security Hypothesis

The security hypothesis proposes that change in the quantity and quality of security was a significant driver of declining crime:

- Security improvements, including specific security devices, vary for different crimes but have been widely implemented.
- Different security measures work in different ways to reduce the crimes to which they are applied: they increase actual or perceived risk to the offender, and/or they reduce actual or perceived reward for the offender, and/or they increase actual or perceived effort for the offender.
- The different ways in which security measures work produce variations in expected changes in crime patterns associated with crime drops. These include expected security device crime change "signatures."
- The specific falls in crime produced by improvements in security alongside their associated diffusions of benefit (preventive effects spilling out beyond the operational range of measures; see Guerette and Bowers 2009) to other targets and methods of committing crime are not matched by equivalent displacement.

A progenitor is identifiable in Clarke and Newman's (2006) book on terrorism. They list developments in security that they link to declining crime in many countries, concluding, "In fact, the one thing in common amongst all these countries, including the United States, is that they have all made a huge investment in security during the past 25 years, affecting almost every aspect of everyday life" (p. 220). A newsletter article by van Dijk (2006) made similar suggestions informed by ICVS data on the spread of security across Europe, later summarized as follows: "Perhaps a more significant factor inhibiting crime across the Western world is the universal growth in the possession and use of private security measures by households and companies over the past few decades. ICVS-based trend data on the use of precautionary measures confirm that in all Western countries, without exception, the use of measures to prevent property crimes such as car thefts and household burglaries has risen drastically over the past 15 years" (van Dijk

et al. 2007, p. 23). In the context of the existing criminological literature, the security hypothesis applied to the crime drop can be viewed as simply a specific version of the more general notion that situational crime prevention can be effective. In what follows, key empirical findings relating to the relationship between security and the crime drop are examined.

# B. Vehicle Theft

With crime close to its apex in many countries, Clarke and Harris (1992) cited a study of 56 new cars that found that "the ease with which locked cars can be broken into would be laughable if it weren't so serious. Our security tester has got into nearly all cars he has checked in a matter of seconds, using the unsophisticated tools of the car thief's trade" (Which? 1988, p. 118; cited in Clarke and Harris 1992, p. 37). Key studies of auto theft spanning Australia, England and Wales, the Netherlands, and the United States lend support to the security hypothesis, suggesting that more and better vehicle security reduced vehicle crime and, thereby, may also have contributed to the collapse in other crime types. The following subsections describe key data signatures that indicate both how and why improved vehicle security was a determinant of declining vehicle theft. Eck and Madensen (2009) link such data signatures to the broader evaluation literature.

1. Turning Point and Trajectory. Two data signatures are detailed here. The first is the correlation between the growth of vehicle security and the crime decline. Of course correlation does not establish causality, which is what the other signatures collectively indicate. The second signature is the assessment of the timing of the introduction of improved security in different countries at different times and how in each instance it occurs immediately prior to the downturn in car crime.

Fujita and Maxfield (2012) observe that the introduction and spread of electronic immobilizers and central deadlocking systems in the United States coincide with the start and trajectory of the crime drop. They also show that, in contrast, the introduction of parts marking does not. Brown (2013) notes that unlike in many other countries, there was no national legislation to require electronic immobilizers in the United States and suggests, rather, that it was indirectly promoted by the Motor Vehicle Theft Law Enforcement Act of 1984 (HR 6257). He notes that "the legislation, which came into force in 1987, required manufacturers to mark the Vehicle Identification Number onto the

engine, transmission and 12 major body parts. The legislation also allowed for exemption from parts marking on some of the manufacturer's models if anti-theft devices were installed as standard equipment. It appears that these 'anti-theft' devices commonly consisted of electronic immobilisers" (Brown 2013, p. 12).

While the European Union formally mandated electronic immobilizers in new cars from 1998, the underpinning legislation had been passed in 1995, and the writing was on the wall for some time. In the United Kingdom, for instance, a car theft index had been published in 1992 (Houghton 1992), and government pressure brought to bear on vehicle manufacturers to tackle the car crime problem. Laycock (2004) identifies the car theft index and government leverage as instrumental in inducing the drop in UK car theft, and to the extent that both the introduction of immobilizers and the subsequent decline in car theft occurred in advance of other European countries, we might reasonably deduce that she is correct.

Figure 7 contains two panels. Panel A shows trends in vehicle insecurity (those without security) for immobilizers and central locking alongside the trend in theft of and from vehicles, for England and Wales 1991–2007. The CSEW did not distinguish between electronic and other vehicle immobilizers until the late 1990s, and so panel B extrapolates backward for the trend in electronic immobilizers prior to 1999. The exponential regression line fits the known data almost perfectly ( $R^2 = .9988$ ), and assuming the extrapolation is correct, the timing of the introduction of electronic immobilizers since 1993 fits precisely with the initiation of the crime drop—just as Fujita and Maxfield (2012) found it did for the United States—and squares with Laycock's (2004) assessment. Van Ours and Vollard (2013) similarly link the introduction of immobilizers in the Netherlands directly to the timing of the major drop in car theft that occurred in that country and estimate the theft risks of cars with immobilizers at around half that of those without.

The emphasis here on the timing of electronic immobilizers partly reflects additional analysis that suggests they have been most effective in reducing vehicle thefts (Farrell, Tseloni, and Tilley 2011; Brown 2013). The evidence that the timing of electronic immobilizers in the United States, England and Wales, and the Netherlands coincides with crime's turning point is further supported by evidence from Australia. Australia also facilitates a natural experiment because high-quality

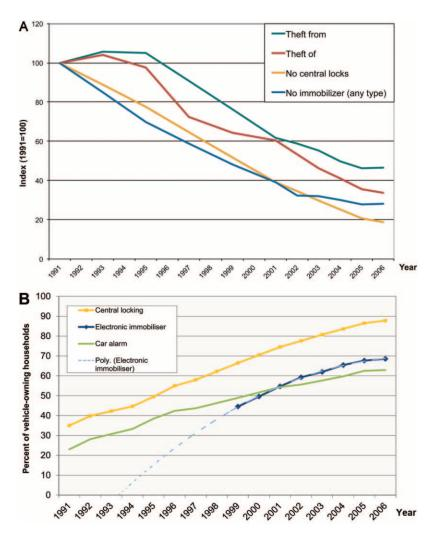


FIG. 7.—A, Theft of and from vehicles and percentage of vehicles without key security measures, 1991–2006, indexed to 100 in 1991. *B*, Percentage of vehicle-owning households with key security devices (with extrapolation for electronic immobilizers for years before 1999). Source: Crime Survey for England and Wales.

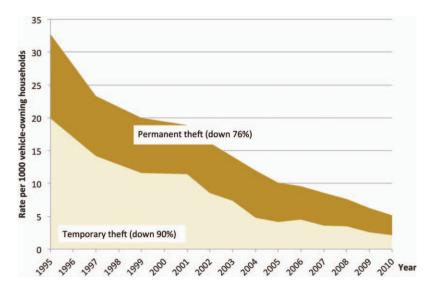


FIG. 8.—Temporary and permanent vehicle thefts per 1,000 vehicle-owning households, England and Wales, 1995–2010/11. Source: Office of National Statistics, Crime Survey for England and Wales.

immobilizers were introduced in the state of Western Australia ahead of elsewhere (Farrell et al. 2011). Consistent with electronic immobilizers being instrumental, the decline in vehicle theft in Western Australia began in 1998 (immobilizers had been subsidized from 1997 and were mandated in 1999), whereas immobilizers were mandated elsewhere for new cars in Australia in 2001, after which national car theft rates fell rapidly.

2. Impact on Professional and Organized Crime. Figure 8 shows the decline in vehicle theft in England and Wales from 1995 to 2010, split into permanent and temporary thefts. In the 16 years from 1995 to 2010, the vehicle theft rate declined 84 percent, comprising a 90 percent fall in temporary thefts and a three-quarters (76 percent) fall in permanent thefts. Temporary theft, in which a vehicle is abandoned and recovered, is a reasonable proxy for thefts motivated by joyriding, theft for transportation, or theft for use of the vehicle in the commission of another crime (Clarke and Harris 1992). Permanent theft is a reasonable proxy for theft of vehicles to be sold for parts or "chopped" and vehicles to be resold. Hence temporary and permanent thefts are held to be good indicators of the relationship between more amateur

or early-career thieves and those who are more professional or working with an organized crime group.

Temporary theft declined more rapidly and to a greater extent than permanent theft in the first decade of decline. Between 1995 and 2001, temporary theft declined by 76 percent and permanent theft by "only" 44 percent. This conforms with expectation if improved vehicle security is more likely to disrupt thefts by less experienced adolescent car thieves.

Between 2005 and 2010, however, the decline in permanent and temporary thefts was similar (50 and 48 percent, respectively). This, we conjecture, may be due to the more recent spread in tracking devices, which prove a highly effective deterrent. The suggestion is based on the expectation that tracking devices are unusually disruptive of the work of professional thieves. This is consistent with results of Ayres and Levitt (1998) and with detailed analyses of CSEW data to 2007 by Farrell et al. (2011) and Farrell, Tseloni, and Tilley (2011), who concluded that tracking devices were highly effective but had not penetrated the vehicle fleet to a sufficient extent to have played a major role in prior crime drops. From the perspective of the security hypothesis, the fact that permanent theft also declined dramatically is notable because it suggests that security can be highly effective against professional and organized crime.

The findings reviewed here for England and Wales are largely replicated in Australia (Kriven and Ziersch 2007; Farrell et al. 2011). The decline in vehicle theft in Australia began around 2001, when electronic immobilizers were mandated, with overall vehicle theft declining by around half in the 6 years to 2007. Here, temporary theft declined 58 percent compared to a 13 percent reduction in permanent thefts, though the proportion of permanent thefts was always significantly lower than in England and Wales.

3. Broken Windows and Forced Doors. Figure 9 shows trends in the means of entry for vehicle theft in England and Wales from 1995 to 2010. In 1995, the forcing of a door or lock was by far the most prevalent means of entry, accounting for almost two-thirds (65 percent). The decline in vehicle theft that ensued was experienced as primarily a decline in the forcing of doors and door locks. This pattern is consistent with improved central deadlocks on doors having induced the decline in crime. Over time, other means of entry also declined, but the way in which they did so is different. The second-most prevalent

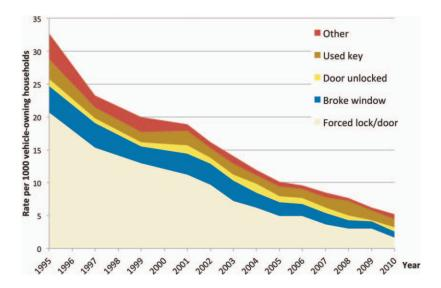


Fig. 9.—Means of entry for vehicle theft in England and Wales, 1995–2011. Source: Office of National Statistics, Crime Survey for England and Wales.

means of entry to vehicles in 1995 was window breaking. Yet there was no decline in the prevalence of window breaking as a means of entry between 1995 and 1997, and it subsequently declined less rapidly than door and lock forcing. Likewise, other means of entry also declined but can be interpreted as likely a diffusion of benefits: even if they could enter a vehicle, offenders had learned that they probably could not steal it because of the spread of immobilizers. Hence the general decline in most means of entry, driven by the decline in door and lock forcing, appears consistent with the expected impact of improved vehicle security.

The analysis of means of entry to vehicles was also conducted for Australian vehicle thefts for the period 2001–7 by Farrell, Tseloni, and Tilley (2011), extending the work of Kriven and Ziersch (2007), which covered 2001–4. The data cover a shorter period, but the findings are similar to those for England and Wales: lock forcing was the dominant means of entry prior to 2001 and accounted for the bulk of the decline in means of entry, falling disproportionately relative to other means of entry that fell later and less dramatically.

4. Vehicular Demographics. An increase in the average age of stolen vehicles is an important data signature. This is what would be expected

if newer vehicles were more difficult to steal. Brown and Thomas (2003) and Brown (2004) found that the average age of stolen vehicles in England and Wales increased significantly as vehicle theft declined. Likewise, Kriven and Ziersch (2007) identified significant aging of stolen vehicles in Australia after 2001 when electronic immobilizers became mandatory on new vehicles. Van Ours and Vollaard (2013) produce similar findings for the Netherlands.

5. Horses for Courses. The Security Impact Assessment Tool (SIAT) was developed to assist in identifying the different crime reduction effects of individual security devices (Farrell, Tseloni, and Tilley 2011). It is also described later in relation to household security devices. It produced a metric that gauges the effectiveness of devices relative to the absence of security, termed the security protection factor (SPF). There is a useful parallel with sun protection factor (SPF) used for sunscreen cream, because each states the amount of time units, relative to the absence of protection, after which the owner is burned.

The analysis found considerable variation in the effectiveness of individual vehicle security devices. Tracking devices produced the largest effects, but mostly too recent to account for the drop in vehicle thefts of the early 1990s. Electronic immobilizers were found highly effective. Moreover, as might be expected, newer vehicles often included combinations of devices including built-in immobilizers, central locking, and alarms, and these produced positive interaction effects that improved overall security.

The best-ranked security combinations were found to reduce theft risk by a factor of 25 compared to a vehicle without security devices. The impact of devices and combinations worked better for some crime types than for others, and the patterns squared with theoretical expectation based on assessment of the preventive mechanism. For example, electronic immobilizers have an impact more on theft of vehicles than on theft from vehicles, while central locking systems affected both theft of and theft from vehicles. Alarms had a more modest effect generally, but this was greater against theft from vehicles than theft of vehicles. While the study acknowledges that the findings may conflate some effects of vehicle age and security quality, the strength of the findings is sufficient to conclude that, at minimum, security devices can have a considerable impact on crime and that the effect of individual devices and their combination varies by crime type.

6. *Implication for Other Hypotheses*. While developed to examine the

role of security, the data signatures examined here can be assessed in terms of their implications for other crime drop hypotheses. None of the other hypotheses can explain these data signatures. Further, the data signatures would not be expected to demonstrate the detailed variation shown here if car theft trends were examined through the lenses of the alternative hypotheses. There would be no particular reason for any change in the proportions of different means of entry, for example, or for the aging of stolen vehicles, that were found in each of Australia, the Netherlands, and England and Wales and that we anticipate will be identified in North America and elsewhere should suitable data be analyzed. Hence while all of these data signatures are consistent with a security hypothesis, they also further refute rival hypotheses.

This does not mean that all data patterns relating to vehicle crime have been explained in terms of the security hypothesis, as much research remains to be undertaken. For instance, Fujita and Maxfield (2012) note that declines in car theft in the United States were geographically skewed, being higher in the Northeast, for example. A possible explanation is the differential rates of turnover of vehicles in different areas: areas where the car fleet is replaced more quickly, particularly affluent areas, would be expected to experience preventive gains more quickly.

### C. Burglary

Comparative analysis of 18 EU countries using data from the 2005 ICVS concluded, "It is clear that levels of household security have increased in most European countries. Specifically the percentages of households with burglar alarms show upward trends in all countries for which trend data are available, with the possible exception of France. There have been particularly steep increases since 1992 in Sweden and Italy but also among the countries at the bottom of the scale (Poland, Estonia, Finland, Denmark and Spain)" (van Dijk et al. 2007, p. 84).

While the ICVS is the best source for extensive cross-national comparison, the in-depth analysis it facilitates is more limited in terms of both information and sample sizes. Tseloni et al. (2014) examine the effectiveness of household security devices and seek to identify the contributions to burglary reduction from each of individual devices and their combination. They use the SIAT approach mentioned previously in relation to vehicle security devices, with detailed data for England

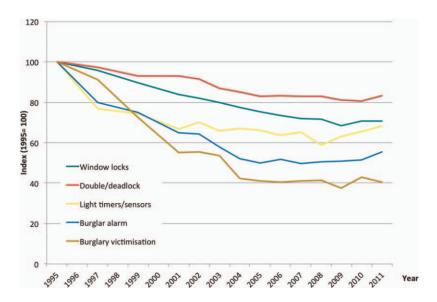


Fig. 10.—Household insecurity and burglary rate, 1995–2011. Source: Office of National Statistics, Crime Survey for England and Wales.

and Wales. Their findings are largely consistent with those of previous studies, concluding that combinations of devices, particularly dead bolt locks on doors, window locks, and internal and external lights, can dramatically reduce burglary risk. Figure 10 shows trends in the household burglary rate alongside trends in insecurity, measured as households without individual household security devices in England and Wales. Although household security was increasing while burglary was decreasing, the correspondence between the two is not as clear as it was for vehicle crime. That is, the increase in household security appears more modest and less rapid than was the increase in vehicle security. One possible explanation is the positive interaction effect of multiple security devices at the same property, which can sometimes be considerable (Tseloni et al. 2014). Another, offered by Tilley, Farrell, and Clarke (2014), is that there was an increase in the quality of security devices that is not apparent in the trend data of figure 10. In relation to auto theft, the timing and extent of the spread of electronic immobilizers and central locking coincided well, and this was most evident when legislation mandated immobilizers to meet particular standards (as in Australia and the European Union). In relation to

households, however, security devices of various types were already quite prevalent by the early 1990s, and so not only is the increase in prevalence of devices per household more modest but any coincidence with the turning point in burglary rates is less obvious. Tilley et al. hypothesize that the spread of double-glazed windows for home insulation may have been particularly important in promoting the spread of better-quality security in new and replacement windows and doors. The data signature that they develop relates to a change over time in the means of entry to property. The rationale is that some burglaries do not require security to be overcome to gain entry whereas others do. Burglaries in which security had to be overcome were defined as those requiring

 the forcing of locks on doors, the forcing of locks on windows, the removal or breaking of a door panel, and the removal or breaking of a glass window.

Burglaries in which security was not overcome, that is, in which there was another entry method, were identified as those in which entry required

 a door (or window) was already unlocked or open, the burglar had a key, the burglar pushed past the occupant, or false pretenses (deception) were involved.

Trends in these two broad types of entry are shown for completed burglaries with entry in figure 11. In the early stages of the downturn in burglary, between 1996 and 1998, security-related burglaries decline 21 percent compared to 4 percent for burglaries with entry by other means. Over the longer term, between 1994 and 2003, burglaries that were security related declined 59 percent compared to 28 percent for burglaries by other means, consistent with security improvements having induced a diffusion of benefits that also reduced burglaries by other means of entry.

In addition, the decline in burglary via a window had a strong inverse correlation with the spread of double glazing where the whole household was double-glazed (fig. 12). Data were available for 1996–2008, during which time burglaries in which the window was the entry method fell by 70 percent compared to a 20 percent fall in burglaries by another entry method. The study concludes,

The importance of this analysis is, we think, as follows. Counts of

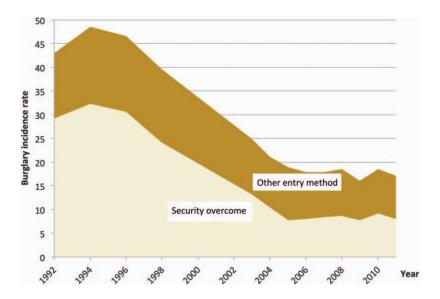


Fig. 11.—Means of entry as an indicator of the role of security: burglary with entry in England and Wales, 1992–2011. Source: Crime Survey for England and Wales.

numbers of security devices do not show changes in the quality of particular devices. Door and window locks in particular are much better than they once were, particularly when combined with double glazing and home insulation efforts. The result is that, in a survey's counts, a better device still just counts as one device. Further, when it is a new-for-old replacement, no change in the count of devices is registered. So, the finding that there is a greater decline in security-breaking burglaries relative to other means of entry is, we suggest, a signature of the improved quality of house-hold security devices. (Tilley, Farrell, and Clarke 2014)

The amount of research linking security to falling burglary rates is less extensive than that for car crime. This likely reflects both the slow pace of research and the possibility that specific household security data may be less readily available as well as the fact that change in the quality of devices is less readily perceived. In addition, household burglary in the United States has been declining far longer than in many countries according to the NCVS. Examining double glazing and household insulation may not transfer to the United States because the housing stock is, on average, somewhat different. In particular,

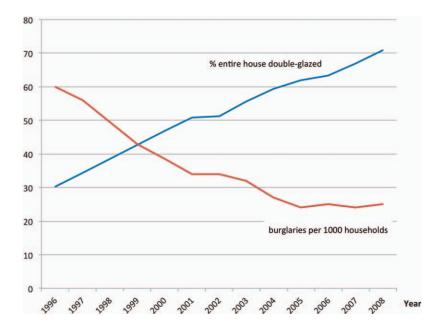


Fig. 12.—Change in levels of double glazing and burglary with entry, 1996–2008. Source: Crime Survey for England and Wales.

wooden-structure housing is far more common across much of North America than in England and Wales. Likewise, the need for insulation and the more extensive adoption of air conditioning offer somewhat different prospects for research. Central air conditioning is increasingly common and could promote the closing and locking of windows and doors. However, air conditioning units located in windows could conceivably afford an opportunity for illegal access, though, at the same time, perhaps less than that of an open window or door. Introduction of planning and building regulations to design out crime in the Netherlands in the late 1990s caused a 25 percent reduction in burglary in the areas with new housing. The benefits were spread across the entire country (diffusion): an estimated 5 percent of the national fall in burglary rates in the following 10 years is attributed to them (Vollaard and van Ours 2011). Hence there is an identifiable need for context-specific research in different countries.

# D. Other Crime Types

In the overall picture of crime drop research, the security hypothesis is a relatively recent contender. This partly reflects more recent recognition of the international nature of declining crime as well as declines in property crimes. Yet a foundation has been laid for a range of further research examining the role of security, and situational and routine activity factors more generally.

- 1. Robbery and Theft. Tseloni et al. (2012) outline a preliminary research agenda that incorporates a learning process. They suggest a progression of research from property crime to acquisitive crime involving personal crime components (robbery and theft) that, they conjecture, will provide information to inform the study of violent crime. Certain types of robbery seem likely to be the low hanging fruit for next steps in research into the security hypothesis. If rates of improvement in bank security of various sorts can be identified, particularly at the level of individual bank chains and locations, then the relationship between security improvements and bank robbery might be investigated. Other types of risky facilities offer similar possibilities, and banks are just one for which good data may well be available. Were different types of bank security introduced at different branches at different times, for example, then this ought to facilitate the development of data signatures that parse out the security-robbery relationship. As with cars, if newer banks have better designs and security, then they ought to have lower crime rates. Security measures that are independent of capital infrastructure, such as exploding dye in money bags given to robbers, would be expected to produce particular data signatures, including perhaps an effect on the rate of repeat robberies at the same locations (Matthews, Pease, and Pease [2001] identify repeat bank robbery as extensive). Bank robbery is one obvious research possibility, but other types of risky facilities experiencing robbery or other crime types may offer other good prospects.
- 2. *Shoplifting*. Theft from stores, termed shoplifting, is a volume crime. It typically receives less attention than many crime types because it is not captured in victim surveys of the population (only in surveys of businesses) and because it is less serious, per average offense, than many crime types.

Prolific and violent offenders are also frequent thieves (and more evidence to that effect is offered in the next section of this essay). This means that shoplifting may, alongside car theft, be a keystone that,

once removed, leads to broader declines in other crime types. Purchasing of goods in stores used to take place primarily over the counter, with store owners passing each item to the customer. This practice changed largely in the post–World War II period, when it became apparent that removing the counter and allowing customers to interact with the products would increase sales. The opportunity, temptation, and impulse purchases that access to goods on sale provided also provided major new crime opportunities for theft, and so shoplifting increased rapidly, likely promoted by larger stores and superstores with reduced surveillance and increased anonymity as well as a proliferation in consumer products that are suitable for theft (Tilley 2010). Consequent upon this wave of shoplifting, it has been suggested that

bit by bit, countermeasures were introduced: staff were trained to be vigilant, cash tills were relocated to give better sight-lines down the aisles, window displays were changed to expose vulnerable corners to glancing passers-by, mirrors and CCTV were introduced, store detectives and exit guards were recruited, high-value items were tethered or locked behind glass, dummy goods or packaging were put on display without the costly product inside, and a whole ingenious new industry was spawned to provide lockable cabinets, tell-tale markers, sensors, alarms, spider wraps, security gates, radio-frequency tags and extended families of visible deterrents. . . . Just as the removal of shop counters had led to a crime epidemic, so restoring a semblance of security alleviated it. Shoplifting still accounts for almost half of all known commercial crime, but surveys suggest it fell 60 per cent in the decade up to 2012. (Ross 2013, chap. 2, section on "Shoplifting")

A report on victimization surveys of businesses in England and Wales that compared crime rates in 2002 to those in 2012 found,

In both 2002 and 2012, the crime type most frequently experienced by wholesale and retail premises was theft by customers, with 11.5 million of this type of incidents estimated in 2002 and 4.1 million in 2012. In both years, this was followed by theft by unknown persons, with 3.2 million incidents in 2002 and 1.8 million in 2012. . . . In addition, the proportion of wholesale and retail premises experiencing theft by customers (the crime most commonly experienced by wholesalers and retailers) fell from 43

per cent to 21 per cent between the 2002 and 2012 CVS [Commercial Victimisation Survey]. (Home Office 2013, p. 14)

Hence the incidence of shoplifting (theft by customers) fell 64 percent, the incidence of theft by unknown persons fell 44 percent, and the prevalence of shoplifting fell 51 percent across the decade. The time period covered here does not go back to the 1990s, when many other crimes were falling, but an earlier version of the survey had been conducted in 1994. The comparison of that survey with the 2002 survey identified a decline in crime, though not as steep as the decline that ensued, and concluded that "the findings are broadly consistent with trends in crime against individuals" (Taylor 2004, p. 2). Hence while only a small segment of the relevant research has been addressed here, it identifies a potentially fruitful line of inquiry for further research into the security hypothesis.

3. Homicide. Homicide appears to represent a challenge. While there is a body of research into homicide and the crime drop (e.g., Rosenfeld 2000), there is not, to our knowledge, a study of the widespread falls in homicide that focuses on its situational aspects. This, we suggest, may be a worthy avenue of inquiry. From the perspective of crime opportunity theory, other changes in the opportunity structure in addition to security could influence homicide. Here there is a potential overlap with what are termed the debut crime hypothesis and the keystone hypothesis, described next.

### E. The Keystone and Debut Crime Hypotheses

1. Keystones and Criminal Careers. Many types of crime are interrelated. Security improvements bringing dramatic reductions in volume crimes, including car crime and household property crimes, might reasonably be expected to have knock-on effects on other types of crime. There is an analogy with the removal of the keystone from an arch wherein the other stones tumble, such that this relationship has been termed the keystone hypothesis (Farrell et al. 2008, 2010). Reductions in car theft deny use of the road to offenders who steal vehicles for the commission of other types of crime. Stolen cars are instrumental in many burglaries, in which they are used for transportation. Cars stolen for transportation are relocating offenders who, cet-

<sup>&</sup>lt;sup>6</sup> This suggestion owes a debt to discussions with Neil Boyd.

eris paribus, have a greater than average likelihood of being involved in further crimes, including violence, on arrival. Fencing of stolen goods is likely to decline when burglary is harder to commit and stolen transportation vehicles are less readily obtained. Shrunken stolen goods markets would likely incur lower rates of disputes, robberies, and assaults. Where stolen cars were used either to drive to drug markets or to provide a supply, this becomes increasingly difficult. Without a stolen vehicle, it may be more difficult to start and continue a gang feud. Retributive violence including drive-by shootings may be delayed and, where delayed, may be less likely overall, as is the case when suicide is delayed (Lester 2012). Inducing delay may be a technique of situational crime prevention that warrants further study.

Criminal career research provides a platform for investigating the keystone hypothesis. Offending careers are typically divided into the majority that are short and limited to adolescents and those that are long or life course persistent (Moffitt 1993). The "keystone" element of the hypothesis rests partly on the relationship between the commission of different types of crime for which career specialism and generalism might be used as a proxy. There is strong evidence that most offenders are versatile, or generalists, though there is some specialization. Most crime is property crime, not violence, and so the careers of most life course offenders tend to be dominated by property crime despite the fact that there can be some violence specialization. Farrington (1998) observed that "only a small proportion of offenses in criminal careers are violent: 15 percent up to age 40 in the Cambridge Study . . . 9 percent up to age thirty in the first Philadelphia age cohort study . . . and 5 percent up to age twenty-five in the Stockholm Project Metropolitan" (p. 435). While a more recent review indicates that "in a long-term analysis of specialization using conviction records from the South London male cohort through age 40, Piquero et al. (2007) found little evidence of specialization in violence and concluded that the strongest predictor of a violent conviction over the course of a criminal career was the number of convictions. More frequent offenders had a higher likelihood of conviction for a violent crime" (Piquero et al. 2014, p. 14). That review also suggests that serious theft offenders are more likely to be violent offenders, potentially linking reductions in acquisitive crimes to broader crime declines.

If property crime dominates the portfolio of most offenders, and it is property crime on which improved security has acted most dramatically, then disrupting this primary component of the offending portfolio may have disrupted the less frequently committed, and probably related, violent offenses. In particular, violence that is committed as an instrumental or supporting part of property crime, as an inadvertent consequence of involvement in property crime, or as the result of involvement with criminal peers (victimization rates among offenders being inordinately high; Lauritsen and Laub 2007) is likely to decrease as natural wastage when the property crime keystone is removed. More broadly, this suggests that preventing property crime may be the best way to prevent violent crime. The review by Piquero et al. further notes that "the analyses of specialization in criminal careers suggest that there is little specific concentration within offense types among most offenders. This overall conclusion holds with respect to different samples, measures of offending (including the incorrect presumption of specialization among sex offenders; Zimring et al., 2008, 2009), and time periods" (Piquero et al. 2014, p. 15; emphasis added). The "incorrect presumption of specialization among sex offenders" is particularly important in the present context. It potentially provides the missing link that could explain why sexual victimization may have declined as a result of security-induced reductions in property crime. From here it is a small conceptual leap to suggest that child abuse and domestic violence may also have declined as a beneficial knock-on effect of the drop in property crime.

2. Debuts and Legacies. Among first-conviction offense types, "the crime most readily identifiable as a strategic offence is vehicle theft, but non-vehicle thefts and robberies (including mugging) are also predictive of a long and serious subsequent career in delinquency" (Svensson 2002, p. 395). More recently, Owen and Cooper (2013) found that "offenders who committed robbery or vehicle theft as their debut offence were at the greatest risk of becoming chronic offenders" (p. 3). Hence vehicle theft is a strategic debut crime offense, and preventing vehicle theft may be a means of disrupting the onset of criminal careers, which in turn might be expected to reduce the frequency and seriousness of offending. This is termed the debut crime hypothesis. Cook and Laub (2002) observed that the prior crime peaks were an "epidemic of youth violence," and Butts (2000) observed that the crime drop in the United States has been experienced disproportionately as a decline in adolescence-limited offending. This is shown in figures 13 and 14 as age-specific offense rates for aggregate groups of violent

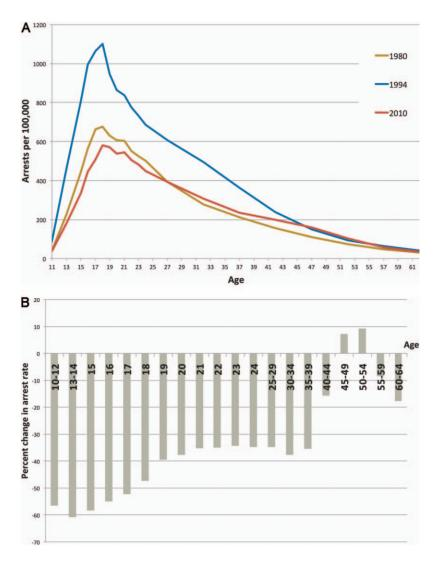


Fig. 13.—A, Violent crime age-specific arrest rates. B, Percentage change in violent crime arrest rates, 1994–2010. Source: Bureau of Justice Statisics.

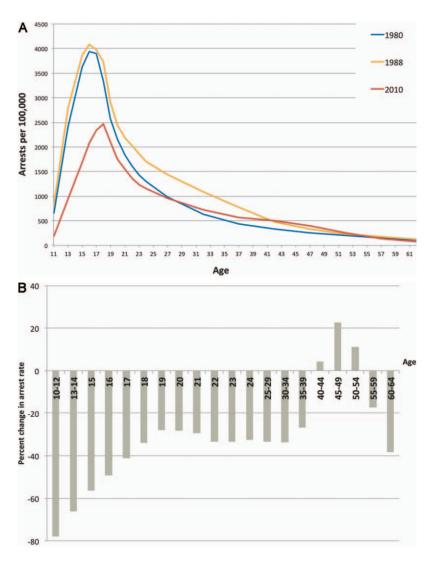


FIG. 14.—A, Property crime age-specific arrest rates. B, Percentage change in property crime arrest rates, 1988–2010. Source: Bureau of Justice Statistics.

crime and property crime in the United States, 1980–2010. Each of the figures contains two panels, of which the first shows a set of age-crime curves and the second the percentage change in arrest rates between the crime peak (measured by the UCR) and 2010. The change over time in the age-crime curves is consistent with the security hypothesis. That is, we suggest that the disproportionate drop in adolescence-limited offending is consistent with an interpretation that the number of crime opportunities declined, reducing offending among the less experienced and those less entrenched in a criminal career. This squares well with the fact that reductions in car theft occurred disproportionately as a reduction in temporary theft for joyriding and transportation.

The comparative age-crime curves demonstrate a decline in offending rates in most age groups by 2010, with the exception of those offenders aged in their 40s. This is shown in the second panel of each figure when the bars cross from negative to positive at the right-hand side or less obviously in each first panel when the age-crime curves cross to the right-hand side. That is, in 2010 the per capita rate of offending among those in their 40s is, in contrast to other age groups, higher than when crime was at its peak. Yet these offenders, close to age 40 by 2010, were at the peak offending ages when crime rates were highest 20 years previously. We interpret the higher offending rates among offenders in their 40s as a legacy of the plentiful crime opportunities of the late 1980s when these offenders learned their trade (Farrell, Laycock, and Tilley, n.d.). If plentiful crime opportunities of the 1980s increased the number of offenders who continued into lengthy criminal careers, this suggests that decisions to embark on criminal careers are significantly influenced by situational factors and that a substantial proportion of life course-persistent offenders could be swing voters who would be deterred were easy crime opportunities unavailable when they were adolescents.

3. *Discussion*. This section reviewed evidence that improvements in security reduced crime opportunities and caused the crime drop. The evidence that improved security caused some crimes to fall, particularly car theft, is strong, while evidence relating to other types of property crime is mounting.

Further research into the keystone and debut crime hypotheses that links the declines in violent crime to those of property crime might be pursued with cautious optimism. Most criminal careers are nonspecialist and dominated by property crime, while some violent crime is undertaken as an endeavor to support property crime, and the trends in age-specific arrest rates appear consistent with the security hypothesis. Together these facts suggest that some further exploration of this connection is warranted. However, this must be tempered by, and take account of, the empirical anomalies identified earlier including the later decline in car theft in Canada, the later decline in homicide in the United Kingdom, and the apparently significant variation in the decline across crime types in other countries.

#### V. Conclusions

There has been significant progress in crime drop research. The quest to identify the causes of the dramatic decline in crime has spurred a range of competing hypotheses, theory development and theory testing, innovative approaches, and methodologies. Hence it is proving an unusually productive research question. In that context it is surprising that there was perhaps never really the same drive among criminologists to explain the prior crime increases, where even the compelling routine activities approach seems to remain both underresearched and underappreciated. The routine activities approach is, we suggest, compatible with the security hypothesis, the main difference being that crime increases were argued to be due to inadvertent changes in the opportunity structure whereas security is deliberate.

Many influential criminological theories have not gotten out of the starting blocks when it comes to explaining the crime drop. This observation has become more apparent as the crime drop persisted through recession and the global economic downturn that began in 2008–9. Thus the long-term benefit to criminological theory of crime drop research should be extensive, requiring substantial revision to many theory texts.

Two key changes in the orientation of crime drop research emerged largely in its second decade that are characterized here as phase 2 research. The first was recognition that the crime drop has been international in nature, affecting many advanced countries in ways similar though far from identical to the United States. The second has been recognition of the importance of property crime. Within the United States, the drop in violence followed that in auto theft and seems to continue to track it remarkably closely. The available evidence suggests

that the drop in auto theft in different countries coincided with the growth of vastly improved vehicle security, particularly high-quality electronic immobilizers and central deadlocking.

Blumstein and Wallman's *The Crime Drop in America* (2000) is rightly considered a landmark. It achieved sufficient recognition that a second edition appeared only 6 years later—somewhat unusual for an academic work that is not a textbook. Yet it has not dated well in the subsequent phase 2 decade of crime drop research, and much of its content seems now to be largely of historical value, with hindsight suggesting that its focus on violence and a single country was rather too narrow.

Seventeen explanations for the international crime drop from the academic literature were examined. In addition to an examination of the literature relating to each, some extra light was shed on them by subjecting them each to four evidence-based tests. While hindsight is 20/20, a surprising number of hypotheses now appear rather parochial and cannot explain the crime drop in more than one country, failing the cross-national test. Likewise, some hypotheses were inconsistent with what seems to be the basic fact that crime had previously been increasing for several decades. Most were irreconcilable with the fact that some crimes have increased at the time that many crimes have decreased, and few hypotheses could account for the variation between countries and crime types in the timing and trajectory of the crime drop. Sixteen of the 17 hypotheses failed at least one of the four tests, and most failed at least two.

The evidence examined here identifies the security hypothesis as the most promising explanation for crime drops. The framework of crime opportunity theory and routine activity theory in which it nestles provides flexibility in terms of addressing different types of crimes in different contexts. It is worth speculating on why security, and the theoretical areas of crime opportunity theory, principally rational choice and routine activities, seem to have featured little in earlier debates. Perhaps it was how the debate initially focused on violence, perhaps it was that rational choice and routine activities theories are not driven as much by an underlying ideology as many others, or perhaps it is the manner in which they tend to frame offenders as typically less able decision makers who are relatively easily influenced by their surrounding environment.

The main policy implications of the security hypothesis are straight-

forward. Architects, urban planners, product designers, and others should take account of crime in their blueprints. Governments should encourage this by all appropriate means, including regulation where necessary, but perhaps preferably through market-based incentives (Farrell and Roman 2006; Eck and Eck 2012; Tilley 2012). Problem solving and situational crime prevention would appear to offer the most viable approach to e-crime and to new crimes that emerge in the future. Policing might adapt to reemphasize crime prevention as its primary mission, using problem-solving approaches to modify the crime opportunity structure and playing a role in nudging business owners, place managers, and others into reducing their emissions of easy crime opportunities.

Further research into the security hypothesis is required, and several possible avenues have been suggested here. At worst it seems likely to prove a good explanation for the drop in car theft and other property crimes while providing insight for continued pursuit of explanations for violence. For the present authors it is a rather positive hypothesis insofar as it suggests that the solution to most crime lies in the hands of governments, and it provides a methodology—that of a problem-solving situational crime prevention—to achieve continued reductions in crime in the future. The best security is innocuous, liberating, and empowering—witness the electronic vehicle immobilizer—and offers no threat but many benefits to democratic society.

#### REFERENCES

Aebi, Marcelo F., and Antonia Linde. 2012. "Crime Trends in Western Europe According to Official Statistics from 1990 to 2007." In *The International Crime Drop: New Directions in Research*, edited by Jan van Dijk, Andromachi Tseloni, and Graham Farrell. Basingstoke, UK: Palgrave Macmillan.

Ayres, Ian, and Steven Levitt. 1998. "Measuring Positive Externalities from Unobservable Victim Precaution: An Empirical Analysis of Lojack." *Quarterly Journal of Economics* 113:43–77.

Blumstein, Alfred, and Richard Rosenfeld. 2008. "Factors Contributing to U.S. Crime Trends." In *Understanding Crime Trends: Workshop Report*. National Research Council Committee on Understanding Crime Trends, Committee on Law and Justice, Division of Behavioral and Social Sciences and Education. Washington, DC: National Academies Press.

- Blumstein, Alfred, and Joel Wallman, eds. 2000. *The Crime Drop in America*. New York: Cambridge University Press.
- Bowling, Ben. 1999. "The Rise and Fall of New York Murder: Zero Tolerance or Crack's Decline?" *British Journal of Criminology* 39(4):531–54.
- Braga, Anthony A., Andrew V. Papachristos, and David M. Hureau. 2012. "The Effects of Hot Spot Policing on Crime: An Updated Systematic Review and Meta-Analysis." *Justice Quarterly* 31(4):633–63.
- Britton, Andrew, Chris Kershaw, Sarah Osborne, and Kevin Smith. 2012. "Underlying Patterns within the England and Wales Crime Drop." In *The International Crime Drop: New Directions in Research*, edited by Jan van Dijk, Andromachi Tseloni, and Graham Farrell. Basingstoke, UK: Palgrave Macmillan.
- Brown, Rick. 2004. "The Effectiveness of Electronic Immobilization: Changing Patterns of Temporary and Permanent Vehicle Theft." In *Understanding and Preventing Car Theft*, edited by Michael G. Maxfield and Ronald V. Clarke. Crime Prevention Studies, vol. 17. Monsey, NY: Criminal Justice Press.
- 2013. "Reviewing the Effectiveness of Electronic Vehicle Immobilisation: Evidence from Four Countries." Security Journal 1–25. DOI:10.1057/ sj.2012.55.
- Brown, Rick, and Nerys Thomas. 2003. "Aging Vehicles: Evidence of the Effectiveness of New Car Security from the Home Office Car Theft Index." *Security Journal* 16:45–54.
- Butts, Jeffrey A. 2000. Youth Crime Drop. Washington, DC: Urban Institute, Justice Policy Center.
- Clarke, Ronald V., and Patricia M. Harris. 1992. "Auto Theft and Its Prevention." In *Crime and Justice: A Review of Research*, vol. 16, edited by Michael Tonry. Chicago: University of Chicago Press.
- Clarke, Ronald V., and Graeme R. Newman. 2006. *Outsmarting the Terrorists*. Westport, CT: Praeger.
- Cohen, Lawrence E., and Marcus Felson. 1979. "Social Change and Crime Rate Trends: A Routine Activity Approach." American Sociological Review 44: 588–608.
- Cook, Philip J., and John H. Laub. 2002. "After the Epidemic: Recent Trends in Youth Violence in the United States." In *Crime and Justice: A Review of Research*, vol. 29, edited by Michael Tonry. Chicago: University of Chicago Press.
- Curman, Andrea S. N., Martin A. Andresen, and Paul J. Brantingham. 2014. "Crime and Place: A Longitudinal Examination of Street Segments in Vancouver, B.C." *Journal of Quantitative Criminology*, forthcoming. DOI 10 .1007/s10940-014-9228-3.
- Dills, Angela K., Jeffrey A. Miron, and Garrett Summers. 2008. "What Do Economists Know about Crime?" NBER Working Paper no. 13759. Cambridge, MA: National Bureau of Economic Research.
- Donohue, John J., III, and Steven D. Levitt. 2001. "The Impact of Legalized Abortion on Crime." *Quarterly Journal of Economics* 116(2):379–420.

- Eck, John E., and Emily B. Eck. 2012. "Crime Place and Pollution: Expanding Crime Reduction Options through a Regulatory Approach." *Criminology and Public Policy* 11(2):281–316.
- Eck, John E., and Tamara Madensen. 2009. "Using Signatures of Opportunity Structures to Examine Mechanisms in Crime Prevention Evaluations." In *Evaluating Crime Prevention Initiatives*, edited by J. Knutsson and Nick Tilley. Monsey, NY: Criminal Justice Press.
- Eck, John E., and E. Maguire. 2000. "Have Changes in Policing Reduced Violent Crime?" In *The Crime Drop in America*, edited by Alfred Blumstein and Joel Wallman. New York: Cambridge University Press.
- Eisner, Manuel. 2008. "Modernity Strikes Back? A Historical Perspective on the Latest Increase in Interpersonal Violence (1960–1990)." *International Journal of Conflict and Violence* 2(2):289–316.
- Elias, Norbert. 2000. The Civilizing Process: Sociogenetic and Psychogenetic Investigations. Oxford: Blackwell. (Originally published 1939.)
- Farrell, Graham. 2013. "Five Tests for a Theory of the Crime Drop." *Crime Science* 2(5):1–8.
- Farrell, Graham, and Paul J. Brantingham. 2013. "The Crime Drop and the General Social Survey." *Canadian Public Policy* 34(4):559–80.
- Farrell, Graham, Gloria Laycock, and Nick Tilley. n.d. "Debuts and Legacies: The Crime Drop and the Role of Adolescence-Limited and Persistent Offending." Unpublished manuscript. School of Criminology, Simon Fraser University.
- Farrell, Graham, and Ken Pease. 2014. "Repeat Victimization." In *Encyclopedia of Criminology and Criminal Justice*, edited by G. Bruinsma and D. Weisburd. New York: Springer-Verlag.
- Farrell, Graham, and John Roman. 2006. "Crime as Pollution: Proposal for Market-Based Incentives to Reduce Crime Externalities." In *Crime Reduction* and the Law, edited by M. R. Stephens and K. Moss. London: Routledge.
- Farrell, Graham, Nick Tilley, Andromachi Tseloni, and Jen Mailley. 2008. "The Crime Drop and the Security Hypothesis." *British Society of Criminology Newsletter* 62:17–21.
- ——. 2010. "Explaining and Sustaining the Crime Drop: Exploring the Role of Opportunity-Related Theories." Crime Prevention and Community Safety: An International Journal 12:24–41.
- Farrell, Graham, Andromachi Tseloni, Jen Mailley, and Nick Tilley. 2011. "The Crime Drop and the Security Hypothesis." *Journal of Research in Crime and Delinquency* 48(2):147–75.
- Farrell, Graham, Andromachi Tseloni, and Nick Tilley. 2011. "The Effectiveness of Car Security Devices and Their Role in the Crime Drop." *Criminology and Criminal Justice* 11(1):21–35.
- Farrington, David P. 1998. "Predictors, Causes, and Correlates of Male Youth Violence." In *Youth Violence*, edited by Michael Tonry and Mark H. Moore. Vol. 24 of *Crime and Justice: A Review of Research*, edited by Michael Tonry. Chicago: University of Chicago Press.
- Farrington, David P., Patrick A. Langan, and Michael Tonry, eds. 2004. Cross-

- National Studies in Crime and Justice. Washington, DC: Bureau of Justice Statistics.
- Finkelhor, David, and Lisa M. Jones. 2004. Explanations for the Decline in Child Sexual Abuse Cases. Washington, DC: Office of Juvenile Justice and Delinquency Prevention.
- ——. 2006. "Why Have Child Maltreatment and Child Victimization Declined?" Journal of Social Issues 62(4):685–716.
- ——. 2012. "Have Sexual and Physical Abuse Declined since the 1990s?" Durham: University of New Hampshire, Crimes against Children Research Center.
- Fox, James A. 2000. "Demographics and U.S. Homicide." In *The Crime Drop in America*, edited by Alfred Blumstein and Joel Wallman. New York: Cambridge University Press.
- Fujita, Shuryo, and Michael Maxfield. 2012. "Security and the Drop in Car Theft in the United States." In *The International Crime Drop: New Directions in Research*, edited by Jan van Dijk, Andromachi Tseloni, and Graham Farrell. Basingstoke, UK: Palgrave Macmillan.
- Greenspan, E., and A. N. Doob. 2011. "Crunch the Numbers: Crime Rates Are Going Down." *Globe and Mail*, February 22.
- Grove, Louise E., Graham Farrell, David P. Farrington, and Shane D. Johnson. 2012. Preventing Repeat Victimization: A Systematic Review. Stockholm: Swedish National Council for Crime Prevention.
- Guerette, Rob T., and Kate J. Bowers. 2009. "Assessing the Extent of Crime Displacement and Diffusion of Benefits: A Review of Situational Crime Prevention Evaluations." *Criminology* 47(4):1331–68.
- Hardison Walters, Jennifer, Andrew Moore, Marcus Berzofsky, and Lynn Langton. 2013. *Household Burglary*, 1994–2011. Report NCJ 241754. Washington, DC: Bureau of Justice Statistics.
- Home Office. 2013. Crime against Businesses: Headline Findings from the 2012 Commercial Victimisation Survey. London: Home Office.
- Houghton, George. 1992. Car Theft in England and Wales: The Home Office Car Theft Index. Crime Prevention Unit Paper 33. London: Home Office.
- Ignatans, Dainis, and Ken Pease. Forthcoming. "Distributive Justice and the Crime Drop." In *Routine Activities and the Criminal Act*, edited by Martin A. Andresen and Graham Farrell. New York: Palgrave Macmillan.
- Joyce, Theodore J. 2009. "Abortion and Crime: A Review." NBER Working paper no. 15098. Cambridge, MA: National Bureau of Economic Research.
- ——. 2011. "Abortion and Crime: A Review." In *Handbook on the Economics of Crime*, edited by B. L. Benson and P. R. Zimmerman. Cheltenham, UK: Elgar.
- Kahane, L. H., D. Paton, and R. Simmons. 2008. "The Abortion-Crime Link: Evidence from England and Wales." *Economica* 75:1–21.
- Kangaspunta, Kristiina, and Ineke Haen Marshall. 2012. "Trends in Violence against Women: Some Good News and Some Bad News." In *The International Crime Drop: New Directions in Research*, edited by Jan van Dijk, Andromachi Tseloni, and Graham Farrell. Basingstoke, UK: Palgrave Macmillan.

- Kelling, George L., and William H. Sousa. 2001. Do Police Matter? An Analysis of the Impact of New York City's Police Reforms. New York: Manhattan Institute.
- Killias, Martin, and Bruno Lanfranconi. 2012. "The Crime Drop Discourse—or the Illusion of Uniform Continental Trends: Switzerland as a Contrasting Case." In *The International Crime Drop: New Directions in Research*, edited by Jan van Dijk, Andromachi Tseloni, and Graham Farrell. Basingstoke, UK: Palgrave Macmillan.
- Klick, J., J. MacDonald, and T. Stratmann. 2012. "Mobile Phones and Crime Deterrence: An Underappreciated Link." Research paper no. 12-33. Philadelphia: University of Pennsylvania Law School, Institute for Law and Economics.
- Kriven, S., and E. Ziersch. 2007. "New Car Security and Shifting Vehicle Theft Patterns in Australia." *Security Journal* 20:111–22.
- LaFree, Gary. 1998. "Social Institutions and the Crime 'Bust' of the 1990s." Journal of Criminal Law and Criminology 88(4):1325–68.
- ——. 1999. "Declining Violent Crime Rates in the 1990s: Predicting Crime Booms and Busts." *Annual Review of Sociology* 25:145–68.
- Lauritsen, Janet L., and John H. Laub. 2007. "Understanding the Link between Victimization and Offending: New Reflections on an Old Idea." In Surveying Crime in the 21st Century, edited by M. Hough and Michael G. Maxfield. Monsey, NY: Criminal Justice Press.
- Laycock, Gloria. 2004. "The U.K. Car Theft Index: An Example of Government Leverage." In *Understanding and Preventing Car Theft*, edited by Michael G. Maxfield and Ronald V. Clarke. Crime Prevention Studies, vol. 17. Monsey, NY: Criminal Justice Press.
- Lester, David. 2012. "Suicide and Opportunity: Implications for the Rationality of Suicide." In *The Reasoning Criminologist*, edited by Nick Tilley and Graham Farrell. New York: Routledge.
- Levitt, Steven D. 2004. "Understanding Why Crime Fell in the 1990s: Four Factors That Explain the Decline and Six That Do Not." *Journal of Economic Perspectives* 18(1):163–90.
- Lin, Ming-Jen. 2009. "More Police, Less Crime: Evidence from U.S. State Data." *International Review of Law and Economics* 29:73–80.
- Lowe, L. 2014. "U.S. Smartphone Thefts Doubled Last Year: How to Protect your Phone." *Parade*, April 18. http://parade.condenast.com/281418/linz lowe/u-s-smartphone-thefts-doubled-last-year-how-to-protect-your-phone/.
- Martinez, Ramiro, and Kimberly B. Mehlman-Orozco. 2013. "Hispanic Immigration and Crime." In Oxford Handbook of Ethnicity, Crime, and Immigration, edited by Michael Tonry and Sandra Bucerius. Oxford: Oxford University Press.
- Matthews, Roger, Catherine Pease, and Ken Pease. 2001. "Repeated Bank Robbery: Themes and Variation." In *Repeat Victimization*, edited by Graham Farrell and Ken Pease. Monsey, NY: Criminal Justice Press.
- Mayhew, Pat. 2012. "The Case of Australia and New Zealand." In *The International Crime Drop: New Directions in Research*, edited by Jan van Dijk, An-

- dromachi Tseloni, and Graham Farrell. Basingstoke, UK: Palgrave Macmillan.
- Mayhew, Pat, and Victoria Harrington. 2001. *Mobile Phone Theft*. London: Home Office.
- Mielke, Howard W., and Sammy Zahran. 2012. "The Urban Rise and Fall of Air Lead (Pb) and the Latent Surge and Retreat of Societal Violence." *Environment International* 43:48–55.
- Mishra, Sandeep, and Martin Lalumiere. 2009. "Is the Crime Drop of the 1990s in Canada and the USA Associated with a General Decline in Risky and Health-Related Behavior?" *Social Science and Medicine* 68:39–48.
- Moffitt, Terrie E. 1993. "Adolescence-Limited and Life-Course Persistent Anti-social Behavior: A Developmental Taxonomy." Psychological Review 100(4):674–701.
- Morgan, Frank, and Joseph Clare. 2007. *Household Burglary Trends in Western Australia*. Perth: University of Western Australia, Crime Research Centre.
- Morgan, Nick. 2014. The Heroin Epidemic of the 1980s and 90s and Its Effect on Crime Trends—Then and Now. Home Office Research Study 79. London: Home Office.
- National Research Council. 2014. The Growth of Incarceration in the United States: Exploring Causes and Consequences. Washington, DC: National Academies Press.
- Nevin, Rick. 2000. "How Lead Exposure Relates to Temporal Changes in IQ, Violent Crime, and Unwed Pregnancy." Environmental Research Section 83: 1–22. DOI:10.1006/enrs.1999.4045.
- ——. 2007. "Understanding International Crime Trends: The Legacy of Preschool Lead Exposure." *Environmental Research* 104:315–36.
- Office of National Statistics. 2013. Crime in England and Wales, Year Ending December 2012. Newport, Wales: ONS.
- ——. 2014. Crime in England and Wales, Year Ending September 2013. Newport, Wales: ONS.
- Orrick, Erin A., and Alex R. Piquero. 2013. "Were Cell Phones Associated with Lower Crime in the 1990s and 2000s?" *Journal of Crime and Justice*. DOI:10.1080/0735648X.2013.864570.
- Ouimet, Marc. 2002. "Explaining the American and Canadian Crime 'Drop' in the 1990s." Canadian Journal of Criminology and Criminal Justice 44(1):33–50
- Owen, Natalie, and Christine Cooper. 2013. *The Start of a Criminal Career:* Does the Type of Debut Offence Predict Future Offending? London: Home Office.
- Pinker, Steven. 2011. The Better Angels of Our Nature: Why Violence Has Declined. New York: Viking.
- Piquero, Alex R., David Hawkins, Lila Kazemian, and David Petechuk. 2014. *Bulletin 2: Criminal Career Patterns*. Washington, DC: Office of Juvenile Justice and Delinquency Prevention.
- Rand, Michael R., James P. Lynch, and David Cantor. 1997. Criminal Victim-

- ization, 1973–93. Report NCJ-163069. Washington, DC: Bureau of Justice Statistics.
- Reyes, Jessica W. 2007. "Environmental Policy as Social Policy? The Impact of Childhood Lead Exposure on Crime." NBER Working Paper no. 13097. Cambridge, MA: National Bureau of Economic Research.
- ——. 2012. "Lead Exposure and Behavior: Effects on Antisocial and Risky Behavior among Children and Adolescents." Working paper (February). Amherst, MA: Amherst College.
- Roman, John, and Aaron Chalfin. 2007. *Is There an iCrime Wave?* Washington, DC: Urban Institute, Justice Policy Center.
- Rosenfeld, Richard. 2000. "Patterns in Adult Homicide: 1980–1995." In *The Crime Drop in America*, edited by Alfred Blumstein and Joel Wallman. New York: Cambridge University Press.
- ——. 2009. "Crime Is the Problem: Homicide, Acquisitive Crime, and Economic Conditions." *Journal of Quantitative Criminology* 25:287–306.
- ——. 2013. "Crime and Inflation in Cross-National Perspective." Paper presented to the Modern Law Review seminar, University of Sheffield.
- Rosenfeld, Richard, and Steven F. Messner. 2009. "The Crime Drop in Comparative Perspective: The Impact of the Economy and Imprisonment on American and European Burglary Rates." *British Journal of Sociology* 60:445–71
- Ross, Nick. 2013. Crime: How to Solve It—and Why So Much of What We're Told Is Wrong. London: Biteback. Kindle ed.
- Sampson, Robert J. 2006. "Open Doors Don't Invite Criminals." New York Times, March 11.
- ———. 2008. "Rethinking Crime and Immigration." Contexts 7(1):28–33.
- Spelman, William. 2000. "The Limited Importance of Prison Expansion." In *The Crime Drop in America*, edited by Alfred Blumstein and Joel Wallman. New York: Cambridge University Press.
- Stowell, Jacob I., Steven F. Messner, Kelly F. McGeever, and Lawrence E. Raffalovich. 2009. "Immigration and the Recent Violent Crime Drop in the United States: A Pooled, Cross-Sectional Time-Series Analysis of Metropolitan Areas." Criminology 47(3):889–929.
- Stretesky, Paul B., and Michael J. Lynch. 2001. "The Relationship between Lead Exposure and Homicide." *Archives of Pediatric Adolescent Medicine* 155: 579–82.
- ———. 2004. "The Relationship between Lead and Crime." Journal of Health and Social Behavior 45(2):214–29.
- Svensson, Robert. 2002. "Strategic Offences in the Criminal Career Context." British Journal of Criminology 42:395–411.
- Taylor, Joanne. 2004. Crime against Retail and Manufacturing Premises: Findings from the 2002 Commercial Victimisation Survey. London: Home Office.
- Thorpe, Katherine. 2007. "Multiple and Repeat Victimization." In *Crime in England and Wales*, 2006/07, supp. vol. 1, *Attitudes, Perceptions and Risks of Crime*, edited by K. Jansson, S. Budd, J. Lovbakke, S. Moley, and K. Thorpe. Home Office Statistical Bulletin 19/07. London: Home Office.

- Tilley, Nick. 2010. "Shoplifting." In *Handbook on Crime*, edited by Fiona Brookman, Mike Maguire, Harriet Pierpoint, and Trevor Bennett. Cullompton, Devon, UK: Willan.
- ——. 2012. "Crime Reduction: Responsibility, Regulation, and Research." Criminology and Public Policy 11(2):361–78.
- Tilley, Nick, Graham Farrell, and Ronald V. Clarke. 2014. "Target Suitability and the Crime Drop." In *The Criminal Act: The Role and Influence of Routine Activity Theory*, edited by Martin Andresen and Graham Farrell. London: Palgrave Macmillan.
- Truman, J. L., and M. Planty. 2012. *Criminal Victimization*, 2011. Washington, DC: US Department of Justice, Office of Justice Programs, Bureau of Justice Statistics.
- Tseloni, Andromachi, Graham Farrell, Nick Tilley, Louise Grove, Rebecca Thompson, and Laura Garius. 2012. "Towards a Comprehensive Research Plan on Opportunity Theory and the Crime Falls." In *The International Crime Drop: New Directions in Research*, edited by Jan van Dijk, Andromachi Tseloni, and Graham Farrell. Basingstoke, UK: Palgrave Macmillan.
- Tseloni, Andromachi, Rebecca Thompson, Louise E. Grove, Nick Tilley, and Graham Farrell. 2014. "The Effectiveness of Burglary Security Devices." Security Journal. DOI:10.1057/sj.2014.30.
- van Dijk, Jan J. M. 2006. "What Goes Up, Comes Down: Explaining the Falling Crime Rates." *Criminology in Europe—Newsletter of the European Society of Criminology* 5(3):3,17–18.
- 2013. "The International Crime Victims Survey 1988–2010: Latest Results and Prospects." Newsletter of the European Society of Criminology, April 12. http://www3.unil.ch/wpmu/icvs/category/uncategorized/.
- van Dijk, Jan J. M., R. Manchin, J. van Kesteren, S. Nevala, and G. Hideg. 2007. "The Burden of Crime in the EU." In *Research Report: A Comparative Analysis of the European Survey of Crime and Safety*. EU ICS, 2005. Brussels: Gallup Europe.
- van Dijk, Jan, and Andromachi Tseloni. 2012. "Global Overview: International Trends in Victimization and Recorded Crime." In *The International Crime Drop: New Directions in Research*, edited by Jan van Dijk, Andromachi Tseloni, and Graham Farrell. Basingstoke, UK: Palgrave Macmillan.
- van Ours, J. C., and B. Vollaard. 2013. "The Engine Immobilizer: A Nonstarter for Car Thieves." CESifo Working Paper: Public Choice no. 4092. Munich: University of Munich, Centre for Economic Studies and Ifo Institute.
- Vollaard, B. A., and J. C. van Ours. 2011. "Does Regulation of Built-in Security Reduce Crime? Evidence from a Natural Experiment." *Economic Journal* 121: 485–504.
- Webb, Barry. 2005. "Preventing Vehicle Crime." In *Handbook of Crime Prevention and Community Safety*, edited by Nick Tilley. Devon, UK: Willan.
- Weisburd, D., S. Bushway, C. Lum, and S.-M. Yang. 2004. "Trajectories of Crime at Places: A Longitudinal Study of Street Segments in the City of Seattle." Criminology 42(2):283–321.

- Zimring, Franklin E. 2006. "The Necessity and Value of Transnational Comparative Study: Some Preaching from a Recent Convert." *Criminology and Public Policy* 5(4):615–22.
- ——. 2007. *The Great American Crime Decline*. Cary, NC: Oxford University Press.
- ——. 2012. The City That Became Safe: New York's Lessons for Urban Crime and Its Control. London: Oxford University Press.