



UNIVERSITY OF LEEDS

This is a repository copy of *Cycling Chaos: Its Creation, Persistence and Loss of Stability in a Model of Nonlinear Magnetoconvection*.

White Rose Research Online URL for this paper:
<http://eprints.whiterose.ac.uk/74790/>

Article:

Ashwin, P and Rucklidge, AM (1998) Cycling Chaos: Its Creation, Persistence and Loss of Stability in a Model of Nonlinear Magnetoconvection. *Physica D: Nonlinear Phenomena*, 122 (1-4). pp. 134-154. ISSN 0167-2789

[https://doi.org/10.1016/S0167-2789\(98\)00174-2](https://doi.org/10.1016/S0167-2789(98)00174-2)

© 1998 Elsevier Science B.V. Licensed under the Creative Commons Attribution-NonCommercial-NoDerivatives 4.0 International
<http://creativecommons.org/licenses/by-nc-nd/4.0/>

Reuse

Unless indicated otherwise, fulltext items are protected by copyright with all rights reserved. The copyright exception in section 29 of the Copyright, Designs and Patents Act 1988 allows the making of a single copy solely for the purpose of non-commercial research or private study within the limits of fair dealing. The publisher or other rights-holder may allow further reproduction and re-use of this version - refer to the White Rose Research Online record for this item. Where records identify the publisher as the copyright holder, users can verify any specific terms of use on the publisher's website.

Takedown

If you consider content in White Rose Research Online to be in breach of UK law, please notify us by emailing eprints@whiterose.ac.uk including the URL of the record and the reason for the withdrawal request.



eprints@whiterose.ac.uk
<https://eprints.whiterose.ac.uk/>



White Rose Consortium ePrints Repository

<http://eprints.whiterose.ac.uk/>

This is an author produced version of a paper published in **Physica D: Nonlinear Phenomena**. This paper has been peer-reviewed but does not include final publisher proof-corrections or journal pagination.

White Rose Repository URL for this paper:
<http://eprints.whiterose.ac.uk/archive/00000985/>

Citation for the published paper

Ashwin, P. and Rucklidge, A.M. (1998) *Cycling chaos: its creation, persistence and loss of stability in a model of nonlinear magnetoconvection*. Physica D: Nonlinear Phenomena, 122 (1-4). pp. 134-154.

Citation for this paper

To refer to the repository paper, the following format may be used:

Ashwin, P. and Rucklidge, A.M. (1998) *Cycling chaos: its creation, persistence and loss of stability in a model of nonlinear magnetoconvection*.

Author manuscript available at: <http://eprints.whiterose.ac.uk/archive/00000985/>
[Accessed: date].

Published in final edited form as:

Ashwin, P. and Rucklidge, A.M. (1998) *Cycling chaos: its creation, persistence and loss of stability in a model of nonlinear magnetoconvection*. Physica D: Nonlinear Phenomena, 122 (1-4). pp. 134-154.

Cycling chaos: its creation, persistence and loss of stability in a model of nonlinear magnetoconvection

Peter Ashwin

*Department of Mathematical and Computing Sciences, University of Surrey,
Guildford GU2 5XH, UK*

and

A.M. Rucklidge

*Department of Applied Mathematics and Theoretical Physics, University of
Cambridge, Silver Street, Cambridge CB3 9EW, UK*

We examine a model system where attractors may consist of a heteroclinic cycle between chaotic sets; this ‘cycling chaos’ manifests itself as trajectories that spend increasingly long periods lingering near chaotic invariant sets interspersed with short transitions between neighbourhoods of these sets. Such behaviour is robust to perturbations that preserve the symmetry of the system; we examine bifurcations of this state.

We discuss a scenario where an attracting cycling chaotic state is created at a blowout bifurcation of a chaotic attractor in an invariant subspace. This differs from the standard scenario for the blowout bifurcation in that in our case, the blowout is neither subcritical nor supercritical. The robust cycling chaotic state can be followed to a point where it loses stability at a resonance bifurcation and creates a series of large period attractors.

The model we consider is a 9th order truncated ordinary differential equation (ODE) model of three-dimensional incompressible convection in a plane layer of conducting fluid subjected to a vertical magnetic field and a vertical temperature gradient. Symmetries of the model lead to the existence of invariant subspaces for the dynamics; in particular there are invariant subspaces that correspond to regimes of two-dimensional flows, with variation in the vertical but only one of the two horizontal directions. Stable two-dimensional chaotic flow can go unstable to three-dimensional flow via the cross-roll instability. We show how the bifurcations mentioned above can be located by examination of various transverse Liapunov exponents. We also consider a reduction of the ODE to a map and demonstrate that the same behaviour can be found in the corresponding map. This allows us to describe and predict a number of observed transitions in these models. The dynamics we describe is new but nonetheless robust, and so should occur in other applications.

Key words: 05.45+b 47.20.Ky 47.65
Heteroclinic cycle, symmetry, chaotic dynamics,
magnetoconvection.

1 Introduction

There has been a lot of recent interest in the chaotic dynamics of nonlinear systems that possess invariant subspaces; a number of quite subtle dynamical effects come to light in examining the interaction of attractors with the invariant subspaces. This is especially important in interpreting and predicting dynamics of simulations and experiments where the presence of discrete spatial symmetries implies the existence of invariant subspaces.

A fundamental bifurcation in such a setting is the blowout bifurcation [16] where a chaotic attractor within an invariant subspace loses stability to perturbations transverse to the invariant subspace. At such a bifurcation point, there may or may not be a bifurcation to a nearby ‘branch’ of chaotic attractors.

In contrast with this, the presence of invariant subspaces can lead to the existence of what have been called robust heteroclinic cycles [11] between equilibria, that is, heteroclinic cycles that are persistent under small perturbations that preserve the symmetry. These cycles may or may not be attracting [13]. Recently it has been recognised that cycles to more complicated invariant sets can also occur robustly in symmetric systems, in particular to chaotic invariant sets; this behaviour was named ‘cycling chaos’ in a recent paper by Dellnitz *et al.* [9] and has been further investigated by Field [10] and Ashwin [2].

In this paper we find there is a connection between these dynamical properties; we show a scenario where a blowout bifurcation creates an attracting ‘cycling chaotic’ state in a bifurcation that is analogous to a saddle-node homoclinic bifurcation with equilibria replaced by chaotic invariant sets. We also investigate how the attracting cycling chaotic state that is created in the blowout bifurcation loses stability at a resonance of Liapunov exponents. (A *resonance bifurcation* in its simplest form occurs when a homoclinic cycle to an equilibrium loses attractiveness; in many problems, this occurs when the real parts of eigenvalues of the linearisation become equal in magnitude [7].) In spite of the system being neither a skew product nor being a homoclinic cycle to a chaotic set as in [2] we see similar behaviour and can predict the loss of stability by looking at a rational combination of Liapunov exponents.

We find this scenario of a blowout bifurcation to cycling chaos is a mech-

anism for transition from stable two-dimensional to fully three-dimensional magnetoconvection. The model we study is a Galerkin truncation for magnetoconvection in a region with square plan, subject to periodic boundary conditions on vertical boundaries and idealised boundary conditions on horizontal boundaries. Phenomenologically speaking we see a change from a chaotically varying two-dimensional flow (with trivial dependence on the third coordinate, and which comes arbitrarily close to a trivial conduction state) to an attracting state where trajectories spend increasingly long times near one of two symmetrically related two-dimensional flows interspersed with short transients. We explain and investigate this transition in terms of a blowout bifurcation of a chaotic attractor in an invariant subspace.

In the paper of Ott and Sommerer [16] that coined the phrase ‘blowout bifurcation’, two scenarios are identified. Either the blowout was *supercritical* in which case it leads to an *on-off intermittent* state [17], or it is *subcritical* and there is no nearby attractor after the bifurcation. We find an additional robust possibility for bifurcation at blowout.

Near this transition the three-dimensional flow patterns show characteristics of intermittent cycling between two symmetrically related ‘laminar’ states corresponding to two-dimensional flows, but the time spent near the laminar state is, on average, infinite. This suggests that the blowout is supercritical, but in a weaker sense which we make precise. Namely, we say a blowout is *set supercritical* if there is a branch of chaotic attractors after the blowout whose limit contains the attractor in the invariant subspaces before the blowout. In particular there may be other invariant sets contained in this limit and so any natural measures on the bifurcating branch of attractors (if they exist) need not limit to the natural measure of the system on the invariant subspace.

We also show that the attractors corresponding to two-dimensional flows are not Liapunov stable, but are Milnor attractors near the transition to three dimensions, and so in particular we expect the presence of noise to destabilise two-dimensional attractors near blowout by a *bubbling* type of mechanism [4].

We find in our example that the state of cycling chaos is attracting once it has been created: trajectories cycle between neighbourhoods of the chaotic sets within the invariant subspaces, and the time between switches from one neighbourhood to the next increases geometrically as trajectories get closer and closer to the invariant subspaces. By estimating the rate of increase of switching times, we are able to show that cycling chaos ceases to be attracting in a resonance bifurcation. One remarkable aspect of this study is that we are able to predict the parameter values at which the blowout bifurcation and the resonance occur, requiring only a single numerical average over the chaotic set within the invariant subspace.

Our approach to this problem is a combination of careful numerical simulations and analysis of problems with the symmetry of the model to gain insight into the dynamics. By reducing to an approximate map, we can perform fast and accurate long-time simulations and hence get a fuller picture of the dynamics and bifurcations that determine the behaviour in this model.

The paper is organised as follows: in section 2 we introduce the ODE model for magnetoconvection, discuss its symmetries and corresponding invariant subspaces. We also summarise what is known about the dynamics of the ODE model. This is followed by a description of the creation, persistence and loss of stability of the cycling chaos on varying a parameter in numerical simulations in Section 3. Section 4 shows how one can, under certain assumptions, derive a map model of the dynamics of the ODE that has the same dynamical behaviour. Section 5 is a theoretical analysis of the blowout bifurcation that creates the cycling chaotic attractor and is followed in Section 6 by a theoretical analysis of its loss of stability. Finally, Section 7 discusses some of the implications of this work on the chaotic dynamics of symmetric systems.

2 An ODE model for magnetoconvection

The model we study is an ODE on \mathbf{R}^9 described by the following equations

$$\begin{aligned}
\dot{x}_0 &= \mu x_0 + x_0 \theta - x_2 x_1 - \beta y_0^2 x_0, \\
\dot{x}_1 &= -\nu x_1 + x_0 x_2, \\
\dot{x}_2 &= -\sigma x_2 - \sigma Q a + \gamma x_0 x_1, \\
\dot{y}_0 &= \mu y_0 + y_0 \theta - y_2 y_1 - \beta x_0^2 y_0, \\
\dot{y}_1 &= -\nu y_1 + y_0 y_2, \\
\dot{y}_2 &= -\sigma y_2 - \sigma Q b + \gamma y_0 y_1, \\
\dot{a} &= \zeta(x_2 - a), \\
\dot{b} &= \zeta(y_2 - b), \\
\dot{\theta} &= -\theta - x_0^2 - y_0^2.
\end{aligned} \tag{1}$$

These ODEs have been derived as an asymptotic limit of a model of three-dimensional incompressible convection in a plane layer, with an imposed vertical magnetic field; for further details and details of its derivation, see [14,19,20]. In the context of this model, x_0 and y_0 represent the amplitudes of convective rolls with their axes aligned in the Y and X (horizontal) directions respectively, x_1 and y_1 represent modes that cause the rolls to tilt, and x_2 and y_2 represent shear across the layer in the X and Y directions. The modes a and b represent the horizontal component of the magnetic field in the X and Y directions, and θ represents the horizontally averaged temperature.

The model has five primary parameters: μ is proportional to the imposed temperature difference across the layer, with $\mu = 0$ at the initial bifurcation to convection; β is related to the horizontal spatial periodicity length, but is an arbitrary small parameter in the model of [14,19]; σ and ζ are dimensionless viscous and magnetic diffusion coefficients; and Q is proportional to the square of the imposed magnetic field. Note that σ , ζ and Q are scaled by factors of 4, 4 and π^2 from their usage in [14,19,20]. Two secondary parameters that we use are $\gamma = 3(1+4\sigma)/16\sigma$ and $\nu = (9\sigma/(1+4\sigma)) - \mu$. In the parameter regime of interest, all parameters are non-negative.

2.1 Symmetries of the model

Consider $\mathbf{D}_4 \dot{+} T^2$ acting on the plane with unit cell $[0, 2\pi)^2$ in the usual way, with the torus T^2 acting by translations on the plane, and \mathbf{D}_4 by reflections in the axes and rotation through $\pi/2$. We define the following group elements

$$\begin{aligned}
\kappa_x: & \text{ reflection through } X = 0 & (X, Y) & \mapsto (-X, Y), \\
\kappa'_x: & \text{ reflection through } X = \pi/2 & (X, Y) & \mapsto (\pi - X, Y), \\
\kappa_y: & \text{ reflection through } Y = 0 & (X, Y) & \mapsto (X, -Y), \\
\kappa'_y: & \text{ reflection through } Y = \pi/2 & (X, Y) & \mapsto (X, \pi - Y), \\
\rho: & \pi/2 \text{ rotation about } (X, Y) = (\pi, \pi) & (X, Y) & \mapsto (2\pi - Y, X), \\
\tau_{(\xi, \eta)}: & \text{ translation} & (X, Y) & \mapsto (X + \xi, Y + \eta).
\end{aligned} \tag{2}$$

Note that ρ , $\tau_{(\xi, \eta)}$ and any reflection κ can be used to generate the group $\mathbf{D}_4 \dot{+} T^2$.

We consider the subgroup

$$G = \langle \kappa_x, \kappa'_x, \kappa_y, \kappa'_y, \rho \rangle. \tag{3}$$

Since G contains the subgroup $(\mathbf{Z}_2)^2$, generated by $\kappa_x \kappa'_x$ and $\kappa_y \kappa'_y$, of translations T^2 , it follows that G is isomorphic to a semidirect product $\mathbf{D}_4 \dot{+} (\mathbf{Z}_2)^2$ ($|G| = 32$). The ODE (1) is equivariant under the group G of symmetries acting on \mathbf{R}^9 by

$$\begin{aligned}
\kappa_x(x_0, x_1, x_2, y_0, y_1, y_2, a, b, \theta) &= (x_0, -x_1, -x_2, y_0, y_1, y_2, -a, b, \theta), \\
\kappa'_x(x_0, x_1, x_2, y_0, y_1, y_2, a, b, \theta) &= (-x_0, x_1, -x_2, y_0, y_1, y_2, -a, b, \theta), \\
\rho(x_0, x_1, x_2, y_0, y_1, y_2, a, b, \theta) &= (y_0, -y_1, -y_2, x_0, x_1, x_2, -b, a, \theta).
\end{aligned} \tag{4}$$

Table 1

Selected fixed point subspaces S of the action of G on \mathbf{R}^9 together with name, representative point and dimension of S . There are others (e.g. $(0, x, 0, 0, 0, 0, 0, 0, t)$) but these are not important for the dynamics we discuss here.

S	Name	Representative point	$\dim S$
F	Full symmetry	$(0, 0, 0, 0, 0, 0, 0, 0, t)$	1
R_x	x -rolls	$(x, 0, 0, 0, 0, 0, 0, 0, t)$	2
R_y	y -rolls	$(0, 0, 0, x, 0, 0, 0, 0, t)$	2
D_+	+ diagonal	$(x, 0, 0, x, 0, 0, 0, 0, t)$	2
D_-	− diagonal	$(x, 0, 0, -x, 0, 0, 0, 0, t)$	2
R_{xy}	Mixed modes	$(x, 0, 0, y, 0, 0, 0, 0, t)$	3
P_x	x -rolls + shear	$(x, y, z, 0, 0, 0, a, 0, t)$	5
P_y	y -rolls + shear	$(0, 0, 0, x, y, z, 0, a, t)$	5
Q_x	x -rolls + shear + crossrolls	$(x, y, z, w, 0, 0, a, 0, t)$	6
Q_y	y -rolls + shear + crossrolls	$(w, 0, 0, x, y, z, 0, a, t)$	6
T	No symmetry	$(u, v, w, x, y, z, a, b, t)$	9

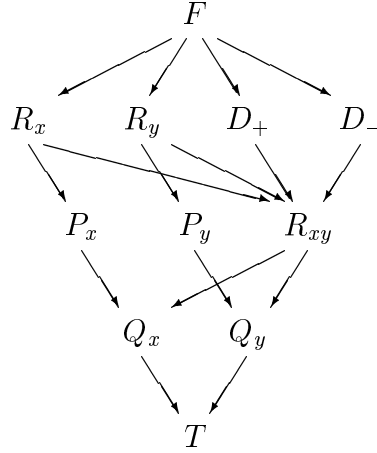


Fig. 1. A portion of the isotropy lattice for the action of G on \mathbf{R}^9 under which (1) is equivariant. We have shown fixed point subspaces of some conjugate subgroups separately for clarity. The isotropies of P_x and P_y are the smallest isotropies that physically involve only two-dimensional effects.

This action gives rise to a number of isotropy types, shown in Table 1. Figure 1 gives a partial isotropy lattice for this group action. Dynamics in F always decays to the trivial equilibrium point, corresponding to the absence of convection. We refer to dynamics in P_x and P_y as two-dimensional, since these correspond to two-dimensional convection in the original problem (though $\dim P_x$ is 5). Dynamics in R_x and R_y corresponds to mirror symmetric two-dimensional rolls with their axes aligned along the Y and X directions; we

refer to equilibrium points in these subspaces as x -rolls and y -rolls respectively. In P_x and P_y , convection is two-dimensional but not mirror symmetric, and is referred to as tilted rolls. Dynamics in Q_x and Q_y corresponds to three-dimensional convection that is still invariant under one mirror reflection (tilted rolls with a cross-roll component). Otherwise we say the dynamics is fully three dimensional.

In a slight break from convention we say the fixed point subspaces S as having isotropy subgroup $\text{Iso}(S)$ rather than considering the isotropy subgroups as the fundamental objects.

2.2 Summary of known dynamics of the model

There has been a great deal of work already on analysing the dynamics of some special cases of the model (1). Rucklidge and Matthews [20] considered two-dimensional convection (that is, restricted to P_x) and conducted a detailed survey of the resulting PDEs and the fifth-order set of ODEs, focussing on two parameter regimes: first the nonmagnetic case (with $Q = 0$, and μ and σ varying) and then the magnetic case (with $\sigma = 0.125$ and $\zeta = 0.05$, with μ and Q varying). For small but non-zero values of Q (for example, $Q = 1/\pi^2$), the typical pattern of behaviour that they found was: the rolls created in the initial convective instability at $\mu = 0$ lose stability to tilted rolls at $\mu = 0.04324$, which in turn undergo a Hopf bifurcation at $\mu = 0.13696$. There is then a complicated sequence of global bifurcations involving the collision of periodic orbits with the trivial and roll equilibrium points. Amongst these numerous bifurcations, there is a parameter interval ($0.16544 \leq \mu \leq 0.16566$) with Lorenz-like chaotic dynamics. A detailed comparison with simulations of the PDEs for two-dimensional incompressible magnetoconvection confirmed the qualitative similarity between the dynamics of the PDEs and of the ODEs.

This approach was extended to three-dimensional convection [14] and magnetoconvection [19]. With the parameters fixed at $Q = 1/\pi^2$, $\sigma = 0.125$, $\zeta = 0.05$ and $\beta = 0.5$, Rucklidge and Matthews [19] found that as μ is increased, there is an instability from two-dimensional tilted rolls in P_x to three-dimensional convection in Q_x at $\mu = 0.06305$, before the Hopf bifurcation in P_x . The three-dimensional steady solutions undergo a Hopf bifurcation at $\mu = 0.07807$. The resulting periodic orbit, which is contained in Q_x , undergoes a series of period-doubling bifurcations leading to chaos, but by $\mu = 0.09$, all that remains is an attracting structurally stable heteroclinic cycle connecting four equilibrium points (in R_x , P_x , R_y and P_y). This cycle ceases to be attracting at $\mu = 0.09514$ (computed using a method adopted from [13]). The value of μ at which the heteroclinic cycle ceases to be attracting increases with β , and for $\beta \geq 1.2$, the Hopf bifurcation from tilted rolls occurs in P_x before the heteroclinic cycle

loses stability, suggesting that there will be an attracting heteroclinic cycle connecting two roll equilibrium points in R_x and R_y and two periodic orbits in P_x and P_y . Numerical evidence in both the ODE model and in the PDEs for compressible convection indicates that this is indeed the case [14]. Since the periodic orbit in P_x is known to become chaotic for higher μ , Matthews *et al.* [14] speculated that there might be an attracting heteroclinic cycle connecting the chaotic sets in P_x and P_y .

In this paper, we address issues raised by this earlier work: if there is a heteroclinic cycle connecting chaotic sets in these ODEs, how is it created, exactly in what way are the connections structurally stable, and how can its asymptotic stability be computed? We choose $\mu = 0.1655$ (with the other parameters as in [20]) so that the dynamics within P_x is chaotic, and vary β , which does not alter the dynamics in P_x but does affect how the chaotic set within P_x responds to perturbations outside that subspace. We discuss only the dynamics of the ODEs, not the PDEs, but note that in the earlier studies, the ODEs have modelled the behaviour of the PDEs remarkably well.

3 Numerical simulations of the ODEs

We present numerical simulations of the ODEs that demonstrate two aspects of cycling chaos that we seek to explain: how cycling chaos can be created in a blowout bifurcation, and how cycling chaos can cease to be attracting.

We concentrate on parameter values that are known to have Lorenz-like chaotic dynamics within P_x and P_y :

$$\mu = 0.1655, \quad Q = 1/\pi^2, \quad \sigma = 0.125 \quad \text{and} \quad \zeta = 0.05 \quad (5)$$

(and hence $\nu = 0.5845$ and $\gamma = 2.25$), although we note that qualitatively similar attractors are found for a large proportion of nearby parameter values. These parameter values correspond to those in Figures 15(c) and 20(a) in [20]. The numerical method used was a Bulirsch–Stoer adaptive integrator [18], with a tolerance for the relative error set to 10^{-12} for each step.

We use the parameter β as a normal parameter (see [5]) for the dynamics in P_x and P_y ; that is, it controls instabilities transverse to P_x and P_y in the directions Q_x and Q_y without altering the dynamics inside P_x or P_y .

3.1 Cycling chaos

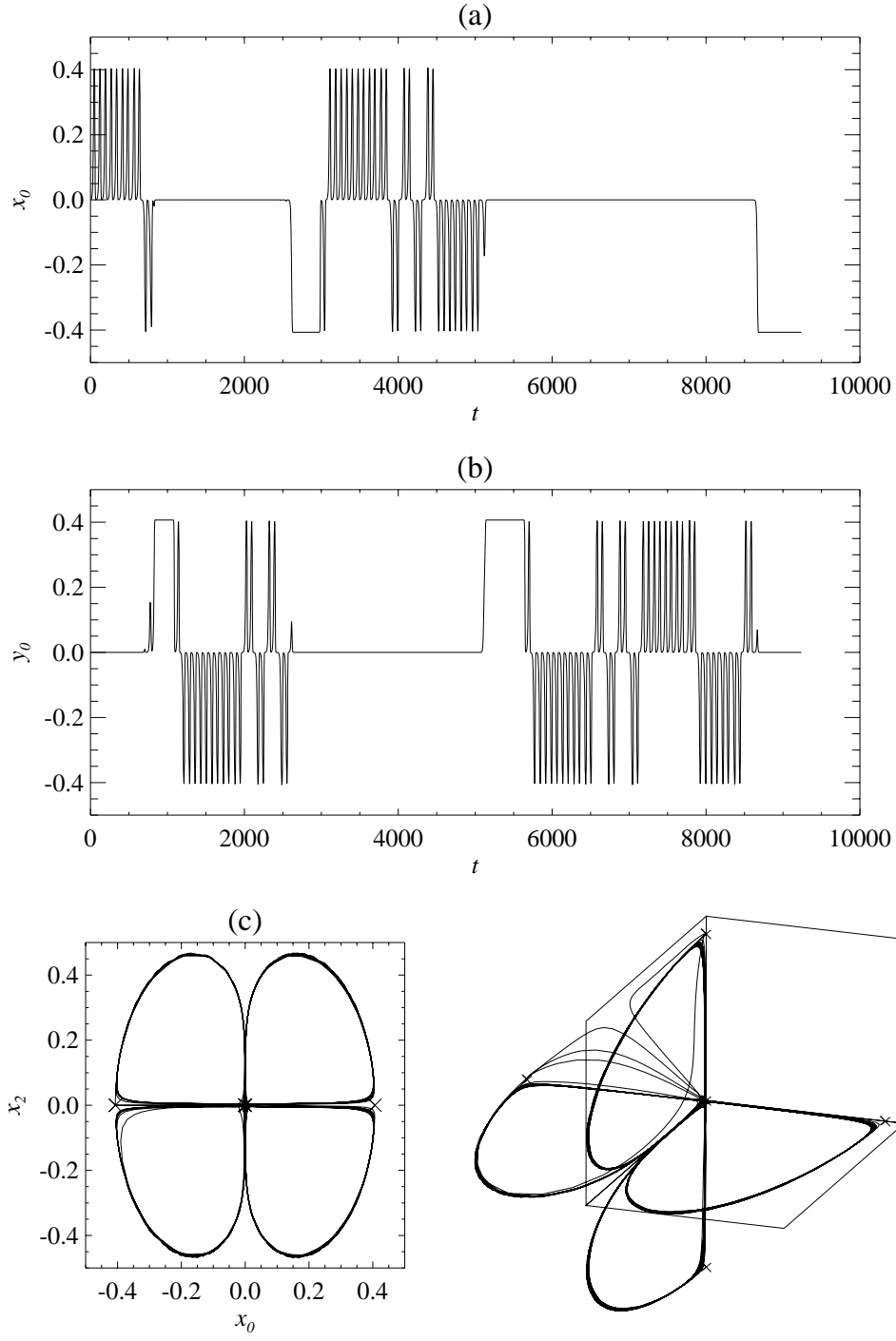


Fig. 2. Numerical solutions of the model ODEs with $\mu = 0.1655$, $Q = 1/\pi^2$, $\sigma = 0.125$, $\zeta = 0.05$ and $\beta = 2.0$. (a) x_0 against time; (b) y_0 against time; (c) x_0 against x_2 ; (d) x_0 , y_0 and $|x_2| + |y_2|$ in perspective. The crosses in (c) and (d) represent the x -roll, y -roll and trivial equilibrium points in R_x , R_y and F . Note that the chaotic attractor is close to a heteroclinic cycle that connects the x -rolls, the y -rolls and the trivial fixed point.

In Figure 2 we show a typical example of timeseries when there is attracting cycling chaos (with $\beta = 2.0$). The system starts with x_0 oscillating chaotically while y_0 is quiescent, switches to a state where y_0 oscillates chaotically while x_0 is quiescent, and so on. A more careful examination reveals that after a switch the trajectory remains close to a fixed point in R_x or R_y for an increasing length of time. Physically, this corresponds to chaotic two-dimensional convection that switches between rolls aligned in the X and Y directions. Figure 2(c) shows the chaotic trajectories projected onto the (x_0, x_2) plane, while (d) illustrates switching between P_x (the ‘horizontal’ plane) and P_y (the ‘vertical’ plane).

Note how the chaotic behaviour in Figure 2(a) and (b) repeats: trajectories spend longer and longer near the unstable manifolds of the x -roll and y -roll equilibrium points and take longer and longer between each switch. This is illustrated further in Figure 3, which shows intersections of a trajectory with the Poincaré surface $|x_2| + |y_2| = 0.01$ close to the trivial solution. There are two phases evident in the cycle: the order one chaotic behaviour of x_0 near P_x (while y_0 grows exponentially), and the exponential growth of $|x_0|$ as the trajectory moves away from P_y (while y_0 behaves chaotically). The time between switches increases monotonically and the rate of increase varies with β , the normal parameter. In these numerical simulations, the switching time saturates when certain components of the solution come close to the machine accuracy of the computations (about 10^{-323} for double precision).

We argue that this is evidence for attracting cycling chaos: trajectories approach a structurally stable heteroclinic cycle between chaotic sets. In Figure 4 we show a schematic picture of the heteroclinic cycle. We recall that the fixed point spaces R_x and R_y are 2 dimensional, R_{xy} is 3 dimensional, P_x and P_y are 5 dimensional and Q_x and Q_y are 6 dimensional invariant subspaces in the 9 dimensional phase space. The system starts near the x -roll equilibrium point in R_x , which is unstable to shear (x_2); the parameters are such that the unstable manifold of x -rolls comes close to the trivial solution and returns to a neighbourhood of x -rolls. This global near-connection within P_x is the source of the chaotic behaviour. We refer to the chaotic sets in P_x and P_y as A_x and A_y respectively; these contain the relevant roll equilibrium points and they both contain the trivial solution, so there are structurally stable connections from the trivial solution to the roll equilibrium points and from those to A_x and A_y . Within Q_x , A_x is unstable to cross-rolls (y_0) since the trivial solution is equally unstable in the x_0 and y_0 directions. Eventually y_0 grows large enough that there is a switch to the y -roll equilibrium point in R_y , at which point y_2 starts to grow. Thus the cycle connects invariant sets in the following fixed point subspaces:

$$\dots \rightarrow R_x \rightarrow P_x \rightarrow Q_x \rightarrow R_y \rightarrow P_y \rightarrow Q_y \rightarrow \dots \quad (6)$$

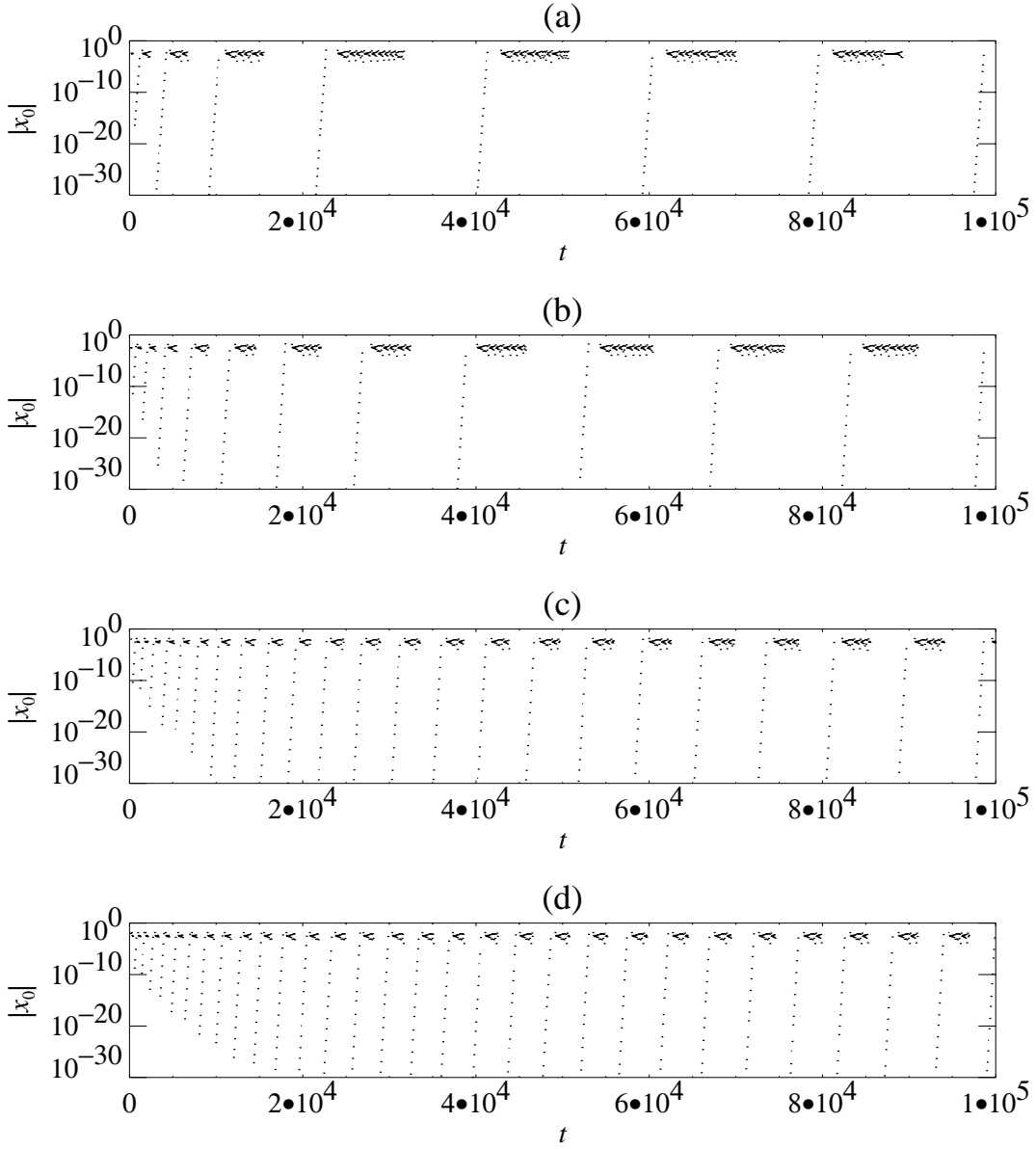


Fig. 3. Numerical solutions of the model ODEs: cycling chaos with (a) $\beta = 2.00$, (b) $\beta = 1.80$, (c) $\beta = 1.65$ and (d) $\beta = 1.63$, showing the values of $|x_0|$ at which the trajectory intersects the surface defined by $|x_2| + |y_2| = 0.01$. The rising exponential growth phases correspond to the system switching from chaos in P_y to chaos in P_x . The time between switches increases as the system approaches the attracting cycling chaos, but the rate of increase depends on β .

between the equilibrium points in R_x and R_y , and A_x and A_y within P_x and P_y , with the structurally stable connections needed to complete the cycle from A_x and A_y to the y -roll and x -roll equilibrium points lying within Q_x and Q_y .

Note that our scenario is certainly a simplification of the full set of heteroclinic connections; there are other fixed points contained in the closure of the

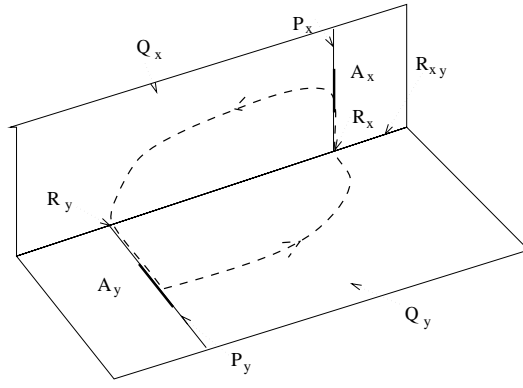


Fig. 4. A schematic illustration of the location of the robust cycle relative to the invariant subspaces forced by symmetry. The cycle is between the chaotic invariant sets A_x and A_y (within P_x and P_y) and two fixed points contained in R_x and R_y . The cycle is robust to G -equivariant perturbations that fix the dynamics in P_x and P_y . The intersection of P_x and P_y at the trivial solution is not shown, although A_x and A_y do in fact intersect there.

smallest attracting invariant set, in particular the origin is contained within the cycle.

3.2 Blowout

We turn now to the question of how the cycling chaos is created. With $\beta = 3.5$ we find attracting two-dimensional chaos (Figure 5a, b), which loses stability around $\beta = 3.47$ (c) in a blowout bifurcation, and for $\beta = 3.40$ (d), there is exponential growth away from P_x into Q_x . Within Q_x , the y -roll equilibrium points are sinks, establishing the structurally stable connection from the chaos in P_x to the equilibrium point in R_y , and hence the creation of cycling chaos.

3.3 Resonance

As illustrated in Figures 3, as β decreases towards 1.63, trajectories spend progressively longer in each visit to P_x and P_y before switching to the conjugate chaotic invariant set. Eventually, trajectories come arbitrarily close to the invariant subspaces P_x and P_y (limited only by machine accuracy in the numerical simulations). Figure 6 shows how the time intervals between switches between A_x and A_y increases as the system approaches this heteroclinic cycle, and how the rate of approach to the heteroclinic cycle decreases as β approaches 1.62. The intervals between switches grow by a factor of about 1.4, 1.2 and 1.1 per switch for $\beta = 2.00$, $\beta = 1.80$ and $\beta = 1.65$ respectively, and 1.03 and 1.02 for $\beta = 1.64$ and 1.63. By $\beta \approx 1.62$, the heteroclinic cycle is no longer attracting, and for $\beta = 1.61$ and 1.60, the system settles down to

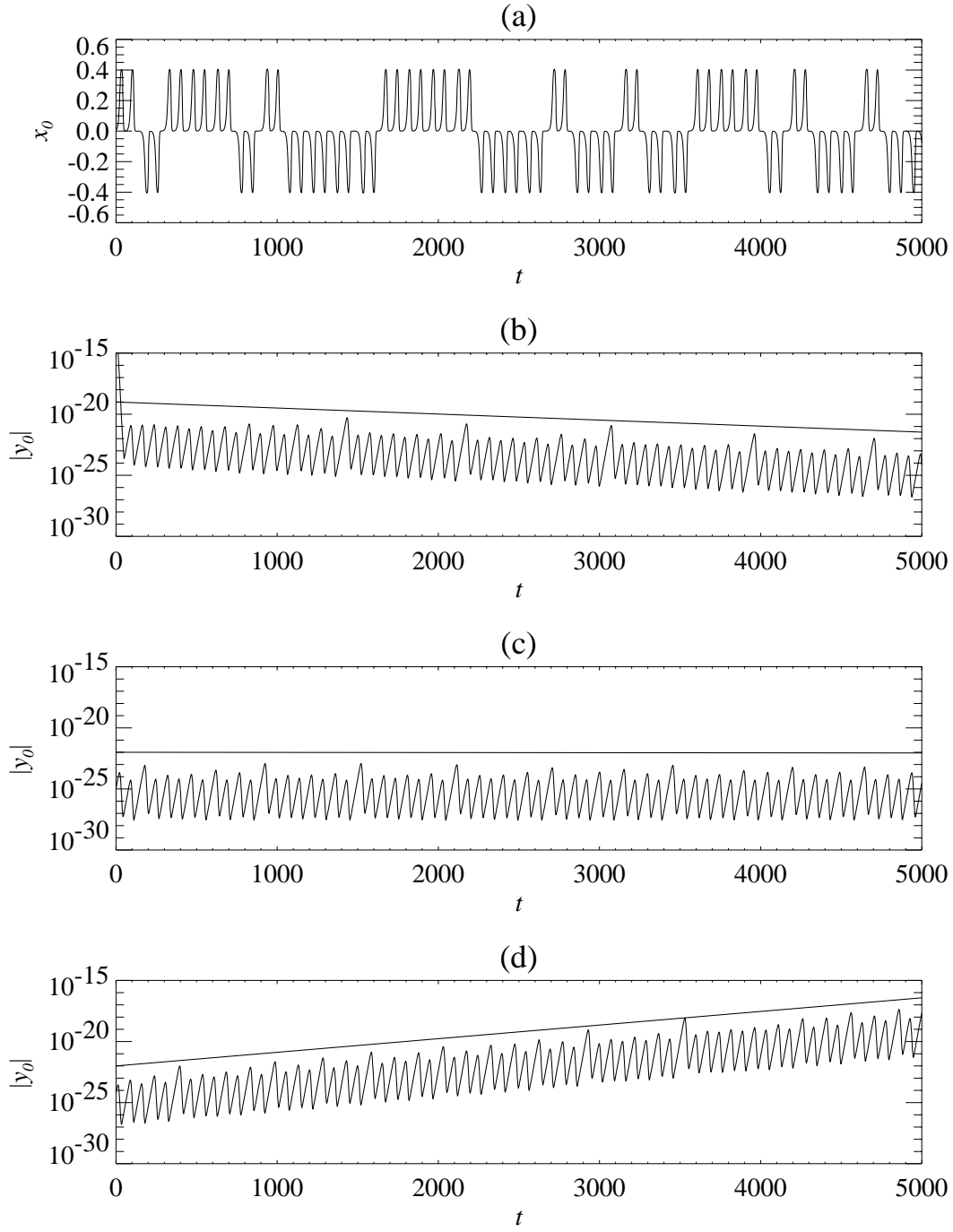


Fig. 5. Numerical solutions of the model ODEs. The top panel (a) shows the chaotic time dependence of x_0 , independent of β , and the lower three panels show the blowout bifurcation: (b) $\beta = 3.50$, before the blowout bifurcation (solutions decay to two-dimensional chaos); (c) $\beta = 3.47$ near the blowout bifurcation; and (d) $\beta = 3.40$ after the blowout bifurcation (solutions grow to cycling chaos). The straight lines show the average growth or decay rates predicted by the Liapunov exponents calculated using (27).

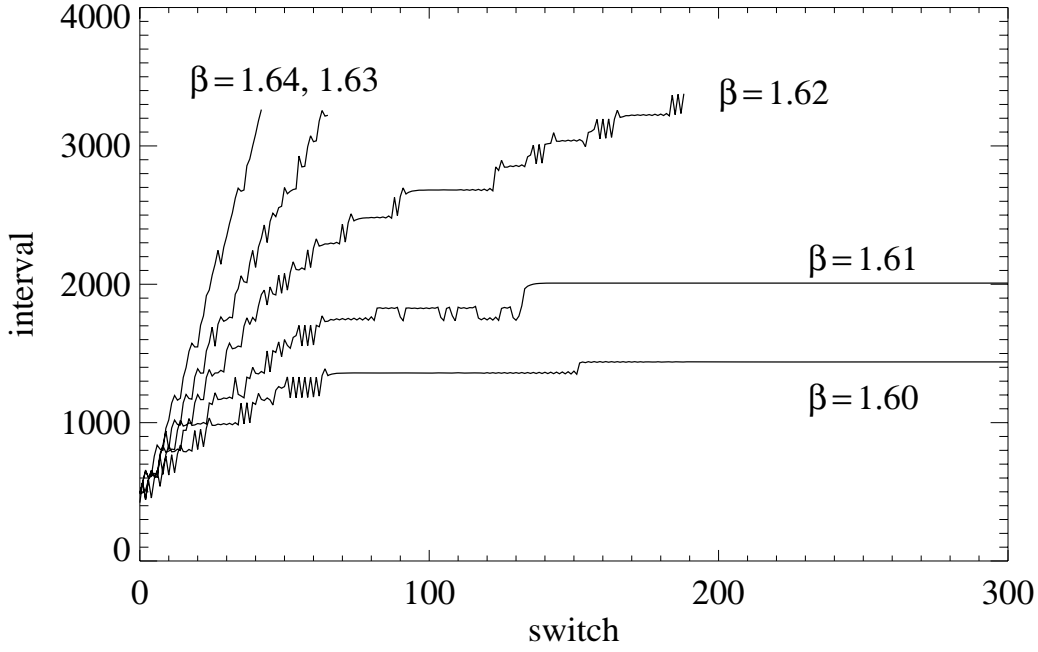


Fig. 6. Time intervals between switches between P_x and P_y with β in the range 1.60–1.64. The intervals between switches increase by a factor of about 1.03 and 1.02 per switch for $\beta = 1.64$ and 1.63 respectively. The switching times stop increasing once the values of variables become so small that the cubic terms in the ODEs cannot be represented accurately with double-precision numbers (and calculations were terminated once any variable went below 10^{-100}). For $\beta = 1.61$ and 1.60, the system approaches a periodic orbit and the intervals between switches goes to a constant (though in the case of $\beta = 1.61$, the periodic orbit is only achieved after 1500 switches).

periodic behaviour that is bounded away from P_x and P_y , though the periodic orbits are actually quite close to these invariant subspaces. For these calculations, we imposed a cut-off of 10^{-100} : the calculation ceased once any variable became smaller than this.

In the next section, we derive a map that allows us to compute longer trajectories more accurately, and we demonstrate cycling chaos, its creation in a blowout bifurcation and its loss of attractiveness using this map. We analyse the blowout bifurcation in section 5, and argue in section 6 that the cycling chaos created in that bifurcation ceases to be attractive at a resonance.

4 Reduction to a map

In this section, we discuss a map that models the behaviour of the ODEs in the parameter regime described above, and that helps clarify what happens near blowout bifurcation and the resonance of the cycling chaos. In particular, an examination of the map enables us to determine which combination of eigenvalues and Liapunov exponents determines the stability of cycling chaos in the ODEs.

4.1 Derivation

We rely on a map derived for the two-dimensional dynamics by breaking up the flow into pieces near and between equilibrium points [20]. Within the P_x subspace, the leading stable eigendirection of the origin (that is, the eigendirection with negative eigenvalue closest to zero) is in the (x_2, a) plane, and the unstable direction of the origin is along the x_0 axis. All trajectories leaving the origin in that direction follow the structurally stable connection within R_x to one or other of the x -roll equilibrium points. The one-dimensional unstable manifold of x -rolls lies within P_x , and the chaotic attractor is associated with a global bifurcation at which that unstable manifold collides with the origin. Near this global bifurcation, the dynamics within P_x is modelled by an augmented Lorenz map:

$$(x_0, x_2 = \pm 1) \mapsto (\text{sgn}(x_0)(-\kappa + C_1|x_0|^{\delta_1}), -x_2) \quad (7)$$

defined as a map from the surface of section $|x_2| = h$ to itself. Details of the derivation are given in [20], but briefly, κ is a parameter related to μ in the ODEs, with $\kappa = 0$ at the global bifurcation; h is a small positive constant that we scale to one; $\text{sgn}(x) = +1$ if $x > 0$ and -1 if $x < 0$; δ_1 depends on the ratio of various stable and unstable eigenvalues at the origin and the x -roll equilibrium points (with $0 < \delta_1 < 1$); and C_1 is a (negative) constant.

It is a straightforward matter to include the effect of a small perturbation in the y_0 and y_2 directions. Near the P_x subspace, y_0 and y_2 will grow linearly at a rate that depends on x_0 . This means that we get a mapping of the form

$$(x_0, x_2 = \pm 1, y_0, y_2) \mapsto (\text{sgn}(x_0)(-\kappa + C_1|x_0|^{\delta_1}), -x_2, C_2 y_0 |x_0|^{\delta_2}, C_3 y_2 |x_0|^{\delta_3}), \quad (8)$$

where C_2 and C_3 are constants and the exponents δ_2 and δ_3 again depend on ratios of eigenvalues, with $\delta_2 < 0$ and $\delta_3 > 0$. The exponent δ_2 is negative

since a small value of x_0 implies that the trajectory spends longer near the origin, so y_0 has a longer time to grow. Similarly, near P_y we get the mapping

$$(x_0, x_2, y_0, y_2 = \pm 1) \mapsto (C_2 x_0 |y_0|^{\delta_2}, C_3 x_2 |y_0|^{\delta_3}, \text{sgn}(y_0)(-\kappa + C_1 |y_0|^{\delta_1}), -y_2), \quad (9)$$

as long as x_0 is much smaller than y_0 .

These maps are valid provided that the trajectory remains close to the P_x or P_y subspaces. We model the switch from behaviour near P_x to near P_y by assuming that (8) holds provided that $|x_0| > |y_0|$; otherwise, the trajectory leaves the neighbourhood of the origin along the y_0 -axis, visits a y -roll equilibrium point and returns to the surface of section $|y_2| = 1$ near the origin:

$$(x_0, x_2 = \pm 1, y_0, y_2) \mapsto (C_4 x_0 |y_2|^{\delta_4} |y_0|^{\delta_2}, \pm C_5 |y_2|^{\delta_5} |y_0|^{\delta_3}, \text{sgn}(y_0)(-\kappa + C_6 |y_2|^{\delta_6} |y_0|^{\delta_1}), \text{sgn}(y_2)), \quad (10)$$

where, as above, C_4 , C_5 and C_6 are constants and δ_4 , δ_5 and δ_6 are ratios of eigenvalues. Similarly, (9) holds if $|x_0| < |y_0|$; otherwise the trajectory switches from P_y to P_x :

$$(x_0, x_2, y_0, y_2 = \pm 1) \mapsto (\text{sgn}(x_0)(-\kappa + C_6 |x_2|^{\delta_6} |x_0|^{\delta_1}), \text{sgn}(x_2), C_4 y_0 |x_2|^{\delta_4} |x_0|^{\delta_2}, \pm C_5 |x_2|^{\delta_5} |x_0|^{\delta_3}). \quad (11)$$

Then in the full map, as long as $|x_0| > |y_0|$, the trajectory behaves chaotically under (8) (near the P_x subspace), with x_0 obeying a Lorenz map and y_0 growing or decaying according to the value of x_0 . If y_0 grows sufficiently that $|y_0| > |x_0|$, there is one iterate of map (10), which makes x_0 small as the system switches from P_x to P_y , followed by many iterates of (9), and one iterate of (11) as the system switches back to P_x .

The δ exponents can be determined from the eigenvalues of the trivial solution and of x -rolls. The relevant eigenvalues of the origin are (in the notation of [20]) the growth rate μ of x_0 and y_0 and the slowest decay rate λ_ζ of (x_2, a) , determined by the eigenvalue of

$$\begin{bmatrix} -\sigma & -\sigma Q \\ \zeta & -\zeta \end{bmatrix} \quad (12)$$

closest to zero. The relevant eigenvalues of x -rolls are the growth rate λ^+ and the slowest decay rate λ_2^- of (x_1, x_2, a) , determined by the eigenvalues of

$$\begin{bmatrix} -\nu & \sqrt{\mu} & 0 \\ \gamma\sqrt{\mu} & -\sigma & -\sigma Q \\ 0 & \zeta & -\zeta \end{bmatrix}. \quad (13)$$

The other important eigenvalues at the x -roll equilibrium point are the decay rate of y_0 ($-\beta\mu$) and the decay rate of y_2 (λ_ζ). Then we have

$$\begin{aligned} \delta_1 &= \frac{-\lambda_\zeta}{\mu} (1 + \delta_6), & \delta_2 &= \frac{-\lambda_\zeta}{\mu} \delta_4 - 1, & \delta_3 &= \frac{-\lambda_\zeta}{\mu} (1 + \delta_5), \\ \delta_4 &= \frac{\beta\mu}{\lambda^+}, & \delta_5 &= \frac{-\lambda_\zeta}{\lambda^+}, & \delta_6 &= \frac{-\lambda_2^-}{\lambda^+}. \end{aligned} \quad (14)$$

From fitting the map to trajectories of the ODEs with $\beta = 3.47$ (see Figure 5b), we find values for the constants:

$$\begin{aligned} \kappa &= -0.014072, \\ C_1 &= -0.12450, & C_2 &= 0.27200, & C_3 &= 0.16791, \\ C_4 &= 609.65, & C_5 &= 0.86515, & C_6 &= 0.0015974. \end{aligned} \quad (15)$$

The eigenvalues that do not depend on β are:

$$\lambda_\zeta = -0.059697, \quad \lambda^+ = 0.29606, \quad \lambda_2^- = -0.048978. \quad (16)$$

With these eigenvalues, we have $\delta_1 = 0.42038$, $\delta_3 = 0.43344$, $\delta_5 = 0.20164$ and $\delta_6 = 0.16543$, while δ_2 (negative) and δ_4 depend on β .

4.2 Iterating the map

We seek to reproduce in the map what we have observed in the ODEs: the blowout bifurcation that creates cycling chaos, and the loss of attractiveness of cycling chaos. The first of these (Figure 7) is straightforward: typical Lorenz-like chaos is shown in Figure 7(a), while the change from decay towards P_x to growth away from P_x at $\beta \approx 3.87$ is shown in (b–d).

Cycling chaos is found after the blowout bifurcation (Figure 8a): the system switches between chaos in P_x and chaos in P_y , getting closer and closer to the invariant subspaces after each switch and spending longer between switches (Figure 8b). The rate of increase of the intervals between switches depends

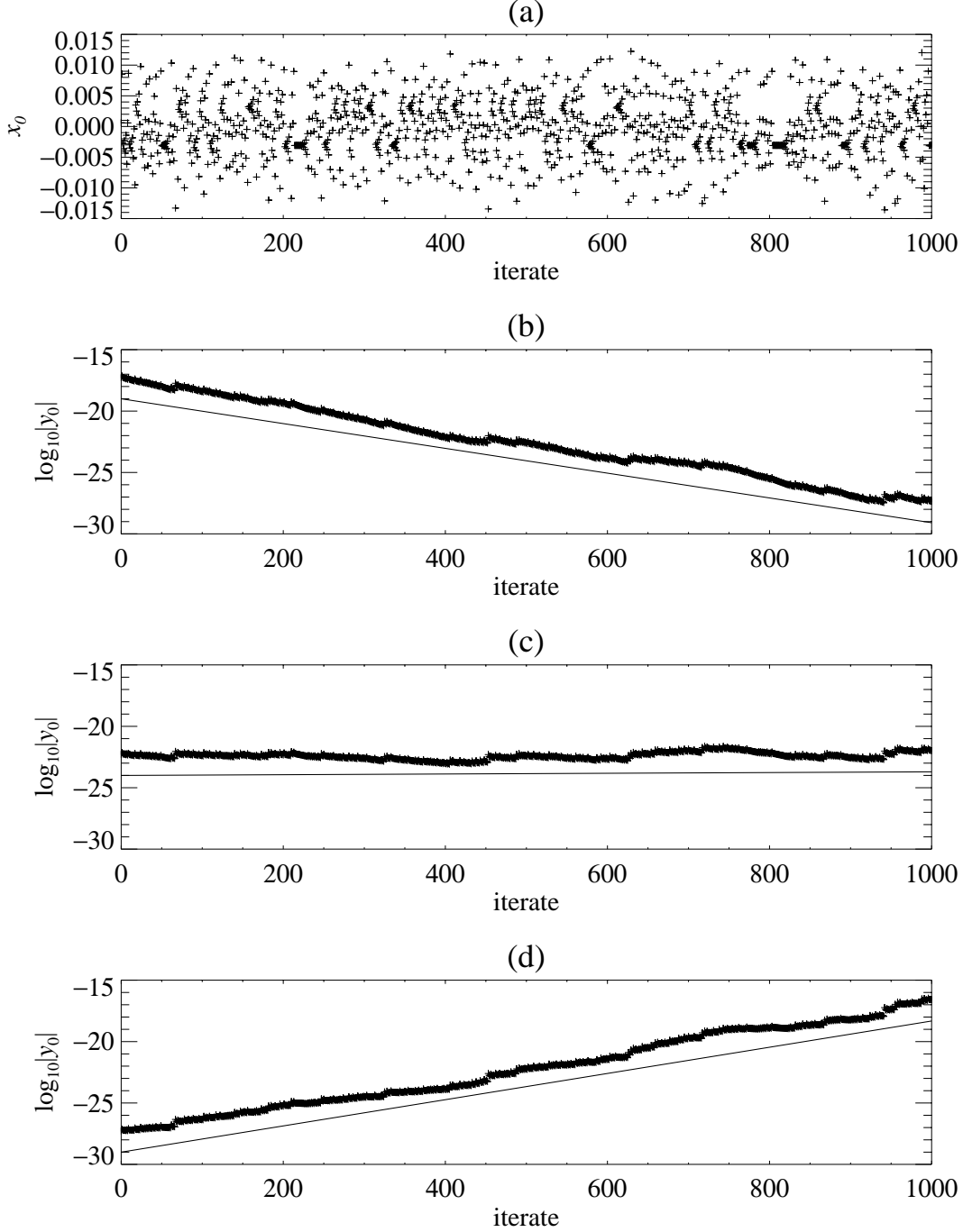


Fig. 7. Blowout in the map (8–11): compare with Figure 5. (a) Chaotic behaviour of x_0 near P_x . For different values of β (b: $\beta = 3.89$, c: $\beta = 3.87$, d: $\beta = 3.85$), the distance from P_x as measured by $|y_0|$ decays in (b) and grows in (d). The blowout bifurcation occurs for parameters near (c). The straight lines show the average growth or decay as predicted by (29), averaged over 1000 iterates.

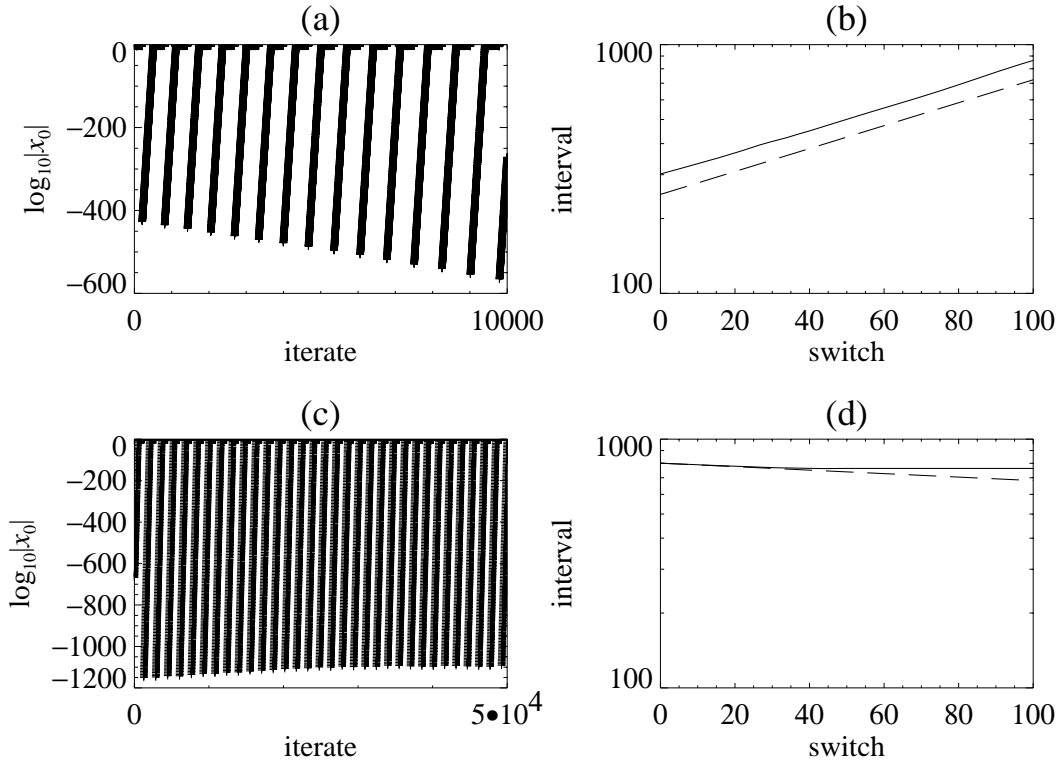


Fig. 8. Resonance in the map (8–11): compare with Figures 3 and 6. (a) and (b): $\beta = 1.100$, showing the approach to cycling chaos and the increase in number of iterates between switches ($\rho = 1.011$). (c) and (d): $\beta = 1.088$, showing growth away from cycling chaos ($\rho = 0.9984$) and saturation to a periodic orbit. The dashed lines in (c) and (d) show the predicted rate of increase or decrease of the switching times from (39).

on β , and is about a factor of 1.01 per switch for $\beta = 1.10$. Decreasing β to 1.088 (Figure 8c,d) results in growth away from cycling chaos and saturation to a periodic orbit.

These calculations required formulating the map (8–11) in terms of the logarithms of the variables in order to cope with the large (10^{1000}) dynamic range. The one place in which accuracy is inevitably lost is in the switch from P_x to P_y (and back), using (10): the $C_6|y_2|^{\delta_6}|y_0|^{\delta_1}$ term is swamped by the order one κ . As a result of this, the chaotic trajectories start in exactly the same way each time the system switches from one invariant subspace to the other.

In terms of the ODEs, the trajectory entering a neighbourhood of P_x close to x -rolls shadows the unstable manifold of that equilibrium point (lying inside P_x and leading to the chaotic set A_x) until the switch to P_y . This is in agreement with the ODE behaviour shown in Figure 2.

5 Analysis of the blowout bifurcation

We briefly review some definitions. If A is a compact flow-invariant subset then we define the unstable set

$$\mathcal{W}^u(A) = \{x \in \mathbf{R}^9 : \alpha(x) \subseteq A\} \quad (17)$$

and the stable set (or *basin of attraction*)

$$\mathcal{W}^s(A) = \{x \in \mathbf{R}^9 : \omega(x) \subseteq A\} \quad (18)$$

where $\alpha(x)$ (resp. $\omega(x)$) is the limit set of a trajectory of the ODE passing through x in the limit $t \rightarrow -\infty$ (resp. ∞). We say a compact invariant set A is an *attractor* in the sense of Milnor if

$$\ell(\mathcal{W}^s(A)) > 0 \quad (19)$$

where $\ell(\cdot)$ is Lebesgue measure on \mathbf{R}^9 . It is said to be a *minimal Milnor attractor* if there are no proper compact invariant subsets $S \subset A$ with $\ell(\mathcal{W}^s(A) \setminus \mathcal{W}^s(S)) > 0$ [15].

As shown in [1], Milnor attractors can occur in a robust manner if the attractor lies within an invariant subspace. Suppose P is an invariant subspace and A is a compact invariant set in P such that A is a minimal Milnor attractor for the flow restricted to P and such that A has a natural ergodic invariant measure μ for the flow restricted to P . It is possible to show (under certain additional hypotheses [1]) that A as an attractor in the full system if and only if $\Lambda(\mu) < 0$, where Λ is the most positive Liapunov exponent for μ in a direction transverse to P (see [5] for a detailed discussion). If we have access to a normal parameter [5] such that we can vary the normal dynamics without changing the dynamics in P , we can vary Λ through zero and observe loss of attractiveness of A at what Ott and Sommerer have termed a *blowout bifurcation* [16].

5.1 Set criticality of a blowout bifurcation

Ott and Sommerer identify two possible scenarios at blowout. At a *supercritical blowout* the attractor bifurcates to a family of attractors displaying on-off intermittency [17], with trajectories that come arbitrarily close to A and thus linger near A for long times (but with a well-defined mean length of lingering or ‘laminar phase’). At *subcritical blowout* there are no nearby attractors after

loss of stability of A . Note that [3] discusses the question of how to distinguish these cases.

However, what we see in this paper is that there is at least one other possibility at blowout bifurcation that is also robust to normal perturbations, namely a bifurcation to a cycling state or a robust heteroclinic cycle between chaotic invariant sets. This can be seen to be set supercritical but not supercritical, in the following sense.

By reparametrising if necessary we can assume that we have a normal parameter

$$c = \Lambda(\mu) \tag{20}$$

so A undergoes a blowout bifurcation at $c = 0$. By the argument above, A is an attractor only if $c < 0$.

If there is a family of minimal Milnor attractors A_c , $c > 0$ such that for all $\epsilon > 0$

$$\overline{\bigcup_{c \in (0, \epsilon)} A_c} \supseteq A \tag{21}$$

then we say that the blowout is *set supercritical*. Note that as discussed in [16] and implied by the very word ‘blowout’, we cannot typically expect the limit of the attractors to just be the set A .

If in addition A_c supports a family of natural ergodic invariant measures μ_c ($c > 0$) and $\mu_c \rightarrow \mu$ as $c \rightarrow 0$ then we say the blowout is *measure supercritical* or just *supercritical*. (Convergence is in the C^* topology on probability measures.) This definition of criticality was used in [3].

If the blowout is not set supercritical then we say the blowout is *subcritical*.

It seems that one will often get bifurcations in symmetric systems that are set supercritical but not supercritical. For example one can generically get a blowout from a group orbit of attractors (under a finite group) which yields a single attractor that limits onto the whole group orbit. Moreover, in the cycling chaos studied here, the attractor after blowout includes not only the chaotic invariant sets, but also fixed points involved in the heteroclinic cycle. As it is a cycle, it does not possess a natural ergodic invariant measure [21] and averages of observables from the system in this state will typically not converge but continue to oscillate more and more slowly.

The blowout scenario described above holds only for variation of normal parameters; in general the variation of a parameter will affect both the normal

dynamics and the dynamics within the invariant subspace. If the dynamics in the invariant subspace is chaotic, we can expect to see a large number of bifurcations happening within the invariant subspace and these will cause the blowout to be spread over an interval of parameter values; there is no reason why $\Lambda(\mu_x)$ should vary continuously with a parameter that varies μ_x in a very discontinuous manner.

Nevertheless, for the numerical results presented in Section 3 the dynamics in the invariant subspace vary in quite regular way. This is because in our system the parameter β is a normal parameter for the attractor A_x ; for more discussion of normal parameters, see [5,8].

5.2 Evidence of blowout bifurcation in the ODE model

By mechanisms described in [20] the pure x and y chaotic dynamics corresponding to dynamics within P_x and P_y respectively can become chaotic by means of a symmetric global bifurcation that generates Lorenz-like attractors approaching the equilibrium solution with full symmetry and x -roll or y -roll equilibrium solutions in R_x or R_y .

Now suppose there exist chaotic attractors A_x and A_y contained in P_x and P_y (on average they have more symmetry), From here on we will mostly discuss A_x but note that as A_y is a conjugate attractor, the same will hold for A_y .

These attractors contain a saddle equilibrium e in F (the trivial solution) and so in particular they cannot be Liapunov stable attractors. This is because $W^u(e) \cap P_x$ must be non-trivial manifold (otherwise e is an attractor; thus $W^u \cap P_y$ is also non-trivial as $\text{Iso}(P_y)$ is conjugate to $\text{Iso}(P_x)$). Therefore

$$W^u(A_x) \not\subseteq A_x \quad (22)$$

and so A_x cannot be Liapunov stable. However it is possible that A_x is an attractor in the sense of Milnor; this will imply that the basin will be locally riddled in the sense of [5].

We assume that A_x and A_y are minimal Milnor attractors containing e . We also assume that they have natural ergodic invariant measures μ_x and μ_y supported on them. We now concentrate on A_x . Whether A_x is an attractor depends on its the spectrum of normal Liapunov exponents. Note that the zero Liapunov exponent corresponding to time translation always corresponds to a perturbation tangential to the invariant subspace. If

$$\Lambda(\mu_x) < 0, \quad (23)$$

where $\Lambda(\mu)$ is the most positive normal Liapunov exponent for the measure μ , it is possible to show that A_x satisfies (19) [5], and hence that A_x is a Milnor attractor.

It is comparatively easy to compute $\Lambda(\mu_x)$ in that case, as the largest transverse Liapunov exponent of A_x in the parameter regime discussed corresponds to directions in the Q_x direction, where linearised perturbations are described by

$$\dot{y}_0 = (\mu + \theta(t) - \beta x_0(t)^2) y_0. \quad (24)$$

Thus we can see that

$$\Lambda(\mu_x) = \mu + \langle \theta \rangle_{\mu_x} - \beta \langle x_0^2 \rangle_{\mu_x}, \quad (25)$$

where $\langle f(x) \rangle_\mu = \int f(x) d\mu(x)$. From the equation for $\dot{\theta}$ it is possible to show that

$$\lim_{T \rightarrow \infty} \frac{1}{T} \int^T \theta dt = \lim_{T \rightarrow \infty} \frac{1}{T} \int^T x_0^2 dt \quad (26)$$

along bounded trajectories of the ODE. For the given parameter values it is possible to approximate $\langle \theta \rangle_{\mu_x} = -0.03703$ and so $\langle x_0^2 \rangle_{\mu_x} = 0.03703$. Thus

$$\Lambda(\mu_x) = \mu - \langle x_0^2 \rangle_{\mu_x} - \beta \langle x_0^2 \rangle_{\mu_x} = 0.12847 - 0.03703\beta, \quad (27)$$

implying that the blowout bifurcation occurs at approximately $\beta = 3.47$, which is in good agreement with the simulations (Figure 5b).

Note that whenever e is hyperbolic and within the attractor A_x there exists at least one ergodic invariant measure μ_e (in particular that one supported on e) such that $\Lambda(\mu_e) > 0$. In particular, this means that the basins of the attractors A_x and A_y are riddled for all parameter values in our problem!

Likewise, in the map (8) near P_x , the logarithm of y_0 obeys

$$\log |y_0| \mapsto \log |y_0| + \log C_2 + \delta_2 \log |x_0|, \quad (28)$$

where δ_2 is a function of β . The most positive normal Liapunov exponent in this case is then

$$\Lambda = \log C_2 + \delta_2 \langle \log |x_0| \rangle, \quad (29)$$

where the average is taken over the Lorenz attractor. Averaging over 10^7 iterates of (7) yields $\langle \log |x_0| \rangle = -5.9233$ and, solving (29) for β , we obtain $\beta = 3.869$ at the blowout bifurcation, in agreement with the data in Figure 7(b).

As $\Lambda(\mu_x)$ passes through 0, A_x loses stability and becomes a chaotic saddle, and in doing so it creates a continuum of connections from A_x to the fixed point (y -rolls) in R_y . These connections are robust to G -equivariant perturbations, as y -rolls are sinks within Q_x , and so there is a robust cycle alternating between the equilibrium points in R_x and R_y and the chaotic sets in P_x and P_y .

We observed in sections 3 and 4 that this cycling chaos is attractive once it is created; we turn to the stability of cycling chaos in the next section.

6 Analysis of the resonance of cycling chaos

It is clear from Figures 3, 6 and 8 that the key to understanding the loss of stability of cycling chaos lies in obtaining the rate at which trajectories approach that state. It is possible to estimate this rate for the map, and we use information gained in this calculation to carry out the same estimate in the ODEs, and thus are able to obtain the values of β at which the loss of stability occurs, in the map and in the ODEs. What is remarkable is that, once a single average over A_x has been computed numerically, the value of β at the bifurcation point can be obtained analytically.

6.1 Rate of approach to cycling chaos

We suppose that (in the map) the system arrives near P_x with given values of $(x_0, 1, y_0, y_2)$, iterates using (8) n times ($n \gg 1$), ending up in a state $(x'_0, 1, y'_0, y'_2)$ with $|y'_0| > |x'_0|$. There follows one iterate of (10), leaving the system near P_y in a state $(x''_0, x''_2, y''_0, 1)$ (we are ignoring changes of sign of the variables). We need to establish an estimate of (x''_0, x''_2) , a measure of the distance from P_y , given that (y_0, y_2) were small when the system started close to P_x .

Properly, the value of y'_0 after n iterates will depend on the values of x_0 over those n iterates, but if n is large, we approximate the detailed history of x_0 by its average and obtain

$$\log |y'_0| = \log |y_0| + n\Lambda_e, \quad (30)$$

$$\log |y'_2| = \log |y_2| + n\Lambda_c, \quad (31)$$

where

$$\Lambda_e = \log C_2 + \delta_2 \langle \log |x_0| \rangle, \quad (32)$$

$$\Lambda_c = \log C_3 + \delta_3 \langle \log |x_0| \rangle \quad (33)$$

are Liapunov exponents in the expanding and contracting directions around P_x . Λ_e is precisely the Liapunov exponent that went through zero at the blowout bifurcation in (29). Note that we have effectively approximated the chaotic set A_x by an equilibrium point.

The trajectory escapes from the neighbourhood of P_x once $|y'_0| > |x'_0|$; since x_0 is typically of order one (compared to the tiny initial value of y_0), we assume that the escape takes place when $|y'_0| = 1$, so obtaining

$$n = -\frac{1}{\Lambda_e} \log |y_0|, \quad (34)$$

$$\log |y'_2| = \log |y_2| - \frac{\Lambda_c}{\Lambda_e} \log |y_0|, \quad (35)$$

with x'_0 and y'_0 both of order one.

One iterate of (10) now yields

$$\log |x''_0| = \log |x'_0| + \log C_4 + \delta_2 \log |y'_0| + \delta_4 \log |y'_2|, \quad (36)$$

$$\log |x''_2| = \log C_5 + \delta_3 \log |y'_0| + \delta_5 \log |y'_2|. \quad (37)$$

These expressions will be dominated by $\log |y'_2|$ once the trajectory is very close to the heteroclinic cycle, so, neglecting terms of order one, we obtain

$$\begin{pmatrix} \log |x''_0| \\ \log |x''_2| \end{pmatrix} = \begin{bmatrix} -\delta_4 \frac{\Lambda_c}{\Lambda_e} & \delta_4 \\ -\delta_5 \frac{\Lambda_c}{\Lambda_e} & \delta_5 \end{bmatrix} \begin{pmatrix} \log |y_0| \\ \log |y_2| \end{pmatrix} + \mathcal{O}(1) \quad (38)$$

for large negative values of $\log |y_0|$ and $\log |y_2|$. A conjugate map will describe the return from P_y to P_x . One eigenvalue of the matrix is zero because of the way we approximated the behaviour near the chaotic set; the other eigenvalue is

$$\rho = \delta_5 - \delta_4 \frac{\Lambda_c}{\Lambda_e}, \quad (39)$$

which we refer to as the *stability index*.

The zero eigenvalue forces $\log |x_0''| = (\delta_4/\delta_5) \log |x_2''|$, so after one iterate of the composite map (38), the dynamics will obey

$$\begin{pmatrix} \log |x_0''| \\ \log |x_2''| \end{pmatrix} = \rho \begin{pmatrix} \log |y_0| \\ \log |y_2| \end{pmatrix}. \quad (40)$$

Clearly if $\rho > 1$, $\log |x_0|$ and $\log |y_0|$ will tend to $-\infty$ and the trajectory will asymptote to attracting cycling chaos. Conversely, if $\rho < 1$, cycling chaos is unstable and trajectories will leave the domain of validity of the approximations we have made. We can also deduce from (34) that the number of iterates between each switch will increase by a factor of ρ per switch.

At the point at which cycling chaos is created (as Λ_e increases through zero), we see that ρ is much greater than one, provided that Λ_c is negative and δ_4 is positive, both of which are true in the examples we have discussed. We deduce that cycling chaos is attracting near to its creation at the blowout bifurcation.

6.2 Loss of stability of cycling chaos

From the condition that $\rho = 1$ at the loss of stability of the chaotic cycle, we determine that this bifurcation occurs in the map at $\beta = 1.0896$, in agreement with the data in Figure 8.

Returning to the ODEs, we observe that in (39) δ_4 and δ_5 are ratios of eigenvalues of x -rolls (proportional to decay rates of y_0 and y_2), while Λ_e and Λ_c are the growth rate of y_0 and the decay rate of y_2 near the chaotic set A_x . In the ODEs, the linearisation of (1) about A_x yields λ_c for the decay rate of y_2 , while the growth rate of y_0 is given by (29). Hence we have the stability index

$$\rho = \delta_5 - \delta_4 \frac{\lambda_c}{\Lambda_e} \quad (41)$$

for the ODEs, where Λ_e is given by (29). Note that δ_4 and Λ_e are both functions of β . The condition $\rho = 1$ is readily solved for β , and has solution $\beta = 1.63$. At $\beta = 1.63$ the ODEs are still approaching cycling chaos, with switching times increasing by a factor of above 1.02 per switch (see Figure 6). However, the ODEs have not yet reached their asymptotic rate of slowing down, resolving this small discrepancy.

On decreasing β below 1.63, the stability index ρ increases above unity and the cycling chaos will no longer be attracting. This loss of stability can broadly be classed as a resonance of Liapunov exponents. Observe that the resonance will be located at different β for different invariant measures supported on $A_{x,y}$

and so we expect the presence of riddling and associated phenomena found in [2] at a resonance of a simpler model displaying cycling chaos.

We note that constructing and analysing the map was required in order to determine the combination of eigenvalues and Liapunov exponents that governs the stability index ρ in the ODEs.

We observe that for β below the resonance bifurcation, the system exhibits behaviour that is numerically indistinguishable from periodic: there appear to be a large number of coexisting apparently periodic orbits. We hypothesize that the resonance creates a branch of ‘approximately periodic attractors’, i.e., attractors that have a well-defined finite mean period of passage around the cycle, going to infinity at the resonance [2]. These might lock onto long periodic orbits for progressively smaller β , as found in the numerical simulations. For this example, the approximately periodic attractor branches set supercritically from the cycling chaos; however one presumes that subcritical branching is also possible. Research is presently in progress on understanding the more detailed branching behaviour at this bifurcation.

7 Discussion

This study has shown that one possible, apparently generic scenario for loss of stability of a chaotic attractor in an invariant subspace on varying a normal parameter is as follows: there is a blowout bifurcation that creates an attracting, robust heteroclinic cycle between chaotic invariant sets (cycling chaos). The bifurcation is set supercritical but not supercritical, i.e., the bifurcated attractors contain the attractor for the system in the invariant subspace, but unlike in a supercritical bifurcation (to an on-off intermittent state) the length of laminar phases increases unboundedly along a single trajectory even at a finite distance from the blowout.

This cycling chaotic state can be modelled well by the network shown in Figure 4 although in reality the network is complicated by the facts that (a) there are other fixed points contained in the closure of unstable manifolds and (b) the fixed points in F_x and F_y are actually contained in the chaotic sets A_x and A_y rather than being isolated. We suspect this may have the consequence that there is no Poincaré section to the flow and so the cycle is ‘dirty’ in the terminology of [2]. Nevertheless, the normal Liapunov spectrum of the invariant chaotic set seems to determine the attraction or not of the cycle.

The attracting cycling chaos is observed to lose stability via a mechanism that resembles a resonance of eigenvalues in an orbit heteroclinic to equilibria. Such a resonance has been seen to occur in special classes of systems with

skew product structure [2], in analogy to the branching of periodic orbits at a homoclinic resonance investigated by [7].

Throughout this investigation, it has been necessary to monitor carefully several numerical effects. In particular, for trajectories that display asymptotic slowing down characteristic of cycling chaos there will be a point at which rounding errors cause the dynamics either to transfer to the invariant subspace, or keep the dynamics a finite distance from the invariant subspace. In the context of physical systems there will always be imperfections in the system and noise that will destroy the invariant subspaces. Nevertheless the perfect symmetry model will be very useful in describing what one expects to see in such imperfect situations.

It still remains to prove rigorously that the observed scenario is generic and so of interest to other, less specific models and in particular PDE models of which this is a truncation. We could like to emphasise that the behaviour we see occurs for a reasonably large region of physically relevant parameters in the ODE model and moreover we are unaware of any other classification which explains and predicts the observed dynamics to the degree that we have done here. In principal cycling chaos can be seen in ODE models down to dimension 4, though not smaller than this; thus this dynamics should be seen as something that will not be created at a generic bifurcation from a trivial state, but rather in a more complicated dynamical regime far from primary bifurcation.

We have discussed a possible route to cycling chaos through a blowout bifurcation, and how cycling chaos might cease to be attracting, both in general terms and in the context of a specific model. Our general results ought to be applicable to a variety of other problems. In particular, behaviour that might be understood in terms of cycling chaos has been seen by Knobloch *et al.* [12] in an ODE model of the dipole–quadrupole interaction in the solar dynamo. In their model, there is a weakly broken symmetry between the dipole and quadrupole subspaces, and the system switches between the two subspaces, favouring one over the other since they are not equivalent.

Finally, one comment that deserves to be made is that the choice of β as the parameter allows an important simplification because of this parameter is normal for dynamics within P_x and P_y . One assumes that similar behaviour will be observed for non-normal parameters with the exception that the chaos in the invariant subspace will be fragile [6] and destroyed by many arbitrarily small perturbations; see [8].

Acknowledgement

We acknowledge very interesting conversations with Mike Field, Marty Golubitsky and Edgar Knobloch concerning this work. The research of PA was partially supported by a Nuffield ‘Newly Appointed Science Lecturer’ award and EPSRC grant GR/K77365. AMR is grateful for support from the Royal Astronomical Society.

References

- [1] J.C. Alexander, I. Kan, J.A. Yorke and Zhiping You. Riddled Basins. *Int. Journal of Bifurcations and Chaos* **2** (1992) 795–813.
- [2] P. Ashwin. Cycles homoclinic to chaotic sets; robustness and resonance. *Chaos* **7** (1997) 207–220.
- [3] P. Ashwin, P. Aston and M. Nicol. On the unfolding of a blowout bifurcation. *Physica D* **111** (1998) 81–95.
- [4] P. Ashwin, J. Buescu and I.N. Stewart. Bubbling of attractors and synchronisation of oscillators. *Phys. Lett. A* **193** (1994) 126–139.
- [5] P. Ashwin, J. Buescu and I.N. Stewart. From attractor to chaotic saddle: a tale of transverse instability. *Nonlinearity* **9** (1996) 703–737.
- [6] E. Barreto, B. Hunt, C. Grebogi and J. Yorke. From high dimensional chaos to stable periodic orbits: the structure of parameter space. *Phys. Rev. Lett.* **78** (1997) 4561–4564.
- [7] S.-N. Chow, B. Deng and B. Fiedler. Homoclinic bifurcation at resonant eigenvalues. *J. Dyn. Diff. Eqns.* **2** (1990) 177–244.
- [8] E. Covas, P. Ashwin and R. Tavakol. Non-normal parameter blowout bifurcation: an example in a truncated mean-field dynamo model. *Phys. Rev. E* **56** (1997) 6451–6458.
- [9] M. Dellnitz, M. Field, M. Golubitsky, A. Hohmann and J. Ma. Cycling chaos. *IEEE Trans. Circuits and Systems-I* **42** (1995) 821–823.
- [10] M. Field. *Lectures on bifurcations, dynamics and symmetry*. Pitman Research Notes in Mathematics, **356**, 1996, Pitman.
- [11] J. Guckenheimer and P. Holmes. Structurally stable heteroclinic cycles. *Math. Proc. Camb. Phil. Soc.* **103** (1988) 189–192.
- [12] E. Knobloch, S.M. Tobias and N.O. Weiss. Modulation and symmetry changes in stellar dynamos. *Mon. Not. Roy. Astr. Soc.* submitted (1997).

- [13] M. Krupa and I. Melbourne. Asymptotic stability of heteroclinic cycles in systems with symmetry *Ergod. Th. & Dynam. Sys.* **15** (1995) 121–147.
- [14] P.C. Matthews, A.M. Rucklidge, N.O. Weiss and M.R.E. Proctor. The three-dimensional development of the shearing instability of convection. *Phys. Fluids* **8** (1996) 1350–1352.
- [15] J. Milnor. On the concept of attractor. *Commun. Math. Phys.* **99** (1985) 177–195; Comments *Commun. Math. Phys.* **102** (1985) 517–519.
- [16] E. Ott and J.C. Sommerer. Blowout bifurcations: the occurrence of riddled basins and on-off intermittency. *Phys. Lett. A* **188** (1994) 39–47.
- [17] N. Platt, E.A. Spiegel and C. Tresser. On-off intermittency; a mechanism for bursting. *Phys. Rev. Lett.* **70** (1993) 279–282.
- [18] W.H. Press, B.P. Flannery, S.A. Teukolsky and W.T. Vetterling *Numerical Recipes – the Art of Scientific Computing*. (Cambridge University Press, Cambridge, 1986).
- [19] A.M. Rucklidge and P.C. Matthews. The shearing instability in magnetoconvection, in *Double-Diffusive Convection*, eds. A. Brandt and H.J.S. Fernando) (American Geophysical Union, Washington, 1995) pp. 171–184.
- [20] A.M. Rucklidge and P.C. Matthews. Analysis of the shearing instability in nonlinear convection and magnetoconvection *Nonlinearity* **9** (1996) 311–351.
- [21] K. Sigmund. Time averages for unpredictable orbits of deterministic systems. *Annals of Operations Research* **37** (1992) 217–228.