UNIVERSITY OF LEEDS

This is a repository copy of *The Influence of Vessel Volume at Constant Kv for Vented Gas Explosions*.

White Rose Research Online URL for this paper: http://eprints.whiterose.ac.uk/160533/

Version: Accepted Version

Conference or Workshop Item:

Fakandu, B, Tomlin, G, Phylaktou, HN et al. (1 more author) The Influence of Vessel Volume at Constant Kv for Vented Gas Explosions. In: 12th International Symposium on Hazards, Prevention and Mitigation of Industrial Explosions (12th ISHPMIE 2018), 12-17 Aug 2018, Kansas City, MO, USA.

Reuse

Items deposited in White Rose Research Online are protected by copyright, with all rights reserved unless indicated otherwise. They may be downloaded and/or printed for private study, or other acts as permitted by national copyright laws. The publisher or other rights holders may allow further reproduction and re-use of the full text version. This is indicated by the licence information on the White Rose Research Online record for the item.

Takedown

If you consider content in White Rose Research Online to be in breach of UK law, please notify us by emailing eprints@whiterose.ac.uk including the URL of the record and the reason for the withdrawal request.



eprints@whiterose.ac.uk https://eprints.whiterose.ac.uk/

Fakandu, B., Tomlin, G., Phylaktou, H.N., Andrews, G.E., U. Leeds

1

The Influence of Vessel Volume at Constant K_v for Vented Gas Explosions

Fakandu, B.^a, Tomlin, G.^b, Phylaktou, H.N.^c, Andrews, G.E.^c

^a Nigerian Military Academy, Nigeria

^b DNVGL Spadeadam Explosion Test Site

^cSchool of Chemical and Process Engineering University of Leeds, LS2 9JT, UK

profgeandrews@hotmail.com

Presented at the 12th International Symposium on Hazards, Prevention and Mitigation of Industrial Explosions (12th ISHPMIE 2018) August 12-17, 2018, KANSAS CITY, USA

12th International Symposium on Hazards, Prevention and Mitigation of Industrial Explosion (12th ISHPMIE 2018), August 12-17, 2018, KANSAS CITY, USA

12th ISHPMIE 2018

Fakandu, B., Tomlin, G., Phylaktou, H.N., Andrews, G.E., U. Leeds

CONTENTS

- **1. Vent Area for Different Volumes: Dimensionless Terms**
- 2. The use of the vessel surface area, A_s , in NFPA68.
- 3. The vessel volume effect indirectly included in the turbulence factor in NFPA68.
- 4. Vessel volume effect in dust explosion venting
- 5. The vessel volume effect in the self acceleration term in NFPA 69, critical volume for onset of self acceleration.
- 6. Review of Experimental Data as P_{red} v. $1/K_v$ or A_v/A_s for vessel of different volume
- 7. Review of Experimental Data on the Volume Effect for Gas Explosion Venting at low P_{stat} and constant K_v
- 8. Conclusions

12th International Symposium on Hazards, Prevention and Mitigation of Industrial Explosion (12th ISHPMIE 2018), August 12-17, 2018, KANSAS CITY, USA

<u>Vent Area for Different Volumes – Dimensional terms - 1.</u>

The Influence of Vessel Volume at Constant K, for Vented Gas Explosions

Fakandu, B., Tomlin, G., Phylaktou, H.N., Andrews, G.E., U. Leeds

Vent design standards use different ways to express the vent area as a function of the volume, V.

In the EU design procedures the vent coefficient, $K_v = V^{2/3}/A_v$, is used (but not stated as such as $A_v = \text{const } V^{2/3}$

so $1/K_v = const.$ which depends on the mixture reactivity).

For a cubic vessel V^{2/3} is the cross-sectional area A and British Gas and their successor DNVGL still use the area ratio A/A_v for venting correlations. However, most workers now use K_v as this is independent of the shape of the vented vessel

In the USA NFPA68 2013 A_v/A_s is used where A_s is the surface area of the vented vessel.

However, as $A_s = \text{const. V}^{2/3}$ these methods are related. In this work the constant is referred to as C_2

12th International Symposium on Hazards, Prevention and Mitigation of Industrial Explosion (12th ISHPMIE 2018), August 12-17, 2018, KANSAS CITY, USA 12

The Influence of Vessel Volume at Constant K, for Vented Gas ExplosionsFakandu, B., Tomlin, G., Phylaktou, H.N., Andrews, G.E., U. Leeds4

An overall prediction equation for vented explosions for gases was generated by Bartknecht. (Bartknecht, Explosions, 1993, p.480, Springer Verlag)

 $A_v = [(0.1265 \log K_G - 0.0567) P_{red}^{-0.5817} + 0.1754 P_{red}^{-0.5722} (P_{stat} - 0.1)] V^{2/3}$

This may be also expressed in terms of $K_v = V^{2/3}/A_v$

 $1/K_v = (0.1265 \log K_G - 0.0567) P_{red}^{-0.5817} + 0.1754 P_{red}^{-0.5722} (P_{stat} - 0.1)$

The first term of this correlation is the vent flow pressure loss term for 100mb P_{stat} and the second terms is the additional influence of P_{stat} . Note that the P_{stat} term has only been evaluated for V=1m³, but has been applied to all volumes. This correlation has been adopted as the German, USA (up to 2013) and is the current European vent design standard.

12th International Symposium on Hazards, Prevention and Mitigation of Industrial Explosion (12th ISHPMIE 2018), August 12-17, 2018, KANSAS CITY, USA 12th ISHPMIE 2018

Fakandu, B., Tomlin, G., Phylaktou, H.N., Andrews, G.E., U. Leeds

CONTENTS

- **1. Vent Area for Different Volumes: Dimensionless Terms**
- 2. The use of the vessel surface area, A_s , in NFPA68.
- 3. The vessel volume effect indirectly included in the turbulence factor in NFPA68.
- 4. Vessel volume effect in dust explosion venting
- 5. The vessel volume effect in the self acceleration term in NFPA 69, critical volume for onset of self acceleration.
- 6. Review of Experimental Data as P_{red} v. 1/K_v or A_v/A_s for vessel of different volume
- 7. Review of Experimental Data on the Volume Effect for Gas Explosion Venting at low P_{stat} and constant K_v
- 8. Conclusions

12th International Symposium on Hazards, Prevention and Mitigation of Industrial Explosion (12th ISHPMIE 2018), August 12-17, 2018, KANSAS CITY, USA

Fakandu, B., Tomlin, G., Phylaktou, H.N., Andrews, G.E., U. Leeds 6 Vent Area for Different Volumes – Dimensional terms - 2. <u>Relationship of A_s to Volume, V</u> It may be shown that $A_s = C_2 V^{2/3}$ where C_2 is a constant that depends on the vessel shape. For a sphere $C_2 = \pi/(\pi/6)^{2/3} = 4.84$ For a cube $C_2 = 6$ For a cylinder $C_2 = 5.54$ for L/D=1 and 5.81 for L/D=2 For a rectangular square section vessel $C_2 = 4n + 2$ Where n = the L/D ratio for a D by D cross section and for compact vessels cannot be greater than 2 so that C₂ has a maximum value of 10 for compact vessels.

The Influence of Vessel Volume at Constant K, for Vented Gas Explosions

If all the vessel volume effects are contained in K_v then the volume in the experiments should be irrelevant. Our 10L vented vessel was deliberately manufactured to compare the results with larger vessels in the literature to see if there was any additional volume effects.

12th International Symposium on Hazards, Prevention and Mitigation of Industrial Explosion (12th ISHPMIE 2018), August 12-17, 2018, KANSAS CITY, USA 12th ISHPMIE 2018

Fakandu, B., Tomlin, G., Phylaktou, H.N., Andrews, G.E., U. Leeds

7.2 Venting by Means of Low Inertia Vent Closures. NFPA 68 2013

7.2.1 When $P_{md} \le 0.5$ bar, the minimum required vent area, A_{u0} , shall be determined by Equation 7.2.1a and Equation 7.2.1b:

$$A_{v0} = \frac{A_{s}C}{\sqrt{P_{rrd}}}$$
 (7.2.1a)

7

7.2.1.1 The C value for flammable gases and vapors with a P_{max} value less than 9 bar and a stoichiometric (near worst case) fuel concentration no greater than about 10 percent shall be permitted to be calculated using Equation 7.2.1.1:

This comes from laminar flame venting theory $C = 0.0223\lambda S_u \text{ bar}^{\frac{1}{2}}$ for $S_u \text{ in m/s}$ (7.2.1.1) In this work the turbulence factor λ will be taken as 1. Su is the laminar burning velocity which is the same as U_L The constant in C includes an assumed vent discharge coefficient, C_d, of 0.7. It is 0.0256 if C_d is 0.61. 12th International Symposium on Hazards, Prevention and Mitigation of Industrial

Explosion (12th ISHPMIE 2018), August 12-17, 2018, KANSAS CITY, USA 12th ISHPMIE 2018

Fakandu, B., Tomlin, G., Phylaktou, H.N., Andrews, G.E., U. Leeds

CONTENTS

- **1. Vent Area for Different Volumes: Dimensionless Terms**
- 2. The use of the vessel surface area, A_s , in NFPA68.
- 3. The vessel volume effect indirectly included in the turbulence factor in NFPA68.
- 4. Vessel volume effect in dust explosion venting
- 5. The vessel volume effect in the self acceleration term in NFPA 69, critical volume for onset of self acceleration.
- 6. Review of Experimental Data as P_{red} v. $1/K_v$ or A_v/A_s for vessel of different volume
- Review of Experimental Data on the Volume Effect for Gas Explosion Venting at low P_{stat} and constant K_v
- 8. Conclusions

12th International Symposium on Hazards, Prevention and Mitigation of Industrial Explosion (12th ISHPMIE 2018), August 12-17, 2018, KANSAS CITY, USA

The Influence of Vessel Volume at Constant K, **for Vented Gas Explosions** Fakandu, B., Tomlin, G., Phylaktou, H.N., Andrews, G.E., **U. Leeds**

9

The NFPA 68 2013 venting turbulence factor λ Four things are included:

- 1. Self acceleration Eq. 7.2.6.1a (follows Chippett's work)
- 2. Turbulence created by the vent flow external explosion dependence Eq. 7.2.6.1c

These effects are referred to as λ_o which is their product.

- 3. Obstacles (s. 7.2.6.4) Now $\lambda_1 = \lambda_0 x$ f (obstacles). This function is dependent on the surface area of the obstacles which is not a good model
- The L/D effect up to 5 assumption is higher L/D creates faster flames (which is correct) and included as turbulence enhancement.

12th International Symposium on Hazards, Prevention and Mitigation of Industrial Explosion (12th ISHPMIE 2018), August 12-17, 2018, KANSAS CITY, USA 12th ISHPMIE 2018

Fakandu, B., Tomlin, G., Phylaktou, H.N., Andrews, G.E., U. Leeds

7.2.6* Determination of Turbulent Flame Enhancement Factor, λ .

7.2.6.1 The baseline value, λ_0 , of λ shall be calculated from Equations 7.2.6.1a through 7.2.6.1f:

Self Acc.
$$\varphi_{1} = \begin{cases} 1, & \text{if } \operatorname{Re}_{f} < 4000 \\ \left(\frac{\operatorname{Re}_{f}}{4000}\right)^{\theta}, & \text{if } \operatorname{Re}_{f} \ge 4000 \end{cases}$$
 (7.2.6.1a)
Term

$$Re_{f} = \frac{\rho_{u}S_{u}(D_{h_{r}}/2)}{\mu_{u}}$$
 (7.2.6.1b)

External Explosion

term

 $\varphi_{2} = \max\left\{1, \ \beta_{1}\left(\frac{\operatorname{Re}_{v}}{10^{6}}\right)^{\beta_{2}}\right\}$ $\operatorname{Re}_{v} = \frac{\rho_{u}u_{v}(D_{v}/2)}{\mu}$

 $\lambda_0 = \phi_1 \phi_2$

where:

 $\rho_u = \text{mass density of unburned gas-air mixture}$ (kg/m³) = 1.2 for flammable gases withstoichiometric concentrations less than 5 vol%,and an initial temperature of 20°C

 S_u = fundamental burning velocity of gas-air mixture (m/s)

$$D_{he}$$
 = the enclosure hydraulic equivalent diameter as
determined in Chapter 6 (m)

 μ_u = the unburned gas-air mixture dynamic velocity = 1.8 × 10⁻⁵ kg/m-s for gas concentrations less than 5 vol% at ambient temperatures

$$\beta_1 = 1.23$$

$$b_2 = 0.0487 \text{ m/s}$$

- D_v = the vent diameter as determined through iterative calculation (m)
- (7.2.6.1c) P_{red} = the maximum pressure developed in a vented enclosure during a vented deflagration (bar-g)
 - a_u = the unburned gas-air mixture sound speed = 343 m/s for gas concentrations less than 5 vol% at ambient temperatures

$$\boldsymbol{\Theta} = 0.39$$

NFPA 68 2013 p.68-16

$$u_{v} = \begin{cases} \sqrt{\frac{2 \cdot 10^{5} P_{red}}{\rho_{u}}}, & \text{if } P_{red} < 0.9 \text{ bar} \\ a_{u}, & \text{if } P_{red} \ge 0.9 \text{ bar} \end{cases}$$
(7.2.6.1e)

(7.2.6.1f)

12th International Symposium on Hazards, Prevention and Mitigation of Industrial Explosion (12th ISHPMIE 2018), August 12-17, 2018, KANSAS CITY, USA

12th ISHPMIE 2018

Fakandu, B., Tomlin, G., Phylaktou, H.N., Andrews, G.E., U. Leeds

11

7.2.6* Determination of Turbulent Flame Enhancement Factor, λ . An increase in volume changes Ref and Rev as flame radius increases and vent diameter.

7.2.6.1 The baseline value, λ_0 , of λ shall be calculated from Equations 7.2.6.1a through 7.2.6.1f:

Self Acc.
$$\varphi_{1} = \begin{cases} 1, & \text{if } \operatorname{Re}_{f} < 4000 \\ \left(\frac{\operatorname{Re}_{f}}{4000}\right)^{\theta}, & \text{if } \operatorname{Re}_{f} \ge 4000 \end{cases}$$
 (7.2.6.1a)

External
Explosion
$$\phi_2 = \max\left\{1, \beta_1\left(\frac{Re_{\tau}}{10^6}\right)^{\beta_2 - \beta_1}/\right\}$$
 (7.2.6.1c)

term

$$\operatorname{Re}_{v} = \frac{\rho_{u} u_{v} (D_{v} / 2)}{\mu}$$
 (7.2.6.1d)

Vent diameter increases with V

$$\Phi_{2} \sim V^{0.0075}_{u_{v}} = \left\{ \sqrt{\frac{2 \cdot 10^{5} P_{red}}{\rho_{u}}}, \text{ if } P_{red} < 0.9 \text{ bar} \right\}$$
(7.2.6.1e)
$$a_{u}, \text{ if } P_{red} \ge 0.9 \text{ bar}$$

 $\lambda \sim \mathbf{V}^{0.1375} \sim \mathbf{V}^{1/7} \lambda_0 = \varphi_1 \varphi_2$

where:

- $\rho_{u} = \text{mass density of unburned gas-air mixture}$ (kg/m³) = 1.2 for flammable gases withstoichiometric concentrations less than 5 vol%,and an initial temperature of 20°C
- S_u = fundamental burning velocity of gas-air mixture (m/s)
- D_{he} = the enclosure hydraulic equivalent diameter as determined in Chapter 6 (m)
- μ_u = the unburned gas air mixture dynamic velocity = 1.8 × 10⁻⁵ kg/m-s for gas concentrations less than 5 vol% at ambient temperatures

$$\beta_1 = 1.23$$

$$b_2 = 0.0487 \text{ m/s}$$

- D_v = the vent diameter as determined through iterative calculation (m)
- P_{red} = the maximum pressure developed in a vented enclosure during a vented deflagration (bar-g)
- a_u = the unburned gas-air mixture sound speed = 343 m/s for gas concentrations less than 5 vol% at ambient temperatures

 $\theta = 0.39$

NFPA 68 2013 p.68-16

For a factor of 1000 increase in volume these two volume effects give 2.58 x the overpressure. x100 V is 1.88 This may account for some of the data above the laminar venting theory prediction.

12th International Symposium on Hazards, Prevention and Mitigation of Industrial Explosion (12th ISHPMIE 2018), August 12-17, 2018, KANSAS CITY, USA

(7.2.6.1f)

12th ISHPMIE 2018

Fakandu, B., Tomlin, G., Phylaktou, H.N., Andrews, G.E. , U. Leeds

CONTENTS

- **1. Vent Area for Different Volumes: Dimensionless Terms**
- 2. The use of the vessel surface area, A_s , in NFPA68.
- 3. The vessel volume effect indirectly included in the turbulence factor in NFPA68.
- 4. Vessel volume effect in dust explosion venting
- 5. The vessel volume effect in the self acceleration term in NFPA 69, critical volume for onset of self acceleration.
- 6. Review of Experimental Data as P_{red} v. 1/K_v or A_v/A_s for vessel of different volume
- 7. Review of Experimental Data on the Volume Effect for Gas Explosion Venting at low P_{stat} and constant K_v
- 8. Conclusions

12th International Symposium on Hazards, Prevention and Mitigation of Industrial Explosion (12th ISHPMIE 2018), August 12-17, 2018, KANSAS CITY, USA

The Influence of Vessel Volume at Constant K, **for Vented Gas Explosions** Fakandu, B., Tomlin, G., Phylaktou, H.N., Andrews, G.E., **U. Leeds**

Dust explosion venting correlation of Bartknecht - 1

The experimental data for vented dust explosions that was presented in the last section, was correlated by Bartknecht in a similar way to that he did for gas explosions.

For a P_{stat} of 100 mb the correlation was:

$$A_v = 3.264 \times 10^{-5} P_{red}^{-0.569} P_m K_{st} V^{0.753}$$

This was valid for P_{red} < 2 bar and V < 1000 m³ and K_{st}<800

Note that the volume exponent is not 2/3 but is 0.753, this was demonstrated in the experimental results.

This equation can be converted into that using $K_v (V^{2/3}/A_v)$

 $1/K_v = 3.264 \times 10^{-5} P_{red}^{-0.569} P_m K_{st} V^{0.086}$ Note $V^{0.086} \sim V^{1/12}$

The additional volume term implies larger overpressures for larger volume vessels – as has been found for gas explosions. It may be that the self acceleration of flames due to cellular structure might apply to dust explosions.

12th International Symposium on Hazards, Prevention and Mitigation of Industrial Explosion (12th ISHPMIE 2018), August 12-17, 2018, KANSAS CITY, USA 12th I

Fakandu, B., Tomlin, G., Phylaktou, H.N., Andrews, G.E. , U. Leeds

CONTENTS

- **1. Vent Area for Different Volumes: Dimensionless Terms**
- 2. The use of the vessel surface area, A_s , in NFPA68.
- 3. The vessel volume effect indirectly included in the turbulence factor in NFPA68.
- 4. Vessel volume effect in dust explosion venting
- 5. The vessel volume effect in the self acceleration term in NFPA 69, critical volume for onset of self acceleration.
- 6. Review of Experimental Data as P_{red} v. 1/K_v or A_v/A_s for vessel of different volume
- 7. Review of Experimental Data on the Volume Effect for Gas Explosion Venting at low P_{stat} and constant K_v
- 8. Conclusions

12th International Symposium on Hazards, Prevention and Mitigation of Industrial Explosion (12th ISHPMIE 2018), August 12-17, 2018, KANSAS CITY, USA

The Influence of Vessel Volume at Constant K, **for Vented Gas Explosions** Fakandu, B., Tomlin, G., Phylaktou, H.N., Andrews, G.E. **, U. Leeds**

15

The critical diameter of the flame for the onset of self acceleration is quite small according to the NFPA68 correlation. Eq. 7.2.6.1a.

- Self acceleration occurs if Re_i > 4000
- $\text{Re}_{\text{j}} = \text{U}_{\text{L}} (\text{D}/2) / \upsilon$
- $D=2~Re_{\rm j}~\upsilon$ /U $_{\rm L}$ where υ = kinematic viscosity = 15.6 x 10^{-6} air
- For methane $U_L = 0.42$ this gives $D_{crit} = 0.297$ m
- This is a vessel spherical volume of 0.0137 $m^3 \sim 14 L$
- Our 10L vessel was deliberately chosen so that self acceleration should not occur.
- A 13.7 m³ vessel is 1000 times this volume and the V^{0.1375} dependence gives 2.58 for λ .

A 1370 m³ volume is a 100,000 times this volume and $\lambda = 4.9$ 12th International Symposium on Hazards, Prevention and Mitigation of Industrial Explosion (12th ISHPMIE 2018), August 12-17, 2018, KANSAS CITY, USA 12th ISHPMIE 2018 Paper The problem with the flame self acceleration term in NFPA 68 (2013) is that there is no limit set on the self acceleration.

- All the evidence from large scale tests is that self acceleration ceases after about 6m diameter or 116m³.
- Also apart from the burning velocity term in the critical Re for self acceleration, there is no reactivity term in the self acceleration equation. This means that all fuels accelerate the same, which is known not to be the case.
- **The** Θ exponent is set constant at 0.39 and Chippett's work had this at 0.4 for propane and 0.25 for methane. There would be a higher value for hydrogen.

12th International Symposium on Hazards, Prevention and Mitigation of Industrial Explosion (12th ISHPMIE 2018), August 12-17, 2018, KANSAS CITY, USA

Fakandu, B., Tomlin, G., Phylaktou, H.N., Andrews, G.E. , U. Leeds

CONTENTS

- **1. Vent Area for Different Volumes: Dimensionless Terms**
- 2. The use of the vessel surface area, A_s , in NFPA68.
- 3. The vessel volume effect indirectly included in the turbulence factor in NFPA68.
- 4. Vessel volume effect in dust explosion venting
- 5. The vessel volume effect in the self acceleration term in NFPA 69, critical volume for onset of self acceleration.
- Review of Experimental Data as P_{red} v. 1/K_v or A_v/A_s for vessel of different volume
- 7. Review of Experimental Data on the Volume Effect for Gas Explosion Venting at low P_{stat} and constant K_v
- 8. Conclusions

12th International Symposium on Hazards, Prevention and Mitigation of Industrial Explosion (12th ISHPMIE 2018), August 12-17, 2018, KANSAS CITY, USA

18

This work aims to review published data on vented explosions to see if there is evidence for a strong volume effect at constant K_v .

The work uses the data for P_{red} for the lowest static pressure studied in each publication. Where possible free venting data was used.

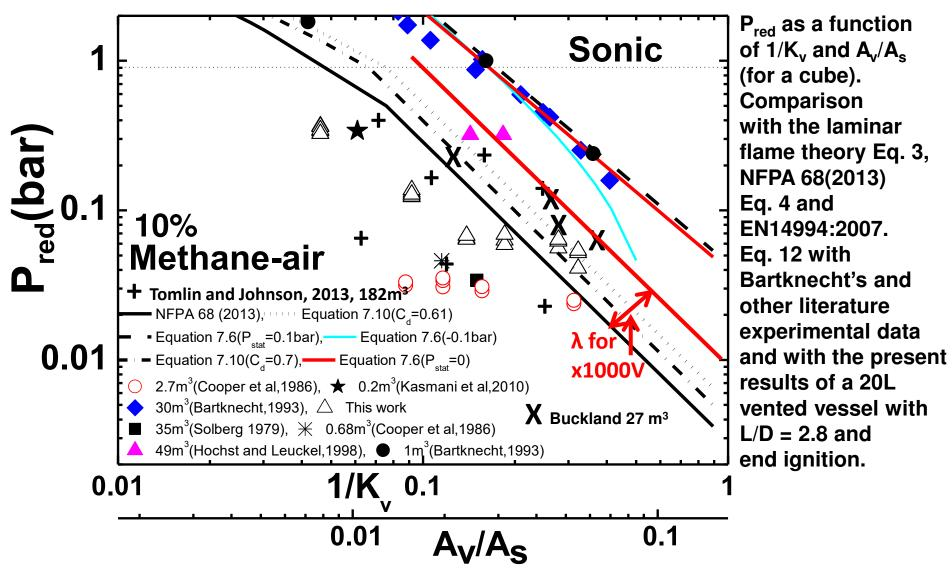
In the European guidance on gas venting there is no other volume term, so that for the same K_v all vessels should have the same P_{red}

12th International Symposium on Hazards, Prevention and Mitigation of Industrial Explosion (12th ISHPMIE 2018), August 12-17, 2018, KANSAS CITY, USA

12th ISHPMIE 2018 Paper

The Influence of Vessel Volume at Constant K, for Vented Gas Explosions

Fakandu, B., Tomlin, G., Phylaktou, H.N., Andrews, G.E., U. Leeds

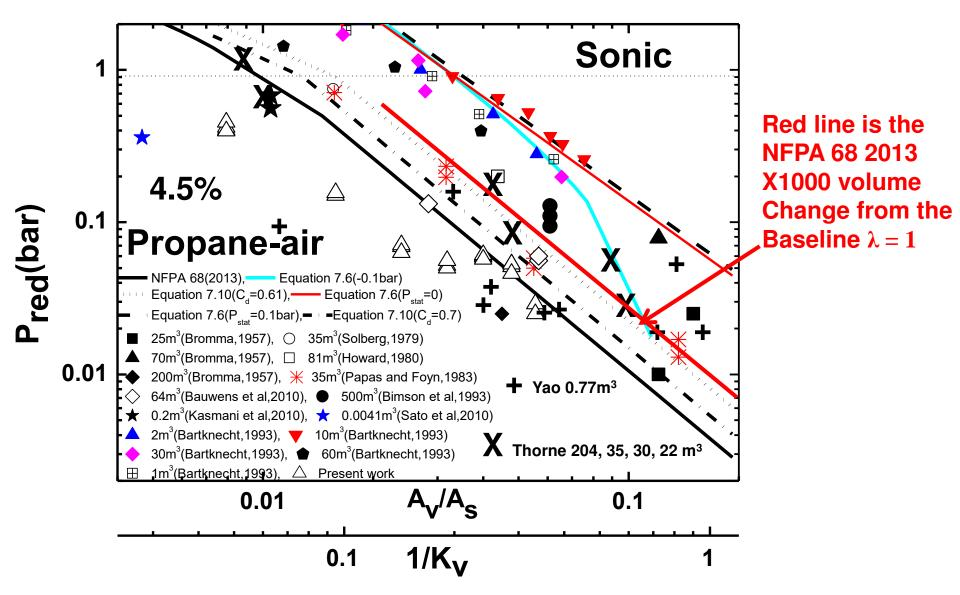


12th International Symposium on Hazards, Prevention and Mitigation of Industrial Explosion (12th ISHPMIE 2018), August 12-17, 2018, KANSAS CITY, USA

12th ISHPMIE 2018

The Influence of Vessel Volume at Constant K_v for Vented Gas Explosions

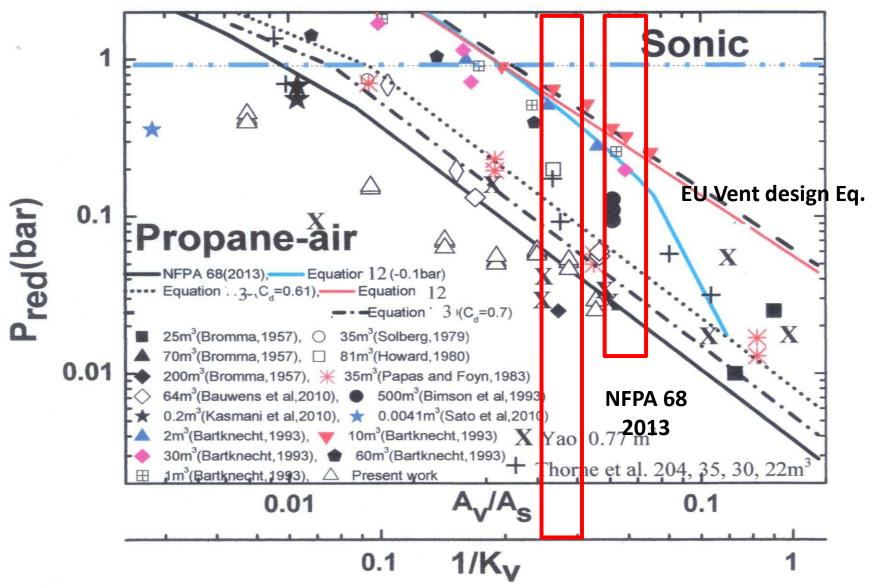
Fakandu, B., Tomlin, G., Phylaktou, H.N., Andrews, G.E. **, U. Leeds**



12th International Symposium on Hazards, Prevention and Mitigation of Industrial Explosion (12th ISHPMIE 2018), August 12-17, 2018, KANSAS CITY, USA

12th ISHPMIE 2018

The Influence of Vessel Volume at Constant K, **for Vented Gas Explosions** Fakandu, B., Tomlin, G., Phylaktou, H.N., Andrews, G.E., **U. Leeds**



12th International Symposium on Hazards, Prevention and Mitigation of Industrial Explosion (12th ISHPMIE 2018), August 12-17, 2018, KANSAS CITY, USA

12th ISHPMIE 2018

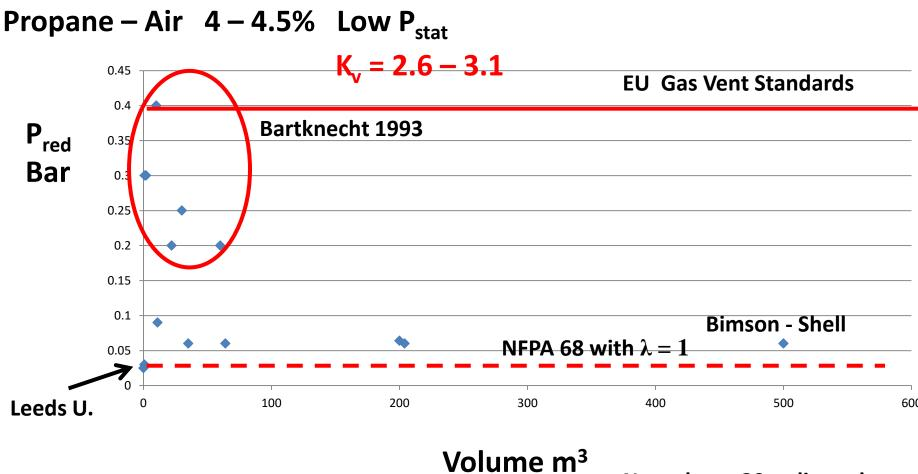
Fakandu, B., Tomlin, G., Phylaktou, H.N., Andrews, G.E. **, U. Leeds**

CONTENTS

- **1. Vent Area for Different Volumes: Dimensionless Terms**
- 2. The use of the vessel surface area, A_s , in NFPA68.
- 3. The vessel volume effect indirectly included in the turbulence factor in NFPA68.
- 4. Vessel volume effect in dust explosion venting
- 5. The vessel volume effect in the self acceleration term in NFPA 69, critical volume for onset of self acceleration.
- 6. Review of Experimental Data as P_{red} v. 1/K_v or A_v/A_s for vessel of different volume
- 7. Review of Experimental Data on the Volume Effect for Gas Explosion Venting at low P_{stat} and constant K_v
- 8. Conclusions

12th International Symposium on Hazards, Prevention and Mitigation of Industrial Explosion (12th ISHPMIE 2018), August 12-17, 2018, KANSAS CITY, USA

Fakandu, B., Tomlin, G., Phylaktou, H.N., Andrews, G.E., **U. Leeds**



14 data points – 5 from Bartknecht

Note that a 30m dia tank 10m high is 7,070 m³

23

Vent design standards are supposed to be valid to 1000 m³ but no validation that they are.

12th International Symposium on Hazards, Prevention and Mitigation of Industrial Explosion (12th ISHPMIE 2018), August 12-17, 2018, KANSAS CITY, USA 12th ISHPMIE 2018

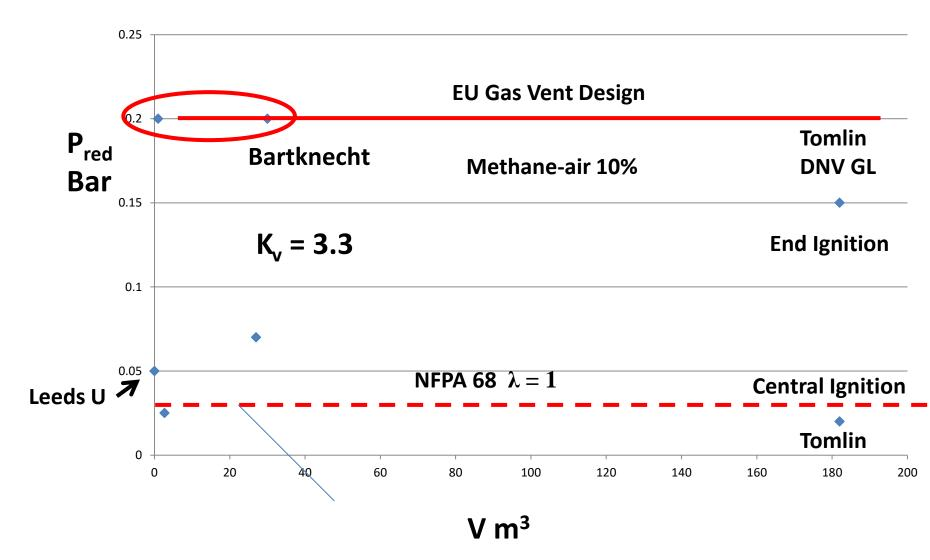
Fakandu, B., Tomlin, G., Phylaktou, H.N., Andrews, G.E., U. Leeds

0.8 **EU Vent design** 0.7 $\mathbf{P}_{\mathsf{red}}$ $K_{v} = 3.7 - 4.3$ Bar Bartknecht 0.6 Donat 0.5 **Propane-Air** 0.4 4.2% 0.3 Howard 0.2 NFPA 68 $\lambda = 1$ Bromma 0.1 Leeds U 0 50 0 100 150 200 V m³

12th International Symposium on Hazards, Prevention and Mitigation of Industrial Explosion (12th ISHPMIE 2018), August 12-17, 2018, KANSAS CITY, USA

12th ISHPMIE 2018

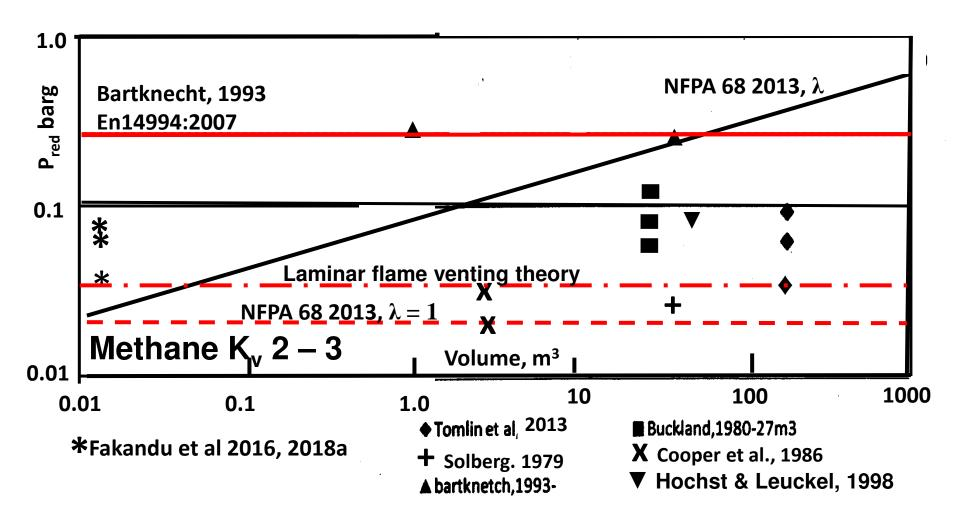
Fakandu, B., Tomlin, G., Phylaktou, H.N., Andrews, G.E., U. Leeds



12th International Symposium on Hazards, Prevention and Mitigation of Industrial Explosion (12th ISHPMIE 2018), August 12-17, 2018, KANSAS CITY, USA

12th ISHPMIE 2018

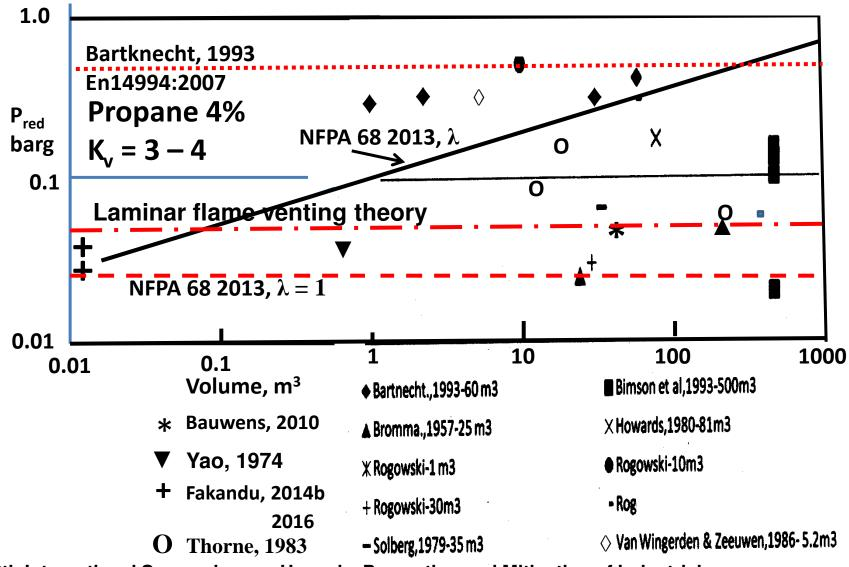
Fakandu, B., Tomlin, G., Phylaktou, H.N., Andrews, G.E. , U. Leeds



12th International Symposium on Hazards, Prevention and Mitigation of Industrial Explosion (12th ISHPMIE 2018), August 12-17, 2018, KANSAS CITY, USA 12th IS

12th ISHPMIE 2018

Fakandu, B., Tomlin, G., Phylaktou, H.N., Andrews, G.E., U. Leeds



12th International Symposium on Hazards, Prevention and Mitigation of Industrial Explosion (12th ISHPMIE 2018), August 12-17, 2018, KANSAS CITY, USA

12th ISHPMIE 2018

Fakandu, B., Tomlin, G., Phylaktou, H.N., Andrews, G.E. , U. Leeds

CONTENTS

- **1. Vent Area for Different Volumes: Dimensionless Terms**
- 2. The use of the vessel surface area, A_s , in NFPA68.
- 3. The vessel volume effect indirectly included in the turbulence factor in NFPA68.
- 4. Vessel volume effect in dust explosion venting
- 5. The vessel volume effect in the self acceleration term in NFPA 69, critical volume for onset of self acceleration.
- 6. Review of Experimental Data as P_{red} v. $1/K_v$ or A_v/A_s for vessel of different volume
- 7. Review of Experimental Data on the Volume Effect for Gas Explosion Venting at low P_{stat} and constant K_v

8. Conclusions

12th International Symposium on Hazards, Prevention and Mitigation of Industrial Explosion (12th ISHPMIE 2018), August 12-17, 2018, KANSAS CITY, USA

The Influence of Vessel Volume at Constant K, **for Vented Gas Explosions** Fakandu, B., Tomlin, G., Phylaktou, H.N., Andrews, G.E., **U. Leeds**

Conclusions on the influence of volume.

The influence of vessel volume is low and the NFPA 68 2013 λ corrections for cellular flame self acceleration of flames and external explosions give far to high an influence of vessel volume which is not supported by experiments. The NFPA68 (2013) gas venting design procedures have a volume dependence from the self acceleration term that is not supported by experimental data.

Bartknecht's results are abnormal relative to other results with larger volumes.

Bartknecht's high values for P_{red} are NOT due to his use of relatively large volumes in his experiments, as experiments in larger volumes do not find these high P_{red} .

12th International Symposium on Hazards, Prevention and Mitigation of Industrial Explosion (12th ISHPMIE 2018), August 12-17, 2018, KANSAS CITY, USA 1

12th ISHPMIE 2018