

This is a repository copy of *Effect of surface-tailored biocompatible organoclay on the bioavailability and mineralization of polycyclic aromatic hydrocarbons in long-term contaminated soil.*

White Rose Research Online URL for this paper: http://eprints.whiterose.ac.uk/131065/

Version: Accepted Version

Article:

Biswas, B., Sarkar, B. orcid.org/0000-0002-4196-1225, Faustorilla, M.V. et al. (1 more author) (2018) Effect of surface-tailored biocompatible organoclay on the bioavailability and mineralization of polycyclic aromatic hydrocarbons in long-term contaminated soil. Environmental Technology and Innovation, 10. pp. 152-161. ISSN 2352-1864

https://doi.org/10.1016/j.eti.2018.01.013

© 2018 Elsevier B.V. This is an author produced version of a paper subsequently published in Environmental Technology and Innovation. Uploaded in accordance with the publisher's self-archiving policy. Article available under the terms of the CC-BY-NC-ND licence (https://creativecommons.org/licenses/by-nc-nd/4.0/)

Reuse

This article is distributed under the terms of the Creative Commons Attribution-NonCommercial-NoDerivs (CC BY-NC-ND) licence. This licence only allows you to download this work and share it with others as long as you credit the authors, but you can't change the article in any way or use it commercially. More information and the full terms of the licence here: https://creativecommons.org/licenses/

Takedown

If you consider content in White Rose Research Online to be in breach of UK law, please notify us by emailing eprints@whiterose.ac.uk including the URL of the record and the reason for the withdrawal request.



Accepted Manuscript

Effect of surface-tailored biocompatible organoclay on the bioavailability and mineralization of polycyclic aromatic hydrocarbons in long-term contaminated soil

Bhabananda Biswas, Binoy Sarkar, Maria Vilma Faustorilla, Ravi Naidu



PII: DOI: Reference:	S2352-1864(17)30329-2 https://doi.org/10.1016/j.eti.2018.01.013 ETI 205
To appear in:	Environmental Technology & Innovation
Revised date :	5 October 2017 24 January 2018 26 January 2018

Please cite this article as: Biswas B., Sarkar B., Faustorilla M.V., Naidu R., Effect of surface-tailored biocompatible organoclay on the bioavailability and mineralization of polycyclic aromatic hydrocarbons in long-term contaminated soil. *Environmental Technology & Innovation* (2018), https://doi.org/10.1016/j.eti.2018.01.013

This is a PDF file of an unedited manuscript that has been accepted for publication. As a service to our customers we are providing this early version of the manuscript. The manuscript will undergo copyediting, typesetting, and review of the resulting proof before it is published in its final form. Please note that during the production process errors may be discovered which could affect the content, and all legal disclaimers that apply to the journal pertain.

1	Effect of surface-tailored biocompatible organoclay on the bioavailability and
2	mineralization of polycyclic aromatic hydrocarbons in long-term contaminated soil
3	Bhabananda Biswas ^{1,3†} , Binoy Sarkar ^{1*} , Maria Vilma Faustorilla ¹ , Ravi Naidu ^{2,3}
4	¹ Future Industries Institute, University of South Australia, Mawson Lakes, 5085, SA,
5	Australia
6	² Global Centre for Environmental Remediation, the University of Newcastle, Callaghan,
7	2308, NSW, Australia
8	³ Cooperative Research Centre for Contamination Assessment and Remediation of the
9	Environment, ACT Building, the University of Newcastle, Callaghan, 2308, NSW,
10	Australia
11	* Present address: Department of Animal and Plant Sciences, The University of Sheffield,
12	Western Bank, Sheffield, S10 2TN, United Kingdom
13	
14	

[†] Corresponding Author: E-mail: <u>Bhaba.Biswas@unisa.edu.au</u>; P: +61 08 830 25181

15 Abstract

A surface-tailored organoclay (palmitic acid-tailored Arquad[®]-modified bentonite, ABP) was 16 prepared for the selective adsorption of cadmium in the presence of PAH contaminants in a 17 long-term contaminated soil. The efficiency of the organoclay (ABP) and the effect of its 18 19 parent clays were assessed regarding the microbial viability, metal immobilization and PAHs 20 bioavailability and biodegradation in a long-term (70 days) soil incubation study. The 21 surface-tailored organoclay (ABP) increased the bacterial growth by 5 - 7 fold than the 22 control and parent clay-amended soil. With an increased effect of aging, the ABP immobilized more Cd from the soil solution (2-folds higher than the control soil), and 23 24 simultaneously increased the bioavailability (1.6 - 1.8 fold) of low molecular weight PAHs 25 related to the control soil and the parent clay-amended soils. The surface-tailored organoclay (ABP) could also increase the mineralization of ¹⁴C-labelled phenanthrene by ca. 1.3-fold 26 27 relative to the control experiment under a 25-days of incubation.

28 Keywords: Surface-tailored organoclay; Polycyclic aromatic hydrocarbon; Bioavailability;29 Biodegradation

30 1. Introduction

31 Bioremediation of soils and waters contaminated with polycyclic aromatic hydrocarbons (PAHs) by employing microorganisms can be a serious challenge in the presence of heavy 32 33 metals because of the potential metal toxicity to the degrading microorganisms (Olaniran et al., 2013; Vig et al., 2003). The metal-PAH mixed contaminated situations are often 34 witnessed in the gasworks sites and motor smelting areas (Brown and Peake, 2006; 35 36 Thavamani et al., 2012). Material-based adsorption of metals for supporting the viability and 37 facilitating the degradability of microorganisms could help to improve biodegradation, but might not be a suitable option when the adsorbents fix PAHs also in a non-selective manner. 38 39 The bioavailability of PAHs would be an important issue following their adsorption on the added materials, which would make the removal of PAHs ineffective. However, an 40 41 adsorbent, which could bind metal selectively without reducing the bioavailability of PAHs, would be efficient to drive the biodegradation in a mixed contaminated situation (Biswas et 42 43 al., 2016; Malakul et al., 1998; Mandal et al., 2016). The adsorbent should also be compatible 44 with the degrading microorganisms in the soils and sediments to maintain a congenial microenvironment for microorganism, which could deliver an effective bioremediation 45 46 process.

A surface-tailored organoclay (fatty acid-grafted Arquad[®]-modified smectite) was previously developed and characterized by the current authors (Biswas et al., 2015, 2016; Mandal et al., 2016). The material showed a selective binding of Cd in a phenanthrene-Cd mixed contaminated situation (Biswas et al., 2016). This clay-based product also showed a higher biocompatibility to bacteria in an aqueous suspension (Mandal et al., 2016) and a field soil (Biswas et al., 2015). However, the biodegradation of PAHs in long-term real contaminated aged soils with the aid of the designer adsorbent was not studied before. It could be more

challenging to achieve an efficient biodegradation in the aged soil due to (i) the lower 54 55 bioavailability of PAHs, and (ii) a low microbial activity of native microorganisms (Cébron 56 et al., 2013; Juhasz et al., 2014). The potential application of the newly developed surface-57 tailored organoclay in the long-term contaminated soil therefore requires assessment in light 58 of microbial viability of the native and inoculated bacteria, immobilization of metals, and the 59 bioavailability and biodegradation of PAHs at a temporal scale. The low molecular weight 60 (LMW, 2-3 benzene rings) PAHs are more susceptible to biodegradation than the high 61 molecular weight ones (HMW, >3 benzene rings) (Semple et al., 2003). However, how these 62 PAHs would behave in terms of their bioavailability over time in the surface-tailored 63 organoclay-amended soils should also be investigated.

The aim of this study therefore was to evaluate the potential of the surface-tailored organoclay to enhance biodegradation of PAHs in a long-term contaminated soil over a long incubation period (70 days) through the assessment of (i) the viability of PAH-degrading bacteria, (ii) metal immobilization, and (iii) bioavailability of total PAHs and biodegradation of LMW PAHs.

69

70 **2. Materials and methods**

71 **2.1 Clay products, soil preparation and microcosm setup**

The powder form of raw and modified clay products (B = bentonite, $AB = Arquad^{\text{®}}$ -treated bentonite, and $ABP = Arquad^{\text{®}}$ -palmitic acid treated bentonite) were obtained from the desiccator-stored stock. The preparation and characterization of these materials have been reported elsewhere (Biswas et al., 2015, 2016; Mandal et al., 2016).

A long-term PAH-contaminated soil was selected based on its physicochemical 76 77 characteristics and the total PAH content (Juhasz et al., 2014). The soil was collected from a 78 mine site of South Australia. It had a low clay content (Texture (adjusted to 100% upon organic carbon removal): clay = 4%, silt = 8%, and sand = 88%; organic carbon = 2.1%). The 79 80 low-clay content soil was chosen because it would likely decipher a more prominent effect of 81 the added clay adsorbents into the soil. The soil physicochemical properties are given in 82 Supplementary Information, SI 1. The soil was incubated in a dark glass jar for the assessment of the bioavailability of contaminants with an aging effect (70 days). Briefly, soil 83 84 (30 g) was amended with clay adsorbents at the loading rates of (i) 1% and (ii) 5%, and the 85 mixture was conditioned at 30% of water holding capacity (WHC) of the soil upon agitating on an end-over-end shaker for 5 days. Soil without any clay adsorbent served as the control 86 treatment. After conditioning, Cd (150 mg kg⁻¹ soil) as Cd(NO₃)₂ (> 99% purity, Chem-87 supply, Australia) was spiked and mixed for another 24 h. At this stage, the moisture level 88 89 was increased and maintained at 60% of WHC throughout the incubation period (70 days). 90 Soil sub-samples were withdrawn from the microcosms in triplicate at days 7, 35 and 70 for conducting various analyses as discussed in the following sections. 91

92 **2.2 Bacterial viability in clay-amended soil**

Soil (1 g) was dispersed in a solution (10 mL) of sodium hexametaphosphate (35 g L^{-1}) and sodium carbonate (7 g L^{-1}) by vigorous shaking on an orbital shaker at 300 rpm overnight (Pascaud et al., 2012). The bacterial growth was measured by counting the colony forming units (CFU) on plates containing nutrient agar media after 3-5 days of incubation at 25 °C.

97 2.3 Bioavailability of Cd

To measure the bioavailability of Cd in the contaminated soil, a dilute electrolyte (1 mM 98 99 $Ca(NO_3)_2$) based single extraction procedure was followed (Basta and Gradwohl, 2000; 100 Sarkar et al., 2012). In brief, Ca(NO₃)₂ (1 mM prepared in Milli-Q water (resistivity 18.2 M Ω .cm), pH = 6.2) was mixed with the soil (1 g) (soil: extractant = 1:5) in a 10 mL capacity 101 polypropylene centrifuge tube. After gentle shaking on a reciprocal shaker for 24 h at 23 °C, 102 103 the mixture was centrifuged at 3400 ×g for 20 min, and the clear supernatant was collected 104 into plastic vials. The Cd concentration was measured in the filtered solution (through 0.45 µm nylon membrane, Agilent Australia) using inductively coupled plasma mass spectrometry 105 106 (ICP-MS) (model: 7500c, Agilent Technologies, USA).

107 **2.4 Concentration of HPCD-extractable PAHs**

A non-exhaustive solvent hydroxypropyl- β -cyclodextrin (HPCD) was used as an extractant 108 109 of the bioavailable fraction of PAHs in the soils. Soil (1 g) was extracted with the following 110 conditions: 1:20 soil: solvent ratio, HPCD (40 mM in Milli-Q water), incubation for 20 h at 25 °C with shaking at 200 rpm (Reid et al., 2000). After centrifugation (3400 ×g for 20 min), 111 112 the supernatant was decanted completely, and the pellet (soil) was freeze-dried. The residual 113 concentration of PAHs in the pellet following HPCD-extraction (not readily bioavailable) 114 was measured by following an exhaustive extraction procedure using an accelerated solvent extraction system (ASE[®] 200, Dionex, USA). The ASE[®] protocol (Application Note 313) was 115 116 followed (Richter et al., 1994). This met the standard of US EPA method 3545. In brief, soil (1 g) was taken into a stainless-steel $ASE^{\mathbb{R}}$ cell and spiked with a surrogate (2,3-117 benzofluorene) (\geq 98% purity, Sigma-Aldrich, Australia) (1 mg L⁻¹ in acetone). 118 119 Dichloromethane-acetone (1:1 v/v) was used as the extracting solvent. After the automated extraction cycle completed, the extract was collected in a dark vial (20 mL). At this stage, the 120

extract was stored at 4 °C until all samples were extracted over the entire incubation period. The stored extract was dehydrated with anhydrous Na_2SO_4 and evaporated under a gentle flow of N_2 (solvent evaporator, Dionex SE 500, USA). The residual PAH was then redissolved in n-pentane (2 mL) (UniSolv[®] grade, Merck, Germany) with an internal standard ortho-terphenyl (AccuStandard[®], USA) and stored at -20 °C until the gas chromatographic analysis on the next day. Calibrated glass syringes (Agilent Australia) were used in all the handling procedures.

A gas chromatography system equipped with flame ionization detector (GC-FID) (Model 128 6890A, Agilent Technologies, USA) was used to measure the PAH concentration. The 129 column (12 m \times 0.22 mm ID HT5 0.1 µm) was run in constant flow mode at 2.0 mL min⁻¹. 130 The oven temperature was set at 34 °C for 5 min, raised to 300 °C at ramp 15 °C min⁻¹ and 131 held for 5 min. The inlet and detector temperatures were set at 275 °C and 320 °C, 132 respectively. For the detector, hydrogen and airflow were 40 and 450 mL min⁻¹, respectively. 133 Nitrogen (15 mL min⁻¹) and ultrapure helium (60 mL min⁻¹) (13.98 psi) were used as the 134 135 make-up and carrier gas, respectively. The concentration of PAH was measured against the external standard (16 PAHs, AccuStandard[®], USA) with the reference of the internal 136 standard. Using the ASE extraction followed by GC analysis, about 61-91% (mean 77.3%, 137 138 median 78.2%) recovery of the surrogate was obtained (Supplementary Information, SI 2). The low molecular weight (LMW) PAHs (2-3 benzene rings) and high molecular weight 139 140 (HMW) PAHs (>3 benzene rings) of 16 PAHs were estimated as the sum of compounds at each category. List of PAHs in each category is provided as Supplementary Information (SI 141 142 3).

143 **2.5 Mineralization of LMW PAHs**

In a preliminary experiment, the impact of the direct inoculation of a model PAH-degrading 144 bacterium Mycobacterium gilvum VF1 on the total microbial respiration was tested 145 146 (Supplementary Information, SI 4). The growth of M. gilvum could be favored by the 147 amendment of clay minerals since this bacterial species could utilize clay fraction more efficiently than sand for their niche building (Uyttebroek et al., 2006). However, in this study, 148 149 the direct inoculation of *M. gilvum* to the PAH-contaminated aged soil increased the 150 microbial respiration by only 0.8–6% in comparison to the uninoculated control, which was 151 not a significant improvement (p > 0.05) (Supplementary Information, SI Figure 3). 152 Therefore, the mineralization of PAHs was tested in the clay-amended soil without any 153 bacterial augmentation. In this case, the native microorganisms played the key biodegradation 154 role unless otherwise any non-biological factor contributed in the process. The possibility of photodegradation was minimized by conducting the experiments in dark conditions. 155

156 The biodegradation of LMW PAHs by the native microbial consortia was assessed by tracing the mineralization of a model ¹⁴C-labelled compound - phenanthrene. The carbon tracer (¹⁴C) 157 (phenanthrene-9-¹⁴C, the structure is provided as Supplementary Information, SI 5) is located 158 159 at the K-region of phenanthrene, which is the most favorable site for oxidative attack by the 160 degrading bacteria (Hadibarata et al., 2009). Unlabelled phenanthrene or any other carbon source was not supplied to the microcosm soil. Therefore, a direct estimation of ¹⁴C as ¹⁴CO₂ 161 162 would indicate the proportional breakdown of phenanthrene and other readily bioavailable 163 LMW PAHs in the contaminated soil. Each microcosm in duplicate was prepared with the clay-mixed soil (2 g soil with 5% loading of clay products, see section 2.1 for the preparation 164 of soil-clay mixture). A partial soil mixing method was followed for spiking the ¹⁴C-165 phenanthrene tracer (Brinch et al., 2002). In brief, ¹⁴C-phenanthrene (100 µL) (stock: 20 kBq 166

167 mL⁻¹, dissolved in acetone) was spiked into a portion of soil (0.5 g) in a 20 mL amber glass 168 vial. Following the evaporation of acetone, 1.5 g of soil was mixed with the initial 0.5 g soil, 169 which was the equivalent of 2 kBq radioactivity in 2 g soil (equivalent to approx. 0.09 mg 170 phenanthrene kg⁻¹ soil). A preliminary experiment showed that the spiked radioactivity was 171 sufficient to trace ¹⁴CO₂ in a β -counter throughout the incubation period (lower detection 172 limit = 25.6 disintegrations per minute).

173 The vial was then placed in a side-armed biometric flask for measuring the respiration (Supplementary Information, SI 6). The incubation period was counted at this stage as "zero 174 day" and the incubation was kept until the cumulative respiration reached a plateau at ~ 25 175 The side arm of the flask was filled with NaOH (0.5 M, 1 mL) for trapping the 176 days. evolved CO₂. The alkali was collected periodically into a 20 mL Liquid Scintillation 177 178 Counting (LSC) vial, and 1 mL alkali was further used to wash the bottom of the side arm. The wash-out was also taken into the LSC vial and mixed with 5 mL LSC cocktail (Ultima 179 180 Gold, Perkin-Elmer, USA). The activity of the mixture was measured in LSC β -counter (Tri-181 carb liquid scintillation counter, PerkinElmer, USA) following an 8 h dark incubation for 182 removing any chemiluminescence.

183 **2.6 Kinetics of biodegradation**

First-order kinetics often fits with the biodegradation of LMW PAHs in soils (Crampon et al., 2014). However, considering the extended lag-phase (see section 3.5) and the microbial viability relative to the clay amendments, we used a "logistic model" following the principle of the "Lag-phase model" (FOCUS, 2006). The following equation (Eq. 1) was applied:

188
$$C = C_0 \left[\frac{a_{max}}{a_{max} - a_0 + a_0 e^{(rt)}} \right]^{\frac{a_{max}}{r}}$$
....(1)

189 where, C is the total amount of PAH (mg kg⁻¹) present at time *t* (day), C₀ the total amount of 190 PAH (mg kg⁻¹) applied at t = 0, a_{max} the maximum value of degradation constant (reflecting 191 microbial activity), a_0 initial value of degradation constant, *r* microbial growth rate.

192 The biodegradation constant (a_{max}) would also lead to obtain the half-life $(DT_{1/2})$ of 193 biodegradation using Eq. 2:

194
$$DT_{1/2} = \frac{1}{r} ln \left[1 - \frac{a_{max}}{a_0} \left(1 - 2^{r/a_{max}} \right) \right]$$
....(2)

195 **2.8 Graphical presentation and statistical analysis**

All graphical presentations were produced by using Microsoft[®] Excel[®] 2013. The statistical analyses of the effect of treatments on bacterial viability, Cd adsorption, and bioavailability and biodegradation of PAHs were performed using IBM SPSS Statistics 20 software package (IBM Corporation, USA). The following analyses were obtained: Analysis of variance (ANOVA), and posthoc analysis with Duncan's multiple range test at 95% confidence level (p < 0.05).

203 **3. Results and discussion**

204 **3.1 Bacterial viability in clay amended long-term contaminated soil**

The addition of Arquad[®]-palmitic acid treated bentonite (ABP) significantly enhanced the bacterial viability in the PAH-contaminated soil (Figure 1). Among the three sampling occasions in the unamended control soil, the highest growth of bacteria was found at day 35 $(1.6 \times 10^6 \pm 4.6 \times 10^5 \text{ CFU g}^{-1})$. The growth curve followed a typical 'growth and decline' pattern at the end of 70 days incubation. The addition of 1% of raw bentonite (B) and

210 Arquad[®]-treated organoclay (AB) did not significantly change the bacterial growth at day 35 $(1.4 \times 10^6 \pm 0.5 \times 10^2 \text{ and } 1.9 \times 10^6 \pm 4.1 \times 10^5 \text{ CFU g}^{-1} \text{ in the case of B and AB, respectively).}$ 211 212 However, a similar loading (1%) of ABP increased the bacterial count by more than two folds $(3.5 \times 10^6 \pm 2.0 \times 10^5 \text{ CFU g}^{-1})$, which was significantly higher than the no clay control 213 (NC) and other clay treatments (B and AB) (p < 0.05). A higher loading (5%) of the 214 215 organobentonite (AB) rather reduced the bacterial growth at day 35, due to the potential toxic 216 effects of the surfactant on bacterial cells (Sarkar et al., 2013; Ugochukwu et al., 2014). 217 However, the surface-tailored organobentonite (ABP) became highly biocompatible and 218 growth-inducer when applied at the higher loading rate (5%). The ABP treatment showed $1.0 \times 10^7 \pm 3.0 \times 10^6$ CFU g⁻¹, which was as much as six, five and seven-folds higher than that 219 in the control (NC), B and AB treatments, respectively (Figure 1). 220

221

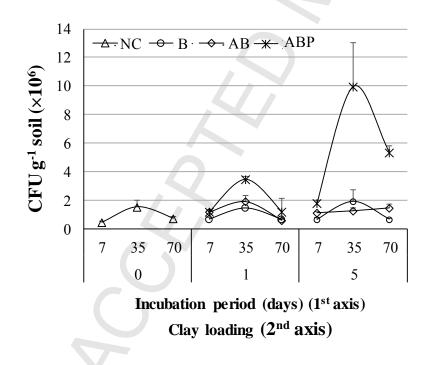


Figure 1. Bacterial growth in clay-amended long-term PAH-contaminated soils. Bar represents the standard deviation of mean; n = 3.

225

226 The clay amendments could increase the microbial growth as reported earlier under other soil 227 conditions such as uncontaminated alkaline soil (Froehner et al., 2009). However, in the 228 current study, the native bacteria in the contaminated soil did not proliferate well over the 229 incubation period when amended with the raw bentonite (Figure 1). Cébron et al. (2015) also 230 reported that the microbial density might not increase significantly due to clay addition in a 231 contaminated aged soil which would have a high toxic load of complex PAHs. It was, 232 however, promising that the surface-tailored organoclay (ABP) provided a congenial 233 microenvironment in the low clay-content experimental soil used in this study, and thus 234 demonstrated a significantly higher bacterial count (Figure 1). Along with the density of 235 potential PAH-degrading bacteria, their community structure is also an important factor that would control the long-term effect of any clay addition to the contaminated soil (Cébron et 236 237 al., 2015). Therefore, a concurrent microbial diversity study in the clay-amended soils should 238 be conducted in the future. Nevertheless, the higher microbial growth obtained in the current 239 study might lead to an enhanced biodegradation of PAHs in the contaminated soil.

240 3.3 Bioavailability of Cd in contaminated soil

The bioavailability of Cd in the PAH-contaminated soil was very low $(1.0 - 1.6 \text{ mg kg}^{-1} \text{ soil})$. 241 However, this small bioavailable fraction of Cd in the soil solution could still be harmful to 242 243 the microorganisms (Olaniran et al., 2013; Vig et al., 2003). It should also be noted that the 244 available chemical extraction-based techniques for the bioavailability assessment of metals in 245 soil microbial toxicity studies might remain largely variable (Giller et al., 1998; Smolders et al., 2009). In the current study, a 1 mM Ca(NO₃)₂ solution (pH = 6.2) was used for extracting 246 247 Cd, which might separate only the soil solution fraction of Cd and thus simulate the Cd that is 248 readily available to the soil microorganisms (Basta and Gradwohl, 2000). With the progress

of incubation, the bioavailability of Cd slightly increased in the control soil $(1.6 \pm 0.04 \text{ mg})$ 249 kg⁻¹ at day 70 against 1.0 ± 0.1 mg kg⁻¹ at day 7). Without any clay amendment, a similar 250 trend was reported by Houben et al. (2013) who observed an increase in Cd release in the 251 solution phase of a sandy soil with the progression of incubation time. However, the addition 252 253 of clay products significantly altered the bioavailability pattern of Cd in the PAH-254 contaminated soil in the current study (Figure 2). A low loading (1%) of raw bentonite (B) 255 and the surface-tailored organoclay (ABP) reduced the Cd bioavailability significantly (p <0.05). In this condition, at day 35, Cd was detected as low as 1.09 ± 0.02 mg kg⁻¹ in 256 bentonite-amended soil and 1.18 ± 0.03 mg kg⁻¹ in ABP-amended soil against 1.32 ± 0.01 mg 257 kg⁻¹ in the control soil and 1.31 ± 0.03 mg kg⁻¹ in the AB-amended soil. This trend prevailed 258 at day 70 also (Figure 2). At day 70, the available fraction of Cd was 0.72 ± 0.11 mg kg⁻¹ in 259 bentonite-amended soil and 0.74 ± 0.07 mg kg⁻¹ in ABP-amended soil against 1.61 ± 0.04 mg 260 kg⁻¹ in control soil and 1.0 ± 0.06 mg kg⁻¹ in AB-amended soil, which clearly indicated a 261 greater amount of Cd immobilization by the raw and surface-tailored bentonite. The 5% 262 loading of B and ABP further reduced the Cd concentration in the soil solution over the entire 263 incubation period (0.64 – 1.1 mg kg⁻¹ in B-amended soil, and 0.8 - 1.1 mg kg⁻¹ in ABP-264 amended soil). The Arquad[®]-clay (AB) also showed a strong adsorption affinity to Cd at the 265 5% loading rate of this material. A small amount of Cd $(0.4 - 0.5 \text{ mg kg}^{-1})$ was released from 266 the AB-amended soil over the 70-day incubation period (Figure 2). It has been reported 267 268 however, that Cd adsorption by AB in aqueous suspension was poor (Biswas et al., 2016). Due to the double alkyl chain of Arguad[®] and the increased positive charge on AB surface. 269 this organoclay could adsorb anionic contaminants such as oxyanionic form of arsenic in soil 270 271 (Sarkar et al., 2012). The increased positive charge might repel cationic Cd and reduce adsorption. However, in the current study, Cd was spiked to the PAH-contaminated sandy 272 soil where the speciation of Cd could be affected both by the soil properties and clay 273

amendments (Meers et al., 2005). Only the higher loading rate of AB (5%) immobilized more 274 275 Cd than B and ABP in the soil. It indicated that the organic surfactant contained in the 276 organoclay might play an important role on Cd adsorption and speciation specially when 277 exposed to PAH-contaminated soil. This seeks a further investigation. However, since the 278 viability of microorganisms is important for enhancing PAH biodegradation, the Arquad-279 organoclay (AB) showed significant toxic effects (Figure 1), which eventually ruled out the 280 importance of a higher Cd immobilization by this material. In contrast, although the raw 281 bentonite and the surface-tailored organobentonite (ABP) adsorbed similar amounts of Cd 282 over the 70-day aging of the soil (Figure 2), a highly supportive microbial environment was 283 created only in the case of ABP-amended soil (Figure 1) (Biswas et al., 2015; Mandal et al., 284 2016). The ABP showed specific adsorption of Cd in the PAH-Cd mixed contaminated 285 system, which could maintain a greater fraction of PAHs in bioavailable forms in comparison 286 to the raw bentonite (Biswas et al., 2016).

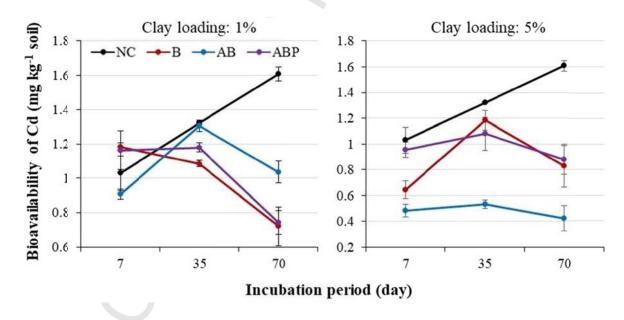


Figure 2. Cd bioavailability in clay-amended PAH-contaminated soils. Bars represent the standard deviation of the mean; n = 3.

290 **3.4 Concentration of bioavailable PAHs**

291 The biodegradation of PAHs strongly depends on the bioavailability of the compounds in the 292 soil (Crampon et al., 2014; Juhasz et al., 2014). A large fraction of PAHs might remain 293 unavailable to the PAH-degrading microorganisms by entering into the soil pores or by 294 making strong chemical bonds with various soil components. This could potentially 295 constraint the complete removal of PAHs from a contaminated soil. Several methods are 296 available to assess the microbial availability of PAHs in soils, but none of them can fully 297 correlate with the biodegradation potential of the contaminants (Swindell and Reid, 2006). The HPCD extraction is preferentially used for simulating the readily bioavailable fraction of 298 299 PAHs in soils and sediments (Juhasz et al., 2014; Reid et al., 2000). In this study, the PAH 300 concentration in the pellet (residual fraction) after HPCD extraction was also extracted using 301 exhaustive solvents (section 2.4). The residual fraction of PAHs following the HPCD extraction is not supposed to be available to the functional microorganisms (Reid et al., 302 303 2000). However, the residual apparently unavailable fraction could be brought into the 304 bioavailable fraction by amending the soil with the surface-tailored organoclay (Biswas et al., 305 2016). The organoclay product (ABP) was proven to be a biocompatible material to the 306 native soil microorganisms (Biswas et al., 2015) and a PAH-degrading bacterium M. gilvum 307 (Mandal et al., 2016). Also, a higher bioavailability of phenanthrene (an LMW PAH) was 308 observed in the Cd-phenanthrene mixed-contaminated situation (Biswas et al., 2015; Mandal 309 et al., 2016). In the current study also, the ABP showed prominent influences on the amount 310 of readily bioavailable and residual fraction of PAHs in the long-term contaminated soil 311 (Figure 4).

Both the organoclays (AB and ABP at 1% loading) showed a lesser bioavailability of LMW
PAHs (HPCD extractable) than the control treatment and raw bentonite (B) at the beginning

of the incubation (day 7) (Figure 3). However, these differences were not statistically 314 significant (p > 0.05) (Figure 3). With the progress of aging (incubation), the organoclays 315 316 released the LMW PAHs back into the bioavailable phase, and thus resulted in a lesser 317 residual amount (dichloromethane-acetone extractable; ASE method). However, this trend 318 was not observed in the case of control (NC) and bentonite-amended soils (at day 70: ABP $289 \pm 53 \text{ mg kg}^{-1}$, compared to AB $313 \pm 66 \text{ mg kg}^{-1}$, B $308 \pm 31 \text{ mg kg}^{-1}$ and NC $350 \pm 4 \text{ mg}$ 319 kg⁻¹ soil). The surface-tailored organoclay (ABP) even significantly increased the 320 bioavailable fraction of LMW PAHs (p < 0.05) when applied to the soil at a higher loading 321 322 rate (5%) (Figure 3). This was indicated by the smaller residual fraction of PAHs following HPCD extraction at the end of 70 days (ABP $218 \pm 71 \text{ mg kg}^{-1}$, AB $247 \pm 6.0 \text{ mg kg}^{-1}$, and B 323 $404 \pm 101 \text{ mg kg}^{-1}$ soil). After the 70 days long incubation, the influence of AB on the 324 325 bioavailability of LMW PAHs was also prominent because the rate of PAH desorption could increase over the aging period (Crocker et al., 1995). However, ABP would be most preferred 326 327 for a practical bioremediation application because it was able to reduce the Cd toxicity by 328 arresting the metal cations on the fatty acid functional groups which were grafted in the interlayers of bentonite (Biswas et al., 2016). The engineered material simultaneously held 329 330 the LMW PAHs (e.g., phenanthrene) on the outer surfaces, but due to an weak interaction force the compounds could release back into the soil solution and become available to the 331 332 microorganisms (Biswas et al., 2016).

In contrast to LMW PAHs, the HMW PAHs showed a different pattern in their residual contents (dichloromethane-acetone extractable) (Figure 3). HMW PAHs could be sequestrated strongly within the soil particles and humin because of their relatively higher aromaticity and lower polarity (Northcott and Jones, 2001). The raw bentonite-amended soil (1% loading) showed a lesser extractability of HMW PAHs by the exhaustive solvents than the control soil (NC), AB and ABP (Supplementary Information, SI Figure 6). Therefore, it

could be an underestimation of HMW PAHs in the residual fraction (loading 1%, Figure 3) 339 340 due to the poor extractability of these compounds. However, with the increase of loading 341 rates (5%), the extractability improved (Supplementary Information, SI Figure 6). In this 342 case, the modified clay product (ABP) also reduced the amount of HMW PAHs in the 343 residual fraction at the end of 70 days by 28.7% (Figure 3). As expected, the HMW PAHs 344 were more reserved in the soil matrices than LMW PAHs. In biodegradation, the available 345 LMW PAHs are preferentially utilized by the microorganisms (Haritash and Kaushik, 2009). 346 Therefore, a direct tracing of these LMW PAHs at the time of biodegradation could mimic 347 the efficiency of the microbial degradation of the contaminants among different treatments. 348 On the other hand, the fate of HMW PAHs mainly depends on the preferential biodegradation of readily available LMW PAHs (Desai et al., 2008). However, the complexity in the field-349 contaminated soil may not mimic a direct relation between the degradation kinetics of LMW 350 351 and HMW PAHs (Desai et al., 2008), which would need a further investigation.

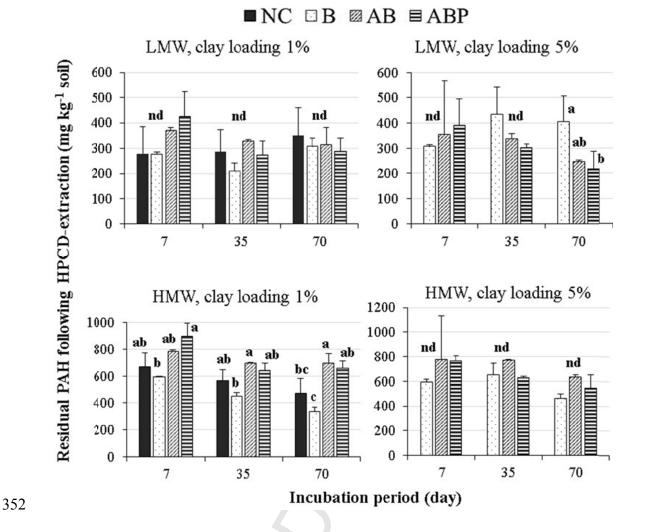


Figure 3. HPCD-extractable fractions of PAHs in long-term PAH-contaminated soil amended with raw and modified clays. LMW = Low molecular weight; HMW = High molecular weight. PAHs represent the sum of either LMW or HMW PAHs. List of PAHs in each category is provided as Supplementary Information (SI 3). The bars represent the standard deviation of mean; n = 3. Different alphabets indicate the significant difference at p < 0.05measured by Duncan's test.

360 3.5 Mineralization of ¹⁴C-labelled phenanthrene

Employing the native soil microbial community, the biodegradation of model LMW PAH (¹⁴C-phenanthrene) was enhanced significantly (p < 0.05) by the addition of the surfacetailored organoclay (ABP) (Figure 4). At the end of 25 days of incubation, ABP showed 53.4 $\pm 5.1\%$ mineralization against 40.11 $\pm 3.2\%$ and $35.1 \pm 2.3\%$ in the case of control treatment (NC) and AB amended soil, respectively. The raw bentonite (B) had also shown a similar effect on phenanthrene mineralization (58.7 $\pm 2.1\%$), which was not significantly different (p> 0.05) from that of the ABP (Figure 4).

368

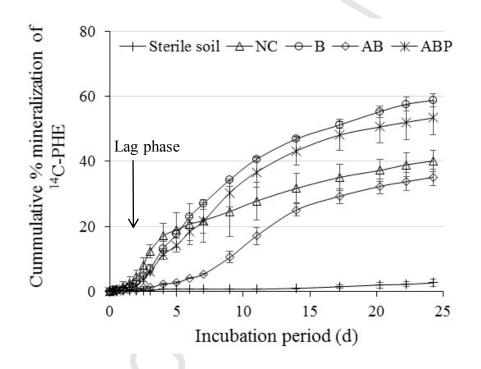


Figure 4. Mineralization of ¹⁴C-phenanthrene in the field PAH-contaminated soil amended with raw and modified clays. Bars represent the standard deviation of mean at each sampling point; n = 3.

373 The 25-day long experiment also showed a kinetically different phenanthrene mineralization 374 patterns among the treatments (Table 1). Both the organoclays (AB and ABP) showed a slow 375 mineralization rate by the native microbial consortia initially (day 4, Figure 4 and 5) compared to the control (NC) and raw bentonite treatment. The heterogeneous surfaces of 376 377 clays and soil matrices could lead to a temporal disturbance in the utilization of the target 378 compound by the microorganisms (Semenov et al., 2008). As a result, a noticeable oscillation 379 of the microbial activity was observed in the initial stages (day 0-10) (Figure 5). In the 380 overall incubation period, the control soil did not increase the biodegradation rate (very small 381 a_{max} value) likely due to the early death phase of the degrading microorganisms (Figure 5). Similarly, AB too reduced the biodegradation rate as indicated by a small a_{max} value of 0.02 ± 382 0.002 day⁻¹. The toxicity of AB to soil microorganisms persisted for a longer time (Sarkar et 383 al., 2013) (Figure 4 and 5). However, the surface-tailored organoclay (ABP) enhanced the 384 microbial activity by enhancing the respiration rate significantly (Figure 4). The maximum 385 degradation constant (a_{max}) was calculated as 0.04 ± 0.007 day⁻¹ for ABP, which was similar 386 to B (0.04 \pm 0.002 day⁻¹). The lag-phase model well fitted to the degradation data for all 387 samples with the R^2 value of 0.98-0.99 (Table 1). Although the raw clay (B) and modified 388 389 organoclay (ABP) were not significantly different in their phenanthrene biodegradation rates, 390 the pattern of mineralization indicated that the biocompatible organoclay (ABP) might have a 391 longer positive influence on the microbial growth with the enhanced bioavailability of PAHs (Figure 1 and Figure 3). The ¹⁴C-phenanthrene mineralization results thus supported that the 392 393 raw bentonite (B) produced a little higher bioavailable fraction of PAHs (see day 7, Figure 3) 394 at the beginning of the incubation. However, with the progress of incubation, ABP released 395 more bioavailable fraction of PAHs.

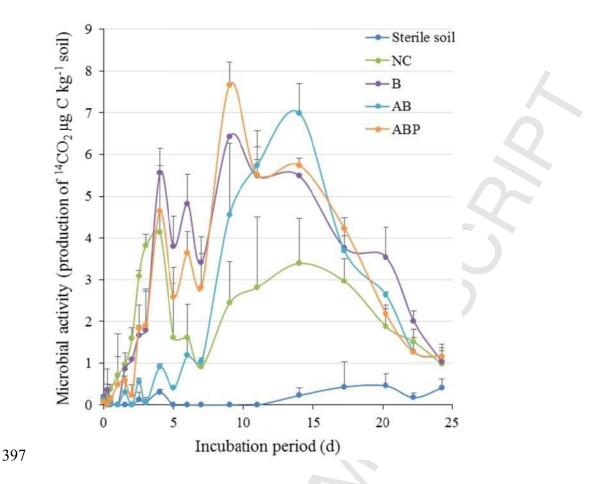


Figure 5. Microbial activity pattern during the mineralization of ¹⁴C-phenanthrene in the field
PAH-contaminated soil amended with raw and modified clays. Bars represent the standard
deviation of mean at each sampling point. For more clarity, see the color figure in the
Supplementary Information, SI8.

- 402 Table 1. Model fitting parameters for the mineralization of ¹⁴C-phenanthrene in the field
- 403 PAH-contaminated soil amended with raw and modified clays

	a _{max}	DT _{1/2} *	R^2	RMSE ^{**}
NC	0.00 ± 0.000	41.05 ± 5.49	0.98 ± 0.00	1.77 ± 0.30
В	0.04 ± 0.002	16.64 ± 0.63	0.98 ± 0.01	2.45 ± 0.38
AB	0.02 ± 0.002	33.50 ± 2.91	0.99 ± 0.00	1.38 ± 0.19
ABP	0.04 ± 0.007	19.27 ± 2.95	0.98 ± 0.00	2.30 ± 0.36

404 * Half-life (Half Dissipation Time); ** Root Mean Square Error

405 **4. Conclusions**

In a sandy field soil contaminated with PAHs, the amendment using the surface-tailored 406 407 organoclay (ABP) increased the bacterial growth significantly more than the parent bentonite 408 and unamended control treatments (p < 0.05). A greater fraction of bioavailable PAHs was 409 also maintained in the ABP-amended soil over a 70-day long incubation period. The mineralization of readily available LMW PAHs was significantly higher in the ABP-amended 410 411 soil than in the control soil. However, the biodegradation efficiency was not as high as the bacterial growth rate between the raw bentonite and modified organoclay-amended soil. This 412 raised a future research question whether microbial functional variability would play a role in 413 414 the degradation process. Future research is therefore recommended to study (a) the molecular level functional variability of microorganisms in the clav-amended soil, and (b) the 415 416 improvement of biocompatibility to microorganisms and biodegradation of PAHs by the surface-tailored organoclay under diverse soil environmental conditions. 417

418

419 Acknowledgments

BB is thankful to the University of South Australia for awarding him an International President's Scholarship. BB also thanks Assoc. Prof Albert Juhasz for providing fieldcontaminated soil and its characteristics. BB thanks Prof Enzo Lombi for his cooperation to prepare safety working procedure in radiation laboratory. The authors thank to CRC CARE Pty Ltd for other operational supports.

425 Supplementary Information

- 426 The supplementary information is available online, which can be obtained via the provided
- 427 link of this journal.

428 **Conflict of interest**

429 The authors declare that they do not have any conflict of interest.

430 **Ethical approval**

431 This article does not contain any studies with human participants or animals performed by

any of the authors.

433

434 **References**

- Basta, N., Gradwohl, R., 2000. Estimation of Cd, Pb, and Zn Bioavailability in SmelterContaminated Soils by a Sequential Extraction Procedure. J. Soil Contam. 9(2), 149164.
- Biswas, B., Sarkar, B., Mandal, A., Naidu, R., 2015. Heavy metal-immobilizing organoclay
 facilitates polycyclic aromatic hydrocarbon biodegradation in mixed-contaminated
 soil. J. Hazard. Mater. 298, 129-137.
- Biswas, B., Sarkar, B., Mandal, A., Naidu, R., 2016. Specific adsorption of cadmium on
 surface-engineered biocompatible organoclay under metal-phenanthrene mixedcontamination. Water Res. 104, 119-127.
- Brinch, U.C., Ekelund, F., Jacobsen, C.S., 2002. Method for spiking soil samples with
 organic compounds. Appl. Environ. Microbiol. 68(4), 1808-1816.
- Brown, J.N., Peake, B.M., 2006. Sources of heavy metals and polycyclic aromatic
 hydrocarbons in urban stormwater runoff. Sci. Total Environ. 359(1–3), 145-155.

448	Cébron,	A., Beguiristain, T., Bongoua-Devisme, J., Denonfoux, J., Faure, P., Lorgeoux, C.,
449		Ouvrard, S., Parisot, N., Peyret, P., Leyval, C., 2015. Impact of clay mineral, wood
450		sawdust or root organic matter on the bacterial and fungal community structures in
451		two aged PAH-contaminated soils. Environ. Sci. Pollut. Res. 22(18), 13724-13738.
452	Cébron,	A., Faure, P., Lorgeoux, C., Ouvrard, S., Leyval, C., 2013. Experimental increase in
453		availability of a PAH complex organic contamination from an aged contaminated
454		soil: Consequences on biodegradation. Environ. Pollut. 177(0), 98-105.
455	Crampor	n, M., Bureau, F., Akpa-Vinceslas, M., Bodilis, J., Machour, N., Derf, F., Portet-
456		Koltalo, F., 2014. Correlations between PAH bioavailability, degrading bacteria, and
457		soil characteristics during PAH biodegradation in five diffusely contaminated
458		dissimilar soils. Environ. Sci. Pollut. Res. 21(13), 8133-8145.
459	Crocker,	F.H., Guerin, W.F., Boyd, S.A., 1995. Bioavailability of naphthalene sorbed to
460		cationic surfactant-modified smectite clay. Environ. Sci. Technol. 29(12), 2953-
461		2958.
462	Desai,	A.M., Autenrieth, R.L., Dimitriou-Christidis, P., McDonald, T.J., 2008.
463		Biodegradation kinetics of select polycyclic aromatic hydrocarbon (PAH) mixtures
464		by Sphingomonas paucimobilis EPA505. Biodegrad. 19(2), 223-233.
465	FOCUS,	2006. Guidance document on estimating presistence and degradation kinetics from
466		environmental fate studies on pesticides in EU registration, Report of the FOCUS
467		Work Group on Degradation Kinetics. European Union, p. 434.
468	Froehner	, S., da Luz, E.C., Maceno, M., 2009. Enhanced biodegradation of naphthalene and
469		anthracene by modified vermiculite mixed with soil. Water, Air, Soil Pollut. 202(1-
470		4), 169-177.

- Giller, K.E., Witter, E., McGrath, S.P., 1998. Toxicity of heavy metals to microorganisms
 and microbial processes in agricultural soils: a review. Soil Biol. Biochem. 30(10–
 11), 1389-1414.
- Hadibarata, T., Tachibana, S., Itoh, K., 2009. Biodegradation of chrysene, an aromatic
 hydrocarbon by *Polyporus* sp. S133 in liquid medium. J. Hazard. Mater. 164(2–3),
 911-917.
- 477 Haritash, A., Kaushik, C., 2009. Biodegradation aspects of polycyclic aaromatic
 478 hydrocarbons (PAHs): a review. J. Hazard. Mater. 169, 1 15.
- Houben, D., Evrard, L., Sonnet, P., 2013. Mobility, bioavailability and pH-dependent
 leaching of cadmium, zinc and lead in a contaminated soil amended with biochar.
 Chemosphere 92(11), 1450-1457.
- Juhasz, A.L., Aleer, S., Adetutu, E.M., 2014. Predicting PAH bioremediation efficacy using
 bioaccessibility assessment tools: Validation of PAH biodegradation–
 bioaccessibility correlations. Int. Biodeterior. Biodegrad. 95, Part B, 320-329.
- Malakul, P., Srinivasan, K.R., Wang, H.Y., 1998. Metal toxicity reduction in naphthalene
 biodegradation by use of metal-chelating adsorbents. Appl. Environ. Microbiol.
 64(11), 4610-4613.
- Mandal, A., Biswas, B., Sarkar, B., Patra, A.K., Naidu, R., 2016. Surface tailored
 organobentonite enhances bacterial proliferation and phenanthrene biodegradation
 under cadmium co-contamination. Sci. Total Environ. 550, 611-618.
- Meers, E., Unamuno, V., Vandegehuchte, M., Vanbroekhoven, K., Geebelen, W., Samson,
 R., Vangronsveld, J., Diels, L., Ruttens, A., Laing, G.D., Tack, F., 2005. Soilsolution speciation of Cd as affected by soil characteristics in unpolluted and
 polluted soils. Environ. Toxicol. Chem. 24(3), 499-509.

495	Northcott, G.L., Jones, K.C., 2001. Partitioning, extracta	ability, and	formation	of
496	nonextractable pah residues in soil. 1. Compound	differences	in aging	and
497	sequestration. Environ. Sci. Technol. 35(6), 1103-1110.			

- 498 Olaniran, A.O., Balgobind, A., Pillay, B., 2013. Bioavailability of heavy metals in soil:
 499 impact on microbial biodegradation of organic compounds and possible
 500 improvement strategies. Int. J. Mol. Sci. 14(5), 10197-10228.
- Pascaud, A., Soulas, M.-L., Amellal, S., Soulas, G., 2012. An integrated analytical approach
 for assessing the biological status of the soil microbial community. Eur. J. Soil Biol.
 49(0), 98-106.
- Reid, B.J., Stokes, J.D., Jones, K.C., Semple, K.T., 2000. Nonexhaustive cyclodextrin-based
 extraction technique for the evaluation of PAH bioavailability. Environ. Sci.
 Technol. 34(15), 3174-3179.
- Richter, B., Ezzell, J., Felix, D., 1994. Single laboratory method validation report: Extraction
 of TCL/PPL (target compound list/priority pollutant list) bnas and pesticides using
 accelerated solvent extraction (ASE) with analytical validation by GC/MS and
 GC/ECD Dionex Corporation.
- Sarkar, B., Megharaj, M., Shanmuganathan, D., Naidu, R., 2013. Toxicity of organoclays to
 microbial processes and earthworm survival in soils. J. Hazard. Mater 261(0), 793800.
- Sarkar, B., Naidu, R., Rahman, M.M., Megharaj, M., Xi, Y., 2012. Organoclays reduce
 arsenic bioavailability and bioaccessibility in contaminated soils. J. Soil Sediment.
 12(5), 704-712.
- 517 Semenov, A.V., Franz, E., Van Overbeek, L., Termorshuizen, A.J., Van Bruggen, A.H.C.,
 518 2008. Estimating the stability of *Escherichia coli* O157:H7 survival in manure-

- amended soils with different management histories. Environ. Microbiol. 10(6),
 1450-1459.
- Semple, K.T., Morriss, A.W.J., Paton, G.I., 2003. Bioavailability of hydrophobic organic
 contaminants in soils: fundamental concepts and techniques for analysis. Eur. J. Soil
 Biol. 54(4), 809-818.
- Smolders, E., Oorts, K., Van Sprang, P., Schoeters, I., Janssen, C.R., McGrath, S.P.,
 McLaughlin, M.J., 2009. Toxicity of trace metals in soil as affected by soil type and
 aging after contamination: Using calibrated bioavailability models to set ecological
 soil standards. Environ. Toxicol. Chem. 28(8), 1633-1642.
- Swindell, A.L., Reid, B.J., 2006. Comparison of selected non-exhaustive extraction
 techniques to assess PAH availability in dissimilar soils. Chemosphere 62(7), 11261134.
- Thavamani, P., Malik, S., Beer, M., Megharaj, M., Naidu, R., 2012. Microbial activity and
 diversity in long-term mixed contaminated soils with respect to polyaromatic
 hydrocarbons and heavy metals. J. Environ. Manag. 99, 10-17.
- 534 Ugochukwu, U.C., Manning, D.A.C., Fialips, C.I., 2014. Microbial degradation of crude oil
 535 hydrocarbons on organoclay minerals. J. Environ. Manag. 144, 197-202.
- 536 Uyttebroek, M., Breugelmans, P., Janssen, M., Wattiau, P., Joffe, B., Karlson, U., Ortega537 Calvo, J.-J., Bastiaens, L., Ryngaert, A., Hausner, M., Springael, D., 2006.
 538 Distribution of the *Mycobacterium* community and polycyclic aromatic
 539 hydrocarbons (PAHs) among different size fractions of a long-term PAH540 contaminated soil. Environ. Microbiol. 8(5), 836-847.
- 541 Vig, K., Megharaj, M., Sethunathan, N., Naidu, R., 2003. Bioavailability and toxicity of
 542 cadmium to microorganisms and their activities in soil: a review. Adv. Environ. Res.
 543 8(1), 121-135.

Supplementary Information

The supplementary information is available online for (i) soil physicochemical properties, (ii) quality control (recovery of PAH during extraction), (iii) ¹⁴C-phenanthrene respiration microcosm experimental set-up and microbial growth pattern, and (iv) list of 16 PAHs and the total extractability of them.

Highlights

- A modified organoclay facilitated native bacterial growth in PAH-contaminated field soil
- It immobilized metals but increased the readily available (bioavailable) fraction of PAHs
- Degradation kinetics with logistic model indicated an extended lag phase in microbial activity
- The ¹⁴C-tracer indicated the faster biodegradation of low molecular PAHs from soil