

This is a repository copy of Guanidine-Catalyzed Reductive Amination of Carbon Dioxide with Silanes: Switching between Pathways and Suppressing Catalyst Deactivation.

White Rose Research Online URL for this paper: http://eprints.whiterose.ac.uk/129084/

Version: Accepted Version

Article:

Nicholls, RL, McManus, JA, Rayner, CM orcid.org/0000-0003-1091-081X et al. (3 more authors) (2018) Guanidine-Catalyzed Reductive Amination of Carbon Dioxide with Silanes: Switching between Pathways and Suppressing Catalyst Deactivation. ACS Catalysis, 8 (4). pp. 3678-3687. ISSN 2155-5435

https://doi.org/10.1021/acscatal.7b04108

(c) 2018, American Chemical Society. This document is the Accepted Manuscript version of a Published Work that appeared in final form in ACS Catalysis, copyright © American Chemical Society after peer review and technical editing by the publisher. To access the final edited and published work see https://doi.org/10.1021/acscatal.7b04108.

Reuse

Items deposited in White Rose Research Online are protected by copyright, with all rights reserved unless indicated otherwise. They may be downloaded and/or printed for private study, or other acts as permitted by national copyright laws. The publisher or other rights holders may allow further reproduction and re-use of the full text version. This is indicated by the licence information on the White Rose Research Online record for the item.

Takedown

If you consider content in White Rose Research Online to be in breach of UK law, please notify us by emailing eprints@whiterose.ac.uk including the URL of the record and the reason for the withdrawal request.



Guanidine-Catalyzed Reductive Amination of Carbon Dioxide with Silanes: Switching between Pathways and Suppressing Catalyst Deactivation

Rachel L. Nicholls,[†] James A. McManus,[†] Christopher M. Rayner,[†] José A. Morales-Serna,[§] Andrew J. P. White,[‡] Bao N. Nguyen[†]*

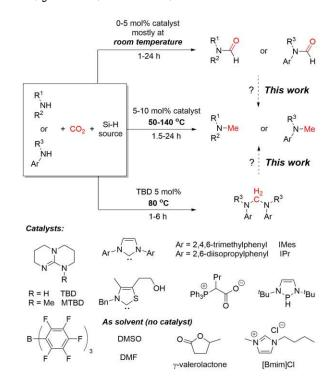
ABSTRACT: A mechanistic investigation into the guanidine catalyzed reductive amination of CO_2 , using a combination of

Keywords: Carbon dioxide utilization, reductive functionalization, quanidine, mechanism, silanes.

INTRODUCTION

Conversion of CO₂ from industrial processes into useful compounds is a major contemporary research challenge, in which understanding reactivity in CO₂-based processes is essential. Whilst the majority of the studies focus on metal catalyzed reduction and functionalization of CO₂, organocatalyzed reactions of CO₂ are also a highly active area of research. Compared to metal-based catalysts, organocatalysts are, with the exception of carbenes, more tolerant towards common contaminants of industrial CO₂ waste streams such as moisture, SO₂ and NO_x, requiring less costly pre-reaction purification.² Thus, these reactions can provide complementary technologies in CO₂ utilization to those based on metal-catalyzed processes.

Organocatalyzed reactions of CO₂ can be broadly divided into three main approaches: direct functionalization, *e.g.* into carbonates,³ carbamates;⁴ reduction into formaldehyde, formic acid and methanol;⁵ and reductive functionalization.⁶ The latter, with an amine as a reactant, gives formamides, *N*-methylamines or aminals, which can be valuable synthetic intermediates (Scheme 1). Polysiloxanes, such as polymethylhydrosiloxane (PMHS), are particularly attractive as reductants as they themselves are waste by-products of the silicone industry.⁷

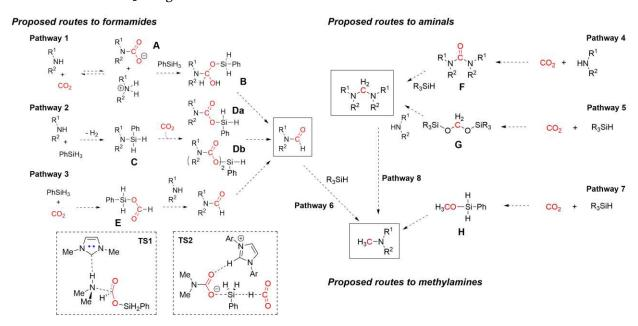


[†]Institute of Process Research & Development, School of Chemistry, University of Leeds, Woodhouse Lane, Leeds, LS2 9JT, UK.

[§]Departamento de Química, Universidad Autónoma Metropolitana-Iztapalapa, Av. San Rafael Atlixco No. 186, Ciudad de México, 09340, México.

[‡]Department of Chemistry, Imperial College London, Exhibition Road, South Kensington, London, SW₇ 2AZ, UK.

SCHEME 1. Organocatalyzed reductive functionlization of CO, using silanes



SCHEME 2. Proposed mechanistic pathways to reductive functionalization products of CO₂ and amine

Consequently, reductive functionalization of CO_2 has been reported using various guanidines, acarbenes, phosphorus ylides, all 1,3,2-diazaphospholene, carboxylate, the fluoride and hydroxide anions, and $B(C_6F_5)_3$, and acatalysts and DMSO, bm DMF, bm γ -valerolactone, or [Bmim]Cl as solvents. Despite such progress, and in contrast to metal-catalyzed activation of CO_2 , little is understood about the mechanism of these reactions, particularly the relationship between the different products from reactions under seemingly very similar conditions (Scheme 1).

Previously proposed catalytic pathways: The previously proposed catalytic pathways for these reactions are summarized by Scheme 2. For the synthesis of formamides, Pathway 1 starts with formation of an ammonium carbamate A, stabilized by polar solvents, followed by its reduction with PhSiH₃ to **B**, and finally formamide.^{8a} Pathway 2 is a direct reaction between the amine and PhSiH₃, generating H₂ and a silylamine C, which can react with CO, to give silylcarbamate D.15 Lastly, CO, and PhSiH₃ may react with each other to produce formoxysilane E, which can then react with the amine to produce a formamide (Pathway 3). This pathway through TS1 was found to be the lowest energy pathway in a computational study on reactions between amines, CO₂ and PhSiH₃ with NHC catalysts.¹⁹ Furthermore, another computational study by Li on the same pathway suggested that the NHC pre-catalyst activates neither CO, nor silane, but acts as a base to form a carbamate species which catalyzes the reduction of CO₂ to a formoxysilane species (TS2), followed by transamidation by the amine giving the formamide product.20

The pathway to aminals in particular, is still unexplored experimentally. While reduction of a urea (Pathway 4),

i.e. a possible product in reactions between an amine and CO₂, to an aminal with LiAlH₄ is well-established,²¹ the only precedents with a silane as reductant require a ruthenium catalyst,²² or much higher temperature.^{14b} An alternative proposal *via* a bis(silylacetal) species has been proposed by Cantat *et. al.* (**Pathway 5**), although no experimental evidence supporting this pathway was provided.^{8b}

Finally, several routes to *N*-methylamines (**Pathways 6-8**) have been proposed including reduction of formamides, ^{14b, 23} reaction of amines with PhSiH₂(OMe), ¹⁶ or through reduction of the aminal product. ⁶ However, definitive mechanistic and kinetic evidence has been scarce and mainly limited to observation of proposed intermediates **C**, **D**, **E** and **G** using ¹H, ¹³C or ²⁹Si NMR. ^{5a, 15, 18} This was due to complex equilibria in these systems, low stability of intermediates and difficulties collecting reliable kinetic data for the gas-liquid reaction systems.

We report here our experimental mechanistic investigation into guanidine-catalyzed reductive functionalization of CO_2 using silanes. Kinetic evaluation of individual pathways and that of the overall reaction led to conclusive evidence of the most active pathways at low and high temperature. A catalyst deactivation pathway was identified, and was subsequently prevented leading to the identification of much more active and readily accessible guanidines as catalysts for these types of reactions with TON = 805 and TOF = 33.5 h⁻¹.

RESULTS AND DISCUSSION

Preliminary studies on catalytic activity:

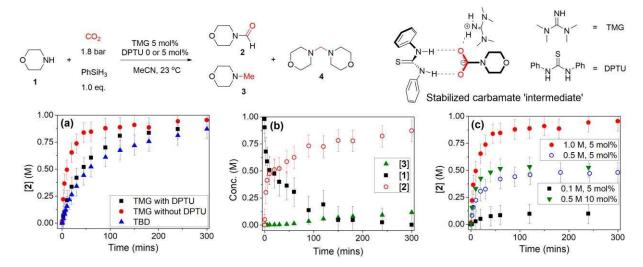


FIGURE 1. Reductive amination of CO2 using TMG and its kinetic profiles (a) [2] vs time, at 5 mol% catalyst loading and 23 °C; (b) [1], [2] and [3] vs time, using 5 mol% of TMG as catalyst at 60 °C; (c) reaction profiles at different starting concentrations in [2] at 23 °C.

In a previous study, we linked the origin of catalytic activity in the reaction between propargyl amines and CO_2 to the superbasicity of guanidine catalysts. Consequently, N,N,N',N'-tetramethylguanidine (TMG) was demonstrated to be an inexpensive, stable and superior catalyst when compared with elaborate cyclic guanidines, for the formation of cyclic carbamates using CO_2 . This led to our interest in using TMG as a catalyst in the reductive amination of CO_2 .

The previously proposed mechanism by Cantat and coworkers, 8a based on the observation of a guanidinium carbamate species in step-wise addition experiments, suggested stabilization of a carbamate intermediate is (Scheme 2, Pathway 1). Thus, diphenylthiourea (DPTU) was included as a co-catalyst in a reaction between morpholine, PhSiH₃ and CO₂ (Scheme 3, for crystal structure of the carbamate-DPTU-TMG complex, see ESI). The conversion of morpholine to formamide 2 and N-methylamine 3 was successful (quantified by gas chromatography). However, to our surprise it proceeded faster without DPTU, suggesting stabilization of the carbamate species is non-essential, and potentially detrimental to the reaction (Fig. 1a). Comparing the reaction profiles of reactions using TMG and TBD as catalyst (5 mol%) at room temperature showed that TMG is the much superior catalyst, reaching completion within 50 minutes compared to > 300 minutes with TBD.

Kinetic profiling a liquid-gas reaction requires establishing the pre-reaction phase transfer equilibrium of CO₂ between the gas phase and solution, and various equilibria between the reagents and CO₂. Thus, the reaction was performed with a 15-minute equilibration period to enable equilibration of the carbamate species (and temperature) before initiation of the reaction by addition of PhSiH₃ (Table 1, entry 1). The reaction rate was found to be dependent on the pressure of CO₂. Reaction at 1.2 bar CO₂ proceeds more slowly than one performed at 1.8 bar, but both achieve full conversion within 6 hours (ESI, section

7.1.6). Variable Time Normalization Analysis of data in Fig. 1c showed approximate first order dependence on [TMG], [1] and [PhSiH₃],²⁵ although the fit was not perfect and more complex kinetics can be expected (see ESI, Fig. S9 and S10).

Increasing the reaction temperature to 60 °C resulted in a two-stage kinetic profile (Fig. 1b), a slower overall reaction and a significant amount of the *N*-methylmorpholine product 3 (12 %) formed during the second stage of the reaction (Table 1, entry 1 and 2). Increasing the amount of PhSiH₃ from 1 to 2 equivalents led to an increased yield of *N*-methylamine 3 from 12% to 27% after 6 hours (Table 1, entry 2 and 3). Uncatalyzed reactions were slow, giving 23% and 15% yield after 28 hours of 2 at 60 °C and 23 °C, respectively. Inclusion of water (10 mol%, entry 4) in the reaction at 60 °C had no effect on the reaction kinetics or the overall conversion to 2 and 3. This rules out moisture sensitive intermediates, and highlights the stability of the TMG catalyst against hydrolysis under the reaction conditions.²⁴

TABLE 1. Product distribution in TMG catalysed reductive amination of CO,^a

Entry	Protocol	1:2:3:4(%)
1	1 + CO ₂ TMG PhSiH ₃ 15 mins 23 °C	o:98:2:0 ^b
2	$1 + CO_2 \frac{TMG}{15 \text{ mins}} \frac{PhSiH_3}{}$	0 : 88 : 12 : 0 ^b
3	1 + CO ₂ TMG PhSiH ₃ , 2 eq.	o: 73 : 27 : 0 ^b
4	1 + CO ₂ + 0.1 eq. H ₂ O TMG 15 mins PhSiH ₃	o:86:14:0 ^b
5	1 + PhSiH ₃ + CO ₂ $\xrightarrow{10 \text{ mins}}$	o : 86 : 14 : 0 ^b
6	PhSiH ₃ + CO ₂ TMG 15 mins	0:75:1:24°

7 PhSiH₃ + CO₂
$$\frac{TMG}{60 \text{ mins}}$$
 $\frac{N_2}{flush}$ 1 51:26:0:23°

 a CO₂ (1.8 bar), **1** (2.0 mmol), TMG (5 mol%), MeCN (2.0 mL), 60 $^{\circ}$ C, 360 mins after addition of the last component; b Determined by GC; c Determined by 1 H NMR.

As the reaction was found to be dependent upon CO_2 pressure, a possible explanation for the two stage nature of the reaction at 60 °C, comparing to that at 23 °C (Fig. 1a and Fig. 1b), is the lower solubility of CO_2 at the higher temperature. However, FT-IR experiments showed that the rate of CO_2 transfer into solution was much faster (30 seconds to reach saturation) than the observed reaction rate. Alternatively, rapid reaction between morpholine and CO_2 giving the morpholinium morpholinecarbamate will lead to a 50% conversion of morpholine to the carbamate. The observed kinetics above thus may be attributed to rapid reduction of the carbamate species **Mor-A** at 60 °C or catalyst deactivation as the reaction progresses.

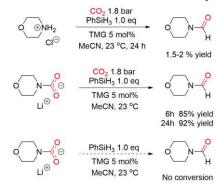
The product selectivity was also found to be dependent upon the order of addition of reagents (Table 1). The addition of TMG last, after 10 minutes at 60 °C, led to no change in conversion compared to when PhSiH₃ was added last (entry 5 & 1). However, on mixing morpholine, PhSiH₃ and CO₂ without the catalyst, the production of gas and an exothermic reaction was observed, suggesting an uncatalyzed reaction occurring between reagents. Finally, pre-mixing CO₂ and PhSiH₃ for 15 minutes in the presence of TMG led to the formation of aminal 4 (24 %) as a side product instead of methylamine 3 (entry 6). While formation of formamide product 2 is faster, a slower reduction of CO₂ to E and G (catalyzed by TMG) may be responsible for the formation of aminal 4 (Pathway 5).

The findings above suggest that the mechanism of the reaction and interplay between products 2, 3 and 4 are complex, and reactions between subsets of reactants have significant impact on the overall reaction outcome. Thus, a more thorough investigation was required to understand these complex reaction pathways. Consequently, further characterization of the proposed pathways and their dependence on temperature was carried out. The potentially complex parallel pathways, particularly at higher temperature, rules out a traditional kinetic investigation. Instead, a combination of spectroscopic and kinetic techniques was employed to evaluate the various proposed pathways.

Evaluation of catalytic pathways and their temperature dependence

Pathways 1 and 2: The role of the morpholinium carbamate Mor-A (Pathway 1) in the mechanism was investigated experimentally. Reaction between morpholinium hydrochloride, CO₂ and PhSiH₃ in the presence of TMG (5 mol%) in MeCN gave little product (1.5-2.0 % of 2, after 24 h, 23 °C). A similar reaction with lithium carbamate Li/Mor-A gave formamide 2 in 85% yield after 6 hours and 92% yield after 24 hours. Without CO₂ (under nitro-

gen), the reaction gave no conversion to **2** under otherwise identical conditions (Scheme 3). Thus, **Pathway 1** is feasible under the reaction conditions with an additional requirement of CO₂ involvement after intermediate **Mor-A**, e.g. **TS2**. This will be referred to as **Pathway 1**'.



SCHEME 3. Reactions of intermediate Mor-A.

The relevance of a silylamine species (Pathway 2) was investigated through reaction of 1 and $PhSiH_3$ in the presence of TMG at 60 °C under N_2 . After 6 hours, <8% conversion to silylamine C was observed. Although insertion of CO_2 into independently prepared C to give silylcarbamate species D was facile, the moisture sensitivity of intermediate C and the tolerance of the reaction to moisture rules out Pathway 2 in our catalytic system.

To probe other possible intermediates, the reaction was monitored by *in situ* FT-IR spectroscopy, ¹H and ²⁹Si NMR. This highlighted two significant intermediates which were initially attributed to silylcarbamate **Mor-Da/Mor-Db** (1698 cm⁻¹, see Fig. 2), despite the lack of evidence for **Pathway 2**, and to formoxysilane E (1723 cm⁻¹).

Morpholine 1 was reacted with CO₂ and 1.0 equivalent of PhSiH₃ at 23 °C without TMG. The ²⁹Si NMR spectrum of the reaction mixture showed partial consumption of PhSiH₃ and formation of a monohydride silane species (-31.1 ppm, $J_{Si,H} = 281$ Hz, Fig. 2c). The stoichiometry of the reaction was confirmed in a similar experiment, using only 0.5 equivalents of PhSiH₃ (to 1.0 eq. of 1) which showed complete conversion of PhSiH₃ to the monohydride species. This species is tentatively assigned to be **Mor-Db** (Fig. 2c, $\delta_{\rm H}$ (d_3 -MeCN) 5.47 ppm (Si-H)).

FT-IR analysis of the reaction between 1, CO₂ and PhSiH₃ (1.0 eq.) at 23 °C (Fig. 2) showed formation of a silylcarbamate species (1698 cm⁻¹, 1242 cm⁻¹) in the first 10 minutes.²⁶ This signal quickly disappeared once TMG (5 mol%) was introduced, as expected from the ²⁹Si NMR results. This led to the formation of formamide 2 (1678 cm⁻¹, Fig. 2a) within 120 minutes in 98% yield (with 2% of *N*-methylamine 3). The silylcarbamate signal was assigned to **Mor-Db** based on the stoichiometry of the reagents and the corresponding 'H and ²⁹Si NMR data above. Repeating the reaction between 1, CO₂ and PhSiH₃ at 23 °C, followed by flushing with N₂ and addition of TMG (5 mol%), led to ~5% of product 2 by GC after 300 minutes. Thus, the reduction of **Mor-Db** requires CO₂ to proceed,

in agreement with the reduction of Li/Mor-A (Scheme 3). For the reaction under CO_2 , a small signal corresponding to formoxysilane E (1725 cm⁻¹), whose assignment was based on the reported $\nu_{C=O}$ of HCO_2SiEt_3 1708 cm⁻¹ and that of HCO_2SiH_2Me 1727 cm⁻¹,²⁷ slowly built up over the first 100 minutes. These results indicated that reactions to form intermediates **Mor-Db**, through *Pathway* 1', instead of *Pathway* 2, is rapid at 23 °C, even without the catalyst, and this may be the dominant pathway for the formation of product 2. However, involvement of formoxysilane E at this temperature cannot be completely discounted.

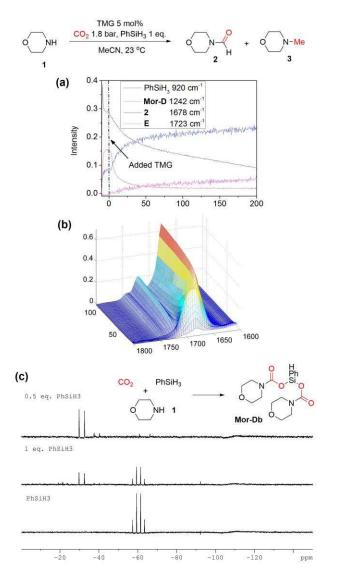


FIGURE 2. (a) FT-IR data of a reaction using 5 mol% TMG, 23 °C; (b) time evolution of the carbonyl region of a reaction using 5 mol% TMG, 60 °C; (c) 29 Si NMR spectra of a reaction between 1, CO₂ and PhSiH₃.

Pathway 3: When CO₂ was reacted with PhSiH₃ in the presence of the TMG catalyst (5 mol%) at 60 °C, an IR signal corresponding to formoxysilane **E** (**Pathway 3**) was observed to build up, while the PhSiH₃ signal at 920 cm⁻¹ dissipated over 50 minutes. An identical reaction at 23 °C

was much slower, achieving < 20% conversion after 2 hours (Fig. 3a, single wavenumber plots). Little conversion was observed in the absence of the catalyst. After flushing the reaction at 60 °C with nitrogen (60 minutes), introduction of morpholine 1 led to very rapid consumption of E and concurrent formation of formamide 2 and aminal 4 (Fig. 3b and Table 1, entry 7). Post reaction analysis by ¹H NMR showed a ratio 1:2:4=51:26:23. Thus, formation of E and *Pathway 3* requires higher temperature than *Pathway 1*. A recent computational study by Kim and Li also indicated that the lowest energy pathway to formamide 2 involves formation of formoxysilane E as the rate determining step. ²⁸ However, their results suggested subsequent reduction of formamide 2 is rapid, in contrast with our experimental results.

Thus, evaluation of the three proposed pathways to formamide 2 ruled out *Pathway 1* and *Pathway 2*. *Pathway 3* is feasible, but slow at 23 °C. *Pathway 1*' is likely the dominant pathway at this temperature but proceeds via the rapid formation of **Mor-Db**, which surprisingly requires CO₂ for its subsequent conversion to 2.

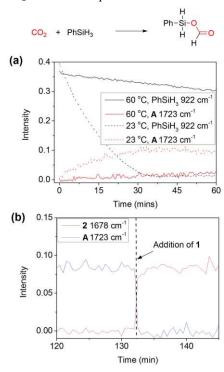


FIGURE 3. FT-IR data of (a) a reaction between CO_2 and PhSiH₃, using 5 mol% TMG, at 23 °C and 60 °C; (b) changes upon addition of amine 1 to reaction mixture between CO_2 and PhSiH₃.

Pathway to aminal 4 and methylamine 3

The findings above suggest that the mechanism of the reaction, and interplay between products **2**, **3** and **4** are complex, and reactions between subsets of reactants have a significant impact on the reaction outcome. Entries 1 and 6 of Table 1 support a link between silylated-CO₂ products **E** or **G** and aminal **4** (**Pathway 5**), rather than a route to aminal **4** *via* urea **F** and its subsequent reduction. Indeed, subjecting urea **F** to the reaction conditions (60)

°C) resulted in no reduction to aminal 4 after 27 hours. Consequently, further characterization of the routes to products 3 and 4, and their dependence on temperature, was carried out.

Given the decreasing order of oxidation state CO₂ > formamide 2 > aminal 4 > N-methylamine 3, it was surprising that aminal 4 was not detected in our initial reaction profiling by GC. The GC profile of authentic aminal 4 (prepared according to Huang)²⁹ showed that its peak overlapped significantly with that of starting material 1, preventing accurate quantification. Thus, 'H NMR spectroscopy was employed to characterize and quantify reaction intermediates, particularly any unstable species. In order to avoid changing the rate of CO₂ mass transfer into solution, which would have affected the product distribution, the reaction was performed in a Schlenk tube as normal using d_3 -MeCN. Samples were taken and diluted with d_3 -MeCN under nitrogen before measurement. Aminal 4 was shown to form at the beginning of the reaction, reaching a maximum at about 100 minutes and diminishing through further reaction (Fig. 4a). Importantly, the decrease in [4] was observed with a concomitant increase in [3]. A similar profile of [4] vs time was also observed for the reaction performed at 23 °C, albeit with much lower maximum concentration (0.02 M, see ESI). Thus, the pathway to product 3 is through apparent reduction of aminal 4.86 This has also been very recently observed by He and co-workers, in a reaction between CO₂, methylaniline and Ph₂SiH₂ catalyzed by trimethylglycine betaine.30

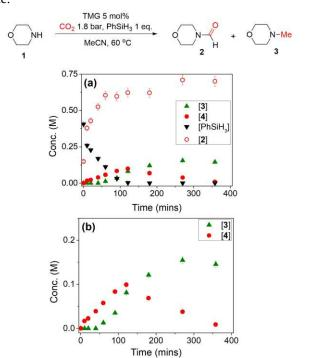
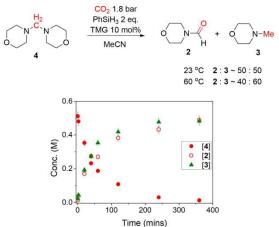


FIGURE 4. Reaction profile by ^{1}H NMR (a) product formation vs time at 60 $^{\circ}C$; (b) enlarged kinetic profile for N-methylamine 3 and aminal 4.

To verify the relationship between aminal 4 and methylamine 3 in our reaction, aminal 4 was subjected to the

reaction conditions (Scheme 4). No reaction was observed in the absence of CO_2 . When CO_2 was included, in contrast to the finding of He group,³⁰ two products, formamide 2 and *N*-methylamine 3, were obtained in ~ 50 : 50 and 40 : 60 ratios, at 23 °C and 60 °C respectively. The change in product ratio is consistent with the catalytic reaction in Scheme 2, with higher temperature resulting in a higher yield of 3. The formations of products 2 and 3 follow similar kinetics, measured by ¹H NMR (Scheme 4).

The enabling effect of CO_2 on this reaction can potentially be attributed to trace amounts of protons, generated from CO_2 and trace moisture, which can trigger fragmentation of aminal 4.31 Thus, a mixture of aminal 4, PhSiH3, and TMG (5 mol%) was treated with acetic acid (5 mol%) and monitored by 1H NMR at 23 °C. No reaction was observed after 75 minutes, ruling out a Brønsted acid catalyzed mechanism. Thus, our experimental evidence indicated direct involvement of CO_2 in the later steps of the mechanisms, as a mediator/catalyst, to both formamide 2 and amine 3, e.g. through TS_2 (Scheme 2).20



SCHEME 4. Reaction of aminal 4 with PhSiH₃ and its kinetic profile.

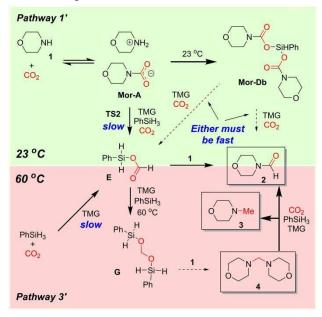
Based on the above results, a tentative mechanism can be proposed for the reduction of aminal 4 to products 2 and 3 (Scheme 5). Coordination with CO₂ activates the aminal to nucleophilic attack by the catalyst TMG, leading to formation of morpholine carbamate Mor-Db and iminium 6. Activation of aminals with acetyl chloride and acetyl anhydride for functionalization is well-established.³² This is followed by a reduction of 6 to 3 and Mor-Da by carbamate-activated silane, in a similar manner to TS2.²⁰ Subsequent reduction of silyl carbamate Mor-Da follows Pathway 1' to formamide 2.

Revised mechanism: The results of our mechanistic investigations using reaction profiling, ¹H, ²⁹Si NMR, FT-IR spectroscopy and mass spectrometry showed two possible catalytic pathways to reductive amination products 2, 3 and 4 (Scheme 6). Product 2 is formed predominantly at lower temperatures (23 °C, Pathway 1'), most likely through carbamate intermediate Mor-Db. Product 4 is formed at elevated temperatures (60 °C, Pathway 3', a combination of Pathway 3 and Pathway 5) through in-

termediates **E** and **G**. Its subsequent reduction in the presence of CO₂ leads to a 1 : 1 ratio of **2** and **3** at 23 °C. Direct reduction of **2** to **3** cannot be ruled out at much higher temperatures, as demonstrated by other researchers, ³³ but none was observed by us at 60 or 100 °C.

SCHEME 5. Proposed mechanism for reduction of aminal 4

Importantly, observation of formoxysilane E by FT-IR during the catalytic reaction at 23 °C suggests its involvement in the formation of formamide 2 through a combination of **Pathway 1**' and **Pathway 3**. Direct reduction of CO₂ with PhSiH₃ is slow at 23 °C (Fig. 4b). The need for extra CO₂ in the reduction of lithium carbamate Li/**Mor-A** supports a transition state similar to **TS2** (Scheme 2). However, this reaction (reaching 85% conversion after 6 hours) is also much slower than the catalytic reaction (reaching completion in ~100 minutes). Thus, an alternative, faster route from **Mor-Db** to product 2, either through formoxysilane E or not, must be operational at 23 °C.



SCHEME 6. Revised mechanism for reductive amination of CO₂

Improving catalyst stability: During the catalytic reaction (Fig. 4), the ¹H NMR signal of TMG (2.94 ppm, 12H)

slowly decreased in the first 100 minutes, while another N-Me signal (2.91 ppm) increased, along with a new signal at 8.52 ppm. No other 'H NMR signal was found to be associated with this species, leading to its assignment as formyl-TMG 7 (Fig. 5). This was confirmed by ESI-MS with the detection of a species at $m/z[M+H^+] = 144.1126$ (calcd. 144.1131) in the reaction mixture after 20 minutes. In addition, intermediate **8** (m/z = 213.1706) was also detected by MS, although its concentration was too low for detection by 'H NMR. These species are likely formed through transamidation under the reaction conditions.³⁴

'H NMR spectra of a reaction mixture at 23 °C showed that catalyst TMG was slowly converted to 7 over 60 minutes, with concomitant decrease in reaction rate (Fig. 5). These lead to loss of the nucleophilicity and superbasicity of the catalyst, which are essential to maintaining catalytic activity. We reasoned that alkylation of TMG at the NH position would increase both the superbasicity and nucleophilicity of the catalyst while suppressing its formylation, giving more active and stable catalysts.

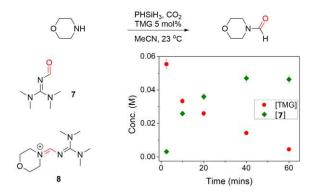


FIGURE 5. Catalyst speciation vs time during reaction at 23 °C by ¹H NMR.

We reasoned that alkylation of TMG at the NH position would increase both the superbasicity and nucleophilicity of the catalyst while also suppressing its formylation, hence giving the more active and stable catalysts. Pentamethylguanidine (MTMG, Fig. 6) and N-butyl-N',N',N",N"-tetramethylguanidine (BTMG) were prepared based on a procedure by Jessop.³⁵ Both of these new catalysts displayed faster kinetics at 1 mol% loading and 23 °C, particularly in the later stages where catalyst deactivation is evident with TMG (Fig. 6). Both MTMG and BTMG gave approximately 95% yield of 2 and 5% yield of 3 within 300 minutes. Increasing the catalyst loading to 5 mol% did result in a faster reaction with BTMG (ESI, Fig. S119). Decreasing the catalyst loading to 0.1 mol% led to longer reaction time, but still gave 80.5% yield of 2 and 3% yield of 3 after 24 hours. These correspond to TON = 805 and TOF = 33.5 h⁻¹, the highest TON value reported in reductive amination of CO₂ with a silane. In the context of the organocatalyzed reduction of CO2 using silanes, only the NHC-catalyzed reduction reported by Zhang and Ying reached higher TON (1840).5a Typically reported nonmetal catalyzed reductive amination of CO2 employed 5-10 mol% of catalyst and 6-24 hours reaction time.

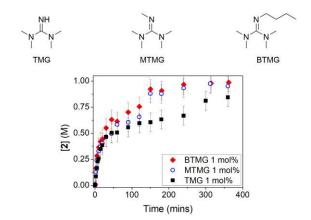


FIGURE 6. Reaction profile by GC for reactions using 1 mol% catalyst loading, 23 °C.

The substrate scope when using the new catalyst BTMG is summarized in Table 2. Secondary cyclic amines, benzylamines and anilines all gave good conversion after 8 hours at 23 °C, with 9:10 selectivity from 84:13 to 96:4 (entry 1-5 and 7). These selectivities are particularly good given that Cantat and co-workers reported very high selectivity for aminal products in similar reactions with *N*-methylanilines using TBD as the catalyst at 80 °C. 8b Electron poor *p*-nitroaniline gave no reaction (entry 6). Benzylamine gave a complex mixture of products, which can be attributed to the multiple pathways of the mechanism (entry 8). Replacing PhSiH₃ with the more sustainable PMHS (poly(methylhydrosiloxane)) required an increase in reaction temperature to 60 °C to achieve comparable results in 22 hours.

Table 2. Substrate scope with BTMG catalyst^a

Entry	Substrate	Time (h)	9:10 (%)
1	O NH	8	96 : 4
2	NH	8	84 : 6 ^b
3	NH	8	90(73) ^e : 10
4	TX.	8	95(81) ^e : 5
5	CI	22	84 : 13
6	O ₂ N H	22	o
7	NH ₂	22	>95 ^c
8	NH ₂	22	Mixture of formamide and urea

NH 22

^aYields were determined by ¹H NMR using 1,3,5-trimethoxybenzene as internal standard; ^bdetermined by GC using 1,1'-biphenyl as internal standard; ^cwith < 1% of diformylated product; ^dusing 3 Si-H eq. of PMHS instead of PhSiH₃, 60 °C, 5 mol% BTMG; ^ethe numbers in brackets are isolated yields in %.

CONCLUSIONS

9

In conclusion, our experimental investigation of the TMG-catalyzed reductive amination of CO₃ showed that reduction of CO₂ to formamide 2, aminal 4 and then Nmethylamine 3 is not sequential. Instead, separated catalytic pathways were identified giving 2 at lower temperature (23 °C), and 4 and 3 at higher temperature (60 °C). Importantly, reduction of aminal 4 was shown to proceed at 23 °C to give a 1:1 mixture of 2 and 3 as products. The lowest energy transition states suggested by DFT studies, albeit with NHC carbenes as catalysts, 20 have been shown to result in slower reaction than that measured experimentally with TMG as catalyst. Likely catalytic pathways to each product have been identified, which will guide further theoretical investigations of organocatalyzed reactions of CO₂. Importantly, CO₂ was found to be an essential mediator in the conversion of Mor-Db to 2 and the reduction of aminal 4. Controlling the dual pathways of the mechanism will be important in achieving high selectivity between the three potential products in synthetic applications.

Furthermore, catalyst deactivation through formylation under reaction conditions was suppressed through alkylation of TMG. This led to identification of catalysts showing improved catalytic activity and stability, resulting in the highest recorded TON (805) in organocatalyzed reductive amination of CO₂ with a silane.

ASSOCIATED CONTENT

Supporting Information. The Supporting information is available free of charge on http://pubs.acs.org at DOI: 10.1021/xxxxxxxx.

Kinetic data, spectra and characterization of compounds Crystallographic data are included.

AUTHOR INFORMATION

Corresponding Author

Dr Bao N. Nguyen, b.nguyen@leeds.ac.uk.

Author Contributions

The manuscript was written through contributions of all authors.

Funding Sources

Institutional Links grant (ref. 264725121, British Council, CONACYT and Newton Fund).

ACKNOWLEDGMENT

RN thanks the University of Leeds for a University Research Scholarship. JAM, JAMS and BN thank British Council, CONACYT and Newton Fund for a project grant. The authors thank Mettler-Toledo (Jon Goode and Caroline Edwards) for a loan of ReactIR 15 equipment.

ABBREVIATIONS

TMG: *N*,*N*,*N*',*N*'-tetramethylguanidine; MTMG: *N*,*N*,*N*',*N*',*N*'-pentamethylguanidine; BTMG: *N*-butyl-*N*',*N*',*N*", tetramethylguanidine; DPTU: *N*,*N*'-diphenylthiourea.

REFERENCES

- 1. (a) Cokoja, M.; Bruckmeier, C.; Rieger, B.; Herrmann, W. A.; Kuhn, F. E. Transformation of Carbon Dioxide with Homogeneous Transition-Metal Catalysts: A Molecular Solution to A Global Challenge? *Angew. Chem. Int. Ed.* 2011, 50, 8510-8537; (b) Maeda, C.; Miyazaki, Y.; Ema, T. Recent Progress in Catalytic Conversions of Carbon Dioxide. *Catal. Sci. Technol.* 2014, 4, 1482-1497.
- 2. (a) Nguyen, B.; Emmett, E. J.; Willis, M. C. Palladium-Catalyzed Aminosulfonylation of Aryl Halides. *J. Am. Chem. Soc.* 2010, 132, 16372-16373; (b) Shang, Y.; Li, H.; Zhang, S.; Xu, H.; Wang, Z.; Zhang, L.; Zhang, J. Guanidinium-Based Ionic Liquids for Sulfur Dioxide Sorption. *Chem. Eng. J.* 2011, 175, 324-329; (c) Divers, E.; Ogawa, M. XXX.-Ammonium Amidosulphite. *J. Chem. Soc. Trans.* 1900, 77, 327-335.
- 3. (a) Martín, C.; Fiorani, G.; Kleij, A. W. Recent Advances in the Catalytic Preparation of Cyclic Organic Carbonates. *ACS Catalysis* **2015**, 5, 1353-1370; (b) Stewart, J. A.; Drexel, R.; Arstad, B.; Reubsaet, E.; Weckhuysen, B. M.; Bruijnincx, P. C. A. Homogeneous and Heterogenised Masked N-Heterocyclic Carbenes for Bio-Based Cyclic Carbonate Synthesis. *Green Chem.* **2016**, *18*, 1605-1618; (c) Vara, B. A.; Struble, T. J.; Wang, W.; Dobish, M. C.; Johnston, J. N. Enantioselective Small Molecule Synthesis by Carbon Dioxide Fixation using a Dual Brønsted Acid/Base Organocatalyst. *J. Am. Chem. Soc.* **2015**, *137*, 7302-7305; (d) Shaikh, R. R.; Pornpraprom, S.; D'Elia, V. Catalytic Strategies for the Cycloaddition of Pure, Diluted, and Waste CO₂ to Epoxides under Ambient Conditions. *ACS Catalysis* **2018**, *8*, 419-450.
- 4. (a) Costa, M.; Chiusoli, G. P.; Rizzardi, M. Base-Catalysed Direct Introduction of Carbon Dioxide into Acetylenic Amines. *Chem. Commun.* 1996, 1699-1700; (b) Ca, N. D.; Gabriele, B.; Ruffolo, G.; Veltri, L.; Zanetta, T.; Costa, M. Effective Guanidine-Catalyzed Synthesis of Carbonate and Carbamate Derivatives from Propargyl Alcohols in Supercritical Carbon Dioxide. *Adv. Synth. Catal.* 2011, 353, 133-146.
- (a) Riduan, S. N.; Zhang, Y.; Ying, J. Y. Conversion of Carbon Dioxide into Methanol with Silanes over N-Heterocyclic Carbene Catalysts. *Angew. Chem. Int. Ed.* **2009**, 48, 3322-3325; (b) Huang, F.; Lu, G.; Zhao, L.; Li, H.; Wang, Z.-X. The Catalytic Role of N-Heterocyclic Carbene in a Metal-Free Conversion of Carbon Dioxide into Methanol: A Computational Mechanism Study. J. Am. Chem. Soc. 2010, 132, 12388-12396; (c) Courtemanche, M.-A.; Légaré, M.-A.; Maron, L.; Fontaine, F.-G. A Highly Active Phosphine-Borane Organocatalyst for the Reduction of CO2 to Methanol Using Hydroboranes. J. Am. Chem. Soc. 2013, 135, 9326-9329; (d) Wang, T.; Stephan, D. W. Phosphine Catalyzed Reduction of CO₂ with Boranes. Chem. Commun. 2014, 50, 7007-7010; (e) Courtemanche, M. A.; Legare, M. A.; Maron, L.; Fontaine, F. G. Reducing CO₂ to Methanol Using Frustrated Lewis Pairs: On the Mechanism of Phosphine-Borane-Mediated Hydroboration of CO₂. J. Am. Chem. Soc. 2014, 136, 10708-10717; (f) Das Neves Gomes, C.; Blondiaux, E.; Thuéry, P.; Cantat, T. Metal-Free Reduction of CO₂ with Hydroboranes: Two Efficient

- Pathways at Play for the Reduction of CO₂ to Methanol. Chem. -Eur. J. 2014, 20, 7098-7106; (g) Fernandez-Alvarez, F. J.; Aitani, A. M.; Oro, L. A. Homogeneous Catalytic Reduction of CO2 with Hydrosilanes. Catal. Sci. Technol. 2014, 4, 611-624; (h) Courtemanche, M.-A.; Legare, M.-A.; Rochette, E.; Fontaine, F.-G. Phosphazenes: Efficient Organocatalysts for The Catalytic Hydrosilylation of Carbon Dioxide. Chem. Commun. 2015, 51, 6858-6861; (i) Blankenship, C.; Cremer, S. E. The Interaction of Fluoride Ion with Organosilicons: Facile Isomerizations and New Reactions of Silicon Hydrides. J. Organomet. Chem. 1989, 371, 19-30; (j) Lafage, M.; Pujol, A.; Saffon-Merceron, N.; Mézailles, N. BH₃ Activation by Phosphorus-Stabilized Geminal Dianions: Synthesis of Ambiphilic Organoborane, DFT Studies, and Catalytic CO₂ Reduction into Methanol Derivatives. ACS Catalysis 2016, 6, 3030-3035; (k) Mukherjee, D.; Sauer, D. F.; Zanardi, A.; Okuda, J. Selective Metal-Free Hydrosilylation of CO₂ Catalyzed by Triphenylborane in Highly Polar, Aprotic Solvents. Chem. -Eur. J. 2016, 22, 7730-7733.
- 6. Tlili, A.; Blondiaux, E.; Frogneux, X.; Cantat, T. Reductive Functionalization of CO₂ with Amines: An Entry to Formamide, Formamidine and Methylamine Derivatives. *Green Chem.* **2015**, *17*, 157-168.
- 7. J. Lawrence, N.; D. Drew, M.; M. Bushell, S. Polymethylhydrosiloxane: A Versatile Reducing Agent for Organic Synthesis. *J. Chem. Soc. Perkin Trans.* 1 1999, 3381-3391.
- 8. (a) Das Neves Gomes, C.; Jacquet, O.; Villiers, C.; Thuéry, P.; Ephritikhine, M.; Cantat, T. A Diagonal Approach to Chemical Recycling of Carbon Dioxide: Organocatalytic Transformation for the Reductive Functionalization of CO₂. Angew. Chem. Int. Ed. 2012, 51, 187-190; (b) Frogneux, X.; Blondiaux, E.; Thuéry, P.; Cantat, T. Bridging Amines with CO₂: Organocatalyzed Reduction of CO₂ to Aminals. ACS Catalysis 2015, 5, 3983-3987.
- 9. (a) Jacquet, O.; Gomes, C. D.; Ephritikhine, M.; Cantat, T. Recycling of Carbon and Silicon Wastes: Room Temperature Formylation of N-H Bonds Using Carbon Dioxide and Polymethylhydrosiloxane. *J. Am. Chem. Soc.* **2012**, *134*, 2934-2937; (b) Jacquet, O.; Gomes, C. D.; Ephritikhine, M.; Cantat, T. Complete Catalytic Deoxygenation of CO₂ into Formamidine Derivatives. *ChemCatChem* **2013**, *5*, 117-120; (c) Das, S.; Bobbink, F. D.; Bulut, S.; Soudani, M.; Dyson, P. J. Thiazolium Carbene Catalysts for the Fixation of CO₂ onto Amines. *Chem. Commun.* **2016**, *52*, 2497-2500.
- 10. Zhou, H.; Wang, G.-X.; Zhang, W.-Z.; Lu, X.-B. CO₂ Adducts of Phosphorus Ylides: Highly Active Organocatalysts for Carbon Dioxide Transformation. *ACS Catalysis* **2015**, *5*, 6773-6779.
- 11. Chong, C. C.; Kinjo, R. Hydrophosphination of CO₂ and Subsequent Formate Transfer in the 1,3,2-Diazaphospholene-Catalyzed N-Formylation of Amines. *Angew. Chem. Int. Ed.* 2015, 54, 12116-12120.
- 12. Liu, X.-F.; Qiao, C.; Li, X.-Y.; He, L.-N. Carboxylate-Promoted Reductive Functionalization of CO₂ with Amines and Hydrosilanes under Mild Conditions. *Green Chem.* **2017**, *19*, 1726-1731.
- 13. Hulla, M.; Bobbink, F. D.; Das, S.; Dyson, P. J. Carbon Dioxide Based N-Formylation of Amines Catalyzed by Fluoride and Hydroxide Anions. *ChemCatChem* **2016**, *8*, 3338-3342.
- 14. (a) Zhang, Z.; Sun, Q.; Xia, C.; Sun, W. CO_2 as a C1 Source: $B(C_6F_5)_3$ -Catalyzed Cyclization of o-Phenylene-diamines To Construct Benzimidazoles in the Presence of Hydrosilane. *Org. Lett.* **2016**, *18*, 6316-6319; (b) Yang, Z.; Yu, B.; Zhang, H.; Zhao, Y.; Ji, G.; Ma, Z.; Gao, X.; Liu, Z. $B(C_6F_5)_3$ -Catalyzed Methylation of Amines Using CO_2 as A C1 Building Block. *Green Chem.* **2015**, *17*, 4189-4193.
- 15. Lv, H.; Xing, Q.; Yue, C.; Lei, Z.; Li, F. Solvent-Promoted Catalyst-Free N-Formylation of Amines Using Carbon

- Dioxide under Ambient Conditions. *Chem. Commun.* **2016**, *52*, 6545-6548.
- 16. Niu, H.; Lu, L.; Shi, R.; Chiang, C.-W.; Lei, A. Catalyst-Free N-methylation of Amines using CO₂. *Chem. Commun.* **2017**, 53, 1148-1151.
- 17. Song, J.; Zhou, B.; Liu, H.; Xie, C.; Meng, Q.; Zhang, Z.; Han, B. Biomass-Derived [gamma]-Valerolactone as An Efficient Solvent and Catalyst for The Transformation of CO_2 to Formamides. *Green Chem.* 2016, 18, 3956-3961.
- 18. Hao, L.; Zhao, Y.; Yu, B.; Yang, Z.; Zhang, H.; Han, B.; Gao, X.; Liu, Z. Imidazolium-Based Ionic Liquids Catalyzed Formylation of Amines Using Carbon Dioxide and Phenylsilane at Room Temperature. *ACS Catalysis* 2015, 5, 4989-4993.
- 19. Wang, B. J.; Cao, Z. X. Sequential Covalent Bonding Activation and General Base Catalysis: Insight into N-Heterocyclic Carbene Catalyzed Formylation of N-H Bonds Using Carbon Dioxide and Silane. *RSC Advances* 2013, 3, 14007-14015.
- 20. Zhou, Q.; Li, Y. The Real Role of N-Heterocyclic Carbene in Reductive Functionalization of CO₂: An Alternative Understanding from Density Functional Theory Study. *J. Am. Chem. Soc.* **2015**, *1*37, 10182-10189.
- 21. Bates, H. A.; Condulis, N.; Stein, N. L. Reduction of Cyclic Ureas with Lithium Aluminum Hydride. *J. Org. Chem.* 1986, 51, 2228-2229.
- 22. Li, Y. H.; Fang, X. J.; Junge, K.; Beller, M. A General Catalytic Methylation of Amines Using Carbon Dioxide. *Angew. Chem. Int. Ed.* 2013, 52, 9568-9571.
- 23. Yang, Z.; Yu, B.; Zhang, H.; Zhao, Y.; Chen, Y.; Ma, Z.; Ji, G.; Gao, X.; Han, B.; Liu, Z. Metalated Mesoporous Poly(triphenylphosphine) with Azo Functionality: Efficient Catalysts for CO₂ Conversion. *ACS Catalysis* 2016, *6*, 1268-1273.
- 24. Nicholls, R.; Kaufhold, S.; Nguyen, B. N. Observation of Guanidine-Carbon Dioxide Complexation in Solution and Its Role in The Reaction of Carbon Dioxide and Propargylamines. *Catal. Sci. Technol.* 2014, 4, 3458-3462.
- 25. Burés, J. Variable Time Normalization Analysis: General Graphical Elucidation of Reaction Orders from Concentration Profiles. *Angew. Chem. Int. Ed.* **2016**, *55*, 16084-16087.
- 26. (a) Tacke, R.; Link, M.; Bentlage-Felten, A.; Zilch, H. Zum thermischen Verhalten einiger Kohlensäure[(methylphenylsilyl)methyl]ester-Derivate
- On the Thermal Behaviour of Some (Methylphenylsilyl)methyl Carbonate Derivatives. *Z. Naturforsch. B* **1985**, 40; (b) Knausz, D.; Meszticzky, A.; Szak'acs, L.; Cs'akv'ari, B.; Ujsz'aszy, K. Trimethylsilylated N- alkylsubstituted carbamates I.preparation and some reactions. *J. Organomet. Chem* **1983**, 256, 11-21.
- 27. (a) Chen, J.; Falivene, L.; Caporaso, L.; Cavallo, L.; Chen, E. Y. X. Selective Reduction of CO₂ to CH₄ by Tandem Hydrosilylation with Mixed Al/B Catalysts. *J. Am. Chem. Soc.* 2016, 138, 5321-5333; (b) Trommer, M.; Sander, W.; Patyk, A. Oxidation of Methylsilenes with Molecular Oxygen. A Matrix Isolation Study. *J. Am. Chem. Soc.* 1993, 115, 11775-11783.
- 28. Li, W.; Kim, C. K. A Theoretical Study on the Mechanism of Methylation of N-methylaniline with CO₂ and Silyl Hydrides. *Bull. Kor. Chem. Soc.* 2017, 38, 12-18.
- 29. Xie, Y.; Qian, B.; Xie, P.; Huang, H. Cooperative Catalysis with Aldehydes and Copper: Development and Application in Aerobic Oxidative Cat Amination at Room Temperature. *Adv. Synth. Catal.* 2013, 355, 1315-1322.
- 30. Liu, X.-F.; Li, X.-Y.; Qiao, C.; Fu, H.-C.; He, L.-N. Betaine Catalysis for Hierarchical Reduction of CO_2 with Amines and Hydrosilane To Form Formamides, Aminals, and Methylamines. *Angew. Chem. Int. Ed.* **2017**, 56, 7425-7429.

- 31. (a) Bohme, H.; Lehners, W.; Keitzer, G. Halogenated amines. III. Fission of Diaminomethane Derivatives with Hydrogen Halides. *Chem. Ber.* **1958**, *91*, 340-5; (b) Viso, A.; Fernández de la Pradilla, R.; López-Rodríguez, M. L.; García, A.; Flores, A.; Alonso, M. Fine-Tuned Aminal Cleavage: A Concise Route to Differentially Protected Enantiopure syn-α,β-Diamino Esters. *J. Org. Chem.* **2004**, *69*, 1542-1547.
- 32. (a) Pearlman, B. A. In *Acetyl Chloride*, John Wiley & Sons, Ltd.: 2001; pp 1-11; (b) Böhme, H.; Raude, E. Zur Acylspaltung N-acylierter Aminale. *Chem. Ber.* 1981, 114, 3421-3429.
- (a) Li, Y.; Sorribes, I.; Yan, T.; Junge, K.; Beller, M. 33. Selective Methylation of Amines with Carbon Dioxide and H2. Angew. Chem. Int. Ed. 2013, 52, 12156-12160; (b) Ostapowicz, T. G.; Schmitz, M.; Krystof, M.; Klankermayer, J.; Leitner, W. Carbon Dioxide as a C-1 Building Block for the Formation of Carboxylic Acids by Formal Catalytic Hydrocarboxylation. Angew. Chem. Int. Ed. 2013, 52, 12119-12123; (c) Li, Y.; Fang, X.; Junge, K.; Beller, M. A General Catalytic Methylation of Amines Using Carbon Dioxide. Angew. Chem. Int. Ed. 2013, 52, 9568-9571; (d) Jacquet, O.; Frogneux, X.; Gomes, C. D.; Cantat, T. CO2 as a C-1-Building Block for The Catalytic Methylation of Amines. Chem. Sci. 2013, 4, 2127-2131; (e) Cui, X.; Zhang, Y.; Deng, Y.; Shi, F. N-Methylation of Amine and Nitro Compounds with CO₂/H₂ catalyzed by Pd/CuZrO_x under Mild Reaction Conditions. Chem. Commun. 2014, 50, 13521-13524; (f) Frogneux, X.; Jacquet, O.; Cantat, T. Iron-Catalyzed Hydrosilylation of CO₂: CO₂ Conversion to Formamides and Methylamines. Catal. Sci. Technol. 2014, 4, 1529-1533; (g) González-Sebastián, L.; Flores-Alamo, M.; García, J. J. Selective N-Methylation of Aliphatic Amines with CO2 and Hydrosilanes Using Nickel-Phosphine Catalysts. Organometallics 2015, 34, 763-769.
- 34. Lasri, J.; González-Rosende, M. E.; Sepúlveda-Arques, J. Unprecedented Intermolecular Transamidation Reaction of N-Carbamoylmethyl-N'-Tosylguanidines. *Org. Lett.* **2003**, *5*, 3851-3853.
- 35. Arthur, T.; Harjani, J. R.; Phan, L.; Jessop, P. G.; Hodson, P. V. Effects-Driven Chemical Design: the Acute Toxicity of CO₂-Triggered Switchable Surfactants to Rainbow Trout can be Predicted from Octanol-Water Partition Coefficients. *Green Chem.* 2012, *14*, 357-362.

SYNOPSIS TOC (Word Style "SN_Synopsis_TOC").

