

This is a repository copy of Mechanical and Comfort Properties of Hydroentangled Nonwovens from Comber Noil.

White Rose Research Online URL for this paper: http://eprints.whiterose.ac.uk/116898/

Version: Accepted Version

#### Article:

Ahmad, F, Tausif, M orcid.org/0000-0003-0179-9013, Hassan, MZ et al. (2 more authors) (2018) Mechanical and Comfort Properties of Hydroentangled Nonwovens from Comber Noil. Journal of Industrial Textiles, 47 (8). pp. 2014-2028. ISSN 1528-0837

https://doi.org/10.1177/1528083717716168

© The Author(s) 2017. This is an author produced version of a paper published in Journal of Industrial Textiles. Uploaded in accordance with the publisher's self-archiving policy.

#### Reuse

Items deposited in White Rose Research Online are protected by copyright, with all rights reserved unless indicated otherwise. They may be downloaded and/or printed for private study, or other acts as permitted by national copyright laws. The publisher or other rights holders may allow further reproduction and re-use of the full text version. This is indicated by the licence information on the White Rose Research Online record for the item.

#### **Takedown**

If you consider content in White Rose Research Online to be in breach of UK law, please notify us by emailing eprints@whiterose.ac.uk including the URL of the record and the reason for the withdrawal request.



# Mechanical and Comfort Properties of Hydroentangled Nonwovens from Comber Noil

Faheem Ahmad <sup>1,2</sup> , Muhammad Tausif <sup>3,4</sup> , Muhammad Zahid Hassan <sup>5</sup> , Sheraz Hussain <sup>1</sup> and Mumtaz H Malik <sup>6</sup>
Department of Materials and Testing, National Textile University Faisalabad, Pakistan
<sup>2</sup> Department of Materials Science & Engineering, Koç University Istanbul, Turkey
Textile Technology Research Group, School of Design, University of Leeds, UK
Department of Textile Engineering, University of Engineering and Technology Lahore (Faisalabad Campus),
Institute for Materials Research and Innovation, University of Bolton, UK
School of Textile and Design, University of Management and Technology, Lahore, Pakistan

## **Corresponding Author:**

Muhammad Tausif, Research Fellow in Technical Textiles, School of Design, University of Leeds, LS2 9JT, Leeds, UK

Email: m.tausif@leeds.ac.uk, taucif@gmail.com

#### **Abstract**

Cotton fibre is one of the most important commodity fibre and is widely employed in apparels. At present, the share of natural fibres in production of nonwoven fabrics is low and employed in opt applications. The cotton fibre is conventionally converted into woven and knitted fabrics by short staple spinning methods. The comber noil is short fibre waste during production of combed cotton yarns. The aims of the current study were to employ comber noil for preparation of hydroentangled cotton nonwovens at varying water jet pressures and conveyor speeds. The effect of these parameters is studied with respect to mechanical and comfort properties of prepared fabrics. The results showed that these variables can help to manufacture fibrous assemblies with engineered properties according to required application area.

Key words: cotton, comber noil, hydroentanglement, nonwovens, mechanical, comfort

## 1 Introduction

Nonwoven fibrous assemblies are made by the conversion of fibres/filaments in to webs, and subsequent bonding by chemical, thermal or mechanical means. These innovative engineered fabrics offer higher production rates, ease of processing and low cost of production. That's why the applications areas and volume of nonwovens are increasing at a steady rate, such as in medical, hygiene products, wipes, garments, upholstery, coating substrates, filtration, automotive, roofing, civil engineering, floorcovering and interlinings. Hydroentanglement is a mechanical bonding process whereby fibres are entangled by employing high velocity water jets.<sup>1, 2</sup> The energized water interacts with the fibre/filament web and supporting surface to induce displacement, rearrangement, twisting and entanglement of fibres/filament segments in the web to produce a consolidated fabric, where fibre-to-fibre friction holds the fibre together.<sup>1-6</sup> The entanglement and twisting of fibres that occurs during hydroentangling generally helps to provide better drape characteristics to hydroentangled fabrics compared to that of nonwoven fabrics produced by other technologies.<sup>7</sup>

Nonwovens are dominated by man-made fibres, with polypropylene and polyester being the mostly commonly employed fibres.<sup>8</sup> The use of natural fibres such as cotton is limited, owing to challenges faced during their production such as slow rate in case of carding of bleached cotton fibres, requirement of sophisticated filtration system for hydroentangling cotton webs.<sup>1</sup> The

development of effective filtration systems has also made possible the hydroentangling of natural fibres. Mostly bleached cotton is used in nonwoven products, as the most important application is in medical and hygiene products. Although the percentage utilization of cotton fibre is much less than other synthetic fibres, cotton fibre has lots of advantages like biodegradability, high absorbency, ease of blending, good strength and dye-ability so cotton fibre has potential to be used in nonwoven products. Bleached cotton is aesthetically more pleasing to consumers as well as exhibits high levels of absorbency. A study by Cotton Incorporated on the choice of nonwoven products inferred that consumers prefer cotton based products.

Thermal comfort has a significant relationship with properties of employed fibres, structure, air permeability and water vapour permeability of the fabric. The moisture transportation rate of nonwoven fabrics is important to help in maintaining the comfort level of wearer's body. The fabrics with higher moisture transmission have good breathability and moisture transportation of a fabric can be associated with air permeability of the fabric. Thermal behaviour of nonwoven fabrics mainly depends upon the type and amount of fibres, porosity and availability of air inside their fibrous structure. The majority of heat is transferred by convection due to air and by radiation. The component of conduction, owing to fibre-to-fibre contacts, is very low. The structure of the fabric contacts is very low.

Comber noil is a by-product from the production of fine quality combed cotton yarns by short-staple spinning and is normally recycled to produce coarse open-end yarns. This comber noil can be upcycled for the production of bleached cotton nonwoven products for hygiene and healthcare applications. Water jet pressure (WJP) and conveyor belt speed (CS) have been reported to be the key variables affecting fabric properties during hydroentanglement. <sup>16</sup> The current study aims to produce bleached cotton nonwovens form comber noil at varying levels of WJP and CS to study the effect of these key variables on fabric's mechanical and comfort properties.

# 2 Experimental

In this study, 100% bleached cotton fibres (comber noil, mean fibre length 20.4 mm) were used for manufacturing of nonwoven fabrics. The pre-conditioned fibres were passed through Trutzschler opening line for an even feed to carding machine. The parallel-laid web was formed on a double-doffer carding machine by Spinnbau and subsequent hydroentangling at AquaJet (with six injectors) by Fliessner. The bonding of these fibres was done at five different levels of WJP i.e. 5.0, 6.5, 8.0, 9.5, 11.0 MPa at constant web speed of 25m min<sup>-1</sup> by using AquaJet

hydroentanglement machine. Further four samples of nonwoven fabrics were prepared at constant WJP of 8.0 MPa at different line speeds of 30, 35, 40, 45 m min<sup>-1</sup>. All nonwoven fabrics were prepared with nominal areal density of 55 gm<sup>-2</sup>.

All the fabric samples were conditioned in a standard atmosphere (temperature  $20 \pm 2$  °C,  $65 \pm 2\%$  relative humidity) for 24 hours according to ASTM D 1776. Tensile strength and extension at break of nonwoven fabric was measured on Universal strength tester according to ASTM D 5035 in both machine (MD) and cross-direction (CD). Thermal resistivity was determined by using sweating guarded hot plate. ISO 11092 test method was used for determination of thermal resistance of nonwoven fabric. Air permeability of nonwoven fabric was measured according to ASTM D 737-04 (2008) at 100 Pa pressure. Moisture management of nonwoven fabric was determined on SDL M290 moisture management tester using test method AATCC 195-2011. Fabric was placed between the horizontal (lower & upper) electric sensors. The test solution was dropped on the centre of fabric specimen which gives the measurement of electric conductivity changes. This solution can move in all three directions i.e. top to the bottom, radial spreading on bottom surface and radial spreading on top surface. The changes in electrical resistance were used to calculate the moisture content changes of fabric during the test. For structural characterisation, scanning electron microscopy (Quanta 250 FEG by FEI) was performed on selected samples.

#### 3 Results and Discussion

The mechanical properties (tensile strength and extension at break) and comfort properties (thermal resistance, air permeability, and moisture management) of prepared cotton nonwoven fabrics are discussed in subsequent sections.

# 3.1 Mechanical Properties

The increasing WJP increased the energy transferred from energized water jets to the fibrous web, inducing fibre-to-fibre entanglement and these frictional constraints caused the increase in tensile strength of fabric in both MD (machine direction) and CD (cross direction), Figure 1. The strength is higher in MD owing to predominant orientation of fibres in the MD in a parallel-laid web.<sup>17</sup> As the WJP was increased from 9.5 to 11 MPa, tensile strength started to deteriorate. The likely reason could be that maximum entanglement of fibres had taken place before this threshold level and further increase in WJP, and correspondingly the increase in specific energy, adversely affected

the structure of the nonwoven fabric, which resulted in loss of the tensile strength. This phenomenon has also previously been reported in literature, to reach a critical point at which maximum level of bonding has already been achieved and further increases in specific energy, by increasing water jet pressure, causes deterioration of mechanical properties of mechanically-bonded fabrics.<sup>16</sup>

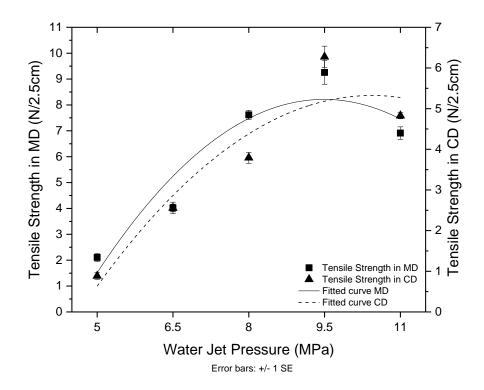


Figure 1: Tensile strength in machine direction (MD) and cross direction (CD) versus water jet pressure (WJP). (Tensile MD =  $-0.332*WJP^2 + 6.308*WJP - 21.713$ ,  $R^2 = 0.902$  and Tensile CD =  $-0.159*WJP^2 + 3.310*WJP - 11.954$ ,  $R^2 = 0.890$ )

In both MD and CD, apparently tensile strength of nonwoven fabric decreased as the CS was increased (Figure 2) but one-way ANOVA reported insignificant effect of CS tensile strength in MD (p-value = 0.066) and CD (p-value = 0.089). The increasing CS results in decrease of energy transfer to fibrous web, generally resulting in lower tensile strength. The selected WJP of 8.0 MPa seems to be high enough to compound the effect of CS. Hence, higher CS can be employed for minimum specific energy consumption during hydroentangling leading to cost savings as well as insignificant loss of tensile strength. It is important to mention that CS could have been a significant parameter at lower WJP.

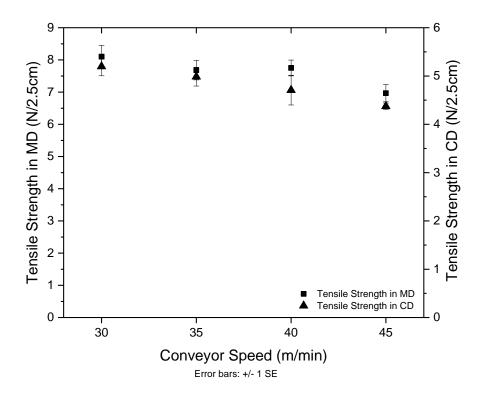


Figure 2: Tensile strength in machine direction (MD) and cross direction (CD) versus conveyor belt speed (CS)

Table 1 indicates that when WJP was increased then MD/CD ratio came closer to 1 which could be due to re-orientation of fibre segments<sup>2</sup> from machine direction towards cross direction so the anisotropic behaviour of fabric was decreased. In consistent with results for tensile strength testing, the increasing CS did not affect MD/CD ratio.

Table 1: MD/CD ratio of tensile strength of nonwoven fabrics

Water Jet Pressure (WJP, MPa)	Conveyor Belt Speed (CS, m min <sup>-1</sup> )	MD/CD Ratio
5.0		2.38
6.5		1.57
8.0	25	2.01
9.5		1.47
11.0		1.43

8.0	30	1.56
	35	1.54
	40	1.65
	45	1.59

Figure 3 clearly shows that extension at break is higher in CD compared to that of MD. As the webs were parallel-laid, therefore low extension in MD and relatively higher extension in CD is owing to predominant MD fibre orientations in parallel-laid web. The extension at break can be controlled by changing the predominant orientations of fibres in the web but that may also alter the other properties of fabric such as tensile strength and pore size distribution. The potential reorientation of fibre segments, with increasing WJP, did not exhibit any clear trend of the extension at break (%), which is consistent with previously reported results by Tausif and Russell<sup>14</sup>. With increasing CS, the results of extension at break % did not show any marked differences and mean extension at break in MD and CD was 32±4% and 102±7%, respectively.

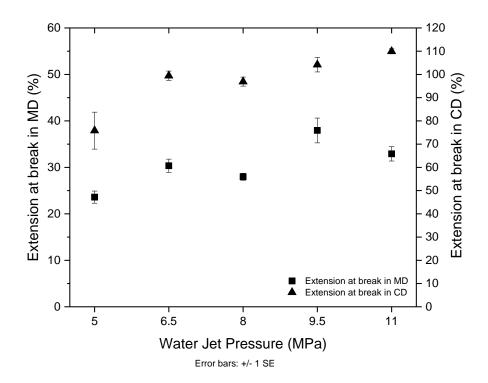


Figure 3: Extension at Break% in machine direction (MD) and cross direction (CD) versus water jet pressure (WJP)

Previously, cotton fibre has been reported to fibrillate at high energy transfer i.e. high WJP and low CS.<sup>18</sup> In current study the employed WJP and CS combination did not cause any fibrillation of cotton fibres. A comparison is provided for low energy transfer (8 MPa & 40 m min<sup>-1</sup>, Figure 4) and high (11 MPa & 25 m min<sup>-1</sup>, Figure 5) energy transfer combination of prepared fabrics. The exemplar images show that no fibrillation occurred.




Figure 4: SEM image at 8MPa (WJP) and 40 m min-1(CS)




Figure 5: SEM image at 11 MPa (WJP) and 25 m min-1(CS)

# 3.2 Comfort Properties

Air permeability, Thermal resistance and Overall moisture management capacity of nonwoven fabrics were measured by varying the WJP and CS during hydroentanglement of fibrous webs.

#### 3.2.1 Air Permeability

With increasing WJP at constant CS, the air permeability of fabric was decreased, Figure 6. Web is a loose assembly of fibres and initially little transfer of energy results in compaction of the web but further decrease in thickness (Table 2, increase in density) requires higher forces. In some cases, a critical density is achieved after which any further transfer of energy, does not result in any further decrease in the thickness of the web. The decrease in thickness increases the density

of fabric and allows less amount of air to pass through fabric. In the case of changing CS, the energy transfer to web at low speed was higher as energy transfer is inversely proportional to conveyor belt speed. The decrease in energy transfer with increasing CS resulted in general increase in air permeability, Figure 7. One-way ANOVA analysis revealed that both WJP (p-value = 0.000) and CS (p-value = 0.000) has a significant effect on air permeability of fabrics under study. In the case of WJP, post-hoc tests reveal that only sample at 5.0 MPa is significantly different from rest of the samples. For CS samples: 30 m min<sup>-1</sup> is significantly not different only from 35 m min<sup>-1</sup>, and 35 m min<sup>-1</sup> is only significantly different from 40 m min<sup>-1</sup>.

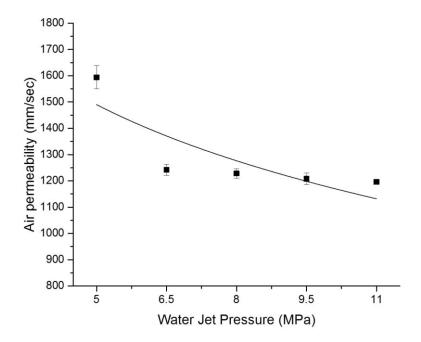


Figure 6: Air Permeability versus water jet pressure (WJP), (Air Permeability = -454.4\*ln(WJP) + 2221.4,  $R^2 = 0.702$ )

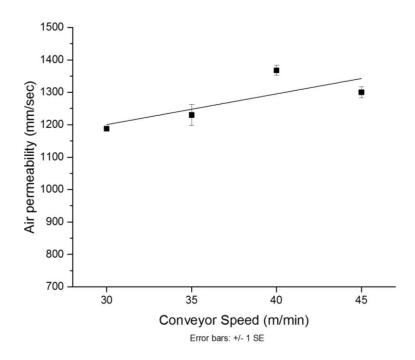


Figure 7: Air Permeability versus conveyor belt speed (CS) (Air Permeability= 9.48\*CS + 916,  $R^2 = 0.597$ )

Table 2: Thickness of nonwoven fabrics

Water Jet Pressure (WJP, MPa)	Conveyor Belt Speed (CS, m min <sup>-1</sup> )	Fabric thickness (mm)
5.0	25	0.61
6.5		0.55
8.0		0.51
9.5		0.50
11.0		0.47
8.0	30	0.54
	35	0.53
	40	0.57
	45	0.61

#### 3.2.2 Thermal Resistance

Thermal resistance of the nonwoven fabrics decreased as the WJP increased at constant CS, Figure 8. The thickness of the nonwoven fabrics was decreased by increasing the WJP during hydroentangling; which increased the density of the fabrics, at constant mass areal density of the fabrics. Air is a good insulator of heat with thermal conductivity of 0.025 W m<sup>-1</sup> K<sup>-1</sup>. The amount of air present in the fabric decreased with increasing fabric density which can reduce the thermal resistance of the nonwoven fabrics. The less amount of air in the structure is likely to aid in the conduction of heat and consequently decreased the thermal resistivity of the nonwoven fabrics. The thermal resistance of the nonwoven fabric was increased with increasing CS at constant WJP. The density of fabrics decreased as the CS was increased, resulting in higher thermal resistance due to trapped air in the low density fibrous structure. One-way ANOVA analysis revealed that both WJP (p-value = 0.000) and CS (p-value = 0.000) has a significant effect on the thermal resistance of the fabrics under study. In the case of WJP, post-hoc tests reveal that sample at 6.5 and 8.0 MPa have insignificant differences between each other. Whereas; for CS samples, 45 m min<sup>-1</sup> is significantly different from all others. In addition; 35 m min<sup>-1</sup> and 40 m min<sup>-1</sup> are significantly different from each other.

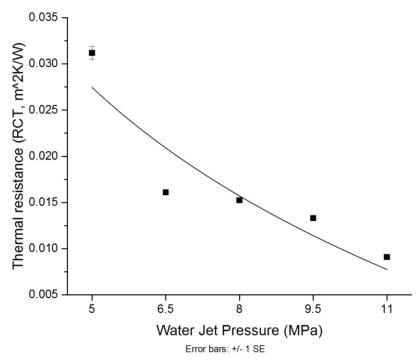


Figure 8: Thermal resistance versus water jet pressure (WJP) (Thermal Resistance = -0.025\*ln(WJP) + 0.0677,  $R^2 = 0.850$ )

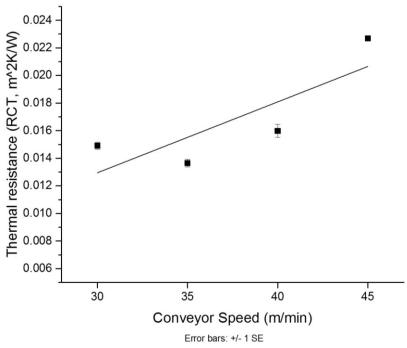


Figure 9: Thermal resistance versus conveyor belt speed (CS) (Thermal Resistance=  $5.136 \times 10^{-4}$ \*CS - 0.00255,  $R^2 = 0.675$ )

## 3.2.3 Moisture Management

Overall moisture management capacity (OMMC) depends upon the both top and bottom spreading speeds, and also on the one-way transportation index. OMMC decreased with increasing WJP, Figure 10. The fibre-liquid molecular attraction at surface of fibrous assemblies governs the flow of moisture through textile. The surface tension and dimensional parameters of pores in the porous media are the key parameters affecting this fibre-liquid interaction. <sup>19, 20</sup> The increasing WJP caused densification of the structure which is likely to decrease the mean pore size of nonwoven fabric<sup>21</sup> but cotton is a hygroscopic fibre and tends to absorb moisture rather spread it quickly. At low density, the air is replaced by moisture while at higher densities, spreading speed is likely to be slowed by decrease in thickness of fabric with increasing transfer of energy from water jets. Wetting and wicking are two separate phenomenon in liquid-porous media interface; absorption and spreading of fluid can be engineered by controlling pore configurations of the substrate.<sup>22</sup> Previously, the decrease in spreading speed has been reported in cotton knitted fabrics with increase in twist of yarns.<sup>23</sup> OMMC increased as CS increased at constant WJP, Figure 11. At low CS, fibres had more entanglement and lesser spaces due to high energy transfer compared to that of at high CS. Similar to results at high WJP, the compactness of structure i.e. increase in density of structure resulted in decrease in the value of OMMC. WJP and CS can be employed to achieve desired moisture management properties in nonwoven fabrics for specific applications. One-way ANOVA showed that both WJP (p-value = 0.000) and CS (p-value = 0.000) has a significant effect on OMMC of the fabrics under study. In the case of WJP, post-hoc tests reveal that only 5.0 and 11.0 MPa samples are significantly different from rest of the samples. Whereas; for CS, all samples are significantly different from each other.

Moisture management test (MMT) can be used to evaluate the dynamic transportation of water vapours quantitatively in three directions, in a single step, of fabric. <sup>24</sup> During the test, electrical resistance is changed according to water vapour transportation depending upon the components of water and its content in the fabric. As the water component is fixed, the change in the electrical resistance can be correlated to water content in the fabric. <sup>25, 26</sup> MMT method has limitations as the water droplet is dropped on the upper surface of the fabric and moisture transportation by capillary action can be affected by gravitational forces acting on the fabric. Furthermore, a small quantity of water is utilised during the test so it may not be the true simulation of sweating. <sup>27</sup> Hence, this tests does not covers all aspects of comfort properties. The water vapour permeability is an important test for studying comfort properties of fabrics. <sup>28</sup>

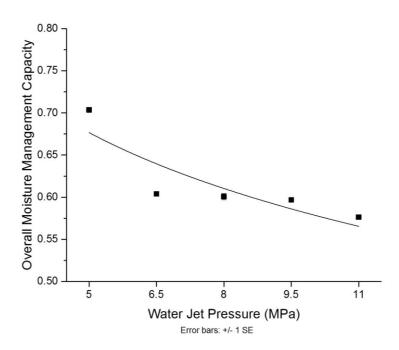


Figure 10: Overall moisture management capacity (OMMC) versus water jet pressure (WJP)  $(OMMC = -0.141*ln(WJP) + 0.9036, R^2 = 0.768)$ 

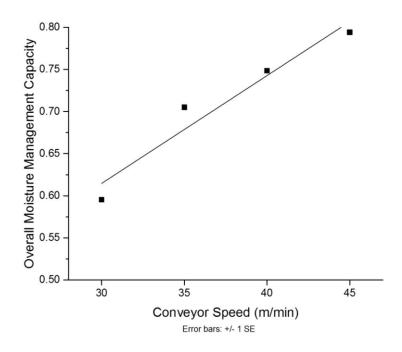


Figure 11: Overall moisture management capacity (OMMC) versus conveyor belt speed (CS) (OMMC = 0.0128\*CS + 0.2307,  $R^2 = 0.942$ )

#### 4 Conclusions

Comber noil, by-product during production of combed cotton yarns, can be employed to prepare value-added hydroentangled cotton nonwovens. The tensile strength of the nonwoven fabrics increased by increasing the water jet pressure (WJP) at constant conveyor speed (CS). At higher WJP, the transferred energy was increased which induced more fibre-to-fibre entanglement in the web structure. The increase in frictional constraints, owing to higher entanglement, resulted in higher tensile strength of the fabrics with increase in the transferred energy; by increasing WJP or decrease in CS. The increase in specific energy also resulted in decrease of fabric thickness and subsequently air permeability of nonwoven fabric was reduced at high WJP and low CS. The decrease in fabric thickness due to densification of structure also decreased the thermal resistivity owing to lesser quantity of air trapped in the fabric structure, as air is a better insulator than the cotton fibre. Hence, the thermal resistance decreased at higher WJP and lower CS. Moisture management properties are influenced by the material as well as pore configuration of the porous media. The both studied variables, WJP and CS, are likely to affect the structure of fabric and consequently the pore configurations. Hence, the change in studied variables caused structural changes, which consequently affected the exhibited properties. The current study has showed that

increasing specific energy resulted in relatively poor moisture management properties of the nonwoven fabrics. This could be attributed to hygroscopic nature of cotton fibre which has the tendency to absorb the moisture and furthermore the fabric thickness decreased with the increase in employed specific energy. Further work is required to study the relationship between pore size distributions of fibrous assemblies and moisture management properties. Hydroentangled fabrics sourced from comber noil can be potentially employed in disposable application areas such as undergarments, bed sheets and skincare wipes. The structure, and consequently the mechanical and comfort properties, of cotton nonwovens can be engineered by the key process variables i.e. water jet pressure and conveyor speed.

#### 5 References

- 1. Anand SC, Brunnschweiler D, Swarbrick G and Russell SJ. Mechanical bonding. In: Russell SJ, (ed.). Handbook of nonwovens. Cambridge: Woodhead Publishing Limited, 2007, p. 201-97.
- 2. Ghassemieh E, Acar M and Versteeg HK. Improvement of the efficiency of energy transfer in the hydro-entanglement process. Composites Science and Technology. 2001; 61: 1681-94.
- 3. Xiang P, Kuznetsov AV and Seyam AM. Combined numerical and experimental investigation on the effect of jet pressure and forming belt geometry on the hydroentanglement process. The Journal of The Textile Institute. 2009; 100: 293-304.
- 4. Xiang P, Kuznetsov AV and Seyam AM. Modeling of the hydroentanglement process. Journal of Engineered Fibers and Fabrics. 2006; 1: 1-15.
- 5. Xiang P, Kuznetsov A and Seyam A. Experimental and numerical investigation of the peeling force required for the detachment of fabric from the forming belt in the hydroentanglement process. The Journal of The Textile Institute. 2009; 100: 99-110.
- 6. Pourdeyhimi B, Mintion A, Putnam M and Kim H. Structure-process-property relationships In hydroentangled nonwovens Part 1: Preliminary experimental observations. International Nonwoven Journal. 2004; 13: 15-21.
- 7. Narayanan V, Arinder G and Szezesuil S. Durable and fire resistant nonwoven composite fabric based miltary combat uniform garment. US Patent 0035555 A1. 2006.
- 8. Russell SJ. Handbook of nonwovens. Cambridge: Woodhead Publishing Limited, 2007, p.544.

- 9. Cotton used in spunlaced wipes. Nonwovens Report International. 1993; 263: 7-8.
- 10. Sawhney A and Condon B. Future of cotton in nonwovens. Textile Asia: The Asian Textile and Apparel. 2008; 39: 13-5.
- 11. Luitel K, Hudson D and Ethridge D. Evaluating Potential for Cotton Utilization in Alternative Nonwoven Textile Technologies. 2013 Annual Meeting, February 2-5, 2013, Orlando, Florida. Southern Agricultural Economics Association, 2013.
- 12. Bhat G. Nonwoven Technology for Cotton. In: Gordon S and Hsieh Y-L, (eds.). Cotton: Science and Technology. Cambridge: Woodhead Publishing Limited, 2007.
- 13. Bhat GS. Overview of Cotton-Based Nonwovens. Beltwide Conference Proceedings. New Orleans, LA2005.
- 14. Mao N and Russell S. The thermal insulation properties of spacer fabrics with a mechanically integrated wool fiber surface. Textile Research Journal. 2007; 77: 914-22.
- 15. Martin JR and Lamb GE. Measurement of thermal conductivity of nonwovens using a dynamic method. Textile Research Journal. 1987; 57: 721-7.
- 16. Tausif M and Russell SJ. Influence of hydroentangling variables on the properties of bilayer polyethylene terephthalate-glass fabrics. Textile Research Journal. 2012; 82: 1677-88.
- 17. Tausif M, Duffy B, Grishanov S, Carr H and Russell SJ. Three-dimensional fiber segment orientation distribution using X-ray microtomography. Microscopy and Microanalysis. 2014; 20: 1294-303.
- 18. Sawhney A, Condon B, Reynolds M, Slopek R and Hui D. Advent of greige cotton non-wovens made using a hydro-entanglement process. Textile Research Journal. 2010; 80: 1540-9.
- 19. Li Y and Zhu Q. Simultaneous heat and moisture transfer with moisture sorption, condensation, and capillary liquid diffusion in porous textiles. Textile Research Journal. 2003; 73: 515-24.
- 20. Li Y, Zhu Q and Yeung K. Influence of thickness and porosity on coupled heat and liquid moisture transfer in porous textiles. Textile Research Journal. 2002; 72: 435-46.
- 21. Hajiani F, Hosseini S, Ansari N and Jeddi A. The influence of water jet pressure settings on the structure and absorbency of spunlace nonwoven. Fibers and Polymers. 2010; 11: 798-804.
- 22. Hsieh Y-L. Liquid transport in fabric structures. Textile Research Journal. 1995; 65: 299-307.

- 23. Ozdil N, Ozclik G, Supuren G and Pruchova J. A study on the moisture transport properties of the cotton knitted fabrics in single jersey structure. Tekstil Ve Konfeksiyon. 2009; 19: 218-23.
- 24. Hu J, Li Y, Yeung K-W, Wong AS and Xu W. Moisture management tester: a method to characterize fabric liquid moisture management properties. Textile Research Journal. 2005; 75: 57-62.
- 25. Li Y, Xu W, Yeung K-w and Kwok Y-l. Moisture management of textiles. US Patent 6,499,338. 2002.
- 26. AATCC-195. A Method for Testing Moisture Management Properties of Textiles. 2012.
- 27. Tang K-PM, Kan C-W and Fan J-t. Evaluation of water absorption and transport property of fabrics. Textile Progress. 2014; 46: 1-132.
- 28. Baczek MB and Hes L. The effect of moisture on thermal resistance and water vapour permeability of Nomex fabrics. Journal of Materials Science and Engineering A. 2011; 1: 358.