# Confidence in the face of risk: the Risk Assessment and Management Self-Efficacy Study (RAMSES)

Jaime Delgadillo,<sup>1</sup> Omar Moreea,<sup>1</sup> Hannah Outhwaite-Luke,<sup>1</sup> Toby Dace,<sup>1</sup> Brenda Nicholls,<sup>1</sup> Georgina Ramseyer,<sup>1</sup> Veronica Dale<sup>2</sup>

Psychiatric Bulletin (2014), 38, 58-65, doi: 10.1192/pb.bp.112.040394

<sup>1</sup>Primary Care Mental Health Service, Leeds Community Healthcare NHS Trust; <sup>2</sup>Department of Health Sciences, University of York

Correspondence to Jaime Delgadillo (jaime.delgadillo@nhs.net)

First received 11 Jun 2012, final revision 19 Apr 2013, accepted 10 Jul 2013

© 2014 The Royal College of Psychiatrists. This is an open-access article published by the Royal College of Psychiatrists and distributed under the terms of the Creative Commons Attribution License (http://creativecommons.org/licenses/by/3.0), which permits unrestricted use, distribution, and reproduction in any medium, provided the original work is properly cited.

**Aims and method** To evaluate a comprehensive risk management programme. A Risk Assessment and Management Self-Efficacy Scale (RAMSES) was used to evaluate the impact of a clinical guideline and training course. Fifty-three psychological therapists were randomly allocated to training v. waiting list in a controlled, delayed-intervention design. Differences in mean self-efficacy scores between groups were examined using analysis of covariance (ANCOVA).

**Results** The RAMSES measure had adequate factor structure, internal consistency and construct validity. When adjusting for baseline scores and cluster design, the group exposed to training had a higher mean self-efficacy score than controls. Mean differences between groups were not significant after the control group received training, nor at 6 months' follow-up.

**Clinical implications** Exposure to training and clinical guidelines can improve self-efficacy in risk assessment and management. An important advance put forward by this study is the specification of areas of competence in risk assessment and management, which can be measured using a psychometrically sound tool.

**Declaration of interest** None.

Approximately 32% of adults who die by suicide make contact with mental health services soon before death, and as many as 82% are reported to have made contact with their general practitioner (GP) during that time.<sup>2</sup> Similarly, approximately 50% of adolescents and adults who disclose self-harm at emergency departments had contact with their GP in the previous month.3 Figures from a recent census indicate increased suicide rates from an age-adjusted rate of 7.9 to 11.8 deaths per 100 000 population between 2005-2007 and 2011-2012 in England.4 Suicide rates are comparatively higher for certain risk groups; notably, people under the age of 50, males (3:1 ratio of suicides compared with females), people who have had contact with mental health services, people with alcohol and drug dependence, psychiatric in-patients and prisoners.<sup>5</sup> Rates of self-harm have been found to range between 2 and 7% in the UK general population aged 16-74 years.<sup>6</sup> Although the rates of healthcare contact prior to suicide or self-harm vary among studies, there is general consensus that the communication of intent for such behaviours during contact remains low.<sup>3,7-9</sup> The importance of assessing intent and the implications on future behaviours extends to other risk factors.10 For example, Munro & Rumgay11 highlighted the apparent lack of recognition of risk of violence during consultations with mental health professionals, suggesting that 11 out of 40 cases of homicide could have been identified through improved risk assessments. Others have also indicated that risks to self and others are associated with unplanned disengagement with primary care psychological therapy services. <sup>12</sup>

#### Risk in mental health services: existing practices

Since the 1990s risk assessment and risk management have become ingrained within the standard practice of mental health services. In the past decade, English government policy has emphasised the notion of safety as essential to good practice. 3,13-16 With this emphasis on safety and risk in mental health services, a number of standardised assessment tools, management models and training programmes have been developed. 14,17,18 Risk assessment training has been suggested to be important in maintaining staff competence, although previous initiatives have mostly used non-validated satisfaction surveys and qualitative data as a means of evaluating training outcomes in uncontrolled study designs. 19-21 Based on such data, it is unclear whether these training programmes indeed improve competence in this area. Furthermore, to our knowledge, there is no consensus about what would constitute areas of competence in risk assessment and management.

Training programmes in this area typically instruct clinicians on how to use standardised risk assessment tools. Alongside standardised tools, however, practitioners use their experience, knowledge and judgement to formulate risk assessment and management plans. It is this combination of multiple factors that leads practitioners towards a more structured clinical judgement approach to risk. However, healthcare professionals must feel competent and confident in employing what is essentially a complex, multifactorial approach to risk assessment and management. Qualitative research involving over 100 mental health staff, for example, suggests that confidence in professional judgements and practices is fundamental to safe and effective practice. <sup>22</sup>

#### Self-efficacy in healthcare

Task- or work-specific confidence has often been conceptualised as related to the notion of 'self-efficacy'. Following the theory developed by Bandura, self-efficacy refers to an individual's perceived confidence in their capability to perform required actions to deal with prospective or future-oriented situations. 23,24 Self-efficacy has been found to influence professionals' behaviour, and enhanced self-efficacy leads to engaging more fully and effectively with tasks.<sup>25</sup> A number of studies have demonstrated this effect, and specifically in relation to improving assessment practices in healthcare settings. For example, self-efficacy related to physical assessments was positively correlated to the frequency of these assessments in a study involving acute care nurse practitioners.<sup>26</sup> In another study, a training programme designed to improve obstetrics and gynaecology residents' attitudes and confidence in caring for patients with depression led to 3-month improvements in perceived self-efficacy and in the use of formal diagnostic tools.<sup>27</sup> A lack of self-efficacy has also been suggested to be a potential barrier to healthcare professionals engaging in expected work behaviours,<sup>28</sup> and has been shown to lead to avoidance or reduced effort in tasks, whereas higher self-efficacy leads to intensification of efforts.<sup>29</sup> Furthermore, Bandura has argued that selfefficacy becomes more important when pursuing behaviour change in the face of adversity or obstacles, and that a high sense of self-efficacy in one domain does not necessarily transfer to other practice domains.<sup>24</sup> Since self-efficacy is likely to be associated with health professionals' behaviour, a deficit in the challenging domain of risk management may possibly result in poor effort or avoidance of these tasks, which in turn may result in neglect or poor response to risks and adverse events. In this sense, specifying the key domains and tasks pertinent to effective risk assessment and management is both relevant and important to mental healthcare, as is the consideration of self-efficacy within clinical training programmes.

This report describes the development and evaluation of a comprehensive risk assessment and management programme for mental health practitioners in primary care. The programme includes a clinical guideline, decision-making flowcharts, a training course and a structured questionnaire for use as a measure of self-efficacy in key areas of competence. The report presents two linked studies; the first study aimed to develop and validate the Risk Assessment and Management Self-Efficacy Scale (RAMSES) and the second study used this measure to evaluate the training programme and clinical guideline.

### Study 1: validation of the RAMSES measure

#### Method

#### Participants and study design


Participating services included National Health Service (NHS) and voluntary-sector teams delivering evidence-based psychological interventions and addictions treatment and rehabilitation following national guidelines.  $^{30-33}$  A cross-sectional sample of mental health and substance misuse practitioners ( $n\!=\!76$ , across 8 teams and  $n\!=\!34$ , across 4 teams respectively) completed the study questionnaires using a secure electronic survey. Table 1 provides participants' demographic characteristics.

#### Measures

RAMSES is a measure of task-specific self-efficacy, following the theory by Bandura.24 It has been modelled on other valid and reliable self-efficacy measures used to evaluate risk management training programmes in other healthcare settings.<sup>34</sup> To our knowledge, there are no published comparable measures specific to risk management in mental healthcare. RAMSES contains a total of 18 items subdivided into three broad domains: assessment, management and referral (the actual questionnaire items are listed in Table 2). Each item is formulated as a specific task relating to one of the three broad domains or subscales. Respondents are prompted to rate their perceived selfefficacy on a Likert scale ranging from 0 (no confidence in ability to perform the task) to 10 (complete confidence in ability to perform the task). A composite self-efficacy score can be obtained by adding all item ratings and dividing the sum by 18.

This study included two comparative measures. The Addiction Counseling Self-Efficacy Scale (ACSES) measures self-efficacy in seven different areas: (1) clinical evaluation, (2) treatment planning, (3) referral, (4) service coordination,

Table 1 Demographic characteristics in Study 1		
	Mental health teams $n = 8$	Substance misuse teams $n = 4$
Total participants, n	76	34
Females, n (%)	66 (87)	20 (59)
White British, n (%)	65 (86)	29 (85)
Age, years: median (range)	37 (23–63)	37 (24–55)
Experience, years: median (range)	10 (2–33)	10 (3–26)



(5) counselling, (6) documentation and (7) professional and ethical responsibilities; all based on the national competencies for addiction counselling.<sup>35</sup> This valid and reliable measure provided a criterion standard to evaluate the convergent validity of the RAMSES tool, that is, the degree to which it measures a theoretically similar construct (self-efficacy).

The Job Discrepancy and Satisfaction Scale (JDSS) addresses the extent to which practitioners are satisfied with their current working conditions including remuneration, supervision and autonomy. This instrument can be a useful tool to identify organisational factors that may need to be addressed to support and maintain a healthy workplace.<sup>36</sup> This tool was included to examine discriminant validity, that is, the degree to which RAMSES measures a theoretically different construct (self-efficacy) than the construct measured by the JDSS.

#### Data analysis

Factor analysis was used to examine the underlying structure of the data-set of 18 items in the RAMSES questionnaire. We hypothesised that the questionnaire measures an underlying construct with three components: (1) the assessment of risks, (2) the management of risks in clinical practice, and (3) the referral process that may ensue when risks are detected. Following the general rule outlined by Bryant & Yarnold, 37 we estimated a minimal sample size of 90 participants, based on a ratio of 5:1 between participants and scale items.

Principal components analysis (PCA) with varimax rotation and scree tests were used to perform factor analysis, which proceeds by extracting possible underlying factors and retains those which explain a large proportion of variance in the data. Conventional statistical tests were used to empirically evaluate the adequacy of the factor solution. The Kaiser–Meyer–Olkin (KMO) measure was calculated to determine whether any questionnaire items should be excluded from the final factor solution. In addition, Bartlett's test of sphericity was used, where P < 0.05 would be indicative of adequate factorability for the data-set as a whole.

After determining the factor structure of the questionnaire and deciding whether any items needed to be removed, we examined its validity and reliability using a series of conventional methods. Construct validity was tested by correlating RAMSES to another measure of self-efficacy (ACSES); and discriminant validity was assessed by correlating it to the JDSS scale which theoretically measures a different underlying construct (job satisfaction). These correlations were calculated using averaged scores (sum of items divided by total number of items), and were only conducted in the subgroup of substance misuse practitioners, since we could only find a comparable self-efficacy measure (ACSES) that was relevant and specific to the practice of that professional group. Parametric (Pearson's) correlations between RAMSES scores and years of experience using the total sample were also performed, expecting that self-efficacy would positively correlate to experience. Conventional assumptions of normality and homoscedasticity were verified graphically and statistically (using Shapiro-Wilk test) before performing the above analyses. Finally, Cronbach's  $\alpha$  was used as a measure of internal consistency of questionnaire items, using  $\alpha\!=\!0.70$  as a cut-off, with a higher number indicating acceptable reliability.  $^{38}$ 

#### Study 1 results

#### Factor analysis

Using Kaiser's eigenvalue criteria (values > 1.0), PCA indicated that three underlying factors accounted for 77.16% of variance in the data-set (factor 1 eigenvalue 11.50, accounting for 63.90% of variance; factor 2 eigenvalue 1.32, accounting for 7.35% of variance; factor 3 eigenvalue 1.07, accounting for 5.92% of variance). This was consistent with the scree test, which also indicated a three-factor solution based on eigenvalues above the cut-off of 1. After varimax rotation, factor 1 included items A4, B1, B2, B3, B4, B5 (eigenvalue 5.03, accounting for 27.92% of variance), and related to specific interventions to minimise risk. Factor 2 included items B6, B7, C1, C2, C3, C4 (eigenvalue 4.77, accounting for 26.50% of variance), and related to case management and referral in line with organisational policies. Factor 3 included items A1, A2, A3, A5, A6, B8 (eigenvalue 4.09, accounting for 22.73% of variance), and related to the assessment of risk. Table 2 presents the final rotated component matrix, displaying the correlations between the observed variables and the underlying factors. All factor loadings were above the minimal acceptable level of 0.40 on at least one factor, and we therefore decided to retain all 18 items in the final model. In addition, the adequacy of this set of variables for factor analysis was confirmed by Bartlett's test of sphericity, which was nonsignificant (approximate  $\chi^2 = 2099.05$ , d.f. = 153, P < 0.001). In line with these findings, the overall KMO measure of sampling adequacy was 0.92, indicating excellent factorability for the set of variables, and suggesting that a large amount of variance within the data can be explained by the underlying factor structure.

#### **Validity**

Pearson's correlations were performed with the subgroup of substance misuse practitioners (n=34) who had completed both the ACSES and JDSS measures. RAMSES was highly correlated to ACSES which theoretically measures self-efficacy (r=0.71; P<0.001), and was not correlated to JDSS which theoretically measures a different construct of job satisfaction (r=-0.33; P=0.06). RAMSES scores were also positively correlated with years of experience in the whole sample (n=109; r=0.22; P=0.02), indicative of a modest association between years of experience and self-reported self-efficacy levels.

#### Reliability

Cronbach's  $\alpha$  for the RAMSES questionnaire using the whole sample (n=110) was 0.96, indicative of high internal consistency based on a conventional cut-off of 0.70. Comparative  $\alpha$  values between mental health and substance misuse practitioners (n=76 and n=34 respectively) were 0.97 and 0.95. These analyses all indicate a high level of

psychiatric pulletin

Table 2 Principal components analysis after varimax rotation			
How confident are you that you can: <sup>a</sup>	Factor 1: interventions	Factor 2: case management	Factor 3: risk assessment
A1. Use screening instruments to assess risk	0.026	0.218	0.854
A2. Interview people to elicit key information about risk factors	0.389	0.278	0.783
A3. Identify a person who is presenting risk to self	0.457	0.364	0.672
A4. Identify a person who is presenting risk to others	0.659	0.308	0.483
A5. Differentiate between people presenting high risk and low risk	0.414	0.511	0.581
A6. Synthesise relevant information in a formal or written risk assessment	0.369	0.318	0.595
B1. Use specific interventions focusing on risks of self-harm or self-neglect	0.722	0.330	0.343
B2. Help people to minimise the severity of risk to self	0.771	0.320	0.398
B3. Use specific interventions focusing on risks of harm to (or neglect of) others	0.898	0.288	0.177
B4. Help people to minimise the severity of risk to others	0.884	0.280	0.152
B5. Develop rapport with people who present significant risks	0.491	0.477	0.473
B6. Manage risks in line with organisational confidentiality policies	0.286	0.749	0.293
B7. Use strategies to avoid malpractice liability or disciplinary action	0.286	0.764	0.265
B8. Develop a formal or written risk management plan	0.466	0.425	0.488
C1. Appropriately judge whether or not a person should be referred to an external service or professional on the basis of risk	0.309	0.694	0.472
C2. Identify an appropriate service to refer someone on the basis of risk	0.171	0.782	0.375
C3. Successfully refer and engage a person with an appropriate service	0.360	0.758	0.217
C4. Motivate a person to successfully self-refer to an appropriate service	0.584	0.683	0.117

Bold indicates items that load highly on each of the factors.

internal consistency and reliability for the questionnaire in different professional groups.

## Study 2: evaluation of training and clinical guideline

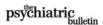
#### Method

#### Risk management programme

The intervention in this study was a specialist training programme which follows the structure of a clinical guideline on the assessment and management of risks of harm to self or others<sup>39</sup> and was based on an adaptation of the threshold model for risk assessment. 40 The threshold model is based on research evidence indicating that the risk of suicide is influenced by a combination of predisposing factors (genetic factors such as family history, biological factors such as serotonin dysfunction, psychosocial factors such as history of childhood abuse, environmental factors such as social isolation, etc.), current trigger events (e.g. social, financial or family crisis, substance misuse), and protective factors (lack of access to methods of lethal selfharm, current support networks, personal values and attitudes towards suicide or self-harm, etc.).41 Following assessment, preventive measures for high-risk patients may include psychotherapeutic interventions, the negotiation of a risk management plan, and liaison with other professionals.<sup>39</sup> The threshold model for suicidal risk outlines key risk assessment and management practices including: detection of major depression, thorough assessment of high-risk patients and suicide risk, prescription of adequate antidepressant medication, regular education of health professionals regarding risk, reducing availability of self-harm methods, managing substance misuse, and identification of family members at risk. The risk guideline and training programme contained detailed information on: (a) how to identify people at increased risk of self-harm, suicide or violence; (b) decision rules for risk management and appropriate interagency liaison; and (c) guidelines on defensible practice and clinical record-keeping. Participants were exposed to 2-hour workshops covering the above topics, and were provided with copies of the clinical guideline and decision-making flowcharts.

#### Participants and study design

A total of 53 mental health practitioners participated in risk management training, and completed baseline and follow-up measures. Demographic characteristics for this subsample are in Table 3. Participants were randomly allocated to cohort A (immediate training) and cohort B (waiting list control group with delayed training after 6 weeks). Cluster randomisation was used, grouping participants according to their teams to minimise potential contamination of the control group through routine peer discussions. All participants were asked to complete outcome measures at four time points: (1) pre-training; (2) after training cohort A; (3) after training cohort B; and (4) at 6 months' follow-up.



a. RAMSES questionnaire, from 0, 'Not at all confident' to 10, 'Highly confident'.

Table 3 Demographic characteristics in Study 2					
	Cohort A teams $n = 3$	Cohort B teams $n=4$			
Total participants, n	18	35			
Females, n (%)	16 (89)	29 (83)			
White British, n (%)	17 (94)	31 (89)			
Age, years: median (range)	39 (24–59)	36 (26–63)			
Experience, years: median (range)	13 (2–33)	11 (2–23)			

#### Measures

The RAMSES questionnaire was used as the primary outcome measure.

#### Data analysis

Given the cluster randomisation design, the data were summarised for each cluster (7 clusters) and average RAMSES scores for each cluster were calculated at different time points. This is a methodologically robust alternative when analysing a relatively small number of clusters. <sup>42,43</sup> To determine the effects of training, analysis of covariance (ANCOVA) was used with the post-intervention RAMSES score (time 2) as the dependent variable. A grouping variable (cohort) was entered as a fixed factor, a clustering variable (team) was entered as a random factor, and the pre-training RAMSES score was entered as a covariate to adjust for baseline self-efficacy measures. The analyses were weighted for the total number of participants in each cluster who responded at time point 2. Two further weighted ANCOVA models were used to compare group differences in

mean self-efficacy scores at different time points, with time 3 and time 4 measures as the dependent variables. Model checking was performed by assessing residual plots to ensure all models fit the data. Finally, paired t-tests were used to compare pre-training v. 6 months' follow-up scores for each cohort separately. Conventional assumptions of normality and equality of variances were tested prior to performing t-tests.

#### Study 2 results

Figure 1 displays mean self-efficacy scores (and standard deviations) for both cohorts at different measurement points. The lines for both cohorts generally indicate a trend of improvement in self-efficacy scores from baseline to 6 months' follow-up, although the magnitude of change is modest given the fairly high entry-level scores before training. The chart shows that the wider difference in selfefficacy scores between groups is observed after cohort A had been trained, resulting in a higher mean score; cohort A 8.20 (s.d. = 0.92) v. cohort B 7.38 (s.d. = 1.41). Table 4 displays the results of the ANCOVA model, with adjusted mean scores for both cohorts at different time points. Adjusted mean differences were statistically significant at time 2, after training cohort A; 0.73 (95% CI 0.18 to 1.28), P = 0.021. Adjusted mean differences between groups were not statistically significant after cohort B was trained (0.46; 95% CI -0.74 to 1.65; P = 0.31), nor at 6 months' follow-up (0.28; 95% CI -2.54 to 3.11; P = 0.71). Finally, pre-training and 6 months' follow-up mean scores were significantly different for both cohort A (mean difference -0.63; 95% CI -1.13 to -0.12; P=0.02) and cohort B (mean difference -0.34; 95% CI -0.67 to -0.02; P = 0.04) in an intentionto-treat analysis. Overall, these results indicate that increased self-efficacy was associated with exposure to

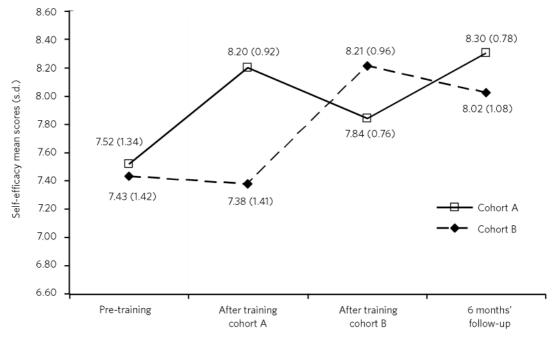


Fig 1 Mean (unadjusted) RAMSES scores at different time points in delayed intervention design.

psychiatric pulletin

Table 4 ANCOVA: RAMSES adjusted estimates <sup>a</sup>							
Time point	Intervention estimate (s.e.)	Control estimate (s.e.)	Mean difference (95% CI)	Р			
Time 2: after training cohort A	8.143 (0.158) <sup>b</sup>	7.413 (0.117) <sup>d</sup>	0.730 (0.182 to 1.278)	0.021			
Time 3: after training cohort B	7.781 (0.315) <sup>c</sup>	8.236 (0.204) <sup>d</sup>	0.455 (-0.742 to 1.652)	0.313			
Time 4: at 6 months' follow-up	8.303 (0.562) <sup>c</sup>	8.021 (0.339) <sup>b</sup>	0.282 (-2.542 to 3.105)	0.710			

- a. Estimates adjusted for baseline measures (time 1), weighted by number of responders at each time point. There were 6 weeks between time 1 and time 2; 6 weeks between time 2 and time 3; 6 months between time 3 and time 4.
- b. Number of clusters = 3.
- c. Number of clusters = 2.
- d. Number of clusters = 4

training plus clinical guidelines, and these gains were sustained at 6 months' follow-up.

#### **Discussion**

#### Main findings

The RAMSES questionnaire was found to have a robust factor structure consisting of three components: clinical interventions, case management and assessment. Evidence of adequate internal consistency, construct and discriminant validity was also described for this measure. Limitations in the validation of the questionnaire related to the relatively small sample; particularly the low response rate for the substance misuse treatment subgroup which provided comparative data to assess construct and discriminant validity. Although the overall sample size was sufficient for psychometric testing according to conventional guidelines,<sup>37</sup> the small sample size may have been influenced by response bias. Further validation of the measure in larger samples and in different clinical settings (e.g. social workers, forensic and hospital settings) would be advisable. Future validation studies could also consider the rotation of questionnaire items or the addition of reverse-keyed questions to control for acquiescence response bias.

This study presents evidence that training and development of clinical guidelines can improve mental health practitioners' confidence in assessing and managing clinical risks. These data indicate that such gains in self-efficacy can be sustained for at least 6 months after training. Although statistically significant, observed improvements in self-efficacy measures were fairly modest. This was likely to be influenced by the high baseline measures in this professional group which led to ceiling effects, possibly owing to the large number of therapists with several years of experience. Our correlation analysis indicated modest positive associations between self-efficacy and years of experience; therefore, differences in mean years of experience between cohorts possibly account for the higher baseline self-efficacy mean in cohort A.

#### Limitations


Some limitations in this trial concerned the small number of clusters (7), which required data analysis using summary measures for cluster means as proposed by Kerry & Bland. 42 An important limitation is that this study did not investigate associations between changes in self-efficacy and any actuarial data such as measurable changes in practice or risk incidents. There is also the possibility that

self-efficacy may not be a strong predictor of mental health practitioners' behaviour change or improved outcomes. It is possible, for example, that overconfidence could actually result in inaccurate or complacent risk assessment, so the sensitivity and specificity of confident practitioners' identification of high-risk cases is yet to be determined. In addition, estimating the predictive accuracy of clinicians' risk detection and management is complicated by the relative low incidence rate of high-risk events at the level of individual mental health practitioners; for example, three-quarters of all those dying by suicide in the UK have not had contact with mental health services in the year before death. A further limitation of this study concerns the broad definition of clinical risk used in the RAMSES measure. This may not be specific enough to discriminate between acute or immediate risk, and lifetime risk or risk in relation to particular diagnoses or illnesses, and the presentation and subsequent management of these risks would potentially differ in clinical practice.

#### Implications for practice and research

Mental health practitioners have a crucial role to play in the identification and prevention of serious risk incidents. This is clear from the detection point of view since increasing numbers of people are accessing mental health interventions in primary care services in England, 44,45 and also from an intervention point of view since some psychological interventions (e.g. dialectical behaviour therapy, behaviour therapy for those who attempt suicide) are likely to help to increase treatment retention and to reduce the frequency of suicidal ideation and attempts. 46,47 An important advance put forward by this study is the specification of areas of competence in risk assessment and management, which can be measured using a psychometrically sound tool. The RAMSES tool may be of relevance to mandatory training schemes for mental health specialists and other professionals whose role involves managing risk.

The present study adds to the increasing body of evidence demonstrating that training programmes can improve self-efficacy of healthcare staff. 34,48-51 We argue that self-efficacy is important insofar as it reflects perceived confidence and competence on key aspects of clinical practice. Self-efficacy is closely related to the constructs of perceived control and perceived behavioural control; together, these aspects of self-perception are likely to predict intentions and actual behaviours. Each Bandura's theory 24,53 posits that task-specific behaviours can be increased by enhancing self-efficacy through vicarious learning, persuasion and enactive performance. However,



the state of the evidence is still inconclusive with regard to impact on patient outcomes.<sup>54</sup> It is still too early to assert that increasing self-efficacy will necessarily result in sustained changes in risk management practice or tangible outcomes such as net reductions in risk incidents in a given treatment population. Next steps in the advancement of knowledge in this field would require the collection of guideline-matched performance data from risk management plans as a means of evaluating behaviour change following exposure to clinical guidelines and training. The role of clinical supervision may also be a relevant focus of attention. For example, actuarial data on risk management practices and risk incidents may be collected as part of clinical supervision, which could be correlated with self-efficacy measures to explore the predictive value of this construct.

In conclusion, this study demonstrates that evidence-based risk training can enhance mental health professionals' self-efficacy, and these gains are sustained for at least 6 months. We propose that comprehensive programmes of risk assessment and management training such as the one described here can be potentially helpful to other groups of professionals who come into contact with vulnerable individuals, for example health visitors, social workers, GPs, forensic and criminal justice professionals.

#### About the authors

Jaime Delgadillo is Research & Clinical Audit Lead, Omar Moreea is Mental Health Research Practitioner, Hannah Outhwaite-Luke is Cognitive-Behavioural Therapist, Toby Dace is Senior Mental Health Practitioner, Brenda Nicholls is Senior Mental Health Practitioner and Georgina Ramseyer is Cognitive-Behavioural Therapist, all at Primary Care Mental Health Service, Leeds Community Healthcare NHS Trust, Leeds. Veronica Dale is Research Fellow at the Department of Health Sciences, University of York, York.

#### References

- 1 Luoma JB, Martin CE, Pearson JL. Contact with mental health and primary care providers before suicide: a review of the evidence. Am J Psychiatry 2002; 159: 909–16.
- 2 Pirkis J, Burgess P. Suicide and recency of health care contacts. A systematic review. Br J Psychiatry 1998; 173: 462–74.
- 3 National Institute for Health and Clinical Excellence. Self-Harm: The Short-Term Physical and Psychological Management and Secondary Prevention of Self-Harm in Primary and Secondary Care. NICE, 2004.
- 4 Office for National Statistics. Suicides in the United Kingdom, 2011. National Records of Scotland, Northern Ireland Statistics and Research Agency, 2013 (http://www.ons.gov.uk/ons/dcp171778\_295718.pdf).
- 5 National Mental Health Development Unit. National Suicide Prevention Strategy for England: Annual Report on Progress 2008. NMHDU, 2009.
- 6 Meltzer H, Lader D, Corbin T, Singleton N, Jenkins R, Brugha T. Non-Fatal Suicidal Behaviour Among Adults Aged 16–74 in Great Britain, Office for National Statistics. TSO (The Stationery Office), 2002.
- 7 Isometsä ET, Heikkinen ME, Marttunen MJ, Henriksson MM, Aro HM, Lönnqvist JK. The last appointment before suicide: is suicide intent communicated? Am J Psychiatry 1995; 152: 919–22.
- 8 Schulberg HC, Bruce ML, Lee PW, Williams Jr JW, Dietrich AJ. Preventing suicide in primary care patients: the primary care physician's role. Gen Hosp Psychiatry 2004; 26: 337–45.
- 9 Mental Health Foundation. Truth Hurts: Report of the National Inquiry into Self-Harm Among Young People. MHF, 2006.

- 10 Heilbrun K, O'Neill ML, Strohman LK, Bowman Q, Philipson J. Expert approaches to communicating violence risk. Law Hum Behav 2000; 24: 137–48.
- 11 Munro E, Rumgay J. Role of risk assessment in reducing homicides by people with mental illness. *Br J Psychiatry* 2000; **176**: 116–20.
- 12 Saxon D, Ricketts T, Heywood J. Who drops-out? Do measures of risk to self and to others predict unplanned endings in primary care counselling? Counsel Psychotherapy Res 2010; 10: 13–21.
- 13 Department of Health. National Suicide Prevention Strategy for England. Department of Health. 2002.
- 14 Department of Health. Best Practice in Managing Risk. Department of Health. 2007.
- 15 Department of Health. National Service Framework for Mental Health: Modern Standards and Service Models. Department of Health. 1999.
- **16** Department of Health. Safety First: Five-Year Report of the National Confidential Inquiry into Suicide and Homicide by People with Mental Illness. Department of Health, 2001.
- 17 Stein W. Modified Sainsbury Tool: an initial risk assessment tool for primary care mental health and learning disability services. J Psychiatr Ment Health Nurs 2005; 12: 620–33.
- 18 Hawley C, Littlechild B, Sivakumaran T, Sender H, Gale TM, Wilson KJ. Structure and content of risk assessment proformas in mental health care. J Ment Health 2006; 15: 437–48.
- 19 Langan J, Lindow V. Living with Risk: Mental Health Service User Involvement in Risk Assessment and Management. Policy Press, 2004.
- 20 Doyle M, Earnshaw P, Galloway A. Developing, delivering and evaluating interprofessional clinical risk training in mental health services. *Psychiatr Bull* 2003; 27: 73–6.
- **21** Garrett T, Rowe R. Violence risk assessment training for local mental health services. *Br J Forens Practice* 2004; **6**: 13–7.
- 22 Raven J, Rix P. Managing the unmanageable: risk assessment and risk management in contemporary professional practice. J Nurs Manag 1999: 7: 201–6.
- 23 Bandura A. Self-efficacy: toward a unifying theory of behavioural change. *Psychol Rev* 1977; **84**: 191–215.
- 24 Bandura A. Self-Efficacy: The Exercise of Control. Freeman, 1997.
- 25 Mailbach E, Murphy DA. Self-efficacy in health promotion research and practice: conceptualisation and measurement. *Health Educ Res* 1995; 10: 37–50.
- 26 O'Ferrell B, Ford-Gilbo, M, Wong C. Evaluation of an advanced health assessment course for acute care nurse practitioners. Can J Nurs Adm 2000: 13: 20–7.
- 27 Learman LA, Gerrity MS, Field DR, van Blaricom A, Romm J, Choe J. Effects of a depression education program on residents' knowledge, attitudes, and clinical skills. Obstet Gynecol 2003; 101: 167–74.
- 28 Lorenz R, Gregory RP, Davis DL. Utility of a brief self-efficacy scale in clinical training program evaluation. Eval Health Prof 2000; 23: 182–93.
- 29 Bandura A, Cervone D. Self-evaluation and self-efficacy mechanisms governing the motivational effects of goal systems. J Pers Soc Psychol 1983; 45: 1017–28.
- 30 National Institute for Health and Clinical Excellence. Anxiety (Amended): Management of Anxiety (Panic Disorder, with or without Agoraphobia, and Generalised Anxiety Disorder) in Adults in Primary, Secondary and Community Care. NICE, 2007.
- **31** National Institute for Health and Clinical Excellence. *Depression: The Treatment and Management of Depression in Adults (Updated Edition*). National Collaborating Centre for Mental Health, 2010.
- 32 National Institute for Health and Clinical Excellence. Common Mental Health Disorders: Identification and Pathways to Care. National Collaborating Centre for Mental Health. 2011.
- **33** Department of Health. *Drug Misuse and Dependence: UK Guidelines on Clinical Management*. Department of Health. 2007.
- **34** Schumacher JE, Engle M, Reynolds K, Houser S, Mukherjee S, Caldwell E, et al. Measuring self-efficacy in substance abuse intervention in obstetric practices. *South Med J* 2000; **93**: 406–14.

psychiatric bulletin

- **35** Murdock TB, Wendler AM, Nilsson JE. Addiction Counseling Self-Efficacy Scale (ACSES): development and initial validation. *J Subst Abuse Treat* 2005; **29**: 55–64.
- **36** Nagy MS. Using a single-item approach to measure facet job satisfaction. *J Occup Organ Psychol* 2002; **75**: 77–86.
- 37 Bryant FB, Yarnold PR. Principal components analysis and exploratory and confirmatory factor analysis. In *Reading and Understanding Multivariate Statistics* (eds LG Grimm, RR Yarnold): 99–136. American Psychological Association, 1995.
- 38 Nunnally JC. Psychometric Theory (2nd edn). McGraw-Hill, 1970.
- 39 Dace T, Outhwaite-Luke H, Russell C, Bee A. Guidelines for the Management of Clients within the Primary Care Mental Health Service at Risk of Harm to Self and Others. Leeds Community Healthcare NHS Trust, 2010
- **40** Newcastle, North Tyneside and Northumberland Mental Health NHS Trust. *Suicide Risk: A Guide for Primary Care and Mental Health Staff.* Northumberland, 2001 (http://www.gp-training.net/training/tutorials/clinical/psychiatry/suicide.pdf).
- 41 Oquendo MA, Malone KM, Mann JJ. Suicide: risk factors and prevention in refractory major depression. *Depress Anxiety* 1997; **5**: 202–11.
- **42** Kerry SM, Bland JM. Analysis of a trial randomised in clusters. *BMJ* 1998; **316**: 54.
- **43** Matthews JNS, Altman DG, Campbell MJ, Royston P. Analysis of serial measurements in medical research. *BMJ* 1990; **300**: 230–5.
- 44 Richards DA, Suckling R. Improving access to psychological therapies: Phase IV prospective cohort study. Br J Clin Psychol 2009; 48: 377–96.
- 45 Royal College of Psychiatrists. National Audit of Psychological Therapies for Anxiety and Depression (National Report 2011). Royal College of Psychiatrists, 2011.

- 46 Linehan MM, Heard HL. Impact of treatment accessibility on clinical course of parasuicidal patients. Reply. Arch Gen Psychiatry 1993; 50: 157–8.
- 47 Liberman RP, Eckman T. Behavior therapy vs. insight-oriented therapy for repeated suicide attempters. Arch Gen Psychiatry 1981; 38: 1126–30.
- 48 Calabro K, Mackey TA, William S. Evaluation of training designed to prevent and manage patient violence. Issues Ment Health Nurs 2002; 23: 3–15
- **49** Huang HL, Shyu YI, Chen MC, Chen ST, Lin LC. A pilot study on a home-based caregiver training program for improving caregiver self-efficacy and decreasing the behavioural problems of elders with dementia in Taiwan. *Int J Geriatr Psychiatry* 2003; **18**: 337–45.
- **50** Papadopoulou K, Dimitrakaki C, Davis H, Tsiantis J, Dusoir T, Paradisiotou A, et al. The effects of the European Early Promotion Project training on primary health care professionals. *Int J Ment Health Promotion* 2005; **7**: 54–62.
- **51** Tierney E, Quinland D, Hastings RP. Impact of a 3-day training course on challenging behaviour on staff cognitive and emotional responses. *J Appl Res Intellect Disabil* 2007; **20**: 58–63.
- **52** Armitage CJ, Conner M. Efficacy of the theory of planned behaviour: a meta-analytic review. *Br J Soc Psychol* 2001; **40**: 471–99.
- 53 Bandura A. Self-efficacy mechanism in human agency. Am Psychol 1982; 37: 122–47.
- 54 Richter D, Needham I. Effects of aggression management trainings for mental health care and disability care staff systematic review. Psychiatr Prax 2007; 34: 7–14.